Quantum oscillations in kagome metals (Ti, Zr, Hf) V_6Sn_6 at Van Hove filling

Miao He,^{1,2} Xitong Xu,^{1,*} Ding Li,^{1,2} Qingqi Zeng,¹ Yonglai Liu,^{1,2}

Haitian Zhao,^{1,2} Shiming Zhou,³ Jianhui Zhou,¹ and Zhe Qu^{1,2,†}

¹Anhui Key Laboratory of Low-Energy Quantum Materials and Devices,

CAS Key Laboratory of Photovoltaic and Energy Conservation Materials,

High Magnetic Field Laboratory of Chinese Academy of Sciences (CHMFL), HFIPS, CAS, Hefei 230031, China

²Science Island Branch of Graduate School, University of Science and Technology of China, Hefei 230026, China

³Hefei National Research Center for Physics Sciences at the Microscale,

University of Science and Technology of China, Hefei 230026, China

(Dated: May 7, 2024)

Kagome materials have recently drawn great attention due to the interplay between nontrivial band topology, electron correlations, and Van Hove singularities related many-body orders. Here we report three new vanadium-based kagome metals, TiV_6Sn_6 , ZrV_6Sn_6 , and HfV_6Sn_6 , and conduct a comprehensive investigation of their structural, magnetic, and electrical transport properties. All three compounds exhibit large unsaturated magnetoresistances and multiband Hall effects at low temperatures, indicating the existence of multiple highly mobile carriers. Both the diagonal and off-diagonal resistivity show quantum oscillations with nontrivial Berry phases and high quantum mobilities. First-principles calculations together with quantum oscillation analyses suggest the Van Hove singularities at the M point for the three compounds all located in close vicinity of the Fermi level, and there also exist multiple topological nontrivial band crossings, including a nodal ring and a massive Dirac cone. Our work extends the kagome AM_6X_6 family and paves the way for searching possible Van Hove physics in the V kagome lattice.

INTRODUCTION

The kagome lattice, a two-dimensional network made of corner-sharing triangles, has been recognized as an optimal toy model for investigating emergent quantum phenomena [1-5]. Owning to its special symmetry, the electronic band inherently hosts Dirac crossing, Van Hove singularities (vHSs), and flat bands as shown in Fig. 1(c), giving birth to both nontrivial band topology and electron correlation [6–11]. Of particular interest is the Van Hove singularity-related many-body orders [12–15]. Previous theoretical studies predicted that at the Van Hove filling the kagome lattice would host competing electronic orders and Fermi surface instabilities [16, 17]. These phenomena have been demonstrated in recent AV_3Sb_5 (A = K, Cs, Rb) where charge density waves (CDW) and unconventional superconductivity coexist [13, 14, 18]. Furthermore, the AV_3Sb_5 family has also been shown to exhibit other exotic phases, including the nematic order [19], the chiral charge order [13], and pair density wave [20].

Compared with the relatively small AV_3Sb_5 family, the intermetallic AM_6X_6 (A = alkali, alkali earth and rare earth metals, M = transition metals; and X = Sn, Ge, etc.) offers more tunability [5, 11]. This family, containing over 100 compounds, features an M-based kagome lattice and additional diversity in the A and X sites [21–23]. In the M = Mn- or Fe-based AM_6X_6 systems, the kagome lattice can exhibit novel magnetism, magnetic topological phases, and strong correlation, with TbMn₆Sn₆ being representative [4, 24–27]. In the Vbased nonmagnetic RV_6Sn_6 system (R = rare earth metals), the basic feature of a kagome lattice is retained and enriched by possible local magnetism from the R site. For instance, topological Dirac surface states and vHSs have been observed by angle-resolved photoemission spectroscopy (ARPES) experiments in GdV₆Sn₆ [28–30]. Strong uniaxial ferromagnetism and the corresponding anomalous Hall effect has been unveiled in TbV₆Sn₆ [31]. In YbV₆Sn₆, a quantum critical behavior based on a Ybtriangular Kondo lattice has been also demonstrated [32]. Specifically, ScV₆Sn₆ is the unique material within the AM_6X_6 system that has been found to show a CDW phase up to now [33]. The relation between the observed $(\frac{1}{3}, \frac{1}{3}, \frac{1}{3})$ CDW and the vHSs in the electronic band has garnered significant attention recently [34, 35].

In this work we have synthesized three new V-based kagome compounds, TiV₆Sn₆, ZrV₆Sn₆, and HfV₆Sn₆. The single crystals, with a Pauli paramagnetic ground state, all reveal a large unsaturated magnetoresistance and multiband Hall effect at low temperatures. Large Shubnikov-de Haas quantum oscillations (SdH-QOs) with nontrivial Berry phases have been observed in The near-zero effective mass all three compounds. $(0.035 m_e)$ and exceptionally high quantum mobility (~ $5 \times 10^3 \text{ cm}^2/\text{Vs}$) in ZrV_6Sn_6 and HfV_6Sn_6 strongly indicate a relativistic origin. Remarkably, the band-structure calculations and quantum oscillation parameters suggest that the vHS at the M point for Zr and Hf siblings locates very close to the Fermi level (20 meV for Ti and less than 5 meV for Zr and Hf). Such a proximity is thought to be responsible for the many-body electronic orders in the AV_3Sb_5 family [14, 15]. Although no signs of the electronic instabilities are observed in the as-grown (Ti, $Zr, Hf)V_6Sn_6$ crystals, it is possible that the vHS-related

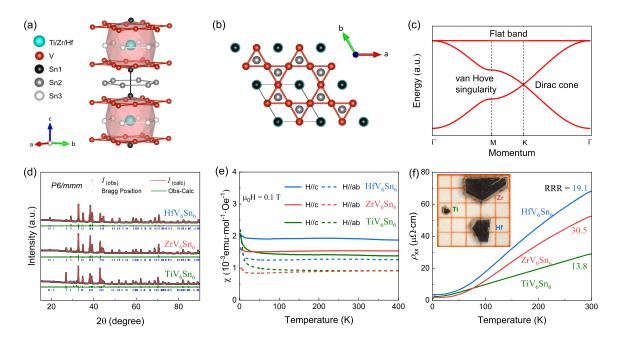


FIG. 1. (a) Crystal structure of (Ti, Zr, Hf)V₆Sn₆, which can be viewed as a CoSn-type framework caging the Ti, Zr, or Hf atoms (crystal structure created using VESTA [36]). (b) Top view of the crystal structure, showing the kagome lattice of V and the triangular lattice formed by Ti, Zr, or Hf atoms. (c) Tight-binding band structure of a kagome lattice showing Van Hove singularities at M points, Dirac cones at K points, and a flat band across the momentum space. (d) Rietveld refinements for powder XRD pattern at room temperature. (e) Magnetic susceptibility χ measured under 0.1 T along the c axis and ab plane. (f) Temperature dependence of electrical resistivity ρ_{xx} at zero magnetic field. Inset: An optical photo of single crystals with millimeter-size hexagonal (001) facets for (Ti, Zr, Hf)V₆Sn₆.

physics could be revealed by a fine tuning of the Fermi level. Our findings therefore provide an opportunity for further pursuing the vHS-related physics in the V-based kagome metals.

EXPERIMENTAL TECHNIQUES

Single crystals of (Ti, Zr, Hf)V₆Sn₆ were synthesized via a Sn self-flux method. Prior to the growth, Ti/Zr/Hf and V grains were arc-melted together in order to achieve better homogeneity. The materials, mixed in a molar ratio of 1:6:50, were loaded inside an alumina crucible and sealed in an argon-filled fused silica ampoule. The mixtures were maintained at 1125°C over a 24-h period, after which they were slowly cooled to 780°C at a rate of 2°C/h. Shiny, hexagonal-shaped single crystals were isolated from the tin-flux through centrifugation [inset of the Fig. 1(f)].

The crystal structures of (Ti, Zr, Hf)V₆Sn₆ were determined through both single-crystal and powder xray diffractions (XRD) measurements in a SuperNova Rigaku single-crystal diffractometer and a Rigaku Mini-Flex instrument, respectively. Chemical composition was further ascertained through energy-dispersive x-ray spectroscopy (EDX) measurements, yielding Ti_{1.16}V_{5.80}Sn₆, $Zr_{1.06}V_{5.94}Sn_6$, and $Hf_{0.95}V_{6.09}Sn_6$, respectively, which closely aligns with the expected 166 stoichiometry (Fig. S2) (see Supplemental Material SM [37]). For the Ti compound, there is evidence for slight off-stoichiometry between the Ti and V ratios in EDX. It is challenging to distinguish between the sites using x-ray techniques, and there is potential for Ti-V disorder within crystals of TiV₆Sn₆. However, for brevity we refer to this compound using the stoichiometric nomenclature for the remainder of the manuscript. Magnetization and electrical transports were measured in a Quantum Design MPMS3-7 T and a Cryomagnetics C-MAG 12 T system, respectively.

TABLE I. Lattice parameters for (Ti, Zr, Hf)V₆Sn₆ at room temperature.

	${ m TiV_6Sn_6}$	$\rm ZrV_6Sn_6$	$\mathrm{HfV}_{6}\mathrm{Sn}_{6}$
a (Å)	5.4452(2)	5.4602(2)	5.4565(5)
c (Å)	9.1916(4)	9.1634(4)	9.1678(11)
Volume $(Å^3)$	236.02(2)	236.59(2)	236.39(6)

DFT calculations with (w/) and without (w/t) spinorbit coupling (SOC) were performed with the Perdew-Burke-Ernzerhof (PBE) exchange-correlation functional using a plane-wave basis set and projector augmented wave method, as implemented in the Vienna Ab initio Simulation Package (VASP) [38–40]. A plane-wave basis set with a kinetic energy cutoff of 350 eV is considered while performing first-principles calculations. A Γ centered Monkhorst-Pack (9 × 9 × 5) k-point mesh was adopted for the Brillouin zone sampling and smearing of 0.1 eV.

RESULTS AND DISCUSSIONS

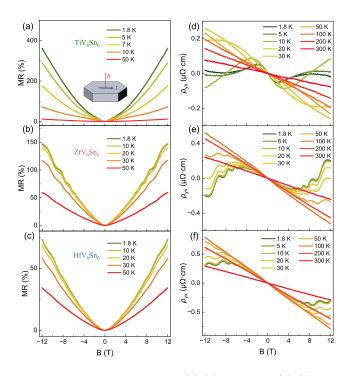


FIG. 2. Field dependence of (a)-(c) MR, and (d)-(f) Hall resistivity ρ_{yx} at various temperatures for (Ti, Zr, Hf)V₆Sn₆. The magnetic field is applied perpendicular to the *ab* plane, as shown in the inset of (a).

Similar to the known AM_6Sn_6 compounds, TiV_6Sn_6 , ZrV_6Sn_6 , and HfV_6Sn_6 crystallize in the hexagonal HfFe₆Ge₆-type structure (space group P6/mmm, No. 191). This framework can be regarded as a stuffed version of the CoSn structure as shown in Fig. 1(a) [21, 22]. An alternation of Sn-centered V kagome nets with Sn honeycomb nets creates large hexagonal void spaces in the cage, serving as host to the Ti/Zr/Hf ions. As the chemical pressure from the cations pushes the Sn sites within the kagome nets away from the void center, this structure highlights a pristine V-based kagome within the ab plane [Fig. 1(b)], which plays a pivotal role in constructing the kagome physics observed in analog RV_6Sn_6 [28–30, 32, 33, 41]. The refinements of powder XRD patterns are shown in Fig. 1(d) and Fig. S1 [37], showing good consistency between experiments and calculations. The detailed single-crystal lattice parameters from single-crystal XRD refinements are summarized in Table I and SM Table S1 [37].

The temperature-dependent magnetic susceptibility under an external field of 0.1 T along the c axis and *ab* plane for (Ti, Zr, Hf) V_6Sn_6 is shown in Fig. 1(e). The overall profiles of all curves resemble each other. The three compounds exhibit predominantly Pauliparamagnetic behavior up to 400 K and a small Curie tail at low temperatures, which is similar to that of their nonmagnetic sibling YV_6Sn_6 [29, 42]. Figure 1(f) depicts the temperature dependence of the resistivity ρ_{xx} , measured with current applied within the *ab* plane. The ρ_{xx} at room temperature increases from Ti to Hf. All the compounds exhibit typical metallic behavior with residual resistance ratios [RRRs, defined as ρ_{xx} $(300 \text{ K})/\rho_{xx}$ (2 K)] ranging from 14 to 30 for Ti, Hf, and ZrV_6Sn_6 in the RV_6Sn_6 system. These values are much larger than the nonmagnetic counterparts in the RV_6Sn_6 family [29, 32, 33], indicating the high quality of our samples.

Figure 2 shows the magnetoresistance (MR, $[\rho_{xx}(B)-\rho_{xx}(0)]/\rho_{xx}(0) \times 100\%)$ and the Hall resistivity ρ_{yx} at representative temperatures, with magnetic field applied along the crystallographic *c* direction. At base temperature, the MR for the three compounds is unsaturated at 12 T, ranging from 70% to 360% in Hf, Zr, and TiV₆Sn₆. The ρ_{yx} for the three compounds shares a similar trend. At temperatures above 100 K, all of the ρ_{yx} exhibit a negative, nearly field-linear behavior, indicating the majority charge carriers are the electrons. However, a nonlinear behavior emerges at low temperatures, and there is a steplike feature for TiV₆Sn₆. This is reminiscent of the possible anomalous Hall response in the AV_3Sb_5 [43, 44]. However, when we look at the off-diagonal conductivity σ_{xy} ($\sigma_{xy} = \frac{\rho_{yx}}{(\rho_{xx}^2 + \rho_{yx}^2)}$), the overall profile can be well fitted using a two-band model [45],

$$\sigma_{xy} = \left[n_h \mu_h^2 \frac{1}{1 + (\mu_h B)^2} - n_e \mu_e^2 \frac{1}{1 + (\mu_e B)^2} \right] eB,$$

where $n_h(n_e)$ and $\mu_h(\mu_e)$ denote the carrier concentration and mobility of holes (electrons), respectively. By fitting the two-band model, we subtracted carrier mobilities all about $10^3 \text{cm}^2/\text{Vs}$, as shown in Fig. S5 [37]. We therefore attribute the temperature evolution of the Hall responses to the competition between highly mobile electrons and holes.

The most remarkable feature observed in MR and ρ_{yx} curves is the presence of SdH QOs. These quantum oscillations are particularly pronounced in ZrV₆Sn₆, and persist even at temperatures as high as 50 K. After subtracting a smooth background signal, the oscillatory components as a function of the inverse magnetic field 1/B are shown in Figs. 3(a)- 3(c). As expected, the oscillations in 1/B exhibit perfect periodicity with the oscillatory phase fixed at different temperatures, which originate from the quantization of Landau energy levels.

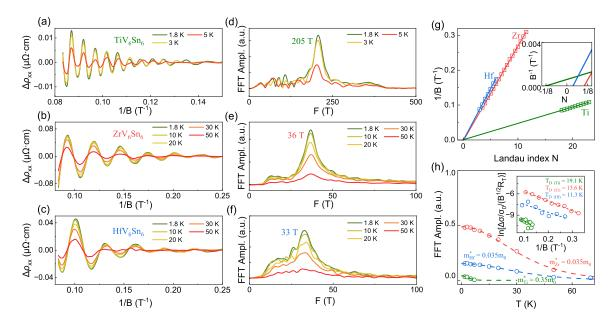


FIG. 3. (a)-(c) Quantum oscillations in ρ_{xx} after subtracting a smooth background for (Ti, Zr, Hf)V₆Sn₆. (d)-(f) Corresponding FFT spectra of SdH oscillations. (g) The Landau fan diagram derived from the SdH oscillations at 1.8 K. Inset is a zoom-in near N = 0. (h) Temperature dependences of FFT peak amplitudes. The cyclotron masses were extracted from the fitted curves using the LK formula. Inset shows the Dingle plots of SdH oscillation amplitudes at 1.8 K.

TABLE II. Quantum oscillation parameters for (Ti, Zr, Hf)V₆Sn₆. F, the oscillation frequency; m^* , cyclotron mass; A_F , Fermi cross section area; k_F , Fermi vector; ν_F , Fermi velocity; T_D , Dingle temperature; τ_q , quantum relaxation time and μ_q , the quantum mobility.

	$F(\mathbf{T})$	m^* (m_0)	$A_F (\mathring{A}^{-2})$	$k_F (\AA^{-1})$	$\nu_F~(10^5~{\rm m/s})$	T_D (K)	$\tau_q \ (10^{-14} \ {\rm s})$	$\mu_q \ (\mathrm{cm}^2/\mathrm{Vs})$
TiV_6Sn_6	205 ± 2	$0.35 {\pm} 0.01$	$0.020 {\pm} 0.001$	$0.079 {\pm} 0.001$	2.61 ± 0.01	19.1 ± 2.5	6 ± 1	316 ± 30
$\rm ZrV_6Sn_6$	36 ± 1	$0.035 {\pm} 0.001$	$0.003 {\pm} 0.001$	$0.033 {\pm} 0.001$	$10.9 {\pm} 0.1$	$13.6 {\pm} 0.5$	$8.8 {\pm} 0.1$	4433 ± 150
$\mathrm{HfV}_{6}\mathrm{Sn}_{6}$	33 ± 1	$0.035 {\pm} 0.001$	$0.003 {\pm} 0.001$	$0.032{\pm}0.001$	10.5 ± 0.1	11.3 ± 1.5	10 ± 1	5335 ± 500

Fast Fourier transform (FFT) of the SdH QOs [Fig. 3(d)-3(f)] reveals a single dominant frequency for all three compounds, with $F_{Ti} = 205$ T, $F_{Zr} = 36$ T, and F_{Hf} = 33 T, respectively. In accordance with the Onsager relation $F = (\phi_0/2\pi^2)A_F$ where $\phi_0 = 2.068 \times 10^{15}$ Wb is the magnetic flux quantum and A_F is the area of extremal orbit of the Fermi surface [46], the determined A_F is 0.020, 0.003, and 0.003 Å⁻² for Ti, Zr, and HfV₆Sn₆, respectively. All the cross-sectional areas of Fermi surfaces are very small, demonstrating the presence of tiny pockets in the Brillouin-zone area.

The amplitude of the SdH oscillations, in general, can be described by the Lifshitz-Kosevich (LK) formula with Berry phase taken into account [46]:

$$\Delta \sigma_{xx} \propto R_T R_D R_S \cos \left[2\pi \left(\frac{F}{B} - \frac{1}{2} + \beta \right) \right],$$

where the three coefficients R_T , R_D , and R_S are the thermal, Dingle, and spin damping factors due to Landau-level broadening, respectively. The oscillation components are proportional to the cosine term with phase factor $(-\frac{1}{2} + \beta)$, where $\beta = \frac{\phi_B}{2\pi}$, and ϕ_B represents the Berry phase. We show below that our observed SdH QOs can be well fitted to the above LK formula.

As depicted in Fig. 3(h), the temperature dependence of the SdH QOs is well described by the thermal-damping term in the LK formula, i.e., $R_T = \frac{\alpha m^* T/B}{\sinh \alpha m^* T/B}$, where $\alpha = 2\pi^2 k_B/e\hbar$ and m^* is the cyclotron mass. The best fits yield cyclotron masses $m_{Ti}^* = 0.35 \ m_e, \ m_{Zr}^* =$ $0.035 m_e$ and $m_{Hf}^* = 0.035 m_e$. The near-zero cyclotron masses are comparable to the one in YV_6Sn_6 within the RV_6Sn_6 family, but much smaller than those reported for ScV_6Sn_6 , RMn_6Sn_6 (R = Gd - Er) and AV_3Sb_5 [25, 29, 47], which most likely derive from the low-energy topological excitations. Figure 3(g) presents the Landau fan diagram constructed from the SdH QOs. As $\rho_{xx} \gg$ ρ_{yx} in (Ti, Zr, Hf)V₆Sn₆ in Figs. 2(a)- 2(f), the minima and maxima of the oscillations in σ_{xx} are out of phase with those in the ρ_{xx} . Correspondingly, the oscillatory minima of ρ_{xx} are defined as integral Landau indices here, while the maxima as half indices [48, 49]. The Landau index N and 1/B satisfy the Lifshitz-Onsager

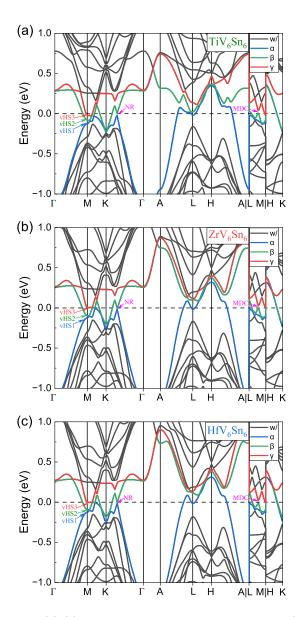


FIG. 4. (a)-(c) Electronic band structures with SOC (w/) for (Ti, Zr, Hf)V₆Sn₆. According to the relative magnitude of the energy, we labeled the three energy bands near the Fermi level as α , β , and γ . Near the Fermi level are highlighted three vHSs at M, a nodal ring (NR) intercepted at the K- Γ line, and a massive Dirac cone (MDC) along the L-M line.

quantization rule described by $F/B_N = N + \frac{1}{2} - \beta$. By linear extrapolation to the N axis, the obtained intercepts for the three compounds are all between $\pm 1/8$, pointing to the same nontrivial Berry phase [49–52].

We also fit the field dependence of the oscillation amplitude normalized by R_T to R_D as shown in the Fig. 3(h) inset. Here $R_D = \exp(-\frac{\alpha m^* T_D}{B})$, and T_D is the Dingle temperature. The obtained T_D is 19.1, 13.6, and 11.3 K for the Ti/Zr/Hf at 1.8 K, from which we can estimate the quantum relaxation time $(\tau_q = \hbar/2\pi k_B T_D)$ and the quantum mobility $(\mu_q =$

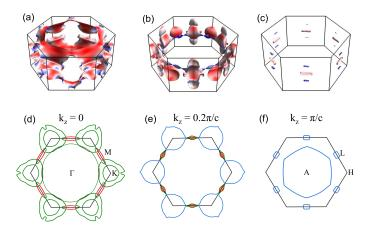


FIG. 5. (a)-(c) The Fermi surfaces of ZrV_6Sn_6 in the first Brillouin zone for three bands crossing the Fermi level. (d)-(f) The cross sections of Fermi surfaces at $k_z = 0$, $k_z = 0.2\pi/c$, and $k_z = \pi/c$ slices for ZrV_6Sn_6 .

 $e\tau_q/m^*$). For Zr and Hf siblings, the quantum mobility μ_q is estimated to 4433 cm²/Vs and 5335 cm²/Vs, respectively, which are even a bit larger than their carrier mobilities ($\sim 10^3 \text{ cm}^2/\text{Vs}$, Fig. S5 [37]). Usually the transport relaxation time is not significantly affected by small angular scattering, while the quantum relaxation time is [53]. The large quantum mobilities in Zr and Hf siblings highlight strong topology protection within the system. For TiV_6Sn_6 , however, the quantum mobility is reduced to around $300 \text{ cm}^2/\text{Vs}$, much smaller than its carrier mobility. Such a difference may lay in the fact that a slight self-doping of the Ti ions into the V kagome sites (as seen from the chemical composition) significantly increases the quantum transport scattering. Additional estimated parameters for quantum oscillations of the three compounds are listed in Table II.

To comprehensively understand the experimental results of SdH oscillations, we conduct the first-principles electronic structures calculations with SOC on the (Ti, Zr, HfV_6Sn_6 , respectively, as shown in Figs. 4(a)-4(c). The three compounds share similar band structures. The topological features of the kagome lattice are well reproduced, including multiple Dirac cones centered at K which are 0.2 eV below and 0.5 eV above the Fermi level, a quasi-flat band 0.3 eV above the Fermi level, and three vHSs at the M point (originated from the α , β , and γ bands, respectively). An outstanding feature of this system is that the vHS3 locates very close to the Fermi energy level in the band structure (20 meV for Ti and less than 5 meV for Zr and Hf). This characteristic is thought to be responsible for the many-body electronic orders in the AV_3Sb_5 family [12–15]. There is also one nodal ring intercepted at the K- Γ line and a massive Dirac cone along the L-M line. These bands together contribute multiple electron- and hole-like sheets of Fermi surfaces as shown in Figs. 5(a)- 5(c) and Fig. S7 [37].

Note that despite the similar band structures, the Fermi level in TiV_6Sn_6 is slightly higher compared with Zr/Hf siblings due to a smaller atomic radius and weaker SOC strength, which leads to the differences among the three compounds in the quantum oscillation frequencies and cyclotron masses in Table II.

We have plotted the cross-section areas for ZrV_6Sn_6 at three representative slices $(k_z = 0, k_z = 0.2\pi/c, \text{and } k_z = \pi/c)$, as shown in Figs. 5(d)- 5(f). As the vHS3, the nodal ring and the massive Dirac cone are all close to the Fermi level, they contribute to multiple small Fermi pockets with nonzero Berry curvatures, close to our observed quantum oscillation parameters [54]. In addition, as the orbits are very close to each other in the $k_z = 0$ plane, there can also exist small breakdown orbits [46]. Even combined with angle-dependent electric transport (as shown in Fig. S6 [37]), it is hard at this moment to nail down the exact pockets responsible for the quantum oscillations we observed. Future high-resolution torque measurement will be helpful for complete mapping of the Fermi surfaces.

Although the band structures of the three compounds closely resemble those of ScV_6Sn_6 , which is the sole member displaying the CDW phase and maintains its integrity throughout the charge-order transition at the vHS [33], we observe no signs of the CDW and superconductivity in the (Ti, Zr, Hf)V₆Sn₆ down to 0.3 K in the He3 experiment (in Fig. S3 [37]). It is possible that the CDW or superconducting phases may be potentially achieved via further tuning the vHS to the Fermi level in subsequent experiments involving high pressure or chemical doping.

CONCLUSION

In summary, we have successfully synthesized three Vbased kagome metals, TiV₆Sn₆, ZrV₆Sn₆, and HfV₆Sn₆, and systematically studied their structures, magnetic, and electrical transport properties. The single crystals, similar to other nonmagnetic R-based RV_6Sn_6 , possess a Pauli paramagnetic ground state. At low temperatures all three compounds exhibit a large unsaturated magnetoresistance and multiband Hall effect. Distinct SdH QOs with a unique frequency are characterized by near-zero cyclotron masses and nontrivial Berry phases, which is similar to YV_6Sn_6 and gives clear transport evidence of the relativistic low-energy excitations. Notably, our first-principles calculations and quantum oscillation parameters suggest that the vHSs at the M point, together with rich topological band crossings, locate just around the Fermi level. Despite no signs of the CDW and superconductivity in $(Ti, Zr, Hf)V_6Sn_6$ in the present research, there is a possibility that the electronic instabilities could be achieved via further tuning the vHS towards the Fermi level in subsequent high pressure or

ACKNOWLEDGEMENTS

This work was supported by National Key R&D Program of China Grant No. 2023YFA1407300, National Natural Science Foundation of China Grant No. U2032213, No. 12104461, No. 12374129, and No. 12304156, and No. 12174394, and the Chinese Academy of Sciences under contracts No. YSBR-084 and No. JZHKYPT-2021-08. A portion of this work was supported by the High Magnetic Field Laboratory of Anhui Province. X.X. acknowledges support from Anhui Provincial Natural Science Foundation Grant No. 2108085QA23 and CAS Key Laboratory of Photovoltaic and Energy Conservation Materials Fund Grant No. PECL2021ZD003. J.Z. acknowledges support from HFIPS Director's Fund Grant No. BJPY2023B05.

- * xuxitong@hmfl.ac.cn
- [†] zhequ@hmfl.ac.cn
- I. Syôzi, "Statistics of Kagomé Lattice," Prog. Theor. Phys. 6, 306 (1951).
- [2] S. Yan, D. A. Huse, and S. R. White, "Spin-liquid ground state of the S = 1/2 kagome Heisenberg antiferromagnet," Science **332**, 1173 (2011).
- [3] J.-X. Yin, S. H. Pan, and M. Z. Hasan, "Probing topological quantum matter with scanning tunnelling microscopy," Nat. Rev. Phys. 3, 249 (2021).
- [4] J.-X. Yin, B. Lian, and M. Z. Hasan, "Topological kagome magnets and superconductors," Nature 612, 647 (2022).
- [5] X. Xu, J.-X. Yin, Z. Qu, and S. Jia, "Quantum interactions in topological R166 kagome magnet," Rep. Prog. Phys. 86, 114502 (2023).
- [6] L. Ye, M. Kang, J. Liu, F. von Cube, C. R. Wicker, T. Suzuki, C. Jozwiak, A. Bostwick, E. Rotenberg, D. C. Bell, L. Fu, R. Comin, and J. G. Checkelsky, "Massive dirac fermions in a ferromagnetic kagome metal," Nature 555, 638 (2018).
- [7] Z. Liu, M. Li, Q. Wang, G. Wang, C. Wen, K. Jiang, X. Lu, S. Yan, Y. Huang, D. Shen, J.-X. Yin, Z. Wang, Z. Yin, H. Lei, and S. Wang, "Orbital-selective Dirac fermions and extremely flat bands in frustrated kagomelattice metal CoSn," Nat. Commun. **11**, 4002 (2020).
- [8] M. Kang, L. Ye, S. Fang, J.-S. You, A. Levitan, M. Han, J. I. Facio, C. Jozwiak, A. Bostwick, E. Rotenberg, M. K. Chan, R. D. McDonald, D. Graf, K. Kaznatcheev, E. Vescovo, D. C. Bell, E. Kaxiras, J. van den Brink, M. Richter, M. Prasad Ghimire, J. G. Checkelsky, and R. Comin, "Dirac fermions and flat bands in the ideal kagome metal FeSn," Nat. Mater. **19**, 163 (2020).
- [9] J.-X. Yin, W. Ma, T. A. Cochran, X. Xu, S. S. Zhang, H.-J. Tien, N. Shumiya, G. Cheng, K. Jiang, B. Lian, Z. Song, G. Chang, I. Belopolski, D. Multer,

M. Litskevich, Z.-J. Cheng, X. P. Yang, B. Swidler, H. Zhou, H. Lin, T. Neupert, Z. Wang, N. Yao, T.-R. Chang, S. Jia, and M. Zahid Hasan, "Quantumlimit Chern topological magnetism in TbMn₆Sn₆," Nature **583**, 533 (2020).

- [10] X. Teng, J. S. Oh, H. Tan, L. Chen, J. Huang, B. Gao, J.-X. Yin, J.-H. Chu, M. Hashimoto, D. Lu, C. Jozwiak, A. Bostwick, E. Rotenberg, G. E. Granroth, B. Yan, R. J. Birgeneau, P. Dai, and M. Yi, "Magnetism and charge density wave order in kagome FeGe," Nat. Phys. **19**, 814 (2023).
- [11] S. D. Wilson and B. R. Ortiz, "AV₃Sb₅ kagome superconductors: Progress and future directions," (2023).
- [12] B. R. Ortiz, S. M. L. Teicher, Y. Hu, J. L. Zuo, P. M. Sarte, E. C. Schueller, A. M. M. Abeykoon, M. J. Krogstad, S. Rosenkranz, R. Osborn, R. Seshadri, L. Balents, J. He, and S. D. Wilson, "CsV₃Sb₅: A Z₂ topological kagome metal with a superconducting ground state," Phys. Rev. Lett. **125**, 247002 (2020).
- [13] Y.-X. Jiang, J.-X. Yin, M. M. Denner, N. Shumiya, B. R. Ortiz, G. Xu, Z. Guguchia, J. He, M. S. Hossain, X. Liu, J. Ruff, L. Kautzsch, S. S. Zhang, G. Chang, I. Belopolski, Q. Zhang, T. A. Cochran, D. Multer, M. Litskevich, Z.-J. Cheng, X. P. Yang, Z. Wang, R. Thomale, T. Neupert, S. D. Wilson, and M. Z. Hasan, "Unconventional chiral charge order in kagome superconductor KV₃Sb₅," Nat. Mater. **20**, 1353 (2021).
- [14] M. Kang, S. Fang, J.-K. Kim, B. R. Ortiz, S. H. Ryu, J. Kim, J. Yoo, G. Sangiovanni, D. Di Sante, B.-G. Park, C. Jozwiak, A. Bostwick, E. Rotenberg, E. Kaxiras, S. D. Wilson, J.-H. Park, and R. Comin, "Twofold van Hove singularity and origin of charge order in topological kagome superconductor CsV₃Sb₅," Nat. Phys. **18**, 301 (2022).
- [15] R. Tazai, Y. Yamakawa, S. Onari, and H. Kontani, "Mechanism of exotic density-wave and beyond-Migdal unconventional superconductivity in kagome metal AV₃Sb₅ (A=K, Cs, Rb)," Sci. Adv. 8, eabl4108 (2022).
- [16] W.-S. Wang, Z.-Z. Li, Y.-Y. Xiang, and Q.-H. Wang, "Competing electronic orders on kagome lattices at van Hove filling," Phys. Rev. B 87, 115135 (2013).
- [17] M. L. Kiesel, C. Platt, and R. Thomale, "Unconventional fermi surface instabilities in the kagome Hubbard model," Phys. Rev. Lett. **110**, 126405 (2013).
- [18] Y.-P. Lin and R. M. Nandkishore, "Complex charge density waves at van Hove singularity on hexagonal lattices: Haldane-model phase diagram and potential realization in the kagome metals AV₃Sb₅ (A=K, Rb, Cs)," Phys. Rev. B **104**, 045122 (2021).
- [19] L. Nie, K. Sun, W. Ma, D. Song, L. Zheng, Z. Liang, P. Wu, F. Yu, J. Li, M. Shan, D. Zhao, S. Li, B. Kang, Z. Wu, Y. Zhou, K. Liu, Z. Xiang, J. Ying, Z. Wang, T. Wu, and X. Chen, "Charge-density-wavedriven electronic nematicity in a kagome superconductor," Nature **604**, 59 (2022).
- [20] H. Chen, H. Yang, B. Hu, Z. Zhao, J. Yuan, Y. Xing, G. Qian, Z. Huang, G. Li, Y. Ye, S. Ma, S. Ni, H. Zhang, Q. Yin, C. Gong, Z. Tu, H. Lei, H. Tan, S. Zhou, C. Shen, X. Dong, B. Yan, Z. Wang, and H.-J. Gao, "Roton pair density wave in a strong-coupling kagome superconductor," Nature **599**, 222 (2021).
- [21] G. Venturini, "Filling the CoSn host-cell: the HfFe₆Ge₆-type and the related structures,"
 Z. Krist.-Cryst. Mater. **221**, 511 (2006).

- [22] D. C. Fredrickson, S. Lidin, G. Venturini, B. Malaman, and J. Christensen, "Origins of superstructure ordering and incommensurability in stuffed CoSn-type phases," J. Am. Chem. Soc. **130**, 8195 (2008).
- [23] N. V. Baranov, E. G. Gerasimov, and N. V. Mushnikov, "Magnetism of compounds with a layered crystal structure," Phys. Met. Metallogr. **112**, 711 (2011).
- [24] X. Xu, J.-X. Yin, W. Ma, H.-J. Tien, X.-B. Qiang, P. V. S. Reddy, H. Zhou, J. Shen, H.-Z. Lu, T.-R. Chang, Z. Qu, and S. Jia, "Topological chargeentropy scaling in kagome Chern magnet TbMn₆Sn₆," Nat. Commun. **13**, 1197 (2022).
- [25] W. Ma, X. Xu, J.-X. Yin, H. Yang, H. Zhou, Z.-J. Cheng, Y. Huang, Z. Qu, F. Wang, M. Z. Hasan, and S. Jia, "Rare earth engineering in RMn₆Sn₆ (R = Gd-Tm, Lu) topological kagome magnets," Phys. Rev. Lett. **126**, 246602 (2021).
- [26] W. Ma, X. Xu, Z. Wang, H. Zhou, M. Marshall, Z. Qu, W. Xie, and S. Jia, "Anomalous hall effect in the distorted kagome magnets (Nd, Sm)Mn₆Sn₆," Phys. Rev. B **103**, 235109 (2021).
- [27] Y. Lee, R. Skomski, X. Wang, P. P. Orth, Y. Ren, B. Kang, A. K. Pathak, A. Kutepov, B. N. Harmon, R. J. McQueeney, I. I. Mazin, and L. Ke, "Interplay between magnetism and band topology in the kagome magnets RMn₆Sn₆," Phys. Rev. B **108**, 045132 (2023).
- [28] S. Peng, Y. Han, G. Pokharel, J. Shen, Z. Li, M. Hashimoto, D. Lu, B. R. Ortiz, Y. Luo, H. Li, M. Guo, B. Wang, S. Cui, Z. Sun, Z. Qiao, S. D. Wilson, and J. He, "Realizing kagome band structure in twodimensional kagome surface states of RV₆Sn₆(R = Gd, Ho)," Phys. Rev. Lett. **127**, 266401 (2021).
- [29] G. Pokharel, S. M. L. Teicher, B. R. Ortiz, P. M. Sarte, G. Wu, S. Peng, J. He, R. Seshadri, and S. D. Wilson, "Electronic properties of the topological kagome metals YV₆Sn₆ and GdV₆Sn₆," Phys. Rev. B **104**, 235139 (2021).
- [30] Y. Hu, X. Wu, Y. Yang, S. Gao, N. C. Plumb, A. P. Schnyder, W. Xie, J. Ma, and M. Shi, "Tunable topological Dirac surface states and van Hove singularities in kagome metal GdV₆Sn₆," Sci. Adv. 8, eadd2024 (2022).
- [31] E. Rosenberg, J. M. DeStefano, Y. Guo, J. S. Oh, M. Hashimoto, D. Lu, R. J. Birgeneau, Y. Lee, L. Ke, M. Yi, and J.-H. Chu, "Uniaxial ferromagnetism in the kagome metal TbV₆Sn₆," Phys. Rev. B **106**, 115139 (2022).
- [32] K. Guo, J. Ye, S. Guan, and S. Jia, "Triangular Kondo lattice in YbV₆Sn₆ and its quantum critical behavior in a magnetic field," Phys. Rev. B **107**, 205151 (2023).
- [33] H. W. S. Arachchige, W. R. Meier, M. Marshall, T. Matsuoka, R. Xue, M. A. McGuire, R. P. Hermann, H. Cao, and D. Mandrus, "Charge density wave in kagome lattice intermetallic ScV₆Sn₆," Phys. Rev. Lett. **129**, 216402 (2022).
- [34] Y. Hu, J. Ma, Y. Li, D. J. Gawryluk, T. Hu, J. Teyssier, V. V. Multian, Z.-Y. Yin, Y.-X. Jiang, S. Xu, S. Shin, I. V. Plokhikh, X. Han, N. C. Plumb, Y. Liu, J.-X. Yin, Z. Guguchia, Y. Zhao, A. P. Schnyder, X. Wu, E. Pomjakushina, M. Z. Hasan, N. Wang, and M. Shi, "Phonon promoted charge density wave in topological kagome metal ScV₆Sn₆," (2023).
- [35] S.-H. Lee, C. Won, J. Kim, J. Yoo, S. Park, J. D. Denlinger, C. Jozwiak, A. Bostwick, E. Rotenberg, R. Comin, M. Kang, and J.-H. Park, "Nature of charge density wave

in kagome metal ScV_6Sn_6 ," (2023).

- [36] K. Momma and F. Izumi, "VESTA 3 for threedimensional visualization of crystal, volumetric and morphology data," J. Appl. Crystallogr 44, 1272 (2011).
- [37] "see Supplemental Material at http://link.aps.org/ supplemental/10.1103/PhysRevB.109.155117 for additional figures, tables and discussions in crystal structure characterization, electrical properties and DFT calculation results.," .
- [38] J. P. Perdew, K. Burke, and M. Ernzerhof, "Generalized gradient approximation made simple," Phys. Rev. Lett. 77, 3865 (1996).
- [39] P. E. Blöchl, "Projector augmented-wave method," Phys. Rev. B 50, 17953 (1994).
- [40] G. Kresse and J. Furthmüller, "Efficient iterative schemes for ab initio total-energy calculations using a plane-wave basis set," Phys. Rev. B 54, 11169 (1996).
- [41] W. R. Meier, R. P. Madhogaria, S. Mozaffari, M. G. Marshall, D. E. Graf, M. A. McGuire, H. W. S. Arachchige, C. L. Allen, J. Driver, H. Cao, and D. G. Mandrus, "Tiny Sc allows the chains to rattle: Impact of Lu and Y doping on the charge density wave in ScV₆Sn₆," J. AM. CHEM. SOC (2023).
- [42] X. Zhang, Z. Liu, Q. Cui, Q. Guo, N. Wang, L. Shi, H. Zhang, W. Wang, X. Dong, J. Sun, Z. Dun, and J. Cheng, "Electronic and magnetic properties of intermetallic kagome magnets RV₆Sn₆ (R = Tb-Tm)," Phys. Rev. Mater. **6**, 105001 (2022).
- [43] S.-Y. Yang, Y. Wang, B. R. Ortiz, D. Liu, J. Gayles, E. Derunova, R. Gonzalez-Hernandez, L. Šmejkal, Y. Chen, S. S. P. Parkin, S. D. Wilson, E. S. Toberer, T. McQueen, and M. N. Ali, "Giant, unconventional anomalous Hall effect in the metallic frustrated magnet candidate, KV₃Sb₅," Sci. Adv. 6, eabb6003 (2020).
- [44] F. H. Yu, T. Wu, Z. Y. Wang, B. Lei, W. Z. Zhuo, J. J. Ying, and X. H. Chen, "Concurrence of anomalous Hall effect and charge density wave in a superconducting topological kagome metal," Phys. Rev. B 104, L041103 (2021).
- [45] C. Hurd, The Hall effect in metals and alloys (Springer Science & Comp.; Business Media, 2012).
- [46] D. Shoenberg, Magnetic oscillations in metals (Cambridge University Press, 2009).
- [47] K. Shrestha, B. Regmi, G. Pokharel, S.-G. Kim, S. D. Wilson, D. E. Graf, B. A. Magar, C. Phillips, and T. Nguyen, "Electronic properties of kagome metal ScV₆Sn₆ using high field torque magnetometry," (2023).
- [48] Y. Ando, "Topological insulator materials," J. Phys. Soc. Jpn. 82, 102001 (2013).
- [49] C. M. Wang, H.-Z. Lu, and S.-Q. Shen, "Anomalous phase shift of quantum oscillations in 3d topological semimetals," Phys. Rev. Lett. 117, 077201 (2016).
- [50] G. P. Mikitik and Y. V. Sharlai, "Manifestation of Berry's phase in metal physics," Phys. Rev. Lett. 82, 2147 (1999).
- [51] G. P. Mikitik and Y. V. Sharlai, "Berry phase and the phase of the Shubnikov-de Haas oscillations in three-dimensional topological insulators," Phys. Rev. B 85, 033301 (2012).
- [52] H. Murakawa, M. S. Bahramy, M. Tokunaga, Y. Kohama, C. Bell, Y. Kaneko, N. Nagaosa, H. Y. Hwang, and Y. Tokura, "Detection of Berry's phase in a bulk Rashba semiconductor," Science **342**, 1490 (2013).

- [53] J. Hu, Z. Tang, J. Liu, Y. Zhu, J. Wei, and Z. Mao, "Nearly massless Dirac fermions and strong Zeeman splitting in the nodal-line semimetal ZrSiS probed by de Haas-van Alphen quantum oscillations," Phys. Rev. B 96, 045127 (2017).
- [54] C. Li, C. M. Wang, B. Wan, X. Wan, H.-Z. Lu, and X. C. Xie, "Rules for phase shifts of quantum oscillations in topological Nodal-line semimetals," Phys. Rev. Lett. **120**, 146602 (2018).