

From quantum electrodynamics to a geometric gauge theory of classical electromagnetism

ADAM MARSH*

Abstract

A relativistic version of the correspondence principle, a limit in which classical electrodynamics may be derived from QED, has never been clear, especially when including gravitational mass. Here we introduce a novel classical field theory formulation of electromagnetism, and then show that it approximates QED in the limit of a quantum state which corresponds to a classical charged continua. Our formulation of electromagnetism features a Lagrangian which is gauge invariant, includes a classical complex field from which a divergenceless four-current may be derived, and reproduces all aspects of the classical theory of charged massive continua without any quantum effects. Taking a geometric approach, we identify the four-current as being in the direction of extremal phase velocity of the classical field; the field equations of motion determine this phase velocity as being equal to the mass, which makes the rest density proportional to the squared modulus of the field.

Contents

1	Introduction	2
1.1	Motivation	2
1.2	Geometry	3
1.3	Overview	3
2	Geometric $U(1)$ gauge theory	4
2.1	A geometric view of gauge theory	4
2.2	The gauge potential	6
2.3	Inner products	7
2.4	The spacetime gradient	8
2.5	Matter field rotation	9
2.6	Quasi-gauge electromagnetism	13
2.7	Klein-Gordon theory	14

*ELECTRONIC ADDRESS: ADAMMARSH@BERKELEY.EDU

3	Matter field electromagnetism	15
3.1	The Lagrangian	15
3.2	Matter field equations of motion	16
3.3	Gauge potential equations of motion	18
3.4	Geometry of the four-current	18
3.5	Metric equations of motion	20
3.6	Noether's theorem	21
4	From QED to classical electromagnetism	22
4.1	The QED Lagrangian	22
4.2	Plane wave solutions	23
4.3	Electron packets	25
4.4	Classical four-current configuration	26
4.5	Spinor component equations of motion	28
4.6	From the QED to the MFEM Lagrangian	29
5	Summary and discussion	30
5.1	Summary of results	30
5.2	The discrete four-current	31
5.3	Multiple matter fields	32
	References	32

1 Introduction

1.1 Motivation

The (quantized, minimally coupled) Dirac equation describes (relativistic, quantum mechanical) electrons (and positrons) interacting electromagnetically. The Dirac spinor matter field comprises four complex components smoothly defined at each point of spacetime; its values as operators provide a description of multiple particles via quantum electrodynamics (QED). The Dirac equation may be derived from the Dirac Lagrangian, which is invariant under $U(1)$ gauge transformations.

Maxwell's equations describe (relativistic, classical) charged massive continua interacting electromagnetically. The four-current is a divergenceless four-vector field on spacetime whose direction is that of the continuum of particles at that point, and whose length is the number of particles per unit space-like volume orthogonal to that direction. Maxwell's equations are usually derived from a Lagrangian which includes this four-current, does not include a matter field, and is not invariant under $U(1)$ gauge transformations.

While the classical electromagnetic gauge potential equation of motion may be obtained from QED by the stationary phase approximation, there is no way to obtain a classical matter field yielding a classical four-current using this approximation, since the scalars obtained must anti-commute (i.e. they are Grassmann numbers).

Our aim in this paper is to construct an alternative Lagrangian for classical charged massive continua interacting electromagnetically which (1) is based upon a classical matter field whose equations of motion yield a classical four-current, (2) is invariant under gauge transformations,

and (3) may be obtained as a limit of quantum electrodynamics. An additional goal is a detailed presentation of this alternative theory in terms of both real and complex geometry.

1.2 Geometry

The evolution of gauge theory was from its beginning geometric and tied to electromagnetism. Weyl [6] first introduced the concept of gauge invariance as local spacetime scale invariance (thus the name) in an attempt to unify general relativity with electromagnetism, later repurposing it more successfully [7] as an extension of the global phase invariance of the wave function in Dirac theory to local phase invariance, which yields Maxwell’s equations. The resulting “gauge principle,” formulated as a procedure for extending global symmetries to local symmetries, was then generalized to higher dimensional complex “rotations” by Yang and Mills [8].

This set of ideas was eventually given an even more geometric formulation in the language of fiber bundles (see e.g. [1]), which also accounts for global considerations. A scalar matter field (a generic term to encompass both scalar and operator field values) is defined as a section of a complex vector bundle over a (possibly curved) spacetime manifold; in analogy with tangent vector fields, the gauge potential is a connection defining parallel transport of these vectors, the field strength is the curvature of this connection, and a gauge transformation is a change of the frame defining the matter field components.

In the viewpoint adopted here, this geometric formulation positions the matter field as the primary quantity, with the gauge potential defining its parallel transport. Classical electromagnetism however, despite being the prototypical gauge theory, is typically described as a gauge theory with the four-current inserted by hand as an external quantity, while the notions of a gauge potential and field strength are preserved even in the absence of an associated matter field. Moreover, the Lagrangian is not gauge invariant, which from a geometric point of view is nonsensical. We will therefore refer to this formulation absent a matter field as “quasi-gauge electromagnetism.”

1.3 Overview

We would like to formulate the classical theory of charged massive continua as a gauge theory including a matter field. This matter field should determine a divergenceless four-current; but unlike in quantum theory, its equations of motion should not result in solutions with quantum characteristics. In particular, we should have no need to interpret the “on-shell” matter fields which satisfy these equations in terms of particles or probabilities; instead, they should determine a general classical four-current.

In the following we provide a geometric description of such a theory, which is based upon a gauge-invariant Lagrangian which includes a matter field, and which, like quasi-gauge electromagnetism, reproduces the full classical theory of charged massive continua, without any quantum characteristics. In addition, QED is shown to simplify to this theory under certain conditions. We will refer to this theory as “matter field electromagnetism.”

In Section 2 we summarize our geometric view of gauge theory and describe various geometrical quantities associated with our $U(1)$ gauge theory from both the real and complex viewpoints, taking pains to construct a consistent picture in the real case. Section 3 defines our Lagrangian for matter field electromagnetism, in terms of both geometry and complex algebra, and derives the equations of motion along with the results of Noether’s theorem. Section 4 constructs a quantum state corresponding to a classical current and shows that, as desired, QED

in the limit of such a state results in the matter field and equations of motion from matter field electromagnetism.

Throughout the paper we will use natural units, where the constants $c = G = \hbar = 1$, and the mostly pluses spacetime metric signature, where in an orthonormal frame the metric is $g_{\mu\nu} = \text{diag}(-1, 1, 1, 1)$.

2 Geometric $U(1)$ gauge theory

2.1 A geometric view of gauge theory

A common way to describe a scalar gauge theory is in terms of a multiplet of (usually complex) matter fields Φ^a and a Lagrangian which is written in terms of these fields along with their coordinate derivatives $\partial_\mu \Phi^a$. The Lagrangian is then noted to be invariant under a global gauge transformation, a complex matrix transformation of the Φ^a treated as vector components, where the matrix is an element of a matrix group, usually $U(1)$ or $SU(n)$ (hereafter referred to as simply $SU(n)$). The principle of minimal coupling then prescribes the introduction of a gauge potential to replace coordinate derivatives with gauge covariant derivatives. This promotes the global gauge invariance to a local gauge invariance, wherein the Lagrangian is invariant under multiplication by the matter field at each point by a different but smoothly varying matrix in $SU(n)$.

The geometric view of scalar gauge theory we take here (detailed in [4]) is based upon a vector bundle (E, M, X) over spacetime M , with the fiber $X \cong \mathbb{C}^n$ called the internal space. A matter field is a section of E , or equivalently an X -valued 0-form (function) on M . A choice of gauge in a region of M is a frame, a choice of orthonormal basis for the fiber X_p at each point p in the region, which allows us to express the matter field as a gauge-dependent \mathbb{C}^n -valued 0-form we denote $\vec{\Phi}$, with components Φ^a smoothly defined at each point. A gauge transformation is a change of frame, which in a choice of gauge corresponds to a matrix element smoothly defined at each point which we denote $\check{\gamma}^{-1} \in SU(n)$; the check decoration indicates a matrix value, and the element is defined as an inverse matrix applied to the basis so that the components Φ^a at each point in the region transform as $\vec{\Phi} \rightarrow \check{\gamma} \vec{\Phi}$. A gauge transformation is thus a “rotation” of the internal space basis at each point, or more precisely a linear transformation which leaves the complex inner product on the fiber X invariant, along with the complex volume element $\mathbf{e}_1 \wedge \cdots \wedge \mathbf{e}_n$ for $n > 1$; here \mathbf{e}_a is a complex orthonormal basis of X , and we use a sans serif font for internal space basis vectors to distinguish them from spacetime tangent space basis vectors.

In analogy with the tangent bundle, we introduce a connection defining parallel transport, an $su(n)$ -valued 1-form we denote

$$\check{\Gamma} \equiv -iq\check{A} \equiv -iqA^a_{b\mu}, \quad (2.1)$$

where the gauge potential $A^a_{b\mu}$ is thus a hermitian matrix-valued 1-form with a Greek spacetime index. Geometrically, $-iqA^a_{b\mu}$ is the a^{th} component of the difference between the frame \mathbf{e}_b and its parallel transport in the direction e_μ .

The gauge covariant derivative, which is geometrically the infinitesimal difference between $\vec{\Phi}$ and its parallel transport, can then be written in terms of forms and components as

$$\begin{aligned} D\vec{\Phi} &= d\vec{\Phi} + \check{\Gamma}\vec{\Phi}, \\ D_\mu \Phi^a &= \partial_\mu \Phi^a - iqA^a_{b\mu} \Phi^b. \end{aligned} \quad (2.2)$$

The connection defines a $su(n)$ -valued curvature 2-form written in terms of the field strength \check{F} as $-iqF^a_{b\mu\nu}$, where

$$\begin{aligned}\check{F} &\equiv d\check{A} - iq\check{A} \wedge \check{A}, \\ F^a_{b\mu\nu} &= \partial_\mu A^a_{b\nu} - \partial_\nu A^a_{b\mu} - iq(A^a_{c\mu}A^c_{b\nu} - A^a_{c\nu}A^c_{b\mu}).\end{aligned}\tag{2.3}$$

Under a gauge transformation $\check{\gamma}^{-1}$, these quantities transform as follows:

$$\begin{aligned}\vec{\Phi} &\rightarrow \check{\gamma}\vec{\Phi} \\ \check{F} &\rightarrow \check{\gamma}\check{F}\check{\gamma}^{-1} \\ \check{A} &\rightarrow \check{\gamma}\check{A}\check{\gamma}^{-1} + \frac{i}{q}\check{\gamma}d\check{\gamma}^{-1}\end{aligned}\tag{2.4}$$

In the case of $U(1)$ gauge theory, the matter field is complex-valued and denoted Φ , while the gauge potential A_μ is real-valued. A gauge transformation is then usually written $\gamma^{-1} \equiv e^{-iq\Lambda}$, under which the above relations simplify to:

$$\begin{aligned}D_\mu\Phi &= \partial_\mu\Phi - iqA_\mu\Phi \\ F_{\mu\nu} &= \partial_\mu A_\nu - \partial_\nu A_\mu \\ \Phi &\rightarrow e^{iq\Lambda}\Phi \\ F_{\mu\nu} &\rightarrow F_{\mu\nu} \\ A_\mu &\rightarrow A_\mu + \partial_\mu\Lambda\end{aligned}\tag{2.5}$$

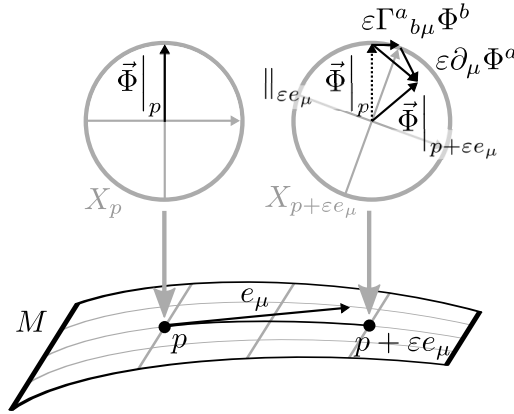


FIGURE 2.1: A gauge theory is a bundle over spacetime M with fiber a vector space X , and matter field $\vec{\Phi}$ a section of this bundle. If we choose a gauge, an orthonormal basis for each X_p , the matter field can be written in terms of components Φ^a , with a gauge transformation being a smoothly defined change of orthonormal basis for each X_p . The gauge covariant derivative in a given gauge can then be written $D_\mu\Phi^a = \partial_\mu\Phi^a + \Gamma^a_{b\mu}\Phi^b = \partial_\mu\Phi^a - iqA^a_{b\mu}\Phi^b$. Geometrically, $\varepsilon D_\mu\Phi^a = \vec{\Phi}\Big|_{p+\varepsilon e_\mu} - \parallel_{\varepsilon e_\mu} \vec{\Phi}\Big|_p$ is the difference between the matter field $\vec{\Phi}\Big|_{p+\varepsilon e_\mu}$ at a point infinitesimally displaced in the direction e_μ from p and its parallel transport from p , which we denote $\parallel_{\varepsilon e_\mu} \vec{\Phi}\Big|_p$.

2.2 The gauge potential

In $U(1)$ gauge theory, the matter field value at each point in spacetime is a complex number $\Phi \in \mathbb{C}$, which from our geometric viewpoint is the single complex component of an intrinsic complex vector in a given gauge (choice of unit length complex vector). A gauge transformation (new choice of unit length complex vector) $\Phi \rightarrow e^{iq\Lambda}\Phi$, or infinitesimally $\Phi \rightarrow \Phi + iq\Lambda\Phi$, changes the complex component, but does not change the intrinsic complex vector. Note that a choice of unit length complex vector is also a choice of volume element, which gauge transformations are only allowed to alter in one complex dimension; i.e. in one dimension we consider $U(1)$ instead of $SU(1)$.

Another unique feature of $U(1)$ gauge theory is that $U(1) \cong SO(2)$, the complete group of rotations in the decomplexified space, instead of a subgroup $SU(n) \subset SO(2n)$ of these rotations. The matter field at each point may therefore be viewed as a real vector $\vec{\Phi} \in \mathbb{R}^2$, with a gauge transformation a new choice of real orthonormal basis for the internal space which leaves $\vec{\Phi}$ unchanged but transforms its components Φ^a . We will adopt this view as our primary one, and will take it quite literally; but we will utilize the complex notation in parallel with the vector notation, since electromagnetism is almost universally expressed this way, and the definition of the gauge potential A_μ is dependent upon the complex viewpoint.

We associate the rotation of a real vector $\vec{\Phi} \in \mathbb{R}^2$ by θ radians with the complex multiplication $e^{i\theta}\Phi$ in \mathbb{C} . This rotation is usually depicted as being in the counterclockwise direction, since the real axis is usually depicted as the horizontal axis. Therefore, going forward we will use the word “rotation” to mean “counterclockwise rotation in this depiction” or “rotation from the positive real towards the positive imaginary axis.”

Now, $-iqA_\mu$ is the imaginary number which when multiplied by a unit basis vector gives the infinitesimal difference between the basis vector at a displaced point and its parallel transport. Since this displacement is infinitesimal and rotates a unit vector, the rotation is by $-qA_\mu$ radians, so that we can view q as a conversion factor between units, i.e. a rotational multiplier specifying internal space radians per unit spacetime length for unit A_μ . We may then write the (counterclockwise instantaneous) angular velocity (relative to parallel transport) of the internal space frame (gauge) in the e_μ direction as

$$A_\mu^{\curvearrowright} \equiv -qA_\mu \tag{2.6}$$

in radians per coordinate length; a positive gauge potential value then corresponds to a clockwise frame rotation if q is positive.

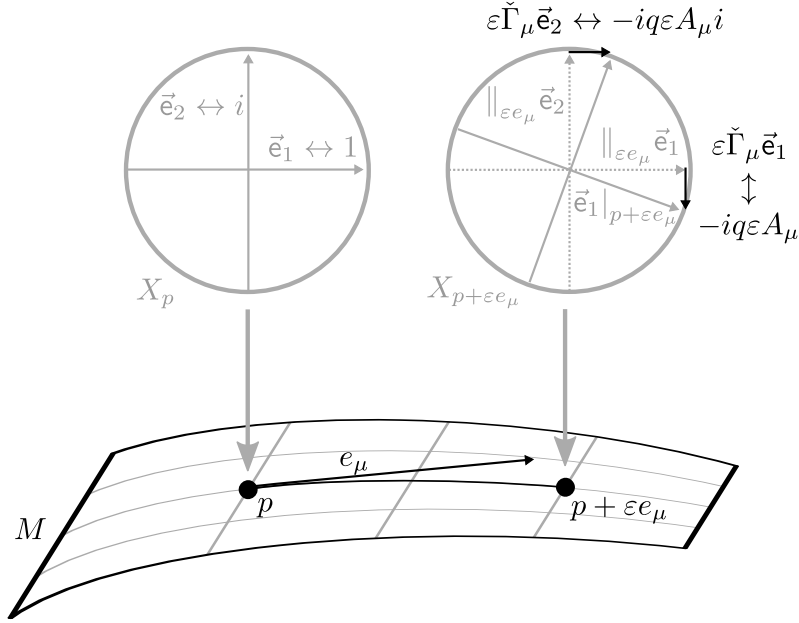


FIGURE 2.2: In a given choice of gauge, the $so(2)$ -valued connection $\tilde{\Gamma}$ is a matrix which applied to any frame vector \vec{e}_a yields the difference between the frame vector $\vec{e}_a|_{p+\varepsilon e_\mu}$ at the infinitesimally displaced point and the parallel transported frame vector $||_{\varepsilon e_\mu} \vec{e}_a$. In the complex view, the connection is $-iqA$, a complex number which when multiplied by any frame vector yields the difference between the frame vector at the new point and the parallel transported frame vector, again as a complex number. For example, the internal space frame vector \vec{e}_2 corresponds to i , so that the difference is $-iqAi = qA$, which is a positive real number if q and A are. q may therefore be viewed as a conversion factor which in the chosen units makes qA_μ the clockwise angular velocity of the frame (relative to parallel transport) in the e_μ direction. Note that if $\mu \neq 0$ this “velocity” will be in radians per unit distance instead of radians per unit time.

2.3 Inner products

The frame rotations of the previous section imply that we define the real inner product on the internal space $\mathbb{R}^2 \cong \mathbb{C}$ as the real part of the complex inner product $\langle \vec{\Phi}, \vec{\Psi} \rangle_{\mathbb{R}} = \text{Re} \langle \Phi, \Psi \rangle_{\mathbb{C}}$; in particular, the squared length of a matter field vector may then be written

$$\begin{aligned} \langle \vec{\Phi}, \vec{\Phi} \rangle_{\mathbb{R}} &= \|\vec{\Phi}\|^2 = \Phi^a \Phi_a \\ &= \langle \Phi, \Phi \rangle_{\mathbb{C}} = \Phi^* \Phi = |\Phi|^2, \end{aligned} \tag{2.7}$$

where $|\Phi|$ is the modulus and Φ^* is the complex conjugate of the complex number Φ . For the field strength, we have

$$\begin{aligned} \langle F, F \rangle &= \frac{1}{2} F_{\mu\nu} F^{\mu\nu} \\ &= \frac{1}{2} (\partial_\mu A_\nu - \partial_\nu A_\mu) (\partial^\mu A^\nu - \partial^\nu A^\mu) \\ &= \partial_\mu A_\nu \partial^\mu A^\nu - \partial_\mu A_\nu \partial^\nu A^\mu, \end{aligned} \tag{2.8}$$

where we recall the k -form inner product relation $\langle \varphi, \psi \rangle_{\text{form}} = \frac{1}{k!} \varphi_{\mu_1 \dots \mu_k} \psi^{\mu_1 \dots \mu_k}$ and in the last line we swap dummy indices and combine terms.

We can write the “squared length” of the gauge covariant derivative as

$$\begin{aligned}
\langle D_\mu \vec{\Phi}, D_\mu \vec{\Phi} \rangle &\equiv (D^\mu \Phi)^* D_\mu \Phi \\
&= (\partial^\mu \Phi^* + iq A^\mu \Phi^*) (\partial_\mu \Phi - iq A_\mu \Phi) \\
&= \partial^\mu \Phi^* \partial_\mu \Phi + iq A^\mu (\Phi^* \partial_\mu \Phi - \Phi \partial_\mu \Phi^*) + q^2 |\Phi|^2 A_\mu A^\mu.
\end{aligned} \tag{2.9}$$

If we define

$$\begin{aligned}
\Phi &\equiv |\Phi| e^{i\varphi} \\
\Rightarrow D_\mu \Phi &= \frac{\Phi}{|\Phi|} D_\mu |\Phi| + i\Phi D_\mu \varphi \\
&= \partial_\mu \Phi - iq A_\mu \Phi \\
&= \frac{\Phi}{|\Phi|} \partial_\mu |\Phi| + i\Phi \partial_\mu \varphi - iq A_\mu \Phi,
\end{aligned} \tag{2.10}$$

we see that geometrically

$$\begin{aligned}
D_\mu |\Phi| &= \partial_\mu |\Phi|, \\
D_\mu \varphi &= \partial_\mu \varphi - q A_\mu
\end{aligned} \tag{2.11}$$

are the difference in length and angle between the matter field and its parallel transport per unit distance in the direction e_μ . In terms of these quantities, we have

$$\begin{aligned}
\langle D_\mu \Phi, D_\mu \Phi \rangle &= \left(\frac{\Phi^*}{|\Phi|} D^\mu |\Phi| - i\Phi^* D^\mu \varphi \right) \left(\frac{\Phi}{|\Phi|} D_\mu |\Phi| + i\Phi D_\mu \varphi \right) \\
&= \langle D_\mu |\Phi|, D_\mu |\Phi| \rangle + |\Phi|^2 \langle D_\mu \varphi, D_\mu \varphi \rangle.
\end{aligned} \tag{2.12}$$

2.4 The spacetime gradient

$\langle D_\mu \varphi, D_\mu \varphi \rangle$ is the magnitude of the four-vector $D^\mu \varphi$, which is a “spacetime gradient.” Since we find no ready reference, we characterize the direction of this four-vector here. For any non-null spacetime four-vector V^μ , we may choose an orthonormal basis for the tangent space for which $V = L e_\parallel$, with $\langle e_\parallel, e_\parallel \rangle = \pm 1$ and any other basis four-vector e_\perp orthogonal to V . For any unit four-vector $\langle B, B \rangle = \pm 1$ which is a boost of e_\parallel in the same part of the light cone, we have

$$\begin{aligned}
B &= e_\parallel + b e_\parallel + c e_\perp \\
\Rightarrow V_\mu B^\mu &= \pm L (1 + b)
\end{aligned} \tag{2.13}$$

for positive numbers b and c (see Figure 2.3); e_\parallel is therefore the direction U for which the absolute value $|V_\mu U^\mu|$ is at a minimum under boosts. Similarly, for any unit four-vector $\langle R, R \rangle = \pm 1$ which is a rotation of e_\parallel in the same part of the light cone (excluding $-e_\parallel$), we have

$$\begin{aligned}
R &= e_\parallel - r e_\parallel + s e_\perp \\
\Rightarrow V_\mu R^\mu &= \pm L (1 - r)
\end{aligned} \tag{2.14}$$

for positive numbers $r < 2$ and s ; e_\parallel is therefore the direction U for which the absolute value $|V_\mu U^\mu|$ is at a maximum under rotations.

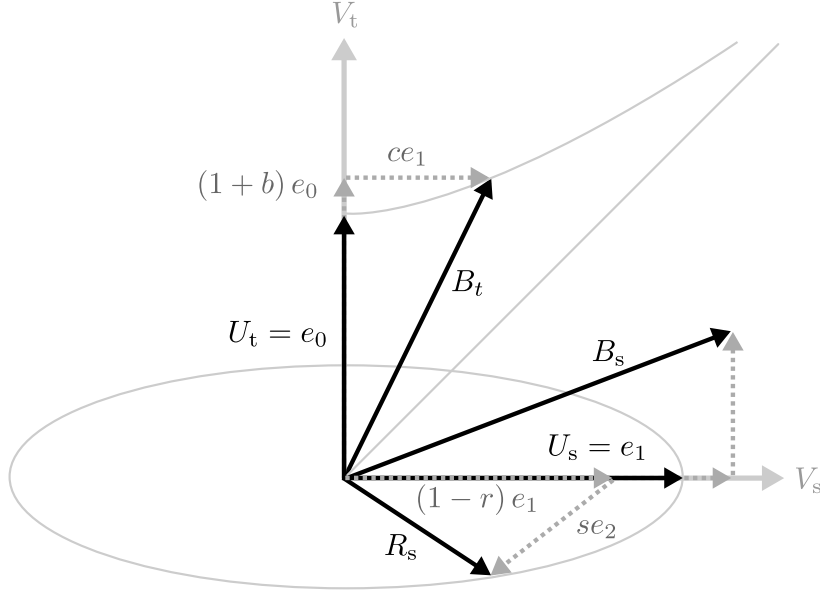


FIGURE 2.3: For a time-like vector V_t and a space-like vector V_s , the unit vector U parallel to V is the unit vector for which $|V_\mu U^\mu|$ is a minimum compared to any boosted unit vector B , and is a maximum compared to any rotated unit vector R .

With these results in hand, we may geometrically describe $D^\mu \varphi$ as pointing in the direction U^μ in which $|D_U \varphi| = |U^\mu D_\mu \varphi|$ is smallest under boosts and largest under rotations (the latter corresponding to the usual gradient description as the “direction of steepest ascent”). In the interest of brevity we may say that $D^\mu \varphi$ points in the direction U in which $D_U \varphi$ is extremal; in particular, $D_{U^\perp} \varphi = 0$ for any U^\perp orthogonal to U . We may then say that $|\langle D_\mu \varphi, D_\mu \varphi \rangle|$ is the squared angular difference between the matter field and its parallel transport per unit distance in the direction in which this difference is extremal.

Note that $D_\mu \Phi$ has values which are complex and therefore not ordered, disallowing the above interpretation, and there will in general be different directions in which the change in the modulus and phase are extremal.

2.5 Matter field rotation

The imaginary part of the complex inner product is just the real inner product with one of the arguments rotated by $\pi/2$, i.e.

$$\begin{aligned} \text{Im} \langle \Psi, \Phi \rangle_{\mathbb{C}} &= \text{Re} (-i \langle \Psi, \Phi \rangle_{\mathbb{C}}) \\ &= \left\langle \vec{\Psi}, -\overrightarrow{(i\Phi)} \right\rangle_{\mathbb{R}} \\ &= \left\langle \overrightarrow{(i\Psi)}, \vec{\Phi} \right\rangle_{\mathbb{R}}. \end{aligned}$$

Since the real inner product is geometrically a projection, we may express the lengths of the components of $\vec{\Psi}$ parallel and perpendicular to $\vec{\Phi}$ as

$$\begin{aligned}
\vec{\Psi}^{\parallel\vec{\Phi}} &= \frac{\langle \vec{\Psi}, \vec{\Phi} \rangle_{\mathbb{R}}}{\|\vec{\Phi}\|} = \frac{\operatorname{Re} \langle \Psi, \Phi \rangle_{\mathbb{C}}}{|\Phi|} \\
&= \frac{(\Phi^* \Psi + \Phi \Psi^*)}{2|\Phi|}, \\
\vec{\Psi}^{\perp\vec{\Phi}} &= \frac{\langle \vec{\Psi}, \overrightarrow{(i\Phi)} \rangle_{\mathbb{R}}}{\|\vec{\Phi}\|} = \frac{-\operatorname{Im} \langle \Psi, \Phi \rangle_{\mathbb{C}}}{|\Phi|} \\
&= \frac{-i(\Phi^* \Psi - \Phi \Psi^*)}{2|\Phi|}.
\end{aligned} \tag{2.15}$$

In particular, defining

$$\begin{aligned}
D_{\mu}^{\parallel} \vec{\Phi} &\equiv \left(D_{\mu} \vec{\Phi} \right)^{\parallel\vec{\Phi}} \\
D_{\mu}^{\perp} \vec{\Phi} &\equiv \left(D_{\mu} \vec{\Phi} \right)^{\perp\vec{\Phi}},
\end{aligned}$$

we have

$$\begin{aligned}
2 \|\vec{\Phi}\| D_{\mu}^{\parallel} \vec{\Phi} &= 2 \langle D_{\mu} \vec{\Phi}, \vec{\Phi} \rangle_{\mathbb{R}} \\
&= 2 \operatorname{Re} \langle D_{\mu} \Phi, \Phi \rangle_{\mathbb{C}} \\
&= \Phi^* D_{\mu} \Phi + \Phi (D_{\mu} \Phi)^* \\
&= \Phi^* \partial_{\mu} \Phi + \Phi \partial_{\mu} \Phi^* \\
&= \partial_{\mu} |\Phi|^2, \\
2 \|\vec{\Phi}\| D_{\mu}^{\perp} \vec{\Phi} &= 2 \langle D_{\mu} \vec{\Phi}, \overrightarrow{(i\Phi)} \rangle_{\mathbb{R}} \\
&= 2 \operatorname{Im} \langle \Phi, D_{\mu} \Phi \rangle_{\mathbb{C}} \\
&= -i (\Phi^* D_{\mu} \Phi - \Phi (D_{\mu} \Phi)^*) \\
&= -i \left(\Phi^* \partial_{\mu} \Phi - \Phi \partial_{\mu} \Phi^* - 2iq |\Phi|^2 A_{\mu} \right).
\end{aligned} \tag{2.16}$$

As expected, since it measures the change in the length of $\vec{\Phi}$, we can see that $D_{\mu}^{\parallel} \vec{\Phi}$ is independent of A_{μ} , which affects only rotations; it may also be written

$$\begin{aligned}
D_{\mu}^{\parallel} \vec{\Phi} &= \partial_{\mu} |\Phi| \\
&= D_{\mu} |\Phi|.
\end{aligned} \tag{2.17}$$

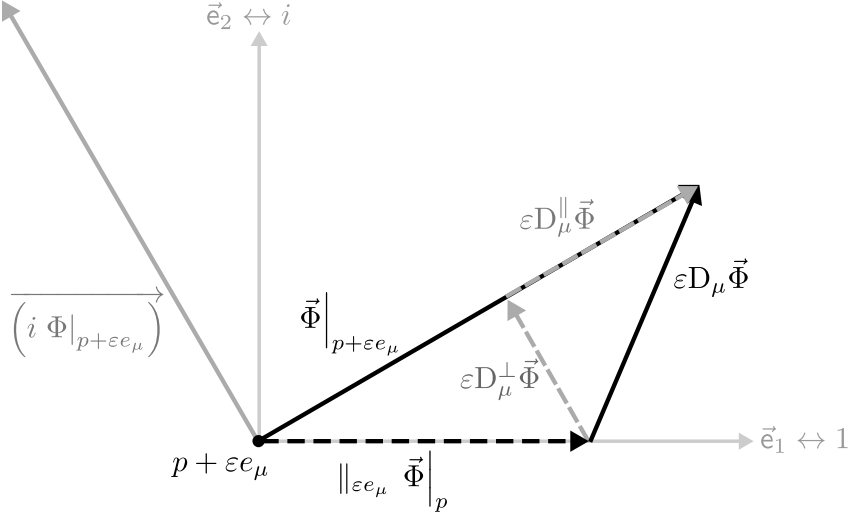


FIGURE 2.4: The internal space vector $D_\mu \vec{\Phi}$ may be split into components parallel and perpendicular to $\vec{\Phi}$. The length of the parallel component is the orthogonal projection of $D_\mu \vec{\Phi}$ on to $\vec{\Phi}$, which is the real inner product over the length of $\vec{\Phi}$, i.e. $D_\mu^\parallel \vec{\Phi} = \langle D_\mu \vec{\Phi}, \vec{\Phi} \rangle_{\mathbb{R}} / \|\vec{\Phi}\|$. The length of the perpendicular component $D_\mu^\perp \vec{\Phi}$ is the orthogonal projection of $D_\mu \vec{\Phi}$ on to the $\pi/2$ -rotated $\vec{\Phi}$, which is $\langle D_\mu \vec{\Phi}, \overrightarrow{(i\Phi)} \rangle_{\mathbb{R}} = \text{Im} \langle \Phi, D_\mu \Phi \rangle_{\mathbb{C}}$ over the length of $\vec{\Phi}$. In the figure we see that since $\overrightarrow{(i\Phi)}$ is rotated in the counterclockwise direction, a positive value of $D_\mu^\perp \vec{\Phi}$ represents a counterclockwise rotation of $\vec{\Phi}$ relative to parallel transport.

Now, $D_\mu^\perp \vec{\Phi}$ is the length of the component perpendicular to $\vec{\Phi}$ of the difference between $\vec{\Phi}$ and its parallel transport in the e_μ direction, i.e. it is the distance by which $\vec{\Phi}$ moves due to rotation, ignoring the change in its length. Since the rotation is infinitesimal, the sine is equal to the angle in radians; hence the angular velocity of $\vec{\Phi}$ relative to parallel transport per unit distance in the e_μ direction is

$$\begin{aligned}
D_\mu^\times \vec{\Phi} &\equiv \frac{D_\mu^\perp \vec{\Phi}}{\|\vec{\Phi}\|} \\
&= \frac{\text{Im} \langle \Phi, D_\mu \Phi \rangle_{\mathbb{C}}}{|\Phi|^2} \\
&= \frac{\text{Im} \langle \Phi, \partial_\mu \Phi \rangle_{\mathbb{C}}}{|\Phi|^2} - q A_\mu \\
&= \frac{\partial_\mu^\perp \vec{\Phi}}{\|\vec{\Phi}\|} + A_\mu^\times \\
&= \partial_\mu^\times \vec{\Phi} + A_\mu^\times
\end{aligned} \tag{2.18}$$

in radians per coordinate length. Note that as expected, this is the counterclockwise angular velocity of the components in the chosen gauge plus the counterclockwise angular velocity of the coordinate axes relative to parallel transport. We can also see this by using (2.10), whereby

the third line above yields

$$\begin{aligned}
D_\mu^\times \Phi &= \frac{-i(\Phi^* \partial_\mu \Phi - \Phi \partial_\mu \Phi^*)}{2|\Phi|^2} - qA_\mu \\
&= \partial_\mu \varphi - qA_\mu \\
&= D_\mu \varphi,
\end{aligned} \tag{2.19}$$

which again splits into the angular velocity of the coordinate plus the angular velocity of the coordinate axes.

The above results allow us to use (2.12) to express the squared length of the perpendicular component in terms of $\vec{\Phi} \in \mathbb{R}^2$, i.e.

$$\begin{aligned}
\langle D_\mu^\perp \vec{\Phi}, D_\mu^\perp \vec{\Phi} \rangle &= \|\vec{\Phi}\|^2 \langle D_\mu^\times \vec{\Phi}, D_\mu^\times \vec{\Phi} \rangle = |\Phi|^2 \langle D_\mu \varphi, D_\mu \varphi \rangle \\
&= \langle D_\mu \Phi, D_\mu \Phi \rangle - \langle D_\mu |\Phi|, D_\mu |\Phi| \rangle \\
&= \langle D_\mu \vec{\Phi}, D_\mu \vec{\Phi} \rangle - \langle D_\mu^\parallel \vec{\Phi}, D_\mu^\parallel \vec{\Phi} \rangle \\
&= D_\mu \Phi^a D^\mu \Phi_a - \frac{1}{\|\vec{\Phi}\|^2} \langle D_\mu \vec{\Phi}, \vec{\Phi} \rangle_{\mathbb{R}} \langle D^\mu \vec{\Phi}, \vec{\Phi} \rangle_{\mathbb{R}} \\
&= D_\mu \Phi^a D^\mu \Phi_a - (\Phi_c \Phi^c)^{-1} \Phi^a (D_\mu \Phi_a) \Phi^b (D^\mu \Phi_b).
\end{aligned} \tag{2.20}$$

Finally, multiplying by the area per radian yields

$$\begin{aligned}
D_\mu^\triangleleft \vec{\Phi} &\equiv D_\mu^\times \vec{\Phi} \frac{\pi \|\vec{\Phi}\|^2}{2\pi} \\
&= \frac{1}{2} \|\vec{\Phi}\|^2 D_\mu^\times \vec{\Phi} \\
&= \frac{1}{2} \|\vec{\Phi}\| D_\mu^\perp \vec{\Phi},
\end{aligned} \tag{2.21}$$

the (counterclockwise) area swept out by the matter field (relative to parallel transport) per unit distance in the e_μ direction.

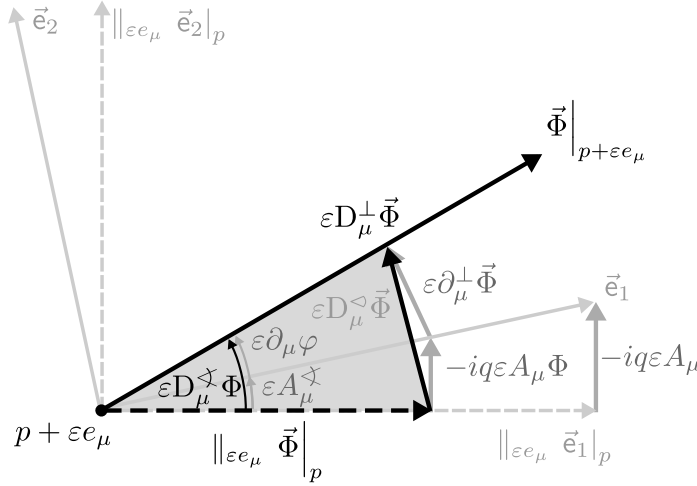


FIGURE 2.5: The infinitesimal counterclockwise rotation of the matter field vector relative to parallel transport per unit distance in the e_μ direction is $D_\mu^\perp \Phi = \partial_\mu \varphi + A_\mu^\perp$, the rotation of the angle in $\Phi \equiv |\Phi| e^{i\varphi}$ plus the rotation of the coordinate axes. The infinitesimal area swept out by the rotation of the matter field is $D_\mu^\perp \vec{\Phi} = \frac{1}{2} \|\vec{\Phi}\| D_\mu^\perp \vec{\Phi}$.

2.6 Quasi-gauge electromagnetism

Classical electromagnetism, excluding mass and gravity, is usually defined (using natural units and the mostly pluses metric signature in flat spacetime) as a $U(1)$ gauge theory with no matter field and Lagrangian

$$L_{\widehat{\text{EM}}} \equiv A_\mu J_q^\mu - \frac{1}{4} F_{\mu\nu} F^{\mu\nu}, \quad (2.22)$$

where

$$J_q^\mu \equiv q J^\mu \equiv q \rho_0 U^\mu \quad (2.23)$$

is the electromagnetic four-current, which may be defined in terms of the charge q and the matter four-current J , which in turn may be defined in terms of the matter rest density ρ_0 and the unit time-like four-vector U in the direction of the four-current. The charge q may be viewed as being per particle number (theoretically fractional for a continuum), which substitutes “particle number” for “matter” above.

The equations of motion (EOM) which result from varying the gauge potential are (see Section 3.3, or for a treatment in terms of forms see Section 4.1 in [3]) Maxwell’s equations

$$J_q^\nu = \nabla_\mu F^{\nu\mu} \quad (2.24)$$

$$\Rightarrow \nabla_\nu J_q^\nu = \nabla_\nu \nabla_\mu F^{\nu\mu} = 0, \quad (2.25)$$

where ∇ is the Levi-Civita covariant derivative, so that (2.25) implies J_q is divergenceless. These EOM are used to excuse the fact that the Lagrangian is not gauge invariant (and is therefore ill-defined from the geometric point of view), since under a gauge transformation $e^{-iq\Lambda}$ we have

$$\begin{aligned} A_\mu &\rightarrow A_\mu + \partial_\mu \Lambda \\ \Rightarrow L_{\widehat{\text{EM}}} &\rightarrow L_{\widehat{\text{EM}}} - J_q^\mu \partial_\mu \Lambda \\ &= L_{\widehat{\text{EM}}} - \nabla_\mu (J_q^\mu \Lambda) + \Lambda \nabla_\mu J_q^\mu, \end{aligned} \quad (2.26)$$

where the first extra term is a divergence and therefore does not change the equations of motion, while the second vanishes via the EOM. Varying the metric (see Section 3.5) identifies the Hilbert stress energy momentum (SEM) tensor as

$$T_{\text{EM}}^{\mu\nu} \equiv F^{\mu\lambda} F^\nu{}_\lambda - \frac{1}{4} F^{\lambda\sigma} F_{\lambda\sigma} g^{\mu\nu}. \quad (2.27)$$

Following e.g. [2], we may include gravity and associate a mass m as well as a charge with the four-current by defining

$$L_{\text{GEM}} \equiv -m \sqrt{-J^\mu J^\nu g_{\mu\nu}} + q A_\mu J^\mu - \frac{1}{4} g^{\mu\nu} g^{\lambda\sigma} F_{\mu\lambda} F_{\nu\sigma} + \frac{1}{16\pi} R, \quad (2.28)$$

where R is the spacetime scalar curvature. The new terms leave the gauge potential EOM unchanged, but upon variation of the metric yield a Hilbert SEM tensor with a time-like dust term

$$T_{\text{GEM}}^{\mu\nu} \equiv m \rho_0 U^\mu U^\nu + T_{\text{EM}}^{\mu\nu}. \quad (2.29)$$

This tensor is proportional to the Einstein tensor and hence must be divergenceless, which (see Section 3.5) yields the equations of geodesic deviation

$$m \rho_0 (\nabla_U U)^\mu = F^\mu{}_\nu J_q^\nu, \quad (2.30)$$

better known as the Lorentz force law.

2.7 Klein-Gordon theory

For reference, we here summarize Klein-Gordon theory (complex, minimally coupled, and in flat spacetime; sometimes then called scalar electrodynamics or scalar QED), which is usually defined (again using natural units and the mostly pluses metric signature) as a $U(1)$ gauge theory with a complex scalar matter field and Lagrangian

$$L_{\text{KG}} \equiv - (D_\mu \Phi)^* D^\mu \Phi - m^2 \Phi^* \Phi - \frac{1}{4} F_{\mu\nu} F^{\mu\nu}. \quad (2.31)$$

This is of course usually considered as a quantum theory, but here we want to explore whether it can provide at least inspiration for a model of classical electromagnetism.

Expanding the first and last terms (see Section 3.1), we find the EOM from varying the gauge potential are

$$-iq (\Phi^* D^\nu \Phi - \Phi (D^\nu \Phi)^*) = \nabla_\mu F^{\nu\mu}, \quad (2.32)$$

allowing us to identify the divergenceless matter four-current

$$J^\nu \equiv -i (\Phi^* D^\nu \Phi - \Phi (D^\nu \Phi)^*), \quad (2.33)$$

in terms of which (2.32) is Maxwell's equations. Varying the matter field, however, results in the Klein-Gordon equation

$$D_\mu D^\mu \Phi = m^2 \Phi, \quad (2.34)$$

from which point it is difficult to proceed classically. Firstly, these EOM do not constrain the particle density associated with J to be positive, and secondly, we have no way to eliminate Φ from the Lagrangian in order to obtain the classical Hilbert SEM tensor $T_{\text{GEM}}^{\mu\nu}$ of (2.29).

We nevertheless may obtain some results which might act as inspiration for a classical theory by taking $A = 0$. Then (free complex) Klein-Gordon theory no longer includes electromagnetism, but the associated Klein-Gordon equation

$$\partial_\mu \partial^\mu \Phi = m^2 \Phi \quad (2.35)$$

has a general solution which is a linear combination of plane wave solutions

$$\Phi_P \equiv |\Phi| e^{iP_\mu x^\mu}, \quad (2.36)$$

where the complex modulus $|\Phi|$ and the four-vector P are constant. Taking derivatives, we have

$$\begin{aligned} \partial_\mu \Phi_P &= iP_\mu \Phi_P \\ \Rightarrow \partial_\mu \partial^\mu \Phi_P &= -P_\mu P^\mu \Phi_P = m^2 \Phi_P \\ \Rightarrow P^\mu &= mU^\mu, \end{aligned} \quad (2.37)$$

where U is again a unit time-like four-vector, while

$$\begin{aligned} J_P^\mu &= 2|\Phi|^2 P^\mu \\ \Rightarrow \rho_0 &= 2m|\Phi|^2. \end{aligned} \quad (2.38)$$

Geometrically, these are matter fields which rotate in the time-like P^μ direction with an angular velocity of m radians per unit proper time, and whose constant length squared is proportional to the rest density. Moreover, on-shell for a plane wave the Lagrangian may be written as

$$L_{\text{KG}-P} = -\frac{1}{2}m\rho_0 U_\mu U_\nu g^{\mu\nu} - \frac{1}{2}m\rho_0, \quad (2.39)$$

which upon varying the metric (see Section 3.5) yields a time-like dust Hilbert SEM tensor of $m\rho_0 U^\mu U^\nu$.

This is all quite suggestive, but faces two issues as inspiration for constructing a classical gauge theory of electromagnetism: (1) we eliminated the electromagnetic interaction to get solutions, and (2) we cannot construct a general composite classical four-current by combining plane wave solutions, since their phases interfere with each other, i.e. they are quantum in nature. In Section 3 which follows, we arrive at an alternative Lagrangian which avoids these issues while taking advantage of the above observations.

3 Matter field electromagnetism

3.1 The Lagrangian

With the geometric quantities of Section 2 in hand, we now define matter field electromagnetism (MFEM) (again using natural units and the mostly pluses metric signature) as a geometric $U(1)$ gauge theory with Lagrangian

$$\begin{aligned} L_{\text{EM}} &\equiv -\left\langle D_\mu^\perp \vec{\Phi}, D_\mu^\perp \vec{\Phi} \right\rangle - m^2 \left\langle \vec{\Phi}, \vec{\Phi} \right\rangle - \frac{1}{2} \langle F, F \rangle \\ &= \frac{1}{4|\Phi|^2} (\Phi^* D_\mu \Phi - \Phi (D_\mu \Phi)^*) (\Phi^* D^\mu \Phi - \Phi (D^\mu \Phi)^*) - m^2 |\Phi|^2 - \frac{1}{4} F_{\mu\nu} F^{\mu\nu}. \end{aligned} \quad (3.1)$$

Geometrically, the absolute value of the dynamical term is the squared perpendicular distance between the matter field and its parallel transport per unit distance in the direction in which this distance is extremal. Its negative can be written in terms of various quantities as

$$\begin{aligned}
-L_{\text{EM-D}} &= \left\| D_\mu^\perp \vec{\Phi} \right\|^2 \\
&= \left\| \vec{\Phi} \right\|^2 \left\langle D_\mu^\nabla \vec{\Phi}, D_\mu^\nabla \vec{\Phi} \right\rangle \\
&= \left\| D_\mu \vec{\Phi} \right\|^2 - \frac{1}{\left\| \vec{\Phi} \right\|^2} \left\langle D_\mu \vec{\Phi}, \vec{\Phi} \right\rangle_{\mathbb{R}} \left\langle D^\mu \vec{\Phi}, \vec{\Phi} \right\rangle_{\mathbb{R}} \\
&= D_\mu \Phi^a D^\mu \Phi_a - (\Phi_c \Phi^c)^{-1} \Phi^a (D_\mu \Phi_a) \Phi^b (D^\mu \Phi_b) \\
&= \frac{1}{|\Phi|^2} \text{Im} \langle D_\mu \Phi, \Phi \rangle_{\mathbb{C}} \text{Im} \langle D^\mu \Phi, \Phi \rangle_{\mathbb{C}} \\
&= |\Phi|^2 (\partial_\mu \varphi - q A_\mu \varphi) (\partial^\mu \varphi - q A^\mu \varphi).
\end{aligned} \tag{3.2}$$

Note that if $D_\mu^\parallel \vec{\Phi} = 0$, i.e. if the matter field has constant length, then $D_\mu^\perp \vec{\Phi} = D_\mu \vec{\Phi}$ and our Lagrangian is identical to the Klein-Gordon Lagrangian.

In order to vary the gauge potential, we must express the Lagrangian explicitly in terms of A_μ . Expanding out the gauge covariant derivatives yields a dynamical term for gauge potential variations of

$$\begin{aligned}
L_{\text{EM-D}} &= \frac{1}{4|\Phi|^2} \left\| \Phi^* \partial_\mu \Phi - \Phi \partial_\mu \Phi^* - 2iq |\Phi|^2 A_\mu \right\|^2 \\
\Rightarrow L_{\text{EM-D}}(A_\mu) &= -iq A_\mu (\Phi^* \partial^\mu \Phi - \Phi \partial^\mu \Phi^*) - q^2 |\Phi|^2 A_\mu A^\mu.
\end{aligned} \tag{3.3}$$

Note that this is identical to that of the Klein-Gordon dynamical term

$$\begin{aligned}
L_{\text{KG-D}} &= -(\partial_\mu \Phi - iq A_\mu \Phi) (\partial^\mu \Phi^* + iq A^\mu \Phi^*) \\
\Rightarrow L_{\text{KG-D}}(A_\mu) &= -iq A_\mu (\Phi^* \partial^\mu \Phi - \Phi \partial^\mu \Phi^*) - q^2 |\Phi|^2 A_\mu A^\mu,
\end{aligned} \tag{3.4}$$

which means we will end up with the same gauge potential EOM.

3.2 Matter field equations of motion

The Euler-Lagrange equation may be written

$$\frac{\partial L}{\partial \Phi} = D_\mu p_\Phi^\mu \tag{3.5}$$

in terms of the canonical momentum

$$p_\Phi^\mu \equiv \frac{\partial L}{\partial (D_\mu \Phi)}. \tag{3.6}$$

In keeping with our geometrical viewpoint, we opt to work here in terms of the real vector components Φ^a , but in Section 3.6 we derive the same results in terms of Φ and Φ^* as independent

quantities, as is more common. Recalling (2.20), we have

$$\begin{aligned}
L_{\text{EM}}(\Phi^a, D_\mu \Phi^a) &= -D_\mu \Phi^a D^\mu \Phi_a + (\Phi_c \Phi^c)^{-1} \Phi^a (D_\mu \Phi_a) \Phi^b (D^\mu \Phi_b) - m^2 \Phi_a \Phi^a, \\
\frac{\partial L_{\text{EM}}}{\partial \Phi^d} &= -2 (\Phi_c \Phi^c)^{-2} \Phi_d \Phi^a (D_\mu \Phi_a) \Phi^b (D^\mu \Phi_b) \\
&\quad + 2 (\Phi_c \Phi^c)^{-1} \Phi^a (D_\mu \Phi_a) (D^\mu \Phi_d) - 2m^2 \Phi_d, \\
p_{\Phi^d}^\mu &= \frac{\partial L_{\text{EM}}}{\partial (D_\mu \Phi^d)} = -2 D^\mu \Phi_d + 2 (\Phi_c \Phi^c)^{-1} \Phi^a (D^\mu \Phi_a) \Phi_d \\
&\Rightarrow D_\mu p_{\Phi^d}^\mu = -2 D_\mu D^\mu \Phi_d - 4 (\Phi_c \Phi^c)^{-2} \Phi^b (D_\mu \Phi_b) \Phi^a (D^\mu \Phi_a) \Phi_d \\
&\quad + 2 (\Phi_c \Phi^c)^{-1} D_\mu \Phi^a (D^\mu \Phi_a) \Phi_d \\
&\quad + 2 (\Phi_c \Phi^c)^{-1} \Phi^a (D_\mu D^\mu \Phi_a) \Phi_d + 2 (\Phi_c \Phi^c)^{-1} \Phi^a (D^\mu \Phi_a) D_\mu \Phi_d.
\end{aligned} \tag{3.7}$$

But

$$2 (\Phi_c \Phi^c)^{-1} \Phi^a (D_\mu D^\mu \Phi_a) \Phi_d = 2 (D_\mu D^\mu \Phi_d) \tag{3.8}$$

since applying each side to Φ^d yields the same result. Therefore the Euler-Lagrange equation is

$$\begin{aligned}
-2m^2 \Phi_d &= -2 (\Phi_c \Phi^c)^{-2} \Phi^b (D_\mu \Phi_b) \Phi^a (D^\mu \Phi_a) \Phi_d + 2 (\Phi_c \Phi^c)^{-1} D_\mu \Phi^a D^\mu \Phi_a \Phi_d \\
&= -2 (\Phi_c \Phi^c)^{-1} \Phi_d \left(-D_\mu \Phi^a D^\mu \Phi_a + (\Phi_c \Phi^c)^{-1} \Phi^a (D^\mu \Phi_a) \Phi^b (D_\mu \Phi_b) \right) \\
&\Rightarrow -m^2 = \left\langle D_\mu^\times \vec{\Phi}, D_\mu^\times \vec{\Phi} \right\rangle.
\end{aligned} \tag{3.9}$$

We obtain this same result if, as is more common, we use the equivalent Euler-Lagrange expression $\partial L / \partial \Phi = \partial_\mu (\partial L / \partial (\partial_\mu \Phi))$ in flat spacetime.

Using the results of Section 2.3, we may geometrically describe the solutions of this equation as those for which at every point in spacetime, the unit length four-vector U^μ in the direction of extremal angular velocity is time-like, and in this direction the angular velocity is constant and equal to m :

$$D_U^\times \vec{\Phi} = \pm m \tag{3.10}$$

So when the matter field satisfies the EOM (is on-shell), m is identified with the (constant) angular velocity of the matter field (relative to parallel transport) per unit proper time in the direction for which this angular velocity is extremal. In Section 3.5, m will be also identified as the mass associated with the matter four-current, which in Section 3.3 we will see points in this same direction.

We may also note that the matter field part of L_{EM} vanishes on-shell (as expected from Euler's homogeneous function theorem, since it is homogeneous of degree 2 and $\nabla_\mu (\Phi^d p_{\Phi^d}^\mu) = 0$); and we now have yet another way to express the negative dynamical term, this time as the square of the canonical momentum

$$-4L_{\text{EM-D}} = \|p_\Phi\|^2, \tag{3.11}$$

reminiscent of Lagrangians for relativistic particles (the canonical momentum obtained in Section 3.6 by differentiating by Φ independently of Φ^* even removes the factor of four).

3.3 Gauge potential equations of motion

From (3.3) and (2.8), the Lagrangian for gauge potential variations is

$$\begin{aligned} L_{\text{EM}}(A_\mu, \partial_\nu A_\mu) &= -iqA_\mu(\Phi^*\partial^\mu\Phi - \Phi\partial^\mu\Phi^*) - q^2|\Phi|^2 A_\mu A^\mu \\ &\quad - \frac{1}{2}(\partial_\mu A_\nu \partial^\mu A^\nu - \partial_\mu A_\nu \partial^\nu A^\mu). \end{aligned} \quad (3.12)$$

Our dynamical term does not depend on the derivative of the gauge potential, so the electromagnetic four-current will be $\partial L/\partial A_\nu$ as is usual in other EM gauge theories. Explicitly,

$$\begin{aligned} \frac{\partial L}{\partial A_\nu} &= -iq(\Phi^*\partial^\nu\Phi - \Phi\partial^\nu\Phi^*) - 2q^2|\Phi|^2 A^\nu \\ &= -iq(\Phi^*D^\nu\Phi - \Phi(D^\nu\Phi)^*), \\ p_{A_\nu}^\mu &\equiv \frac{\partial L}{\partial(\partial_\mu A_\nu)} = -(\partial^\mu A^\nu - \partial^\nu A^\mu) \\ &= -F^{\mu\nu}, \end{aligned} \quad (3.13)$$

yielding an Euler-Lagrange equation of

$$iq(\Phi^*D^\nu\Phi - \Phi(D^\nu\Phi)^*) = \nabla_\mu F^{\mu\nu}, \quad (3.14)$$

which identifies the electromagnetic four-current as

$$J_q^\nu \equiv -iq(\Phi^*D^\nu\Phi - \Phi(D^\nu\Phi)^*). \quad (3.15)$$

As in (2.25) J_q is therefore divergenceless when the gauge potential EOM are satisfied; reversing the indices of F yields the usual form of Maxwell's equations

$$J_q^\nu = \nabla_\mu F^{\nu\mu}. \quad (3.16)$$

3.4 Geometry of the four-current

The matter four-current may be written in terms of the various quantities we have defined as

$$\begin{aligned} J_\mu &= -i(\Phi^*D_\mu\Phi - \Phi(D_\mu\Phi)^*) \\ &= -i\left(\Phi^*\partial_\mu\Phi - \Phi\partial_\mu\Phi^* - 2iq|\Phi|^2 A_\mu\right) \\ &= 2\left\|\vec{\Phi}\right\|D_\mu^\perp\vec{\Phi} \\ &= 2\left\|\vec{\Phi}\right\|^2D_\mu^{\times}\vec{\Phi} \\ &= 4D_\mu^{\curvearrowright}\vec{\Phi} \\ &= 2|\Phi|^2\left(\partial_\mu\varphi + A_\mu^{\times}\right) \\ &= 2\text{Im}\langle D_\mu\Phi, \Phi\rangle_{\mathbb{C}}. \end{aligned} \quad (3.17)$$

The fourth expression in (3.17) explicitly identifies the direction of the four-current at a given point as being the direction in which the matter field angular velocity (relative to parallel

transport) is extremal. Recall from Section 3.2 that the matter field EOM require the unit length four-vector U^μ in this direction to be time-like. We may then write

$$\begin{aligned}
J_\mu &= \rho_0 U_\mu \\
\Rightarrow \rho_0 &= -U^\mu J_\mu \\
&= -2 \left\| \vec{\Phi} \right\|^2 D_U^\times \vec{\Phi} \\
&= -4 D_U^\times \vec{\Phi},
\end{aligned} \tag{3.18}$$

so that geometrically the matter per volume orthogonal to the four-current is proportional to the internal space area swept out clockwise by the matter field per unit proper time along the four-current.

Since the matter field EOM are $D_U^\times \vec{\Phi} = \pm m$, and particle density must be positive, we henceforth only consider the negative value

$$D_U^\times \vec{\Phi} = -m \tag{3.19}$$

to be physical, so that we have

$$\begin{aligned}
\rho_0 &= 2 \left\| \vec{\Phi}_{\text{EL}} \right\|^2 m \\
\Rightarrow J^\mu &= 2 \left\| \vec{\Phi}_{\text{EL}} \right\|^2 m U^\mu
\end{aligned} \tag{3.20}$$

in terms of the on-shell matter field $\vec{\Phi}_{\text{EL}}$, whose rotation relative to parallel transport in the direction U is always clockwise. The reversed sign matter field EOM may be associated with a positive particle density by defining the electromagnetic four-current with the opposite sign, which is equivalent to simply flipping the sign of q . Thus positively charged four-currents rotate clockwise, while negatively charged four-currents rotate counterclockwise.

We presently see an immediate distinction with the classical theory of continua: the metric dependence of ρ_0 and J^μ . In the classical theory, ρ_0 and J^μ both depend upon the metric such that the four-current density $\mathfrak{J} \equiv J \sqrt{-\det(g_{\mu\nu})}$ is metric-independent. In MFEM, ρ_0 has a different metric dependency and J is a metric-independent 1-form, except on-shell where ρ_0 is metric-independent and J is proportional to a unit vector. This will be explained in Section 5.2 when viewing MFEM as an approximation of QED.

It is important to note that despite the appearance of m in the on-shell expression for J , it is the expression for the matter (particle number) four-current; the electromagnetic four-current is $J_q \equiv qJ$, just as the mass four-current is $J_m \equiv mJ$, which will therefore have a factor m^2 . We also may note that we can now write the negative dynamical term of the Lagrangian on-shell as

$$\begin{aligned}
-L_{\text{EM-D-EL}} &= \frac{1}{4 \left\| \vec{\Phi}_{\text{EL}} \right\|^2} \langle J, J \rangle \\
&= \frac{1}{2} \frac{m}{\rho_0} \langle J, J \rangle \\
&= \frac{1}{2} m \rho_0 \langle U, U \rangle,
\end{aligned} \tag{3.21}$$

which is the form of a Lagrangian for relativistic dust.

3.5 Metric equations of motion

As noted in the previous section, both the four-current 1-form $J_\nu = -i(\Phi^* D_\nu \Phi - \Phi (D_\nu \Phi)^*)$ and the rest density $\rho_0 = 2 \|\vec{\Phi}_{\text{EL}}\|^2 m$ are metric-independent, so that for an on-shell matter field we use (3.21) and (3.20) to write the action as

$$S_{\text{EM}}(g_{\mu\nu}) = \int \left(-\frac{1}{2} \frac{m}{\rho_0} J_\mu J_\nu g^{\mu\nu} - \frac{1}{2} m \rho_0 - \frac{1}{4} g^{\mu\nu} g^{\lambda\sigma} F_{\mu\lambda} F_{\nu\sigma} \right) \sqrt{g} d^4x. \quad (3.22)$$

Recalling that $\delta g^{\mu\nu} = -g^{\mu\lambda} g^{\nu\sigma} \delta g_{\lambda\sigma}$ and $\delta(\sqrt{g}) = \frac{1}{2} \sqrt{g} g^{\mu\nu} \delta g_{\mu\nu}$, the variation of the action yields

$$\begin{aligned} \delta S_{\text{EM}}(g_{\mu\nu}) &= \frac{1}{2} \int \left(\frac{m}{\rho_0} J^\mu J^\nu \sqrt{g} - \frac{m}{\rho_0} J_\lambda J_\sigma g^{\lambda\sigma} \frac{1}{2} \sqrt{g} g^{\mu\nu} - m \rho_0 \frac{1}{2} \sqrt{g} g^{\mu\nu} \right) \delta g_{\mu\nu} d^4x \\ &\quad - \frac{1}{4} \int \left(2g^{\lambda\sigma} F_{\mu\lambda} F_{\nu\sigma} \sqrt{g} \delta g^{\mu\nu} + F^{\lambda\sigma} F_{\lambda\sigma} \frac{1}{2} \sqrt{g} g^{\mu\nu} \delta g_{\mu\nu} \right) d^4x \\ &= \frac{1}{2} \int (m \rho_0 U^\mu U^\nu + T_{\text{EM}}^{\mu\nu}) \delta g_{\mu\nu} \sqrt{g} d^4x, \end{aligned} \quad (3.23)$$

where $T_{\text{EM}}^{\mu\nu}$ is defined per (2.27) and the quantity in parentheses in the last line defines the Hilbert SEM tensor, which is equal to $T_{\text{GEM}}^{\mu\nu}$ from (2.29), matching that of quasi-gauge EM as desired.

This implies the Lorentz force law, completing our equivalence with classical electromagnetism, as we quickly review (see e.g. [2]). $T_{\text{GEM}}^{\mu\nu}$ is proportional to the Einstein tensor and hence must be divergenceless, which yields the equations of geodesic deviation

$$\begin{aligned} \nabla_\nu T_{\text{GEM}}^{\mu\nu} &= \nabla_\nu \left(m \rho_0 U^\mu U^\nu + g_{\lambda\sigma} F^{\mu\lambda} F^{\nu\sigma} - \frac{1}{4} F^{\lambda\sigma} F_{\lambda\sigma} g^{\mu\nu} \right) \\ &= m U^\mu \nabla_\nu J^\nu + m \rho_0 U^\nu \nabla_\nu U^\mu \\ &\quad + g_{\lambda\sigma} F^{\mu\lambda} \nabla_\nu F^{\nu\sigma} + g_{\lambda\sigma} F^{\nu\sigma} \nabla_\nu F^{\mu\lambda} - \frac{1}{2} F^{\lambda\sigma} \nabla_\nu F_{\lambda\sigma} g^{\mu\nu} \\ &= m \rho_0 (\nabla_U U)^\mu + F^\mu{}_\sigma \nabla_\nu F^{\nu\sigma} \\ &\quad + \frac{1}{2} F^{\lambda\sigma} g^{\mu\nu} (\nabla_\lambda F_{\nu\sigma} - \nabla_\sigma F_{\nu\lambda} - \nabla_\nu F_{\lambda\sigma}) \\ \Rightarrow m \rho_0 (\nabla_U U)^\mu &= F^\mu{}_\sigma J_q^\sigma, \end{aligned} \quad (3.24)$$

where in the penultimate equality we use $\nabla_\nu J^\nu = 0$ and the anti-symmetry of F , yielding the three terms in parentheses which vanish due to the second Bianchi identity, and in the last line we use the gauge potential EOM. U is the unit four-vector in the direction of the proper time τ of the four-current, so that at a point in flat spacetime this equation becomes

$$\partial_\tau P^\mu = q F^\mu{}_\sigma U^\sigma, \quad (3.25)$$

where $P = mU$. In an inertial frame we then have components

$$\begin{aligned} \partial_\tau \begin{pmatrix} E & p^x & p^y & p^z \end{pmatrix} &= q \begin{pmatrix} 0 & E^x & E^y & E^z \\ E^x & 0 & B^z & -B^y \\ E^y & -B^z & 0 & B^x \\ E^z & B^y & -B^x & 0 \end{pmatrix} \begin{pmatrix} \gamma \\ \gamma v^x \\ \gamma v^y \\ \gamma v^z \end{pmatrix} \\ \Rightarrow \partial_t(\mathbf{p}) &= q(\mathbf{E} + \mathbf{v} \times \mathbf{B}), \end{aligned} \quad (3.26)$$

where γ is the Lorentz factor, we use $\partial_\tau = \gamma\partial_t$, and recall that $\mathbf{p} \equiv \gamma m \mathbf{v}$ is the relativistic momentum, which in the non-relativistic limit is just the momentum.

3.6 Noether's theorem

In order to take advantage of the simplicity of complex gauge transformations, we here re-derive the matter field EOM in complex notation. As with similar theories, we may vary Φ and Φ^* as independent quantities. Using the complex second expression of (3.1), we write the Lagrangian for matter field variations in terms of the four-current as

$$\begin{aligned} L_{\text{EM}}(\Phi, D_\mu \Phi) &= \frac{1}{4\Phi^* \Phi} (iJ_\mu) (iJ^\mu) - m^2 \Phi^* \Phi, \\ iJ_\mu &= \Phi^* D_\mu \Phi - \Phi (D_\mu \Phi)^*. \end{aligned} \quad (3.27)$$

Calculating derivatives then yields

$$\begin{aligned} \frac{\partial L_{\text{EM}}}{\partial \Phi} &= \frac{J_\mu J^\mu \Phi^*}{4(\Phi^* \Phi)^2} - \frac{iJ^\mu (D_\mu \Phi)^*}{2\Phi^* \Phi} - m^2 \Phi^*, \\ p_\Phi^\mu &= \frac{\partial L_{\text{EM}}}{\partial (D_\mu \Phi)} = \frac{\Phi^* iJ^\mu}{2\Phi^* \Phi} \\ \Rightarrow D_\mu (p_\Phi^\mu) &= -\frac{\Phi^* iJ^\mu}{2(\Phi^* \Phi)^2} \partial_\mu |\Phi|^2 + \frac{(D_\mu \Phi)^* iJ^\mu}{2\Phi^* \Phi} + \frac{\Phi^* i\nabla_\mu J^\mu}{2\Phi^* \Phi}, \end{aligned} \quad (3.28)$$

where we use the facts that D is ∂ if applied to a scalar and ∇ if applied to a vector, and $D_\mu (\Phi^*) = (D_\mu \Phi)^*$. If we multiply the Euler-Lagrange equation by Φ , we arrive at

$$-m^2 \Phi^* \Phi = -\frac{J_\mu J^\mu}{4\Phi^* \Phi} - \frac{iJ^\mu}{2\Phi^* \Phi} \partial_\mu |\Phi|^2 + \frac{(D_\mu \Phi)^* \Phi iJ^\mu}{\Phi^* \Phi} + \frac{i}{2} \nabla_\mu J^\mu. \quad (3.29)$$

But using (2.16) we have

$$\begin{aligned} \langle D_\mu \Phi, \Phi \rangle_{\mathbb{C}} iJ^\mu &= (i\text{Re} \langle D_\mu \Phi, \Phi \rangle_{\mathbb{C}} - \text{Im} \langle D_\mu \Phi, \Phi \rangle_{\mathbb{C}}) J^\mu \\ &= \left(\frac{i}{2} \partial_\mu |\Phi|^2 + \frac{1}{2} J_\mu \right) J^\mu, \end{aligned} \quad (3.30)$$

so that the Euler-Lagrange equation multiplied by Φ is

$$-m^2 \Phi^* \Phi = \frac{J_\mu J^\mu}{4\Phi^* \Phi} + \frac{i}{2} \nabla_\mu J^\mu, \quad (3.31)$$

whose real and imaginary parts yield

$$\begin{aligned} -m^2 &= \left\langle D_\mu^\times \vec{\Phi}, D_\mu^\times \vec{\Phi} \right\rangle, \\ 0 &= \nabla_\mu J^\mu. \end{aligned} \quad (3.32)$$

As we see below, the second equation is redundant. Differentiating instead by Φ^* yields a canonical momentum of

$$p_{\Phi^*}^\mu = -\frac{\Phi iJ^\mu}{2\Phi^* \Phi}, \quad (3.33)$$

with an Euler-Lagrange equation multiplied by Φ^* of

$$-m^2\Phi^*\Phi = \frac{J_\mu J^\mu}{4\Phi^*\Phi} - \frac{i}{2}\nabla_\mu J^\mu, \quad (3.34)$$

whose second term we note has a reversed sign from (3.31). Again, we obtain the same results if we use the equivalent Euler-Lagrange expression $\partial L/\partial\Phi = \partial_\mu(\partial L/\partial(\partial_\mu\Phi))$ in flat spacetime.

With the matter field EOM confirmed and a complex canonical momentum in hand, we may apply Noether's theorem in complex form. The MFEM Lagrangian is invariant under global infinitesimal gauge transformations, which in complex notation transform the matter field according to

$$\begin{aligned} \Phi &\rightarrow e^{iq\varepsilon}\Phi \\ &= \Phi + iq\varepsilon\Phi, \end{aligned} \quad (3.35)$$

yielding a corresponding Noether current of

$$\begin{aligned} iq\Phi p_\Phi^\mu &= -\frac{1}{2}J_q^\mu \\ \Rightarrow \nabla_\mu J_q^\mu &= 0. \end{aligned} \quad (3.36)$$

Thus the four-current is divergenceless if the matter field EOM are satisfied, even if the gauge potential EOM are not; this is commonly described in flat spacetime as “global gauge invariance results in conservation of charge.” This result implies that the second EOM in (3.32) is redundant, since it will be true for any matter field for which the action vanishes upon its variation.

4 From QED to classical electromagnetism

In this section we arrive at MFEM as a limit of QED by setting up a quantum state configuration that corresponds to a classical four-current, i.e. a configuration similar to the “in” state when defining the scattering matrix, except assumed to hold locally for all spacetime. Explicitly, this configuration will consist of spatially separated electron wave packets interacting only via an electromagnetic field which is too weak for pair production or bound states. Our treatment is for spin up electrons, but spin down electrons and positrons of both spins may be treated similarly.

We begin with a summary of the relevant aspects of QED to fix notation and conventions. Our presentation is a bit idiosyncratic but allows for calculations without the usual clutter of integrals and sums.

4.1 The QED Lagrangian

Quantum electrodynamics (in flat spacetime) is defined by quantizing the classical field theory of the Dirac Lagrangian (minimally coupled, using natural units and the mostly pluses metric signature)

$$L_{\text{DIRAC}} \equiv -\text{Re}(\bar{\psi}\gamma^\mu D_\mu\psi) - m\bar{\psi}\psi - \frac{1}{4}F_{\mu\nu}F^{\mu\nu}, \quad (4.1)$$

where in the first term we only take the negative real part, ψ is a complex four-component spinor matter field, γ^μ are the Dirac matrices, and we follow Weinberg[5] in defining $\bar{\psi} \equiv \psi^\dagger i\gamma^0$ as the Dirac adjoint of the matter field, where ψ^\dagger is the Hermitian conjugate. The Dirac matrices are a complex matrix representation of an arbitrary constant orthonormal spacetime dual frame, with matrix multiplication the action of Clifford multiplication.

Expanding the first and last terms of the Lagrangian, we find the EOM from varying the gauge potential are

$$q\bar{\psi}i\gamma^\nu\psi = \nabla_\mu F^{\nu\mu}, \quad (4.2)$$

allowing us to identify the real divergenceless matter four-current

$$J^\nu \equiv \bar{\psi}i\gamma^\nu\psi, \quad (4.3)$$

in terms of which (4.2) is Maxwell's equations.

We note that this expression determines the components of J , so that for example if in our inertial frame the only non-zero component is J^0 , then we may write $J^\nu = \bar{\psi}i\gamma^0\psi U^\nu$, where U is the unit vector in the x^0 direction; this expression then holds in any inertial frame, since under a Lorentz transformation the spinor ψ is multiplied by the matrix representation of this transformation to make it so. We also note that the particle density associated with J may be shown to be $\psi^\dagger\psi$, which is positive, and this definition allows us to write the Lagrangian as

$$L_{\text{DIRAC}} = -\text{Re}(\bar{\psi}\gamma^\mu\partial_\mu\psi) + qJ^\mu A_\mu - m\bar{\psi}\psi - \frac{1}{4}F_{\mu\nu}F^{\mu\nu}, \quad (4.4)$$

which omitting the terms in ψ is identical to the quasi-gauge EM Lagrangian.

Varying the matter field results in the Dirac equation

$$\gamma^\mu D_\mu\psi = -m\psi. \quad (4.5)$$

The Dirac operator $\gamma^\mu D_\mu$ is the “square root” of the Laplacian, i.e. generalized to the gauge covariant derivative we have

$$(\gamma^\mu D_\mu)(\gamma^\nu D_\nu) = \gamma^\mu\gamma^\nu D_\mu D_\nu = \eta^{\mu\nu}D_\mu D_\nu = D^\mu D_\mu, \quad (4.6)$$

using the properties of the Dirac matrices γ^μ (see [4]). Thus the components of ψ satisfy

$$\begin{aligned} 0 &= (\gamma^\mu D_\mu + m)\psi \\ \Rightarrow 0 &= (\gamma^\mu D_\mu - m)(\gamma^\mu D_\mu + m)\psi \\ &= (D^\mu D_\mu - m^2)\psi, \end{aligned} \quad (4.7)$$

the Klein-Gordon equation.

Varying the frame results in the on-shell Hilbert SEM tensor

$$T_{\text{DIRAC}}^{\mu\nu} = \frac{1}{2}\text{Re}(\bar{\psi}\gamma^\mu D^\nu\psi + \bar{\psi}\gamma^\nu D^\mu\psi) + T_{\text{EM}}^{\mu\nu}. \quad (4.8)$$

4.2 Plane wave solutions

The canonically quantized Dirac field is based on the free quantum Dirac equation

$$\gamma^\mu\partial_\mu\hat{\psi} = -m\hat{\psi}, \quad (4.9)$$

where $\hat{\psi}$ is now the time-dependent Dirac spinor operator in the Heisenberg picture.

This equation has plane wave solutions, which we express using the mostly plus chiral basis from [5], in which the Dirac matrices are

$$\gamma^0 \equiv -i \begin{pmatrix} 0 & I \\ I & 0 \end{pmatrix}, \quad \gamma^i \equiv -i \begin{pmatrix} 0 & \sigma_i \\ -\sigma_i & 0 \end{pmatrix}, \quad (4.10)$$

where σ_i are the Pauli matrices. With this choice we may define an (operator-valued) spin up electron plane wave solution of four-momentum $P = mU$ by aligning γ^0 and the coordinate x^0 with U , so that $e^{iP_\mu x^\mu} = e^{-imx^0}$ and we write

$$\begin{aligned} \hat{\psi}_P &\equiv \frac{1}{\sqrt{2}} \begin{pmatrix} 1 \\ 0 \\ 1 \\ 0 \end{pmatrix} \hat{a}_P e^{iP_\mu x^\mu} \\ &\equiv u \hat{a}_P e^{-imx^0}, \end{aligned} \quad (4.11)$$

where \hat{a}_P is postulated to be the annihilation operator for a spin up single electron state $|P\rangle$ of four-momentum P . The spinor u satisfies

$$\begin{aligned} u^\dagger u &= 1, \\ \gamma^0 u &= -iu, \\ u^\dagger \gamma^0 \gamma^{\nu \neq 0} u &= 0, \end{aligned} \quad (4.12)$$

so that we may verify that the free Dirac equation is satisfied:

$$\begin{aligned} \gamma^\mu \partial_\mu \hat{\psi}_P &= \gamma^0 u \partial_0 \hat{a}_P e^{-imx^0} \\ &= -u m \hat{a}_P e^{-imx^0} \\ &= -m \hat{\psi}_P \end{aligned} \quad (4.13)$$

Keeping γ^0 constant, a spin up electron plane wave solution of arbitrary four-momentum K may be written

$$\hat{\psi}_K = \Lambda_K u \hat{a}_K e^{iK_\mu x^\mu}, \quad (4.14)$$

where Λ_K is the matrix representation of the Lorentz transformation which aligns γ^0 with K . The general free solution $\hat{\psi}$ is then a (complex) linear combination (integral) of such plane wave solutions, along with similar solutions for spin down electrons and positrons of both spins, and if $|0\rangle$ is the ground state of the free theory, then we have

$$\langle 0 | \hat{\psi} | P \rangle = u e^{-imx^0}. \quad (4.15)$$

In the interacting theory, we choose inertial coordinates and define an (operator-valued) plane wave solution for a spin up electron of four-momentum $P = mU = (E_{\mathbf{p}}, \mathbf{p})$ at time t_0 to be

$$\hat{\psi}_{\mathbf{p}} = \Lambda_{\mathbf{p}} u \hat{a}_{\mathbf{p}}(t_0) e^{i\mathbf{p} \cdot \mathbf{x}}, \quad (4.16)$$

where $\hat{a}_{\mathbf{p}}(t_0)$ is now postulated to be the annihilation operator for a spin up single electron state $|\mathbf{p}\rangle_{t_0}$ of momentum \mathbf{p} at time t_0 . The general solution at time t_0 is again a linear combination of such plane wave solutions, so that if $|\Omega\rangle$ is the ground state of the interacting theory and γ^0 and $t = x^0$ are aligned with U , we have

$$\langle \Omega | \hat{\psi} | \mathbf{p} \rangle_{t_0} = u e^{-i m t_0}. \quad (4.17)$$

4.3 Electron packets

We may now construct a spin up electron packet. We define the quantum state $|\phi_{\mathbf{p}}\rangle_{t_0}$ to be an integral of electron states $|\mathbf{k}\rangle_{t_0}$ with momenta clustered around \mathbf{p} such that the spinor-valued wave packet

$$\begin{aligned} \phi_{\mathbf{p}}(\mathbf{x}, t_0) &\equiv \langle \Omega | \hat{\psi} | \phi_{\mathbf{p}} \rangle_{t_0} \\ &\sim |\phi_{\mathbf{p}}(\mathbf{x}, t_0)| u e^{-i m t_0} \end{aligned} \quad (4.18)$$

is smooth and normalized, i.e. its modulus is close to a smooth envelope whose square integrated over space is unity. Propagation in time is defined by

$$\begin{aligned} \gamma^\mu D_\mu \phi_{\mathbf{p}}(\mathbf{x}, t) &= \langle \Omega | \gamma^\mu D_\mu \hat{\psi} | \phi_{\mathbf{p}} \rangle_{t_0} \\ &= - \langle \Omega | m \hat{\psi} | \phi_{\mathbf{p}} \rangle_{t_0} \\ &= -m \phi_{\mathbf{p}}(\mathbf{x}, t_0), \end{aligned} \quad (4.19)$$

i.e. $\phi_{\mathbf{p}}(\mathbf{x}, t)$ satisfies the Dirac equation.

It is important to note that a Gaussian wave packet at t_0 will not remain so as it propagates in time, even in the free theory due to the Lorentz factors in the $|\mathbf{k}\rangle_{t_0}$. For fermionic ladder operators we are also constrained to only have one plane wave for each four-momentum value; however, if the packet is in an unbound state, this has no practical effect since \mathbf{k} can take a continuum of values.

Recalling (4.12), the matter four-current operator for $\hat{\psi}_{\mathbf{p}}$ is

$$\begin{aligned} \hat{J}_P^\nu &= \bar{\hat{\psi}}_P i \gamma^\nu \hat{\psi}_P \\ &= -u^\dagger \hat{a}_P^\dagger e^{-i P_\mu x^\mu} \gamma^0 \gamma^\nu u \hat{a}_P e^{i P_\mu x^\mu} \\ \Rightarrow \hat{J}_{\mathbf{p}}^0(t_0) &= -\hat{a}_{\mathbf{p}}^\dagger(t_0) e^{-i m t_0} \gamma^0 \gamma^0 \hat{a}_{\mathbf{p}}(t_0) e^{i m t_0} \\ &= \hat{a}_{\mathbf{p}}^\dagger(t_0) \hat{a}_{\mathbf{p}}(t_0), \end{aligned} \quad (4.20)$$

the number operator, and the other components vanish due to our alignment of γ^0 . When computing the matter four-current, the term for positrons is reversed to also give the number operator, so that at time t_0 we have

$$\begin{aligned} \langle \phi_{\mathbf{p}} | \hat{J}^0 | \phi_{\mathbf{p}} \rangle_{t_0} &\sim |\phi_{\mathbf{p}}(\mathbf{x}, t_0)|^2 \langle \phi_{\mathbf{p}} | \phi_{\mathbf{p}} \rangle_{t_0} \\ &\sim \bar{\phi}_{\mathbf{p}}(\mathbf{x}, t_0) i \gamma^0 \phi_{\mathbf{p}}(\mathbf{x}, t_0) \langle \phi_{\mathbf{p}} | \phi_{\mathbf{p}} \rangle_{t_0}. \end{aligned} \quad (4.21)$$

For arbitrary γ^0 we then have

$$\langle \phi_{\mathbf{p}} | \hat{J}^\nu | \phi_{\mathbf{p}} \rangle_{t_0} \sim \bar{\phi}_{\mathbf{p}}(\mathbf{x}, t_0) i \gamma^\nu \phi_{\mathbf{p}}(\mathbf{x}, t_0) \langle \phi_{\mathbf{p}} | \phi_{\mathbf{p}} \rangle_{t_0}. \quad (4.22)$$

4.4 Classical four-current configuration

We now define a quantum state configuration that corresponds to a classical continuous four-current. We make the following assumptions:

1. **Durable localized packets:** The quantum state at any time corresponds to some number of non-overlapping packets $\sum_n \phi_{\mathbf{p}_n}$, each of whose four-momenta changes slowly from packet to packet. The state evolves in time such that the packets remain smooth, localized, and separated (a nontrivial assumption per the previous section), and without pair production.
2. **Smooth packet distribution:** Spacetime can be split up into cells, each of which contains an integral number of packets with approximately equal four-momenta $P = mU$, such that the change in the number of packets and the change in momentum per unit of space are both much smaller than the change in the phase of the packets per unit time.
3. **Classical gauge potential:** The electromagnetic state is dominated at larger length scales by the classical solution, i.e. the stationary phase approximation holds, so that the classical gauge potential equation of motion also holds for real-valued A_μ .

Within any cell we may align $t = x^0$ and γ^0 with U , and choose a time t_0 near the center of a cell. The first two assumptions mean that for each packet in the cell we may make the approximation

$$\phi_{\mathbf{p}}(\mathbf{x}, t) \sim |\phi_{\mathbf{p}}(\mathbf{x}, t_0)| u e^{-im(t-t_0)}. \quad (4.23)$$

By choosing the Weyl gauge ($A_0 = 0$) in the cell, we therefore can neglect any change in $\phi_{\mathbf{p}}$ except in the U direction, since

$$\begin{aligned} \gamma^\mu D_\mu \phi_{\mathbf{p}} &\sim -im\gamma^0 |\phi_{\mathbf{p}}(\mathbf{x}, t_0)| u e^{-im(t-t_0)} + \gamma^j D_j \phi_{\mathbf{p}} \\ &= -m\phi_{\mathbf{p}} + \gamma^j D_j \phi_{\mathbf{p}} \\ \Rightarrow \gamma^j D_j \phi_{\mathbf{p}} &\sim 0. \end{aligned} \quad (4.24)$$

The Dirac equation approximately satisfied by each $\phi_{\mathbf{p}}$ is then

$$\gamma^0 D_U \phi_{\mathbf{p}} = -m\phi_{\mathbf{p}}, \quad (4.25)$$

which we will call the Dirac packet equation. Note that U will be different for each cell.

Again using the first two assumptions, we may then define a spinor-valued field ϕ on all of spacetime by “smearing” the $\phi_{\mathbf{p}_n}$ across cells; more precisely, we again choose inertial coordinates and Dirac matrices which align x^0 and γ^0 with U and in a space-like hyperplane across each cell $s \equiv (\mathbf{x}, t_0)$ define

$$\begin{aligned} \phi_s &\equiv \frac{1}{\sqrt{2V_s}} \int_{V_s} \sum_n \phi_{\mathbf{p}_n}(\mathbf{x}, t_0) d^3x \\ &\sim \frac{1}{\sqrt{2V_s}} u e^{-imt_0} \sum_n \sqrt{2} \int_{V_s} |\phi_{\mathbf{p}_n}(\mathbf{x}, t_0)|^2 d^3x \\ &= \sqrt{\rho_0} u e^{-imt_0}, \end{aligned} \quad (4.26)$$

where we assume a Gaussian envelope and at a given time

$$\rho_0 \equiv \frac{N_s}{V_s} \quad (4.27)$$

is the number of wave packets in the space-like hyperplane of the cell divided by the volume of the hyperplane, i.e. it is the matter rest density. We then smoothly interpolate \mathbf{p} and ρ_0 between cells to arrive at a globally defined ϕ . At any point we therefore have

$$\begin{aligned} \bar{\phi} i \gamma^0 \phi &= \bar{\phi} \phi \\ &= \rho_0, \end{aligned}$$

and the Dirac packet equation, which is only dependent upon the phase, remains valid at any point as

$$\gamma^0 D_U \phi = -m \phi. \quad (4.28)$$

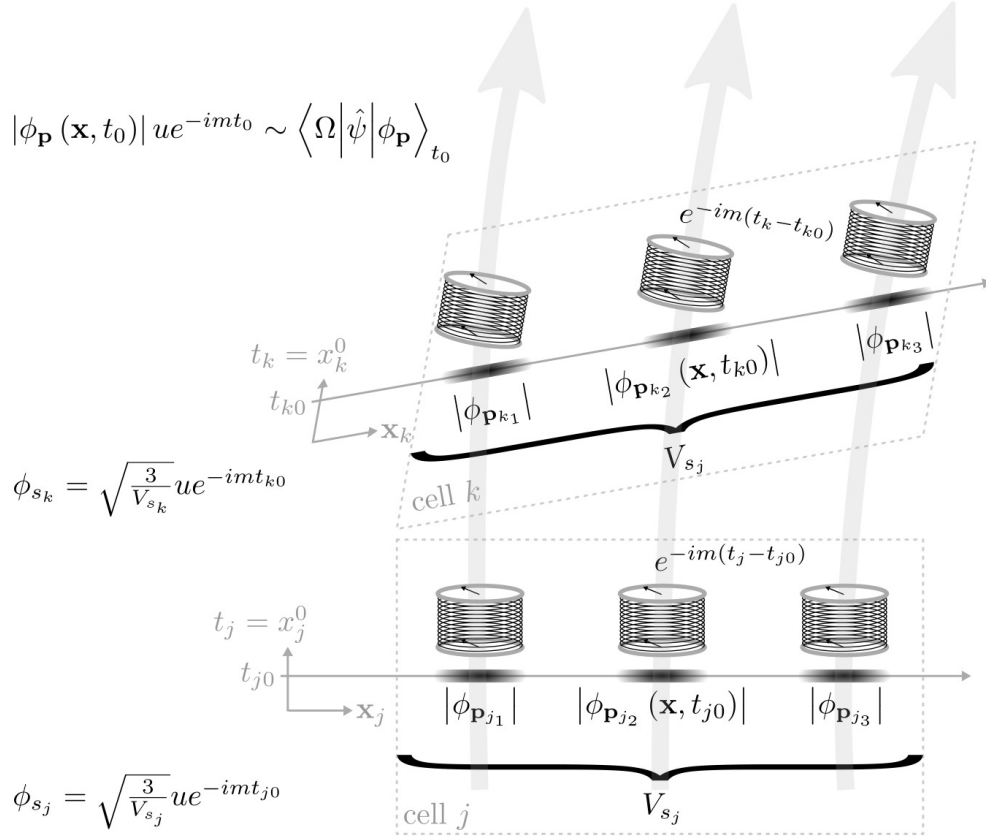


FIGURE 4.1: The quantum state configuration that corresponds to a classical continuous four-current is a smooth distribution of durable localized packets. By dividing spacetime into cells and aligning $t = x^0$ and γ^0 with $P = mU$, we may express each packet at time t_0 as $\langle \Omega | \hat{\psi} | \phi_{\mathbf{p}} \rangle_{t_0} \sim |\phi_{\mathbf{p}}(\mathbf{x}, t_0)| u e^{-im t_0}$. In the figure the value of the modulus is represented by the shading of each packet, while the packet phase is depicted as rotating counterclockwise as t increases. Assuming the packet momenta are approximately equal within a cell lets us define a spinor-valued ϕ_s per cell, which may be interpolated to yield a global spinor-valued ϕ . Since the change in each $\phi_{\mathbf{p}}$ and therefore ϕ is overwhelmingly due to the change in phase, the Dirac packet equation $\gamma^0 D_U \phi = -m \phi$ is approximately satisfied at any point, where $U = \partial/\partial t$.

Using the last assumption and (4.22), each packet approximately satisfies the equation of motion

$$\begin{aligned} q \left\langle \phi_{\mathbf{p}} \left| \hat{J}^\nu \right| \phi_{\mathbf{p}} \right\rangle_t &= \nabla_\mu F^{\nu\mu} \langle \phi_{\mathbf{p}} | \phi_{\mathbf{p}} \rangle_t \\ \Rightarrow q \bar{\phi}_{\mathbf{p}} i \gamma^\nu \phi_{\mathbf{p}} &\sim \nabla_\mu F^{\nu\mu}. \end{aligned} \quad (4.29)$$

The construction of ϕ makes the field homogeneous within each cell, and therefore so is F . Aligning γ^0 with P in a cell, we can then integrate over space to arrive at

$$\begin{aligned} \int_{V_s} \sum_n q \bar{\phi}_{\mathbf{p}} i \gamma^\nu \phi_{\mathbf{p}} d^3x &\sim \int_{V_s} \nabla_\mu F^{\nu\mu} d^3x \\ \Rightarrow q \int_{V_s} \sum_n |\phi_{\mathbf{p}_n}(\mathbf{x}, t_0)|^2 d^3x &\sim \nabla_\mu F^{\nu\mu} \int_{V_s} d^3x \\ &\Rightarrow q N_s = V_s \nabla_\mu F^{\nu\mu} \\ &\Rightarrow q \rho_0 = \nabla_\mu F^{\nu\mu} \\ &= q \bar{\phi} i \gamma^\nu \phi, \end{aligned} \quad (4.30)$$

i.e. ϕ satisfies the classical Dirac gauge potential equations of motion, so that the continua of packets propagates according to Maxwell's equations. Thus we see that the Dirac packet equation determines ϕ , with U determined by Maxwell's equations.

Putting this all together, the equations of motion for the spinor-valued field ϕ may be derived from the Lagrangian

$$L_{\text{DIRAC}-\phi} \equiv -\text{Re} (\bar{\phi} \gamma^\mu U_\mu D_U \phi) - m \bar{\phi} \phi - \frac{1}{4} F_{\mu\nu} F^{\mu\nu}. \quad (4.31)$$

4.5 Spinor component equations of motion

We now determine that the MFEM equations of motion are satisfied by the rest frame components of the spinor-valued ϕ . At any point in spacetime we can align γ^0 with P and write

$$\begin{aligned} \Phi &\equiv \sqrt{\rho_0} e^{-imt_0} \\ \Rightarrow \phi &= \frac{1}{\sqrt{2}} \begin{pmatrix} \Phi \\ 0 \\ \Phi \\ 0 \end{pmatrix} \\ \Rightarrow J^0 &= \bar{\phi} i \gamma^0 \phi, \\ &= \bar{\phi} \phi \\ &= |\Phi|^2 \\ &= \rho_0. \end{aligned} \quad (4.32)$$

This may be contrasted with the MFEM result $\rho_0 = 2m |\Phi|^2$, and means that the gauge potential equations of motion (4.30) may be written

$$q |\Phi|^2 U^\nu = \nabla_\mu F^{\nu\mu}. \quad (4.33)$$

If we now left multiply the Dirac packet equation by $\bar{\phi}$ and note that the right side is real, we have

$$\begin{aligned}
\text{Re}(\bar{\phi}\gamma^0 D_U \phi) &= -m\bar{\phi}\phi \\
\Rightarrow \text{Re}(\phi^\dagger i\gamma^0 \gamma^0 D_U \phi) &= \text{Re}(-i\Phi^* D_U \Phi) \\
&= \text{Im}\langle \Phi, D_U \Phi \rangle_{\mathbb{C}} \\
&= -|\Phi|^2 m \\
\Rightarrow -m &= \frac{\text{Im}\langle \Phi, D_U \Phi \rangle_{\mathbb{C}}}{|\Phi|^2} \\
&= D_U^\nabla \vec{\Phi}.
\end{aligned} \tag{4.34}$$

Thus we see that for the spinor-valued field ϕ which represents the “smeared” distribution of electron packets, the Dirac equation is equivalent to the MFEM EOM for the rest frame components Φ . Also note that there only one sign of solution, but that building a positron packet would have resulted in an opposite sign in the EOM; thus both theories include anti-particles.

Lastly, at any point in spacetime we can again align x^0 and γ^0 with U and choose the Weyl gauge so that counting only non-zero components we have

$$\begin{aligned}
\bar{\phi}\gamma^\mu D^\nu \phi &= \phi^\dagger i\gamma^0 \gamma^\mu \eta^{00} \partial_0 \phi \\
&= im\phi^\dagger i\gamma^0 \gamma^\mu \phi \\
&= -m\phi^\dagger \gamma^0 \gamma^0 \phi \\
&= m|\Phi|^2 \\
\Rightarrow \bar{\phi}\gamma^\mu D^\nu \phi &= m\rho_0 U^\mu U^\nu,
\end{aligned} \tag{4.35}$$

where in the third line we have used 4.12. Thus for an on-shell matter field the Hilbert SEM tensor using (4.8) is

$$\begin{aligned}
T_{\text{DIRAC}-\phi}^{\mu\nu} &= \frac{1}{2}\text{Re}(\bar{\phi}\gamma^\mu D^\nu \phi + \bar{\phi}\gamma^\nu D^\mu \phi) + T_{\text{EM}}^{\mu\nu} \\
&= m\rho_0 U^\mu U^\nu + T_{\text{EM}}^{\mu\nu},
\end{aligned} \tag{4.36}$$

which includes the desired time-like dust term.

4.6 From the QED to the MFEM Lagrangian

The gauge potential and matter field EOM we have detailed for the spinor component in the previous section may be extracted from the Lagrangian

$$\begin{aligned}
L_{\text{DIRAC}-\Phi} &= -\text{Im}\langle \Phi, U^\mu D_\mu \Phi \rangle_{\mathbb{C}} - m\Phi^* \Phi - \frac{1}{4}F_{\mu\nu}F^{\mu\nu} \\
&= -\left\| \vec{\Phi} \right\|^2 D_U^\nabla \vec{\Phi} - m\left\| \vec{\Phi} \right\|^2 - \frac{1}{4}F_{\mu\nu}F^{\mu\nu}
\end{aligned} \tag{4.37}$$

where Φ is now an arbitrary complex-valued field to be determined by the equations of motion, and we have also expressed the Lagrangian in terms of the real vector valued field $\vec{\Phi}$. This Lagrangian, however, has an extra free variable: the time-like unit vector U at each point, which is parallel to the four-current. It is determined by the gauge potential EOM, but we would like to eliminate it to obtain a standard gauge theory Lagrangian.

We may eliminate U by taking advantage of the geometric observations of Section 2.4 and squaring the distinct parts of the dynamical and mass terms in the Lagrangian. This results in the MFEM Lagrangian:

$$\begin{aligned} L_{\text{DIRAC}-\Phi} &\xrightarrow{\text{"squared"}} -\left\|\vec{\Phi}\right\|^2 \left(D_U^\times \vec{\Phi}\right)^2 - m^2 \left\|\vec{\Phi}\right\|^2 - \frac{1}{4} F_{\mu\nu} F^{\mu\nu} \\ &= -\left\|\vec{\Phi}\right\|^2 \left\langle D_\mu^\times \vec{\Phi}, D_\mu^\times \vec{\Phi} \right\rangle - m^2 \left\|\vec{\Phi}\right\|^2 - \frac{1}{4} F_{\mu\nu} F^{\mu\nu} \\ &= L_{\text{MFEM}} \end{aligned} \quad (4.38)$$

Note that the resulting matter field EOM will include both the solutions before squaring and the opposite sign solutions, thereby incorporating the classical positron four-current quantum states we omitted. As we saw in Section 3, the expression of the four-current in terms of the field changes, but this change combined with the altered Lagrangian yields the correct on-shell Hilbert SEM tensor.

5 Summary and discussion

5.1 Summary of results

With the Lagrangian for MFEM defined as

$$\begin{aligned} L_{\text{EM}} &\equiv -\left\langle D_\mu^\perp \vec{\Phi}, D_\mu^\perp \vec{\Phi} \right\rangle - m^2 \left\langle \vec{\Phi}, \vec{\Phi} \right\rangle - \frac{1}{2} \langle F, F \rangle \\ &= \frac{1}{4|\Phi|^2} (\Phi^* D_\mu \Phi - \Phi (D_\mu \Phi)^*) (\Phi^* D^\mu \Phi - \Phi (D^\mu \Phi)^*) - m^2 |\Phi|^2 - \frac{1}{4} F_{\mu\nu} F^{\mu\nu}, \end{aligned} \quad (5.1)$$

and the definition

$$\begin{aligned} J_\mu &\equiv 2 \left\|\vec{\Phi}\right\| D_\mu^\perp \vec{\Phi} \\ &= -i (\Phi^* D_\mu \Phi - \Phi (D_\mu \Phi)^*), \end{aligned} \quad (5.2)$$

the EOM corresponding to the variation of the matter field, gauge potential and metric yield

$$\begin{aligned} D_U^\times \vec{\Phi} &= -m \\ qJ^\nu &= \nabla_\mu F^{\nu\mu} \\ T^{\mu\nu} &= \frac{1}{4\left\|\vec{\Phi}\right\|^2} J^\mu J^\nu + F^{\mu\lambda} F^\nu{}_\lambda - \frac{1}{4} F^{\sigma\lambda} F_{\sigma\lambda} g^{\mu\nu}, \end{aligned} \quad (5.3)$$

while the Noether current corresponding to the global gauge symmetry is

$$\nabla_\mu J^\mu = 0, \quad (5.4)$$

which is also implied by the gauge potential EOM.

If we write $J = \rho_0 U$, these EOM imply that

$$\|\vec{\Phi}\|^2 = \frac{\rho_0}{2m}, \quad (5.5)$$

which allows us to write the on-shell Hilbert SEM tensor as

$$T^{\mu\nu} = \frac{1}{2}m\rho_0 U^\mu U^\nu + F^{\mu\lambda}F^\nu{}_\lambda - \frac{1}{4}F^{\sigma\lambda}F_{\sigma\lambda}g^{\mu\nu}, \quad (5.6)$$

whereupon taking the divergence of both sides yields the equations of geodesic deviation

$$m\rho_0 (\nabla_U U)^\mu = F^\mu{}_\sigma J_q^\sigma, \quad (5.7)$$

which is equivalent to the Lorentz force law.

One may define a QED quantum state configuration that corresponds to a classical continuous four-current: a smooth distribution of durable localized packets which follow the classical gauge potential EOM. A spinor-valued field whose EOM may be derived from

$$L_{\text{DIRAC}-\phi} \equiv -\text{Re}(\bar{\phi}\gamma^\mu U_\mu D_U \phi) - m\bar{\phi}\phi - \frac{1}{4}F_{\mu\nu}F^{\mu\nu} \quad (5.8)$$

is defined by smearing this state across spacetime; the complex-valued rest frame components of this spinor then satisfy the MFEM EOM, which may be derived from

$$L_{\text{DIRAC}-\Phi} = -\left(D_U^\times \vec{\Phi} - m\right) \|\vec{\Phi}\|^2 - \frac{1}{4}F_{\mu\nu}F^{\mu\nu}. \quad (5.9)$$

This Lagrangian includes an extra free variable U which is determined by the gauge potential EOM; squaring each of the terms in brackets eliminates U and yields the MFEM Lagrangian.

5.2 The discrete four-current

The definition of the four-current $J = \rho_0 U$ corresponding to classical matter continua is a four-vector whose direction U at each point is tangent to worldline of the continua and whose “length” $\sqrt{-\langle J, J \rangle} = \rho_0$ is equal to the particle number rest density ρ_0 . The rest density is the worldline rest frame particle number per unit volume (i.e. the infinitesimal particle number per unit space-like hypersurface orthogonal to U), which like U is metric-dependent, so that J is as well, and these dependencies are such that the four-current density $\mathfrak{J} \equiv J\sqrt{-\det(g_{\mu\nu})}$ is independent of the metric.

The curious fact that the ρ_0 defined in MFEM (as in Dirac and Klein-Gordon theory) is *not* metric dependent is here explained by the QED approximation; ρ_0 is describing a unit volume of matter that is discrete, not continuous. This means that while ρ_0 depends upon the chosen units, it does not change with an infinitesimal change of the metric, since an infinitesimal change in the unit space-like hypersurface orthogonal to U does not alter the integral number of packets enclosed.

Note that the various expressions for the four-current

$$\begin{aligned} \bar{\psi}i\gamma^\nu\psi &\rightarrow \bar{\phi}i\gamma^\nu\phi \\ &\rightarrow \Phi^*U^\nu\Phi \end{aligned}$$

are all metric-dependent, since they involve the frame; moreover, their dependency remains consistent with discrete matter, since they compensate for altered time-like lengths under metric variations to keep $\sqrt{-J^\mu J^\nu g_{\mu\nu}} = \rho_0$ constant. The transition to the MFEM Lagrangian results in a four-current which is a metric-independent 1-form, with $J^\mu = g^{\mu\nu} J_\nu$ no longer transforming like a discrete four-current under metric variations. However, unlike the various expressions for the rest density

$$\begin{aligned}\psi^\dagger \psi &\rightarrow \phi^\dagger \phi \\ &\rightarrow \Phi^* \Phi\end{aligned}$$

which are metric-independent, the rest density $-2 \|\vec{\Phi}\|^2 D_U^\mathcal{X} \vec{\Phi}$ in MFEM from (3.18) is metric-dependent via the unit vector U ; when applying the matter field EOM in (3.20), we instead arrive at the on-shell four-current $J^\mu = 2 |\Phi_{\text{EL}}|^2 m U^\mu$, which regains its consistency with discrete matter.

5.3 Multiple matter fields

Our matter field configuration is associated with a single four-current defined on all of spacetime. Unlike in quantum theory, where there is a single field and interacting particles are identified as Fourier components of this field which may interfere, here we have a single continuum four-current with no explicit reference to constituent particles.

We may also consider multiple matter fields, each of which has its own terms in the Lagrangian and is associated with a separate four-current; each matter field is a separate section of the vector bundle, but all these sections are associated with the same principal bundle with a single parallel transport and curvature, and with the same spacetime base space with a single metric. These four-currents will gravitationally interact as relativistic dust via the spacetime metric, and also electromagnetically interact via the electromagnetic gauge potential according to the EOM $\sum_i q J_i^\nu = \nabla_\mu F^{\nu\mu}$.

Note that all matter fields are associated with the same charge per particle number since they share a single field strength term, but each may be associated with its own mass per particle number; thus the mass per charge of each matter field is arbitrary.

One may also define a QED quantum state configuration that corresponds to multiple classical continuous four-currents, as long as the packets remain discrete, localized, and smoothly distributed. This results in multiple spinor-valued fields whose multiple rest frame components correspond to multiple MFEM matter fields.

References

- [1] D. Bleecker, *Gauge Theory and Variational Principles* (Addison-Wesley, 1981)
- [2] P. A. M. Dirac, *General Theory of Relativity* (Wiley, 1975)
- [3] M. Göckeler and T. Schücker, *Differential Geometry, Gauge Theories, and Gravity* (Cambridge University Press, 1987)
- [4] A. Marsh, *Mathematics for Physics: An Illustrated Handbook* (World Scientific Publishing, 2018)
- [5] S. Weinberg, *The Quantum Theory of Fields, Vol. 1* (Cambridge University Press, 1995)

- [6] H. Weyl, “Gravitation und Elektrizität,” Sitz. Berichte d. Preuss. Akad. d. Wissenschaften 465 (1918)
- [7] H. Weyl, “Elektron und Gravitation,” I. Z. Physik 56, 330–352 (1929)
- [8] C. N. Yang and R. Mills, “Conservation of isotopic spin and isotopic gauge invariance,” Physical Review 96, 191–195 (1954)