SCALING LAWS FOR SPARSELY-CONNECTED FOUNDATION MODELS

Elias Frantar* Carlos Riquelme Neil Houlsby Dan Alistarh Utku Evci*
IST Austria† Google DeepMind Google DeepMind IST Austria Google DeepMind

ABSTRACT

We explore the impact of parameter sparsity on the scaling behavior of Transformers trained on massive datasets (i.e., "foundation models"), in both vision and language domains. In this setting, we identify the first scaling law describing the relationship between weight sparsity, number of non-zero parameters, and amount of training data, which we validate empirically across model and data scales; on ViT/JFT-4B and T5/C4. These results allow us to characterize the "optimal sparsity", the sparsity level which yields the best performance for a given effective model size and training budget. For a fixed number of non-zero parameters, we identify that the optimal sparsity increases with the amount of data used for training. We also extend our study to different sparsity structures (such as the hardware-friendly n:m pattern) and strategies (such as starting from a pretrained dense model). Our findings shed light on the power and limitations of weight sparsity across various parameter and computational settings, offering both theoretical understanding and practical implications for leveraging sparsity towards computational efficiency improvements.

1 Introduction

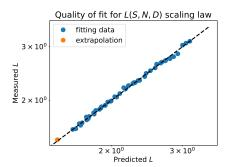
Foundation models (Bommasani et al., 2021), loosely defined as large (often Transformer-based (Vaswani et al., 2017)) networks that are trained on massive quantities of highly general data, have driven significant progress in deep learning, for both natural language (Brown et al., 2020) and vision tasks (Dosovitskiy et al., 2021). One key property of such models is the predictability of their performance when scaling various model attributes, such as the number of parameters, training characteristics and the amount of data or computation used (Kaplan et al., 2020). This is encapsulated by *scaling laws*, which make it possible to accurately predict the performance of a model specified just through its high-level parameters like size, data and computation.

A parallel trend, motivated by computational costs, has been the focus towards increased efficiency for large models. This is usually achieved by employing compressed parameterizations via quantization (Gholami et al., 2021) or sparsification (Hoefler et al., 2021), during inference and/or training, which can lead to real-world speedups via both software and hardware support (Elsen et al., 2020; Yao et al., 2022). Despite major community interest in efficiency, the impact of these compressed representations, in particular of parameter/weight sparsity, on the scaling behavior of foundation models is not well understood; especially, when applying powerful but expensive training-based compression methods (Jacob et al., 2018; Zhu & Gupta, 2017).

In this paper, we aim to address this gap by studying the relationship of sparsity with the scaling laws of foundation models. Specifically, we focus on *weight sparsity*, that is, on networks whose individual connections are pruned, and on Transformer-family (Vaswani et al., 2017) models for both vision (Dosovitskiy et al., 2021) and language (Raffel et al., 2020b) domains. We use the massive JFT-4B (Google, 2023a) and C4 (Raffel et al., 2020a) datasets, which are several orders of magnitude larger than what has been employed so far by the vast majority of work on sparsity. In this massive dataset regime, dense models continue to improve with prolonged training, thus it is currently unclear whether sparse models can win at all in a fair comparison using equal amounts of training compute. This is in contrast to popular pruning benchmarks (e.g., ImageNet (Deng et al., 2009)

^{*}Corresponding authors: elias.frantar@ist.ac.at, evcu@google.com.

[†]Work done as a student researcher at Google DeepMind.



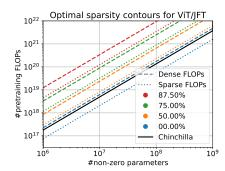


Figure 1: (Left) Fit and extrapolation quality of the L(S, N, D) scaling law on T5/C4. (Right) Optimal sparsity S_{opt} contours fitted on ViT/JFT, for sparse and dense costs (details in Section 3.3).

pruning) where dense models tend to saturate quickly (Kuznedelev et al., 2023), allowing sparse models to achieve major gains relative to dense models with a comparable number of parameters.

In order to quantify the benefits of sparsity, or the lack thereof, in this large-dataset regime we develop joint scaling laws that relate the sparsity of a network, its effective size and the amount of data used for training. We show that, for sparsity S, number of non-zero parameters N and amount of training data/steps D, the validation loss L approximately satisfies the following law, for both vision and language tasks:

$$L(S, N, D) = \left(a_S(1 - S)^{b_S} + c_S\right) \cdot \left(\frac{1}{N}\right)^{b_N} + \left(\frac{a_D}{D}\right)^{b_D} + c,\tag{1}$$

Intuitively, the first two summands capture the power law scaling in terms of capacity, i.e. sparsity and non-zero parameters, and data, respectively, while c is a lower bound on the achievable task loss. In more detail, the first multiplicative term captures the impact of sparsity, here expressed as remaining density (1-S), which itself follows a saturating power-law with coefficient a_S , exponent b_S and limit constant c_S . The exponents b_N and b_D scale the (non-zero) parameter count N, and the data D term, respectively, as is common in classical scaling laws (Kaplan et al., 2020).

We validate this formula empirically using large vision and language datasets, several model sizes, amounts of training data and sparsity levels. Please see Figure 1 (Left) for an illustration of the scaling law fit and extrapolation quality. In turn, this law allows us to obtain several new insights regarding both the power and limitations of weight sparsity, in the foundation model setting:

- First, it suggests that sparsity affects each model size in a similar way, i.e., as a multiplicative constant to the size scaling. At the same time, sparsification does not appear to interact significantly with the data scaling; the original dense term in D is preserved.
- Second, we can use our scaling law in Equation (1) to analytically derive the optimal sparsity S_{opt}
 for a given inference size and training budget, allowing us to predict the regime where sparsity
 could actually provide benefits over simple dense model rescaling and extended training.
- Our analysis of optimal sparsity $S_{\rm opt}$, demonstrated in Figure 1 (Right), shows that its iso-contours run parallel to the dense compute optimal Chinchilla line (Hoffmann et al., 2022) of the respective model and task. Importantly, the optimal sparsity increases with longer training. Further, while optimal dense models define a line on the parameter-FLOPs surface, optimal sparse models form a half-plane (with different sparsities unlocking multiple optimal sizes for a fixed training cost).
- In addition, we find that the main conclusions of our law hold also for the hardware-friendly n:m sparsity patterns (Mishra et al., 2021) and that pruning well-trained dense models is more efficient than training from scratch (while sparsifying), if dense checkpoints already exist, but is significantly slower otherwise.

In sum, our results provide the first scaling law for characterizing the impact of sparsity on the performance of Transformers trained on massive datasets. From the conceptual perspective, this provides a simple tool to understand the power—but also the limitations—of sparsity for a given task/model combination. From the practical side, this can be used to determine whether sparsity can be a reasonable option for inference or training speedups, in settings where specific software/hardware support for such compressed representations is available.

2 FAIR EVALUATION IN THE PRESENCE OF STRONG SCALING

In the context of modern Transformers trained on massive datasets, popular evaluation approaches (Gale et al., 2019; Singh & Alistarh, 2020; Sanh et al., 2020; Schwarz et al., 2021; Benbaki et al., 2023) that have been reasonable for standard pruning benchmarks like ResNet50/ImageNet (Singh & Alistarh, 2020; Schwarz et al., 2021) or BERT/GLUE (Sanh et al., 2020; Kurtic et al., 2022), require careful reconsideration to ensure meaningful comparisons. The primary reason for this, which we detail below, is that Transformers trained on massive quantities of data exhibit very different scaling behavior (Kaplan et al., 2020; Hoffmann et al., 2022):

- Training data. In a standard setting such as ResNet50/ImageNet, significantly increasing the training time of the dense model will quickly run into overfitting (Kuznedelev et al., 2023). In contrast, the performance improvements of ViT/JFT only start to saturate after extremely long training time (Zhai et al., 2022); overfitting is virtually non-existent. Consequently, the result of sparsifying a ViT pretrained on 100M images over another 100M images (a standard setup for RN50/ImageNet pruning) should not be compared against the initial model as the sparse version has had twice as much overall training. Instead, the proper reference point is a dense model trained on 200M images. However, this dense model will likely be significantly more accurate.
- Model size. Developing small but accurate dense models used to require arranging many custom modules into a carefully engineered architecture (Howard et al., 2017; Tan & Le, 2019). Naively scaling down a 25M parameter ResNet50 by a factor of 10 will not yield a competitive 2.5M parameter ImageNet model, which is why most pruning papers omit a comparison against such a variant. However, when considering Transformer models and massive datasets, basic width and depth scaling typically results in a very strong family of differently-sized models. Hence, it is critical to always compare sparse models with a dense version of equivalent parameter count.
- Computational costs. Jointly considering training data and model size leads to the concept of compute efficiency (Hoffmann et al., 2022), which is generally disregarded in classic sparsity benchmarks since training is cheap enough to reach full convergence on all models. However, a smaller Transformer trained for longer can outperform a larger one trained with the same budget (i.e., for less steps). This effect renders proper comparisons even more challenging. For example, it means that a 50% sparse model obtained from pruning a model that was pretrained for 100K steps should be compared to a 2× smaller dense model trained for the same compute, i.e., 200K steps plus the computational cost of pruning.

In summary, in a fair foundation model pruning setup, sparsity should not be able to leverage increased training time, a significantly better optimized dense base architecture or more training compute. Otherwise, comparisons would unfairly favor sparse models, since equivalently sized dense versions could not fully exploit their strong scaling properties across all these axes. We would like to note that it is currently unclear whether weight-sparse foundation models *can win at all* in this highly challenging setting, where all these factors are properly accounted for. Conclusively answering this question will require a full understanding of the *joint scaling* between sparsity, model size and training data/compute, towards which we take the first step in this paper.

3 SCALING LAWS FOR PARAMETER-SPARSE TRANSFORMERS

3.1 EXPERIMENTAL SETUP

This section briefly summarizes the setup of our main experiments, extensive sweeps across sparsity, size and data, that we will then subsequently use to develop scaling laws. A detailed discussion of all our choices, including hyper-parameters, can be found in Appendix A.

Overview. In terms of models and datasets, we focus on Vision Transformers (Dosovitskiy et al., 2021) trained for multi-label image classification on the JFT-4B dataset (Dehghani et al., 2023), consisting of 4 billion images, as well as encoder-decoder T5 models (Raffel et al., 2020b) (improved 1.1 version (Google, 2023b)) trained for masked-language-modelling on C4 (Raffel et al., 2020b), consisting of 150+ billion tokens. We follow the model's respective original training recipes (Zhai et al., 2022; Raffel et al., 2020b) and carry out sparsification *during* training via gradual magnitude pruning (Zhu & Gupta, 2017), using a cubic schedule starting at 25% of training and ending at 75%.

In general, we note that our setup is optimized for robustness and consistency across scales rather than to fully maximize pruning performance on one particular setting (see also Appendix A and B).

Sweep grids. Table 1 lists the grid parameters that we sweep over. For ViTs, we consider 7 target models sizes in $2\times$ increments each, while we use 4 targets sizes in increments of $4\times$ for T5. Vision Transformers are trained for 4 different lengths, with the longest corresponding to ≈ 1.8 billion images; language models are trained for 3 different lengths up to ≈ 65 billion tokens. The set of sparsity targets is the same in both cases, corresponding to 2, 4 and $8\times$ compression rate. Overall, the ViT grid was designed to be more extensive whereas the T5 setup was chosen to be more efficient.

Model family	ViT	T5
#Non-zero params Training steps Sparsities	0.66M, 1.33M,, 42.4M 55K, 110K, 220K, 440K 0.0, 0.5, 0.75, 0.875	1.3M, 5.3M,, 85M 250K, 500K, 1M 0.0, 0.5, 0.75, 0.875
Total #runs	112	48

Table 1: Grid definition for our main scaling sweeps.

We execute all runs in the above grids and record the resulting validation losses. This data is then used to fit parametric scaling curves.

3.2 Deriving the Core Law

Dense scaling. It is well established (Kaplan et al., 2020; Hoffmann et al., 2022) that the pretraining validation loss of *dense* Transformers can be approximately modeled, in terms of parameter count N and amount of training data D, by functions of the following form:

$$L(N,D) = \left(\frac{a_N}{N}\right)^{b_N} + \left(\frac{a_D}{D}\right)^{b_D} + c. \tag{2}$$

The first two summands capture the power law scaling in terms of size and data, respectively. Meanwhile, c represents the inherent stochasticity of the modelling problem as a lower bound on the loss. The scaling exponents b_N and b_D are usually quite stable for a particular task, whereas the constant coefficients a_N and a_D vary with minor process changes like a different architecture or optimizer.

Scaling laws usually assume an ideal training setup with no data repetition and focus on modelling the non-bottlenecked regime (e.g., with sufficient steps/data/batchsize/etc.) rather than on edge cases (Kaplan et al., 2020; Hoffmann et al., 2022); we follow suit. Further, we deliberately consider the pretraining loss and infinite data setting to assess the effectiveness of sparsity in its most challenging (one essentially needs to fit the data as well as possible) yet also most useful application (all further post-processing would directly benefit from a compressed base model).

Preliminary observations. The key question we hope to address is how parameter sparsity S enters this core scaling relationship; understanding this will enable studying other interesting aspects like optimal sparsity or limit performance. A priori, it is not obvious how S should enter into Equation (2) to form L(S,N,D), where N denotes the number of non-zero parameters. Are larger models easier to sparsify, does longer training help highly sparse models more, or is sparsity mostly independent of other parameters? Therefore, to get a first idea about what kind of shape we should expect for L(S,N,D), we execute the T5 sweep defined in Table 1 and visualize the results. Figure 2 shows validation loss (with a lower bound c=1 subtracted to account for power law saturation against the inherent uncertainty limit) versus model size for all sparsity levels, grouped by the number of training steps. Please observe that the scaling of this plot, as well as most other visualizations in this paper, is log-log.

We make three major observations from these graphs:

- 1. The loss vs. #non-zero curves for all sparsity levels seem to form almost parallel lines, differing primarily in the intercept.
- 2. The higher the sparsity the lower the loss, but gains are quickly diminishing.
- 3. The overall shape of all curves is very similar for each training duration, the y-axis just tends to shift a bit downwards with more training steps.

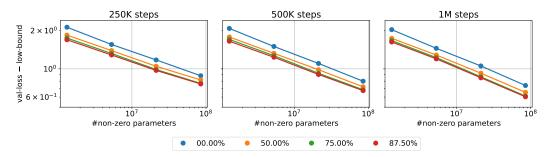


Figure 2: Visualization of T5/C4 sweep results for all sizes and sparsities, grouped by training steps.

Sparse scaling law. We now use the previous insights to construct our L(S,N,D) formula. Observation 1 suggests that the model size power law scaling for all sparsity levels differs primarily in a constant factor (intercept in a log-log plot); b_N stays consistent. Based on observation 2, we model this sparsity factor as a (quickly) saturating power law. Finally, observation 3 indicates that sparsity and data scaling are mostly independent, hence we simply keep the original D-term. In summary, these observations lead us to the following formula for the joint scaling law:

$$L(S, N, D) = \left(a_S(1-S)^{b_S} + c_S\right) \cdot \left(\frac{1}{N}\right)^{b_N} + \left(\frac{a_D}{D}\right)^{b_D} + c. \tag{3}$$

To properly model that 0.75 is twice as sparse as 0.5, we define the sparsity power-law part via the corresponding compression rate 1/(1-S). Further, a_N is subsumed by a_S and c_S , leaving 7 free parameters. On a high level, our scaling law combines a *capacity limit* term, comprised of size and sparsity (which can encode extra information via its zero pattern), with the standard data limit term.

We note that this formulation suggests that higher sparsity is always better (but with potentially quite quickly saturating improvements), which may not be true in practice. For very high sparsity (e.g., $64\times$ compression) we sometimes see slightly worse performance, presumably due to imperfections in the pruning and optimization process. This phenomenon could potentially be modelled by a quadratic, but for the present study we treat this as a bottleneck-case that we do not necessarily capture. Lastly, S=0 recovers the established L(N,D) form.

T5/C4 results. Next, we fit the coefficients of L(S,N,D) to our entire T5 sweep data. This is accomplished, following (Hoffmann et al., 2022), by minimizing the Huber-loss of $\log L$ with $\delta=0.001$ (for robustness against outliers) using BFGS, for multiple random starting points. We plot actual vs. predictions in Figure 1 (Right) to judge the quality of our final fit (see Appendix C for coefficient values). All in all, the predictions match the observed data quite closely (despite having ≈ 7 datapoints per free parameter), demonstrating the compatibility of the law in (3) with the observations.

Furthermore, we evaluate extrapolation performance by pruning a 2.3 billion parameter model to 75% sparsity. This constitutes an $\approx 6.75 \times larger$ target number of non-zero parameters than the maximum in our fitting data, which is a similar level of extrapolation as was done for Chinchilla (Hoffmann et al., 2022). To avoid any architecture bottlenecks and achieve better training utilization, we use the T5-XL architecture (rather than a simply rescaled T5-base) and train with batchsize 256 for 250k steps (rather than 500k with batchsize 128). Despite these changes to our setup, the prediction of our fitted scaling law is quite close to the actual validation loss; see Figure 1 (Right).

ViT/JFT-4B results. Lastly, we execute the ViT sweep listed in Table 1 and also fit a scaling law of the same (3) form as for the T5 data. Here we use $\delta=0.01$ and do not take the log of L as we find the NLP-optimized settings from before to exclude outliers too aggressively for ViT data (which gives a poor fit for smaller models). We note that this sweep contains $> 2 \times$ more datapoints, leading to more robust coefficient estimates. We qualitatively compare predicted and actual loss-vs-data curves in Figure 3, organized by sparsity level. We strongly emphasize that the predictions in all subplots here are produced by a single joint law with the same parameters (not one fit per image). As can be seen, for the most part, our law appears to match the collected datapoints very well. Only at the lowest amount of training, some points are a bit off the prediction curve; we suspect that this

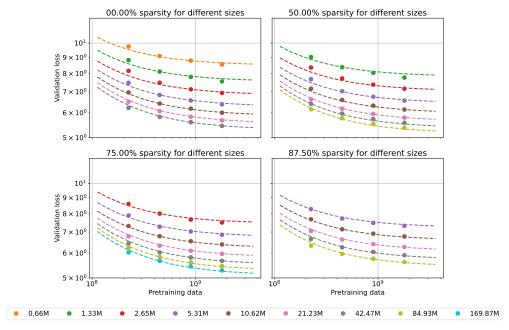


Figure 3: Visual comparison of the ViT scaling sweep data and the corresponding fitted scaling law.

may be related to the fact that these runs only involve comparatively few training steps, which may be a slight bottleneck for the optimization process.

3.3 OPTIMAL SPARSITY

One particularly interesting feature of the joint scaling law just derived is that it allows easily comparing models with different sparsities but the same number of non-zero parameters and training cost. Thus, we can determine in which situations sparse models are better than dense ones, according to all criteria discussed in Section 2. Specifically, we can define the following quantity:

Optimal sparsity. The sparsity value $S_{opt}(N, C)$ which yields the lowest validation loss for a fixed number of non-zero parameters N and fixed training cost C.

There are two ways of defining training costs in this context: (a) densely, as the cost of training a dense base model of size N/(1-S) for the same amount of training steps, or (b) sparsely, as the actual FLOPs spent to produce the sparse model, assuming that sparsity can be perfectly exploited during training as soon as it appears. For our particular sparsification schedule, (b) can be calculated by multiplying the training costs of a dense model, approximated as 6ND (Kaplan et al., 2020) (or half for encoder-decoder architecture models), by (see Appendix D for derivation):

$$c_{\text{mul}}(S) = (0.25 + 0.50 \cdot (1 - 0.75 \cdot S))/(1 - S) + 0.25. \tag{4}$$

As we have assumed that the amount of training equals the amount of new data, we can determine the performance of a sparsity S model trained for compute $C=6ND\cdot c_{\rm mul}(S)$ by querying L with $D_S=(C/6N)/c_{\rm mul}(S)$, i.e., scaling down the D corresponding to C by the increase in training costs of the sparse model. Inserting D_S and then differentiating with respect to S gives the contour line for which sparsity S is optimal, i.e., achieves the lowest loss among all possible sparsity choices, when training for the same compute:

$$a_D b_D \cdot \frac{c'_{\text{mul}}(S)}{c_{\text{mul}}(S)} \cdot (D_S / c_{\text{mul}}(S))^{-b_D} = a_S b_S \cdot (1 - S)^{b_S - 1} \cdot N^{-b_N}. \tag{5}$$

An interesting property about this contour is that it implies $D_S = O(N^{b_N/b_D})$, meaning that if data- is stronger than size-scaling, then the same sparsity is optimal for a smaller data-to-size ratio

¹We note that it is common in the literature (Hoffmann et al., 2022) to define scaling laws in terms of parameters N and data D, but switch to expressing scaling in terms of computational cost C whenever relevant.

on larger models. This is sensible as a process bottlenecked more by capacity than by data will benefit more from increasing the former, e.g., by adding sparsity. Finally, we want to point out that S_{opt} can often also be determined explicitly by solving (4) for S, e.g., here for dense training costs with $c_{\text{mul}}(S) = 1/(1-S)$:

$$S_{\text{opt}}(N,C) = \max \left\{ 1 - \exp\left(\left[\log \frac{b_N a_D b_D}{a_S b_S} + b_N \log N \right] / (b_D + b_S) \right) \cdot \left(\frac{C}{6N} \right)^{-b_D / (b_D + b_S)}, 0 \right\}. \tag{6}$$

Empirical results. We now compute optimal sparsity curves for our experimental T5 and ViT data, for which we fit scaling laws in the previous subsection. Figure 1 (Right) and 4 show the optimal sparsity contours, both for dense and sparse costs. An interesting feature of Equation (5) is that all sparsity contours are, by construction, parallel to the Chinchilla compute optimal line (Hoffmann et al., 2022), which denotes ideal utilization of training FLOPs for fully dense models; this can be clearly observed in the plots as well. However, we note that the Chinchilla line does not necessarily correspond to the S=0 case since non-zero sparsity may be optimal in this regime (this is the case for sparse-FLOPs).

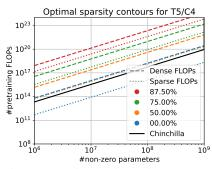


Figure 4: Optimal T5 sparsity contours.

The key take-away from these results is that as one trains significantly longer than Chinchilla (dense compute optimal), more and more sparse models start to become optimal in terms of loss for the same number of non-zero parameters. This is because the gains of further training dense models start to slow down significantly at some point, allowing sparse models to overtake them. We further illustrate this effect on a subset of our actual ViT data in Figure 5.

The practical question now is how much longer training is necessary? In terms of sparse FLOPs, 50% sparsity is already optimal for $< 2 \times$ (ViT) and $< 3 \times$ (T5) longer training than Chinchilla; for dense FLOPs it is $\approx 5 \times$ and $\approx 70 \times$, respectively. While the latter number seems quite high at first glance, we note that language models of the sizes we consider here are already typically trained for $> 100 \times$ longer than Chinchilla (Brown et al., 2020). Additionally, larger models are being trained with more and more data as well, e.g., Llama2-7B with $\approx 14 \times$ Chinchilla (Touvron et al., 2023b). In general, the optimal sparsity at a given point (N,C) is lower for dense than sparse FLOPs since the former assumes that sparsity provides no benefits *during* training.

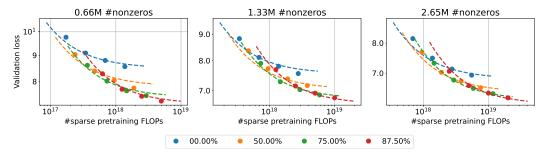


Figure 5: Loss vs. sparse pretraining FLOPs for ViT models of varying sparsity.

3.3.1 LIMIT PERFORMANCE

In the previous section, we have focused only on when sparse models become optimal but not how much better they can be compared to dense models. In this section, we study the following question: How much larger, and thus computationally more expensive, does a dense model need to be in order to match the loss of a smaller sparse model with very long training? Since we have found the scaling term in D to not interact with sparsity in Section 3.2, it suffices to compute the increase in N required to lower the loss by the same factor as the increase in S via:

$$gain(S) = \left(\frac{a_S(1-S)^{b_S} + c_S}{a_S + c_S}\right)^{-1/b_N}.$$
 (7)

The gains for our particular scaling coefficients are shown in Table 2. They are to be interpreted in the following way: for example, a 75% sparse ViT with N non-zeros will perform similar to a dense one with $\approx 2.17N$ parameters, when both are trained with the same amount of data. Crucially, this holds for any amount of data and thus also in the infinite limit when training is purely capacity bound. Hence, this expresses an equivalence between dense capacity and sparse capacity. Remarkably, sparsity gains are very similar across vision and text domains, with the sweet-spot being around 75% sparsity at around $\approx 2.15 \times$ gain. We believe that this is due to the relative nature of these quantities with respect to scaling parameters. (At the same time, the fact that the numbers are within 0.01 of each other is likely a coincidence.)

Family	0.500	0.750	0.875
ViT/JFT T5/C4	$\begin{array}{c} 1.60\times \\ 1.59\times \end{array}$	$\begin{array}{c} 2.17\times \\ 2.16\times \end{array}$	$\begin{array}{c} 2.63\times \\ 2.63\times \end{array}$

Table 2: Equivalent dense size multiplier to match performance of a sparse model.

4 EXTENSIONS

4.1 N:M Sparsity

In addition to our previous *unstructured* sparsity exploration, we now also consider *structured* n:m sparsity, which can be well accelerated on actual hardware, e.g., as 2:4 sparsity on modern NVIDIA GPUs (Pool & Yu, 2021; Hubara et al., 2021). Similar to how minor changes in the process (optimizer, model shape) generally only affect the multiplicative constants in dense scaling laws (Kaplan et al., 2020), we also expect minor changes in the sparsification process (pattern, algorithm,

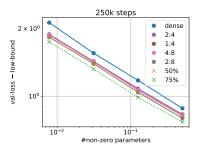


Figure 6: Loss vs. size plot for a subset of T5/C4 n:m sparsity data.

etc.) to only affect the sparsity term in (3). This can be exploited to fit laws based on significantly less runs: if the dense base scaling is known, one only has to fit a_S , b_S and c_S (just 3 rather than 7 parameters) to find the corresponding L(S,N,D). We now utilize this in the context of n:m sparsity by fitting new laws for 2:4 and 1:4 as well as 4:8 and 2:8 patterns, respectively, based only on a subset of our full grid in Table 1. Concretely, we execute all runs involving either the least amount of steps or the smallest model.

Figure 6 visualizes a subset of the collected data, displaying a very similar form to 2, which indicates that the general scaling law shape also holds for n:m sparsity. We also fit scaling laws (with Huber $\delta=0.01$ as 0.75 patterns will otherwise be treated as an outlier) and calculate sparsity gains as in Section 3.3.1 (see Table 3). In general, it seems that 2:4 and 4:8 perform both very similar to 50% (see Table 2 and also Fig-

Pattern	0.50	0.75		
n:4	1.56×	1.62×		
n:8	$1.67 \times$	$1.81 \times$		

Table 3: Dense size multipliers for n:m sparsity on T5/C4.

ure 6), although the n:m estimates are likely slightly more noisy due to less data used in fitting the curves. Meanwhile, 1:4 brings almost no advantage and 2:8 only a slight improvement, which is contrary to our unstructured results. We suspect that the 75% patterns may simply be too stringent to significantly increase capacity beyond their 50% variants.

4.2 PRUNING PRETRAINED MODELS

Lastly, we consider a practical scenario where a set of existing *very well trained* dense models should be made more efficient via pruning, using *a small fraction* of the compute spent for the initial pretraining. Our main interest here is to compare the efficiency of sparsifying from scratch and sparsifying from a pretrained checkpoint. For that purpose, we train ViT S/16, M/16 and B/16 models for 4 full epochs on JFT (i.e., 16 billion images) and then start the same gradual sparsification procedure we used before from these checkpoints, for 5.6% of the pretraining budget (as the model is already pretrained, we start to sparsify immediately rather than after 25% of training). Finally, we use our scaling laws from Section 3.2 to determine the amount of training necessary to produce equivalent models of the same quality when starting from scratch. Table 4 shows how much more/less data is

required to achieve equivalent performance for sparsifying from scratch, when excluding/including the pretraining cost, respectively.

Model	0.500 exc. inc.		0.7	750	0.875	
Model	exc.	inc.	exc.	inc.	exc.	inc.
S/16	4.90×	$0.25 \times$	$4.27 \times$	0.23×	2.45×	0.13×
M/16	$4.76 \times$	$0.25 \times$	$4.18 \times$	$0.22 \times$	$2.57 \times$	$0.14 \times$
B/16	$4.35 \times$	$0.23 \times$	$4.00 \times$	$0.21 \times$	$2.72\times$	$0.14 \times$

Table 4: Relative amount of data required for sparsifying from scratch to match the validation loss of pruning from a pretrained model, when pretraining cost is excluded (exc.) and included (inc.).

If the model already exists and there is thus no pretraining cost, then starting from such a checkpoint is $> 4 \times$ more efficient then sparsifying from scratch for 0.5/0.75, and $> 2 \times$ for 0.875 sparsity, respectively. The reason why the efficiency gains are decreasing with higher sparsity is most likely the increased divergence from the initial starting point. At the same time, when the pretraining cost is counted as well, pruning throughout the whole training process appears to be $\geq 4 \times$ more efficient, relative to the $\approx 5\%$ pruning of pretraining budget.

Overall, these results clearly demonstrate that, while the sparsification process benefits significantly from a better trained initial model, it does so only up to a certain extent. Finally, we note that the 50% models are $\approx 0.2-0.3$ points away from their dense baseline loss, which matches our results in Section 3.3.1 that the size gain of 50% sparsity is noticeably less than $2\times$ for well trained models.

5 RELATED WORK

Sparsity & pruning. Sparsity and pruning, i.e., having a large number of exactly 0 weights which can be ignored during inference, has a long history (LeCun et al., 1989; Hassibi et al., 1993) and a large number of works have been published on this topic (Hoefler et al., 2021). Current state-of-the-art methods range from simple gradual removal of the smallest weights (Zhu & Gupta, 2017), to partial or full sparse training (Mocanu et al., 2018; Jayakumar et al., 2021; Peste et al., 2021), approximate Hessian-based metrics (Singh & Alistarh, 2020; Frantar et al., 2021) and "soft" sparse optimization (Kusupati et al., 2020; Sanh et al., 2020). Many of these methods can impose very high levels of sparsity at minimal accuracy loss, which can lead to substantial practical speedups with specialized inference algorithms (Kurtz et al., 2020; Elsen et al., 2020). At the same time, most of those works focus on, by modern standards, relatively simple tasks like ResNet50/ImageNet or BERT/GLUE, with rather overparametrized models.

In contrast, there has only been very little work when it comes to sparsifying modern Transformers (Vaswani et al., 2017) trained on massive datasets: The Appendix of Gopher (Rae et al., 2021) conducts pruning experiments for a generative language modelling task and finds that, when trained for the same amount of steps, sparse models can outperform dense ones, but leaves open whether this is also possible when accounting for the significantly increased compute spent for producing those sparse models, relative to dense ones trained with the same amount of data/steps. Similarly, (Cerebras, 2022) prunes a GPT-like model, also using significantly more data than its dense baseline. Recently, SparseGPT (Frantar & Alistarh, 2023) showed that it is possible to impose non-trivial amounts of weight-sparsity on extremely large language models, even without retraining; yet, it remains unclear if this can also be done on more recent, smaller and much less undertrained networks.

Scaling laws. The key behind the tremendous success of Transformer models are their exceptional scaling properties: increasing model size and/or data brings consistent performance improvements, even at already huge scale. Further, this scaling behavior is very predictable, following relatively simple power-law curves (Kaplan et al., 2020). This can, for example, be utilized to construct a family of training compute optimal models (Hoffmann et al., 2022). More recently, these basic scaling laws are being extended to various more specialized applications, e.g.: optimizing model shapes (Alabdulmohsin et al., 2023), routing mechanisms (Clark et al., 2022), repeating training data multiple times (Muennighoff et al., 2023) and several downstream tasks (Caballero et al., 2023). However, not much is known about the scaling of weight-sparsity for such models.

Rosenfeld et al. (2021) studies the relationship between width, depth and weight-density for pruning pretrained ResNets trained primarily on the nowadays very small CIFAR10 dataset. Contrarily, we consider modern Transformers trained on datasets many orders of magnitude larger and focus particularly on the data/compute dimension that is crucial in this context, but not very relevant in the setting of Rosenfeld et al. (2021).

Transformer efficiency. Overall, making (large) Transformers more efficient is currently a highly active area of research. Probably the currently most popular and practical approach is quantization, that is reducing the numerical precision of weights (and sometimes also activations) (Frantar et al., 2022; Dettmers & Zettlemoyer, 2022; Xiao et al., 2022). Further, there are also many works on Mixture-of-Expert (MoE) models, large ensembles of models/individual layers where each input is only processed by a small part, thus keeping the overall computation cost constant (Du et al., 2022; Fedus et al., 2022; Artetxe et al., 2022; Riquelme et al., 2021). MoEs are a form of *dynamic activation* sparsity, which is very different from the *static weight* sparsity that we study in this work; the former trades off increased memory for faster inference, whereas the latter reduces both inference *and* memory costs. In general, we note that quantization, MoEs and weight sparsity are all complementary techniques that may be stacked for compound gains (Han et al., 2016; Kurtic et al., 2022).

6 Discussion

Limitations. While we have conducted extensive experiments, for both vision and language domains, our results still have limitations, which we hope will be addressed in future work.

- First, our sparsification recipe was optimized for robustness and scalability across a wide range of
 setups, rather than to fully maximize performance in a particular one. While we believe that the
 overall shape of our scaling results will remain consistent, we speculate that specific coefficient
 values can be improved significantly with more extensive per-run tuning and/or better sparsification techniques.
- In this work, we performed pruning directly for massive data pretraining tasks. While this is ideal in terms usability, as all down-stream applications would directly benefit from a more efficient base model, it also appears to make compression quite challenging. We think that sparsity rates can probably be improved significantly when pruning is performed directly for more specialized applications that require only a subset of the base model's full capabilities. Similarly, we considered the optimal infinite data setting, which essentially eliminates overfitting from dense baselines. We think that sparsity could be particularly practical when data is limited and has to be repeated.
- Finally, as the main goal of this study was understanding core scaling relationships, we focused primarily on the cleanest available performance metric, non-zero parameter count. However, in practice, sparsity acceleration can be quite complex: current software/hardware may not provide ideal speedups and models generally also contain operations (e.g., layer-norms, attention) which do not benefit from weight sparsity. We think extending our results to different target metrics is a very interesting topic for future work.

Compatibility with other works. We will now briefly discuss how our scaling insights line up with existing sparsification results on similar models/datasets.

- First, the results in the Appendix of Rae et al. (2021), for a decoder-only text-generation model, are consistent with our scaling laws; the improvement through sparsity appears to be similar for each model size and their maximum size advantage of 2.5× observed at 0.9 sparsity is quite close to our limit gains in Section 3.3.1, which are applicable here.
- In contrast, Cerebras (2022) report a significantly better gain of $\approx 5\times$, but in a quite different setting where the baseline is training (not inference) compute optimal and sparsification uses $> 5\times$ more data than the dense comparison point. This is not inconsistent to our results: if we query our fitted T5 scaling law (see Section 3.2) with this setup, we predict 1.54 loss (dense 1B params, 20B tokens) vs. 1.48 loss (80% sparse & 200M non-zeros, 100B tokens), in favor of the longer trained sparse model.
- Finally, SparseGPT (Frantar & Alistarh, 2023) notes that post-training pruning becomes significantly easier as the model size increases. However, they do not perform any retraining, and

observe this effect primarily relative to the respective unpruned base model, not in terms of improvements over the Pareto size-vs-loss frontier that we study in this work. Hence, we believe that this is likely more related to the pretrained models' initial robustness to pertubations rather than the architecture's inherent sparsifiability.

Practical consequences. Our scaling insights lead to a number of practical consequences: Sparsity seems to affect each model size in approximately the same way, while remaining mostly independent of the amount of training data used. This provides evidence that good pruning performance in less expensive settings should generalize to performance at scale, which will hopefully accelerate research on new sparsification recipes and algorithms. Additionally, we have shown that optimal sparsity levels continuously increase with longer training. Sparsity thus provides a means to further improve model performance for a fixed final parameter cost. In particular, when training beyond Chinchilla optimality, where simple dense training starts to run into diminishing returns, sparsity can provide a clear alternative. Thus, our findings can be interpreted as providing practical motivation for further developing sparsity support.

7 ACKNOWLEDGEMENTS

The authors would like to thank Suvinay Subramanian for his useful feedback and suggestions, especially regarding Section 3.3.1 and Section 4.1. We also like to thank Amir Yazdanbakhsh, Shivani Agrawal, Jeffrey Pennington and Yann Dauphin for their valuable feedback during our discussions.

REFERENCES

- Ibrahim Alabdulmohsin, Xiaohua Zhai, Alexander Kolesnikov, and Lucas Beyer. Getting ViT in shape: Scaling laws for compute-optimal model design. *arXiv preprint arXiv:2305.13035*, 2023.
- Mikel Artetxe, Shruti Bhosale, Naman Goyal, Todor Mihaylov, Myle Ott, Sam Shleifer, Xi Victoria Lin, Jingfei Du, Srinivasan Iyer, Ramakanth Pasunuru, et al. Efficient large scale language modeling with mixtures of experts. In *Empirical Methods in Natural Language Processing (EMNLP)*, 2022.
- Riade Benbaki, Wenyu Chen, Xiang Meng, Hussein Hazimeh, Natalia Ponomareva, Zhe Zhao, and Rahul Mazumder. Fast as CHITA: Neural network pruning with combinatorial optimization. In *International Conference on Machine Learning (ICML)*, 2023.
- Rishi Bommasani, Drew A Hudson, Ehsan Adeli, Russ Altman, Simran Arora, Sydney von Arx, Michael S Bernstein, Jeannette Bohg, Antoine Bosselut, Emma Brunskill, et al. On the opportunities and risks of foundation models. *arXiv preprint arXiv:2108.07258*, 2021.
- Tom Brown, Benjamin Mann, Nick Ryder, Melanie Subbiah, Jared D Kaplan, Prafulla Dhariwal, Arvind Neelakantan, Pranav Shyam, Girish Sastry, Amanda Askell, et al. Language models are few-shot learners. In *Conference on Neural Information Processing Systems (NeurIPS)*, 2020.
- Ethan Caballero, Kshitij Gupta, Irina Rish, and David Krueger. Broken neural scaling laws. In *International Conference on Learning Representations (ICLR)*, 2023.
- Cerebras. Creating Sparse GPT-3 Models with Iterative Pruning, 2022. URL https://www.cerebras.net/blog/creating-sparse-gpt-3-models-with-iterative-pruning.
- Aidan Clark, Diego De Las Casas, Aurelia Guy, Arthur Mensch, Michela Paganini, Jordan Hoffmann, Bogdan Damoc, Blake Hechtman, Trevor Cai, Sebastian Borgeaud, et al. Unified scaling laws for routed language models. In *International Conference on Machine Learning (ICML)*, 2022.
- Mostafa Dehghani, Josip Djolonga, Basil Mustafa, Piotr Padlewski, Jonathan Heek, Justin Gilmer, Andreas Peter Steiner, Mathilde Caron, Robert Geirhos, Ibrahim Alabdulmohsin, et al. Scaling vision transformers to 22 billion parameters. In *International Conference on Machine Learning (ICML)*, 2023.

- Jia Deng, Wei Dong, Richard Socher, Li-Jia Li, Kai Li, and Li Fei-Fei. ImageNet: A large-scale hierarchical image database. In *Conference on Computer Vision and Pattern Recognition (CVPR)*, pp. 248–255. IEEE, 2009.
- Tim Dettmers and Luke Zettlemoyer. The case for 4-bit precision: k-bit inference scaling laws. *arXiv preprint arXiv:2212.09720*, 2022.
- Alexey Dosovitskiy, Lucas Beyer, Alexander Kolesnikov, Dirk Weissenborn, Xiaohua Zhai, Thomas Unterthiner, Mostafa Dehghani, Matthias Minderer, Georg Heigold, Sylvain Gelly, et al. An image is worth 16x16 words: Transformers for image recognition at scale. In *International Conference on Learning Representations (ICLR)*, 2021.
- Nan Du, Yanping Huang, Andrew M Dai, Simon Tong, Dmitry Lepikhin, Yuanzhong Xu, Maxim Krikun, Yanqi Zhou, Adams Wei Yu, Orhan Firat, et al. GLaM: Efficient scaling of language models with mixture-of-experts. In *International Conference on Machine Learning (ICML)*, 2022.
- Erich Elsen, Marat Dukhan, Trevor Gale, and Karen Simonyan. Fast sparse convnets. In *Conference on Computer Vision and Pattern Recognition (CVPR)*, 2020.
- Utku Evci, Trevor Gale, Jacob Menick, Pablo Samuel Castro, and Erich Elsen. Rigging the lottery: Making all tickets winners. In *International Conference on Machine Learning (ICML)*, 2020.
- William Fedus, Barret Zoph, and Noam Shazeer. Switch transformers: Scaling to trillion parameter models with simple and efficient sparsity. *The Journal of Machine Learning Research*, 23(1): 5232–5270, 2022.
- Elias Frantar and Dan Alistarh. SparseGPT: Massive language models can be accurately pruned in one-shot. In *International Conference on Machine Learning (ICML)*, 2023.
- Elias Frantar, Eldar Kurtic, and Dan Alistarh. M-FAC: Efficient matrix-free approximations of second-order information. In *Conference on Neural Information Processing Systems (NeurIPS)*, 2021.
- Elias Frantar, Saleh Ashkboos, Torsten Hoefler, and Dan Alistarh. GPTQ: Accurate post-training compression for generative pretrained transformers. *arXiv* preprint arXiv:2210.17323, 2022.
- Trevor Gale, Erich Elsen, and Sara Hooker. The state of sparsity in deep neural networks. In *International Conference on Machine Learning (ICML)*, 2019.
- Amir Gholami, Sehoon Kim, Zhen Dong, Zhewei Yao, Michael W Mahoney, and Kurt Keutzer. A survey of quantization methods for efficient neural network inference. *arXiv* preprint arXiv:2103.13630, 2021.
- Google. Big vision, 2023a. URL https://github.com/google-research/big_vision.
- Google. T5x, 2023b. URL https://github.com/google-research/t5x.
- Song Han, Huizi Mao, and William J Dally. Deep compression: Compressing deep neural networks with pruning, trained quantization and Huffman coding. In *International Conference on Learning Representations (ICLR)*, 2016.
- Babak Hassibi, David G Stork, and Gregory J Wolff. Optimal brain surgeon and general network pruning. In *IEEE International Conference on Neural Networks*, 1993.
- Torsten Hoefler, Dan Alistarh, Tal Ben-Nun, Nikoli Dryden, and Alexandra Peste. Sparsity in deep learning: Pruning and growth for efficient inference and training in neural networks. *arXiv* preprint arXiv:2102.00554, 2021.
- Jordan Hoffmann, Sebastian Borgeaud, Arthur Mensch, Elena Buchatskaya, Trevor Cai, Eliza Rutherford, Diego de Las Casas, Lisa Anne Hendricks, Johannes Welbl, Aidan Clark, et al. Training compute-optimal large language models. In *Conference on Neural Information Processing Systems (NeurIPS)*, 2022.

- Andrew G Howard, Menglong Zhu, Bo Chen, Dmitry Kalenichenko, Weijun Wang, Tobias Weyand, Marco Andreetto, and Hartwig Adam. MobileNets: Efficient convolutional neural networks for mobile vision applications. *arXiv* preprint arXiv:1704.04861, 2017.
- Itay Hubara, Brian Chmiel, Moshe Island, Ron Banner, Seffi Naor, and Daniel Soudry. Accelerated sparse neural training: A provable and efficient method to find N:M transposable masks. In *Conference on Neural Information Processing Systems (NeurIPS)*, 2021.
- Benoit Jacob, Skirmantas Kligys, Bo Chen, Menglong Zhu, Matthew Tang, Andrew Howard, Hartwig Adam, and Dmitry Kalenichenko. Quantization and training of neural networks for efficient integer-arithmetic-only inference. In Conference on Computer Vision and Pattern Recognition (CVPR), 2018.
- Siddhant M Jayakumar, Razvan Pascanu, Jack W Rae, Simon Osindero, and Erich Elsen. Top-KAST: Top-K always sparse training. *arXiv preprint arXiv:2106.03517*, 2021.
- Jared Kaplan, Sam McCandlish, Tom Henighan, Tom B Brown, Benjamin Chess, Rewon Child, Scott Gray, Alec Radford, Jeffrey Wu, and Dario Amodei. Scaling laws for neural language models. arXiv preprint arXiv:2001.08361, 2020.
- Eldar Kurtic and Dan Alistarh. Gmp*: Well-tuned global magnitude pruning can outperform most bert-pruning methods. *arXiv preprint arXiv:2210.06384*, 2022.
- Eldar Kurtic, Daniel Campos, Tuan Nguyen, Elias Frantar, Mark Kurtz, Benjamin Fineran, Michael Goin, and Dan Alistarh. The Optimal BERT Surgeon: Scalable and accurate second-order pruning for large language models. *arXiv preprint arXiv:2203.07259*, 2022.
- Mark Kurtz, Justin Kopinsky, Rati Gelashvili, Alexander Matveev, John Carr, Michael Goin, William Leiserson, Sage Moore, Bill Nell, Nir Shavit, and Dan Alistarh. Inducing and exploiting activation sparsity for fast inference on deep neural networks. In *International Conference on Machine Learning (ICML)*, 2020.
- Aditya Kusupati, Vivek Ramanujan, Raghav Somani, Mitchell Wortsman, Prateek Jain, Sham Kakade, and Ali Farhadi. Soft threshold weight reparameterization for learnable sparsity. In *International Conference on Machine Learning (ICML)*, 2020.
- Denis Kuznedelev, Eldar Kurtic, Eugenia Iofinova, Elias Frantar, Alexandra Peste, and Dan Alistarh. Accurate neural network pruning requires rethinking sparse optimization. *arXiv* preprint *arXiv*:2308.02060, 2023.
- Yann LeCun, John S Denker, and Sara A Solla. Optimal brain damage. In *Conference on Neural Information Processing Systems (NeurIPS)*, 1989.
- Joo Hyung Lee, Wonpyo Park, Nicole Mitchell, Jonathan Pilault, Johan Obando-Ceron, Han-Byul Kim, Namhoon Lee, Elias Frantar, Yun Long, Amir Yazdanbakhsh, et al. JaxPruner: A concise library for sparsity research. *arXiv preprint arXiv:2304.14082*, 2023.
- Tao Lin, Sebastian U Stich, Luis Barba, Daniil Dmitriev, and Martin Jaggi. Dynamic model pruning with feedback. In *International Conference on Learning Representations (ICLR)*, 2020.
- Yucheng Lu, Shivani Agrawal, Suvinay Subramanian, Oleg Rybakov, Christopher De Sa, and Amir Yazdanbakhsh. STEP: Learning n: M structured sparsity masks from scratch with precondition. In *International Conference on Machine Learning (ICML)*, 2023.
- Asit Mishra, Jorge Albericio Latorre, Jeff Pool, Darko Stosic, Dusan Stosic, Ganesh Venkatesh, Chong Yu, and Paulius Micikevicius. Accelerating sparse deep neural networks. *arXiv preprint arXiv:2104.08378*, 2021.
- Decebal Constantin Mocanu, Elena Mocanu, Peter Stone, Phuong H Nguyen, Madeleine Gibescu, and Antonio Liotta. Scalable training of artificial neural networks with adaptive sparse connectivity inspired by network science. *Nature communications*, 9(1):1–12, 2018.
- Niklas Muennighoff, Alexander M Rush, Boaz Barak, Teven Le Scao, Aleksandra Piktus, Nouamane Tazi, Sampo Pyysalo, Thomas Wolf, and Colin Raffel. Scaling data-constrained language models. *arXiv preprint arXiv:2305.16264*, 2023.

- Alexandra Peste, Eugenia Iofinova, Adrian Vladu, and Dan Alistarh. AC/DC: Alternating compressed/decompressed training of deep neural networks. In *Conference on Neural Information Processing Systems (NeurIPS)*, 2021.
- Jeff Pool and Chong Yu. Channel permutations for N:M sparsity. *Conference on Neural Information Processing Systems (NeurIPS)*, 34, 2021.
- Jack W Rae, Sebastian Borgeaud, Trevor Cai, Katie Millican, Jordan Hoffmann, Francis Song, John Aslanides, Sarah Henderson, Roman Ring, Susannah Young, et al. Scaling language models: Methods, analysis & insights from training gopher. *arXiv preprint arXiv:2112.11446*, 2021.
- Colin Raffel, Noam Shazeer, Adam Roberts, Katherine Lee, Sharan Narang, Michael Matena, Yanqi Zhou, Wei Li, and Peter Liu. Exploring the limits of transfer learning with a unified text-to-text transformer. *Journal of Machine Learning Research*, 21(140):1–67, 2020a.
- Colin Raffel, Noam Shazeer, Adam Roberts, Katherine Lee, Sharan Narang, Michael Matena, Yanqi Zhou, Wei Li, and Peter J Liu. Exploring the limits of transfer learning with a unified text-to-text transformer. *Journal of Machine Learning Research (JMLR)*, 21(1):5485–5551, 2020b.
- Carlos Riquelme, Joan Puigcerver, Basil Mustafa, Maxim Neumann, Rodolphe Jenatton, André Susano Pinto, Daniel Keysers, and Neil Houlsby. Scaling vision with sparse mixture of experts. *Advances in Neural Information Processing Systems*, 34:8583–8595, 2021.
- Jonathan S Rosenfeld, Jonathan Frankle, Michael Carbin, and Nir Shavit. On the predictability of pruning across scales. In *International Conference on Machine Learning (ICML)*, 2021.
- Victor Sanh, Thomas Wolf, and Alexander M. Rush. Movement pruning: Adaptive sparsity by fine-tuning. *arXiv preprint arXiv:2005.07683*, 2020.
- Jonathan Schwarz, Siddhant Jayakumar, Razvan Pascanu, Peter Latham, and Yee Teh. Powerpropagation: A sparsity inducing weight reparameterisation. In Conference on Neural Information Processing Systems (NeurIPS), 2021.
- Noam Shazeer and Mitchell Stern. Adafactor: Adaptive learning rates with sublinear memory cost. In *International Conference on Machine Learning (ICML)*, 2018.
- Sidak Pal Singh and Dan Alistarh. WoodFisher: Efficient second-order approximation for neural network compression. In *Conference on Neural Information Processing Systems (NeurIPS)*, 2020.
- Mingxing Tan and Quoc Le. EfficientNet: Rethinking model scaling for convolutional neural networks. In *International Conference on Machine Learning (ICML)*, 2019.
- Hugo Touvron, Thibaut Lavril, Gautier Izacard, Xavier Martinet, Marie-Anne Lachaux, Timothée Lacroix, Baptiste Rozière, Naman Goyal, Eric Hambro, Faisal Azhar, et al. Llama: Open and efficient foundation language models. *arXiv preprint arXiv:2302.13971*, 2023a.
- Hugo Touvron, Louis Martin, Kevin Stone, Peter Albert, Amjad Almahairi, Yasmine Babaei, Nikolay Bashlykov, Soumya Batra, Prajjwal Bhargava, Shruti Bhosale, et al. Llama 2: Open foundation and fine-tuned chat models. *arXiv preprint arXiv:2307.09288*, 2023b.
- Ashish Vaswani, Noam Shazeer, Niki Parmar, Jakob Uszkoreit, Llion Jones, Aidan N Gomez, Łukasz Kaiser, and Illia Polosukhin. Attention is all you need. In *Conference on Neural Information Processing Systems (NeurIPS)*, 2017.
- Chaoqi Wang, Guodong Zhang, and Roger Grosse. Picking winning tickets before training by preserving gradient flow. In *International Conference on Learning Representations (ICLR)*, 2020.
- Guangxuan Xiao, Ji Lin, Mickael Seznec, Julien Demouth, and Song Han. Smoothquant: Accurate and efficient post-training quantization for large language models. arXiv preprint arXiv:2211.10438, 2022.
- Zhewei Yao, Reza Yazdani Aminabadi, Minjia Zhang, Xiaoxia Wu, Conglong Li, and Yuxiong He. ZeroQuant: Efficient and affordable post-training quantization for large-scale transformers. *arXiv* preprint arXiv:2206.01861, 2022.

Xiaohua Zhai, Alexander Kolesnikov, Neil Houlsby, and Lucas Beyer. Scaling vision transformers. In *Conference on Computer Vision and Pattern Recognition (CVPR)*, 2022.

Aojun Zhou, Yukun Ma, Junnan Zhu, Jianbo Liu, Zhijie Zhang, Kun Yuan, Wenxiu Sun, and Hongsheng Li. Learning N:M fine-grained structured sparse neural networks from scratch. In *International Conference on Learning Representations (ICLR)*, 2021.

Michael Zhu and Suyog Gupta. To prune, or not to prune: exploring the efficacy of pruning for model compression. *arXiv preprint arXiv:1710.01878*, 2017.

A EXPERIMENTAL SETUP

This section discusses our experimental choices and hyper-parameters, as well as technical details for sparsity-aware AdaFactor and iterative n:m pruning.

Models & datasets. We consider two standard deep learning applications: vision and language. For the former, we focus on Vision Transformers (Dosovitskiy et al., 2021) trained for multi-label image classification on the JFT-4B dataset (Dehghani et al., 2023), consisting of 4 billion images; for the latter, we consider encoder-decoder T5 models (Raffel et al., 2020b) (improved 1.1 version (Google, 2023b)) trained for masked-language-modelling on C4 (Raffel et al., 2020b), consisting of 150+ billion tokens. These choices allow us to study the generality of our laws not just across vision and language but also for different kind of pretraining objectives and variations of Transformer architectures.

Training hyper-parameters. For the most part, we reuse the optimized training hyper-parameters of the original ViT-scaling (Zhai et al., 2022) and T5 paper (Raffel et al., 2020b), respectively. Our only notable change is that we do not factor the second moment of the respective AdaFactor-based (Shazeer & Stern, 2018) optimizers (however, we still apply relative learning rate scaling and RMS clipping for T5); this is done since factorized moments for pruning and sparse optimization are not yet very well studied. Further, we train T5 models with batchsize 128 (similar to most ablation studies in the original paper (Raffel et al., 2020b)) in order to perform sufficiently many optimization steps also for experiments with lower total amounts of training data, which we found important to obtain stable sparse results through model and data scaling.

Model sizes. When it comes to selecting our particular model dimensions, two things must be taken into account: (a) we are particularly interested in the inference-optimal *overtraining regime* (Touvron et al., 2023a) where models get close to their capacity limit, and (b) to produce a model with N non-zeros and sparsity S, we actually need to train a model that is 1/(1-S) times larger than a dense model of size N. In combination with the fact that we need to repeat the entire training sweep for multiple sparsity levels, this limits the size of models we can study while keeping compute requirements feasible. Specifically, we start from the base variants of both ViT and T5 (B/16 and t5-base). Then we generate models of appropriate sizes by scaling only the Transformer's hidden dimension and keeping all other shape parameters constant. This way we can get quite precise sizematches between models and sparsities, facilitating direct comparisons (not all default family models are exactly $2\times$ steps apart and a 50% sparse model would thus not always be directly comparable to the next smallest dense variant); we did not observe any notable performance decrease for dense models using this scaling strategy, at the sizes we study.

Sparsity configurations. We focus primarily on the most fundamental sparsity type, *unstructured* sparsity, but also perform some investigations for the more practical n:m pruning pattern (Zhou et al., 2021; Pool & Yu, 2021) where only n out of m consecutive weights are non-zero. We uniformly sparsify all linear layers in the Transformer backbone, which effectively avoids layer collapse (Wang et al., 2020), or other edge cases that may otherwise occur in our sweeps, and generally works decently well for Transformer models. On T5 models, we also sparsify the rather large embeddings to the amount necessary for parameter matching a smaller dense version.

Preliminary experiments indicated quickly diminishing returns for very sparse models, which, as discussed previously, are in addition quite expensive to train. Thus, we focus on three medium sparsities: 50%, 75%, 87.5%, corresponding to a $2\times$, $4\times$ and $8\times$ compression rate, respectively.

Our implementation is based on the recently proposed Jaxpruner library (Lee et al., 2023), which is easy to integrate into the offical ViT (Google, 2023a) and T5 (Google, 2023b) codebases.

Pruning strategy. As we intend to execute substantial sweeps across model size, training data and sparsity, it is essential that our pruning method is highly robust and does not require hyperparameter retuning for each run. A natural candidate is gradual magnitude pruning (GMP) (Zhu & Gupta, 2017), which is well studied and known to be very reliable. At the same time, GMP is usually quite competitive with more complex techniques (Singh & Alistarh, 2020; Kurtic & Alistarh, 2022), especially at the medium sparsity levels that we focus on. We also tested a variation of GMP which incorporates diagonal second-order information (Kurtic et al., 2022), but found it to perform almost identically in our setting. Further, we tried AC/DC (Peste et al., 2021), STE (Lin et al., 2020) and RigL (Evci et al., 2020) (which achieve strong results on classic benchmarks) but saw similar or worse performance, while being more sensitive to hyper-parameters as we scale (see also Appendix B). Thus, we ultimately decided to use GMP.

In terms of specific hyper-parameters, we prune using a cubic schedule starting after 25% of training and ending at 75%, updating every 100 steps. Our sparsification interval was chosen so that pruning begins with a reasonably well trained model and ends with sufficient finetuning of the final sparse structure. However, we performed ablations for frequency/start/end in Appendix B and did not find the process to be too sensitive to those hyper-parameters (except for when the pruning interval is really short).

A.1 TECHNICAL DETAILS

Sparsity-aware RMS. AdaFactor (Shazeer & Stern, 2018) as employed by T5 (Raffel et al., 2020b) defines the learning rate relatively, scaling it by the root-mean-square (RMS) of each weight tensor, respectively. We find that this does not interact well with high sparsity, as a tensor with many zeros tends to have a lower RMS, resulting in a smaller learning rate, which is especially problematic as high levels of sparsification require more recovery during the pruning process. To work around this, we always calculate the RMS only over *unpruned* weights, which effectively alleviates this problem. We also apply the same technique to AdaFactor's RMS clipping threshold, but note that this is much less critical than the learning rate scaling.

Iterative n:m pruning. Sparsifying to the n:m pattern is usually done by pruning in one-shot, followed by finetuning (Zhou et al., 2021), or directly training with a dynamic pruning mask via straight-through gradient estimation (Lu et al., 2023). We take a different approach in this work: we gradually remove the smallest weights while ensuring that at least n weights remain in each group of size m. This effectively generalizes the highly robust gradual pruning paradigm to the n:m setting. Not only does gradual n:m pruning unify our setups between unstructured and structured sparsity experiments, we also found it to work reliably across scales with the same hyper-parameters, a highly useful property for scaling studies. A simple and efficient implementation of this scheme is shown in Algorithm 1: the key is to temporarily set the largest n items in each group to ∞ , thus ensuring that they are always picked by an unstructured topk selection.

Algorithm 1 Prune weights w to sparsity s < 1 - n/m where each group of m weights contains at most n zeros.

```
\begin{split} I_{\text{nm}} \leftarrow & \text{topk-nm}(|\mathbf{w}|, n, m) \\ \mathbf{w}' \leftarrow & \text{copy of } \mathbf{w} \\ \mathbf{w'}_{I_{\text{nm}}} \leftarrow & \infty \\ I_{\text{unstr}} \leftarrow & \text{topk-unstr}(|\mathbf{w}'|, 1 - s) \\ \mathbf{w}_{-I_{\text{unstr}}} \leftarrow & 0 \end{split}
```

B PRUNING ABLATIONS

We ablate gradual magnitude pruning hyper-parameters by sparsifying ViT-B/16 for 900M images to S=0.9375 sparsity. A high S was chosen in order to amplify differences between parameter

settings; we vary the (relative) start and end point of gradual pruning as well as the update frequency of the mask; the pruning schedule is always cubic. As can be seen in Table 5, most configurations perform very similar, except when the pruning period is too short overall. We ultimately pick the 25-75/100 setup to ensure that there is sufficient time for training a decent model before starting pruning, as well as for properly finetuning the final sparse version, which we think could be helpful for some points in our main scaling experiment grid.

start	end	freq	accuracy
0.250	0.750	100	45.28
0.250	0.750	50	45.08
0.250	0.750	200	45.13
0.125	0.875	100	45.33
0.475	0.625	100	44.65
0.125	0.625	100	45.13
0.375	0.875	100	45.04

Table 5: Ablation study of gradual magnitude pruning hyper-parameters.

AC/DC. We also experimented with the AC/DC method (Peste et al., 2021), a sparse training approach that was recently shown to yield very strong results on standard (non-foundation model) benchmarks Kuznedelev et al. (2023). We use a sparse and dense cycle length of 20K steps (10K each phase) and apply AC/DC only during the same pruning period as our GMP setup to ensure the same pre- and post-sparsification finetuning. On smaller T5 models, AC/DC works well but yields very similar results to GMP. On larger models, however, AC/DC appears to require some hyper-parameter reconfiguration for higher sparsities. Since per-model hyper-parameter tuning is inconvenient for large scaling sweeps, while initial results also did not suggest clear improvements, we stuck to well established GMP. In general, we note that even for classic benchmarks, major differences between pruning methods tend to appear mostly at very high sparsities (Singh & Alistarh, 2020). Nevertheless, we think that more extensively investigating advanced sparsification approaches in the context of massive pretraining datasets is an interesting topic for future work.

#nnz	0.500 GMP AC/DC		0.	750	0.875		
	GMP	AC/DC	GMP	AC/DC	GMP	AC/DC	
1.3M	17.11	17.11	15.64	15.96	14.73	14.59 6.11	
42M	6.11	6.11	5.87	6.05	5.81	6.11	

Table 6: Comparing validation perplexity of T5 models trained for 250K steps using GMP and AC/DC, respectively; we show perplexity as losses at these levels should be compared in log-scale.

C SCALING COEFFICIENTS

Table 7 lists the fitted coefficient values for the scaling results presented in the main paper; D is assumed to be the number of images for ViT and the number tokens for T5. The fitting errors are also shown, where we note again that they correspond to the Huber-loss with $\delta=0.01$ for ViT/JFT and the Huber-loss of $\log L$ with $\delta=0.001$ for T5/C4, following (Hoffmann et al., 2022). For n:m sparsity, we only refit the sparsity coefficients a_S , b_S and c_S , preserving the other values from the corresponding unstructured results. While the fitting procedure may not be guaranteed to be convex, we find the process to converge to virtually the same values from different random starting points.

Model	Sparse	a_S	b_S	c_S	b_N	a_D	b_D	c	Error
T5/C4	unstr.	2.94e+2 1.68e+1 8.64e+1	0.722	4.50e+1	0.245	6.90e+8	0.203	0.651	7.60e-6

Table 7: Fitted coefficients of the scaling laws presented in the main paper.

D DERIVING SPARSE COSTS

We now discuss how to derive the sparse cost factor $c_{\text{mul}}(S)$ given by Equation 4 in Section 3.3 for our particular pruning setup. For the first 25% of training, we use a dense model that is 1/(1-S) times larger, incurring cost 0.25/(1-S), while for the last 25% we are training a model with sparsity S of the same cost as the dense reference model, thus contributing a 0.25 term. For the middle 50%, we prune in the cubic $S-S\cdot(1-t)^3$ schedule (Zhu & Gupta, 2017), where $t\in[0,1]$. The cost spent over this period is given by 1 minus (we care about density rather than sparsity) the integral over the full range of t, which is $(1-0.75\cdot S)$, further multiplied by 0.5 to cover the duration.