Real-time Monitoring for the Next Core-Collapse Supernova in JUNO

Angel Abusleme^{6,5} Thomas Adam⁴⁴ Shakeel Ahmad⁶⁵ Rizwan Ahmed⁶⁵ Sebastiano Aiello⁵⁴ Muhammad Akram⁶⁵ Abid Aleem⁶⁵ Fengpeng An²⁰ Qi An²² Giuseppe Andronico⁵⁴ Nikolay Anfimov⁶⁶ Vito Antonelli⁵⁶ Tatiana Antoshkina⁶⁶ Burin Asavapibhop⁷⁰ João Pedro Athayde Marcondes de André⁴⁴ Didier Auguste⁴² Weidong Bai²⁰ Nikita Balashov⁶⁶ Wander Baldini⁵⁵ Andrea Barresi⁵⁷ Davide Basilico⁵⁶ Eric Baussan⁴⁴ Marco Bellato⁵⁹ Marco Beretta⁵⁶ Antonio Bergnoli⁵⁹ Daniel Bick⁴⁸ Lukas Bieger⁵³ Svetlana Biktemerova⁶⁶ Thilo Birkenfeld⁴⁷ Iwan Morton-Blake³⁰ David Blum⁵³ Simon Blyth¹⁰ Anastasia Bolshakova⁶⁶ Mathieu Bongrand⁴⁶ Clément Bordereau^{43,39} Dominique Breton⁴² Augusto Brigatti⁵⁶ Riccardo Brugnera⁶⁰ Riccardo Bruno⁵⁴ Antonio Budano⁶³ Jose Busto⁴⁵ Anatael Cabrera⁴² Barbara Caccianiga⁵⁶ Hao Cai³³ Xiao Cai¹⁰ Yanke Cai¹⁰ Zhiyan Cai¹⁰ Stéphane Callier⁴³ Antonio Cammi⁵⁸ Agustin Campeny^{6,5} Chuanya Cao¹⁰ Guofu Cao¹⁰ Jun Cao¹⁰ Rossella Caruso⁵⁴ Cédric Cerna⁴³ Vanessa Cerrone^{60,59} Chi Chan³⁷ Jinfan Chang¹⁰ Yun Chang³⁸ Auttakit Chatrabhuti⁷⁰ Chao Chen¹⁰ Guoming Chen²⁷ Pingping Chen¹⁸ Shaomin Chen¹³ Yixue Chen¹¹ Yu Chen²⁰ Zhangming Chen²⁹ Zhiyuan Chen¹⁰ Zikang Chen²⁰ Jie Cheng¹¹ Yaping Cheng⁷ Yu Chin Cheng³⁹ Alexander Chepurnov⁶⁸ Alexey Chetverikov⁶⁶ Davide Chiesa⁵⁷ Pietro Chimenti³ Yen-Ting Chin³⁹ Ziliang Chu¹⁰ Artem Chukanov⁶⁶ Gérard Claverie⁴³ Catia Clementi⁶¹ Barbara Clerbaux² Marta Colomer Molla² Selma Conforti Di Lorenzo⁴³ Alberto Coppi^{60,59} Daniele Corti⁵⁹ Simon Csakli⁵¹ Flavio Dal Corso⁵⁹ Olivia $\mathsf{Dalager}^{73}$ Jaydeep Datta^2 Christophe De La Taille 43 Zhi Deng^{13} Ziyan Deng¹⁰ Xiaoyu Ding²⁵ Xuefeng Ding¹⁰ Yayun Ding¹⁰ Bayu Dirgantara⁷² Carsten Dittrich⁵¹ Sergey Dmitrievsky⁶⁶ Tadeas Dohnal⁴⁰ Dmitry Dolzhikov⁶⁶ Georgy Donchenko⁶⁸ Jianmeng Dong¹³ Evgeny Doroshkevich⁶⁷ Wei Dou¹³ Marcos Dracos⁴⁴

Frédéric Druillole⁴³ Ran Du¹⁰ Shuxian Du³⁶ Katherine Dugas⁷³ Stefano Dusini⁵⁹ Hongyue Duyang²⁵ Jessica Eck⁵³ Timo Engvist⁴¹ Andrea Fabbri⁶³ Ulrike Fahrendholz⁵¹ Lei Fan¹⁰ Jian Fang¹⁰ Wenxing Fang¹⁰ Marco Fargetta⁵⁴ Dmitry Fedoseev⁶⁶ Zhengyong Fei¹⁰ Li-Cheng Feng³⁷ Qichun Feng²¹ Federico Ferraro⁵⁶ Amélie Fournier⁴³ Haonan Gan³¹ Feng Gao⁴⁷ Alberto Garfagnini⁶⁰ Arsenii Gavrikov^{60,59} Marco Giammarchi⁵⁶ Nunzio Giudice⁵⁴ Maxim Gonchar⁶⁶ Guanghua Gong¹³ Hui Gong¹³ Yuri Gornushkin⁶⁶ Alexandre Göttel^{49,47} Marco Grassi⁶⁰ Maxim Gromov⁶⁸ Vasily Gromov⁶⁶ Minghao Gu¹⁰ Xiaofei Gu³⁶ Yu Gu¹⁹ Mengyun Guan¹⁰ Yuduo Guan¹⁰ Nunzio Guardone⁵⁴ Cong Guo¹⁰ Wanlei Guo¹⁰ Xinheng Guo⁸ Caren Hagner⁴⁸ Ran Han⁷ Yang Han²⁰ Miao He¹⁰ Wei He¹⁰ Tobias Heinz⁵³ Patrick Hellmuth⁴³ Yuekun Heng¹⁰ Rafael Herrera^{6,5} YuenKeung Hor²⁰ Shaojing Hou¹⁰ Yee Hsiung³⁹ Bei-Zhen Hu³⁹ Hang Hu²⁰ Jianrun Hu¹⁰ Jun Hu¹⁰ Shouyang Hu⁹ Tao Hu¹⁰ Yuxiang Hu¹⁰ Zhuojun Hu²⁰ Guihong Huang²⁴ Hanxiong Huang⁹ Jinhao Huang¹⁰ Junting Huang²⁹ Kaixuan Huang²⁰ Wenhao Huang²⁵ Xin Huang^{10,14} Xingtao Huang²⁵ Yongbo Huang²⁷ Jiaqi Hui²⁹ Lei Huo²¹ Wenju Huo²² Cédric Huss⁴³ Safeer Hussain⁶⁵ Leonard Imbert⁴⁶ Ara ${\bf Ioannisian^1~Roberto~Isocrate^{59}~Arshak~Jafar^{50}~Beatrice~Jelmini^{60}}$ Ignacio Jeria⁶ Xiaolu Ji¹⁰ Huihui Jia³² Junji Jia³³ Siyu Jian⁹ $ilde{\mathsf{Cailian}}$ Jiang 26 Di Jiang 22 Wei Jiang 10 Xiaoshan Jiang 10 Xiaoping Jing¹⁰ Cécile Jollet⁴³ Philipp Kampmann^{52,49} Li Kang¹⁸ Rebin Karaparambil⁴⁶ Narine Kazarian¹ Ali Khan⁶⁵ Amina Khatun⁶⁹ Khanchai Khosonthongkee⁷² Denis Korablev⁶⁶ Konstantin Kouzakov⁶⁸ Alexey Krasnoperov⁶⁶ Sergey Kuleshov⁵ Nikolay Kutovskiy⁶⁶ Loïc Labit⁴³ Tobias Lachenmaier⁵³ Cecilia Landini⁵⁶ Sébastien Leblanc⁴³ Victor Lebrin⁴⁶ Frederic Lefevre⁴⁶ Ruiting Lei 18 Rupert Leitner 40 Jason Leung 37 Demin Li 36 Fei Li 10 Fule Li¹³ Gaosong Li¹⁰ Huiling Li^{*10} Jiajun Li²⁰ Mengzhao Li¹⁰ Min Li¹⁰ Nan Li¹⁶ Qingjiang Li¹⁶ Ruhui Li¹⁰ Rui Li²⁹ Shanfeng Li¹⁸ Tao Li²⁰ Teng Li²⁵ Weidong Li^{10,14} Weiguo Li¹⁰ Xiaomei Li⁹ Xiaonan Li¹⁰ Xinglong Li⁹ Yi Li¹⁸ Yichen Li¹⁰ Yufeng Li¹⁰ Zhaohan Li¹⁰ Zhibing Li²⁰ Ziyuan Li²⁰ Zonghai Li³³ Hao Liang⁹ Hao Liang²² Jiajun Liao²⁰ Ayut Limphirat⁷² Guey-Lin Lin³⁷ Shengxin Lin¹⁸ Tao Lin¹⁰ Jiajie Ling²⁰ Xin Ling²³ Ivano Lippi⁵⁹ Caimei Liu¹⁰ Fang Liu¹¹ Fengcheng Liu¹¹ Haidong Liu³⁶ Haotian

^{*}Now at SHANDONG INSTITUTE OF ADVANCED TECHNOLOGY, Shandong, China

Liu³³ Hongbang Liu²⁷ Hongjuan Liu²³ Hongtao Liu²⁰ Hui Liu¹⁹ Jianglai Liu 29,30 Jiaxi Liu 10 Jinchang Liu 10 Min Liu 23 Qian Liu 14 Qin Liu²² Runxuan Liu^{52,49,47} Shenghui Liu¹⁰ Shubin Liu²² Shulin Liu¹⁰ Xiaowei Liu²⁰ Xiwen Liu²⁷ Xuewei Liu¹³ Yankai Liu³⁴ Zhen Liu¹⁰ Alexey Lokhov^{68,67} Paolo Lombardi⁵⁶ Claudio Lombardo⁵⁴ Kai Loo⁵⁰ Čhuan Lu³¹ Haoqi Lu¹⁰ Jingbin Lu¹⁵ Junguang Lu¹⁰ Peizhi Lu²⁰ Shuxiang Lu³⁶ Xianguo Lu⁷⁴ Bayarto Lubsandorzhiev⁶⁷ Sultim Lubsandorzhiev⁶⁷ Livia Ludhova^{49,47} Arslan Lukanov⁶⁷ Daibin Luo¹⁰ Fengjiao Luo²³ Guang Luo²⁰ Jianyi Luo²⁰ Shu Luo³⁵ Wuming Luo¹⁰ Xiaojie Luo¹⁰ Vladimir Lyashuk⁶⁷ Bangzheng Ma²⁵ Bing Ma³⁶ Qiumei Ma¹⁰ Si Ma¹⁰ Xiaoyan Ma¹⁰ Xubo Ma¹¹ Jihane Maalmi⁴² Marco Magoni⁵⁶ Jingyu Mai 20 Yury Malyshkin 52,49 Roberto Carlos Mandujano 73 Fabio Mantovani⁵⁵ Xin Mao⁷ Yajun Mao¹² Stefano M. Mari⁶³ Filippo Marini⁶⁰ Agnese Martini⁶² Matthias Mayer⁵¹ Davit Mayilyan¹ Ints Mednieks⁶⁴ Yue Meng²⁹ Anita Meraviglia^{52,49,47} Anselmo Meregaglia⁴³ Emanuela Meroni⁵⁶ David Meyhöfer⁴⁸ Lino Miramonti⁵⁶ Nikhil Mohan^{52,49,47} Michele Montuschi⁵⁵ Axel Müller⁵³ Massimiliano Nastasi⁵⁷ Dmitry V. Naumov⁶⁶ Elena Naumova⁶⁶ Diana Navas-Nicolas⁴² Igor Nemchenok⁶⁶ Minh Thuan Nguyen Thi³⁷ Alexey Nikolaev⁶⁸ Feipeng Ning¹⁰ Zhe Ning¹⁰ Hiroshi Nunokawa⁴ Lothar Oberauer⁵¹ Juan Pedro Ochoa-Ricoux^{73,6,5} Alexander Olshevskiy⁶⁶ Domizia Orestano⁶³ Fausto Ortica⁶¹ Rainer Othegraven⁵⁰ Alessandro Paoloni⁶² Sergio Parmeggiano⁵⁶ Yatian Pei¹⁰ Luca Pelicci^{49,47} Anguo Peng²³ Haiping Peng²² Yu Peng¹⁰ Zhaoyuan Peng¹⁰ Frédéric Perrot⁴³ Pierre-Alexandre Petitjean² Fabrizio Petrucci⁶³ Oliver Pilarczyk⁵⁰ Luis Felipe Piñeres Rico⁴⁴ Artyom Popov⁶⁸ Pascal Poussot⁴⁴ Ezio Previtali⁵⁷ Fazhi Qi¹⁰ Ming Qi²⁶ Xiaohui Qi¹⁰ Sen $\mathsf{Qian}^{10}\ \mathsf{Xiaohui}\ \mathsf{Qian}^{10}\ \mathsf{Zhen}\ \mathsf{Qian}^{20}\ \mathsf{Hao}\ \mathsf{Qiao}^{12}\ \mathsf{Zhonghua}\ \mathsf{Qin}^{10}$ Shoukang Qiu²³ Manhao Qu³⁶ Zhenning Qu¹⁰ Gioacchino Ranucci⁵⁶ Reem Rasheed⁴³ Alessandra Re⁵⁶ Abdel Rebii⁴³ Mariia Redchuk⁵⁹ Bin Ren¹⁸ Jie Ren⁹ Barbara Ricci⁵⁵ Komkrit Rientong⁷⁰ Mariam Rifai^{49,47} Mathieu Roche⁴³ Narongkiat Rodphai¹⁰ Aldo Romani⁶¹ Bedřich Roskovec⁴⁰ Xichao Ruan⁹ Arseniy Rybnikov⁶⁶ Andrey Sadovsky⁶⁶ Paolo Saggese⁵⁶ Deshan Sandanayake⁴⁴ Anut Sangka⁷¹ Giuseppe Sava⁵⁴ Utane Sawangwit⁷¹ Michaela Schever^{49,47} Cédric Schwab⁴⁴ Konstantin Schweizer⁵¹ Alexandr Selvunin⁶⁶ Andrea Serafini⁶⁰ Mariangela

Settimo⁴⁶ Vladislav Sharov⁶⁶ Arina Shaydurova⁶⁶ Jingyan Shi¹⁰ Yanan Shi¹⁰ Vitaly Shutov⁶⁶ Andrey Sidorenkov⁶⁷ Fedor Šimkovic⁶⁹ Apeksha Singhal^{49,47} Chiara Sirignano⁶⁰ Jaruchit Siripak⁷² Monica Sisti⁵⁷ Mikhail Smirnov²⁰ Oleg Smirnov⁶⁶ Thiago Sogo-Bezerra⁴⁶ Sergey Sokolov⁶⁶ Julanan Songwadhana 72 Boonrucksar Soonthornthum 71 Albert Sotnikov⁶⁶ Ondřej Šrámek⁴⁰ Warintorn Sreethawong⁷² Achim Stahl⁴⁷ Luca Stanco⁵⁹ Konstantin Stankevich⁶⁸ Hans Steiger^{50,51} Jochen Steinmann⁴⁷ Tobias Sterr⁵³ Matthias Raphael Stock⁵¹ Virginia Strati⁵⁵ Alexander Studenikin⁶⁸ Aogi Su³⁶ Jun Su²⁰ Shifeng Sun¹¹ Xilei Sun¹⁰ Yongjie Sun²² Yongzhao Sun¹⁰ Zhengyang Sun³⁰ Narumon Suwonjandee⁷⁰ Michal Szelezniak⁴⁴ Akira Takenaka³⁰ Jian Tang²⁰ Qiang Tang²⁰ Quan Tang²³ Xiao Tang¹⁰ Vidhya Thara Hariharan⁴⁸ Eric Theisen⁵⁰ Alexander Tietzsch⁵³ Igor Tkachev⁶⁷ Tomas Tmej⁴⁰ Marco Danilo Claudio Torri⁵⁶ Francesco Tortorici⁵⁴ Konstantin Treskov⁶⁶ Andrea Triossi⁶⁰ Riccardo Triozzi^{60,59} Wladyslaw Trzaska⁴¹ Yu-Chen Tung³⁹ Cristina Tuve⁵⁴ Nikita Ushakov⁶⁷ Vadim Vedin⁶⁴ Carlo Venettacci⁶³ Giuseppe Verde⁵⁴ Maxim Vialkov⁶⁸ Benoit Viaud⁴⁶ Cornelius Moritz Vollbrecht^{52,49,47} Katharina von Sturm⁶⁰ Vit Vorobel⁴⁰ Dmitriy Voronin⁶⁷ Lucia Votano⁶² Pablo Walker^{6,5} Caishen Wang¹⁸ Chung-Hsiang Wang³⁸ En Wang³⁶ Guoli Wang^{21} Jian Wang^{22} Jun Wang^{20} Li $\mathsf{Wang}^{36,10}$ Lu Wang^{10} Meng Wang²³ Meng Wang²⁵ Ruiguang Wang¹⁰ Siguang Wang¹² Wei Wang²⁰ Wenshuai Wang¹⁰ Xi Wang¹⁶ Xiangyue Wang²⁰ Yangfu Wang¹⁰ Yaoguang Wang¹⁰ Yi Wang¹⁰ Yi Wang¹³ Yifang Wang¹⁰ Yuanqing Wang¹³ Yuyi Wang¹³ Zhe Wang¹³ Zheng Wang¹⁰ Zhimin Wang¹⁰ Apimook Watcharangkool⁷¹ Wei Wei¹⁰ Wei Wei²⁵ Wenlu Wei¹⁰ Yadong Wei¹⁸ Yuehuan Wei²⁰ Kaile Wen¹⁰ Liangjian Wen¹⁰ Jun Weng¹³ Christopher Wiebusch⁴⁷ Rosmarie Wirth⁴⁸ Bjoern Wonsak⁴⁸ Diru Wu¹⁰ Qun Wu²⁵ Yiyang Wu¹³ Zhi Wu¹⁰ Michael Wurm⁵⁰ Jacques Wurtz⁴⁴ Christian Wysotzki⁴⁷ Yufei Xi³¹ Dongmei Xia¹⁷ Fei Xiao¹⁰ Xiang Xiao²⁰ Xiaochuan Xie²⁷ Yuguang Xie¹⁰ Zhangquan Xie¹⁰ Zhao Xin¹⁰ Zhizhong Xing¹⁰ Benda Xu¹³ Cheng Xu²³ Donglian Xu^{30,29} Fanrong Xu¹⁹ Hangkun Xu¹⁰ Jilei Xu¹⁰ Jing Xu⁸ Meihang Xu¹⁰ Xunjie Xu¹⁰ Yin Xu³² Yu Xu²⁰ Baojun Yan¹⁰ Qiyu Yan^{14,74} Taylor Yan⁷² Xiongbo Yan¹⁰ Yupeng Yan⁷² Changgen Yang¹⁰ Chengfeng Yang²⁷ Jie Yang³⁶ Lei Yang¹⁸ Xiaovu Yang¹⁰ Yifan Yang¹⁰ Yifan

Yang² Haifeng Yao¹⁰ Jiaxuan Ye¹⁰ Mei Ye¹⁰ Ziping Ye³⁰ Frédéric Yermia⁴⁶ Zhengyun You²⁰ Boxiang Yu¹⁰ Chiye Yu¹⁸ Chunxu Yu³² Guojun Yu²⁶ Hongzhao Yu²⁰ Miao Yu³³ Xianghui Yu³² Zeyuan Yu¹⁰ Zezhong Yu¹⁰ Cenxi Yuan²⁰ Chengzhuo Yuan¹⁰ Ying Yuan¹² Zhenxiong Yuan¹³ Baobiao Yue²⁰ Noman Zafar⁶⁵ Vitalii Zavadskyi⁶⁶ Fanrui Zeng²⁵ Shan Zeng¹⁰ Tingxuan Zeng¹⁰ Yuda Zeng²⁰ Liang Zhan¹⁰ Aiqiang Zhang¹³ Bin Zhang³⁶ Binting Zhang¹⁰ Feiyang Zhang²⁹ Haosen Zhang¹⁰ Honghao Zhang²⁰ Jialiang Zhang²⁶ Jiawen Zhang¹⁰ Jie Zhang¹⁰ Jingbo Zhang²¹ Jinnan Zhang¹⁰ Lei ZHANG³⁸ Mohan Zhang¹⁰ Peng Zhang¹⁰ Ping Zhang²⁹ Qingmin Zhang³⁴ Shiqi Zhang²⁰ Shu Zhang²⁰ Shuihan Zhang¹⁰ Siyuan Zhang²⁷ Tao Zhang²⁹ Xiaomei Zhang¹⁰ Xin Zhang¹⁰ Xuantong Zhang¹⁰ Yinhong Zhang¹⁰ Yiyu Zhang¹⁰ Yongpeng Zhang¹⁰ Yu Zhang¹⁰ Yuanyuan Zhang³⁰ Yumei Zhang²⁰ Zhenyu Zhang³³ Zhijian Zhang¹⁸ Jie Zhao¹⁰ Rong Zhao²⁰ Runze Zhao¹⁰ Shujun Zhao³⁶ Dongqin Zheng¹⁹ Hua Zheng¹⁸ Yangheng Zheng¹⁴ Weirong Zhong¹⁹ Jing Zhou⁹ Li Zhou¹⁰ Nan Zhou²² Shun Zhou¹⁰ Tong Zhou¹⁰ Xiang Zhou³³ Jingsen Zhu²⁸ Kangfu Zhu³⁴ Kejun Zhu¹⁰ Zhihang Zhu¹⁰ Bo Zhuang¹⁰ Honglin Zhuang¹⁰ Liang Zong¹³ Jiaheng Zou¹⁰ Jan Ziifle⁵³

¹Yerevan Physics Institute, Yerevan, Armenia

²Université Libre de Bruxelles, Brussels, Belgium

³Universidade Estadual de Londrina, Londrina, Brazil

⁴Pontificia Universidade Catolica do Rio de Janeiro, Rio de Janeiro, Brazil

⁵Millennium Institute for SubAtomic Physics at the High-energy Frontier (SAPHIR), ANID, Chile

⁶Pontificia Universidad Católica de Chile, Santiago, Chile

⁷Beijing Institute of Spacecraft Environment Engineering, Beijing, China

⁸Beijing Normal University, Beijing, China

⁹China Institute of Atomic Energy, Beijing, China

¹⁰Institute of High Energy Physics, Beijing, China

¹¹North China Electric Power University, Beijing, China

¹²School of Physics, Peking University, Beijing, China

¹³Tsinghua University, Beijing, China

¹⁴University of Chinese Academy of Sciences, Beijing, China

¹⁵Jilin University, Changchun, China

¹⁶College of Electronic Science and Engineering, National University of Defense Technology, Changsha, China

¹⁷Chongging University, Chongging, China

¹⁸Dongguan University of Technology, Dongguan, China

- ¹⁹Jinan University, Guangzhou, China
- ²⁰Sun Yat-Sen University, Guangzhou, China
- ²¹Harbin Institute of Technology, Harbin, China
- ²²University of Science and Technology of China, Hefei, China
- $^{23} \rm{The}$ Radiochemistry and Nuclear Chemistry Group in University of South China, Hengyang, China
- ²⁴Wuyi University, Jiangmen, China
- ²⁵Shandong University, Jinan, China, and Key Laboratory of Particle Physics and Particle Irradiation of Ministry of Education, Shandong University, Qingdao, China
- ²⁶Nanjing University, Nanjing, China
- ²⁷Guangxi University, Nanning, China
- ²⁸East China University of Science and Technology, Shanghai, China
- ²⁹School of Physics and Astronomy, Shanghai Jiao Tong University, Shanghai, China
- 30 Tsung-Dao Lee Institute, Shanghai Jiao Tong University, Shanghai, China
- ³¹Institute of Hydrogeology and Environmental Geology, Chinese Academy of Geological Sciences, Shijiazhuang, China
- ³²Nankai University, Tianjin, China
- ³³Wuhan University, Wuhan, China
- ³⁴Xi'an Jiaotong University, Xi'an, China
- ³⁵Xiamen University, Xiamen, China
- ³⁶School of Physics and Microelectronics, Zhengzhou University, Zhengzhou, China
- ³⁷Institute of Physics, National Yang Ming Chiao Tung University, Hsinchu
- ³⁸National United University, Miao-Li
- ³⁹Department of Physics, National Taiwan University, Taipei
- ⁴⁰Charles University, Faculty of Mathematics and Physics, Prague, Czech Republic
- ⁴¹University of Jyvaskyla, Department of Physics, Jyvaskyla, Finland
- ⁴²IJCLab, Université Paris-Saclay, CNRS/IN2P3, 91405 Orsay, France
- ⁴³Univ. Bordeaux, CNRS, LP2I, UMR 5797, F-33170 Gradignan, F-33170 Gradignan, France
- ⁴⁴IPHC, Université de Strasbourg, CNRS/IN2P3, F-67037 Strasbourg, France
- ⁴⁵Aix Marseille Univ, CNRS/IN2P3, CPPM, Marseille, France
- ⁴⁶SUBATECH, Université de Nantes, IMT Atlantique, CNRS-IN2P3, Nantes, France
- ⁴⁷III. Physikalisches Institut B, RWTH Aachen University, Aachen, Germany
- ⁴⁸Institute of Experimental Physics, University of Hamburg, Hamburg, Germany
- ⁴⁹Forschungszentrum Jülich GmbH, Nuclear Physics Institute IKP-2, Jülich, Germany
- ⁵⁰Institute of Physics and EC PRISMA⁺, Johannes Gutenberg Universität Mainz, Mainz, Germany
- ⁵¹Technische Universität München, München, Germany
- $^{52} \mathrm{Helmholtzzentrum}$ für Schwerionenforschung, Planckstrasse 1, D-64291 Darmstadt, Germany
- ⁵³Eberhard Karls Universität Tübingen, Physikalisches Institut, Tübingen, Germany
- ⁵⁴INFN Catania and Dipartimento di Fisica e Astronomia dell Università di Catania, Catania, Italy
- ⁵⁵Department of Physics and Earth Science, University of Ferrara and INFN Sezione di Ferrara, Ferrara, Italy

- ⁵⁶INFN Sezione di Milano and Dipartimento di Fisica dell Università di Milano, Milano, Italy
- ⁵⁷INFN Milano Bicocca and University of Milano Bicocca, Milano, Italy
- ⁵⁸INFN Milano Bicocca and Politecnico of Milano, Milano, Italy
- ⁵⁹INFN Sezione di Padova, Padova, Italy
- ⁶⁰Dipartimento di Fisica e Astronomia dell'Università di Padova and INFN Sezione di Padova, Padova, Italy
- ⁶¹INFN Sezione di Perugia and Dipartimento di Chimica, Biologia e Biotecnologie dell'Università di Perugia, Perugia, Italy
- ⁶²Laboratori Nazionali di Frascati dell'INFN, Roma, Italy
- ⁶³University of Roma Tre and INFN Sezione Roma Tre, Roma, Italy
- ⁶⁴Institute of Electronics and Computer Science, Riga, Latvia
- ⁶⁵Pakistan Institute of Nuclear Science and Technology, Islamabad, Pakistan
- ⁶⁶ Joint Institute for Nuclear Research, Dubna, Russia
- ⁶⁷Institute for Nuclear Research of the Russian Academy of Sciences, Moscow, Russia
- ⁶⁸Lomonosov Moscow State University, Moscow, Russia
- ⁶⁹Comenius University Bratislava, Faculty of Mathematics, Physics and Informatics, Bratislava, Slovakia
- ⁷⁰Department of Physics, Faculty of Science, Chulalongkorn University, Bangkok, Thailand
- ⁷¹National Astronomical Research Institute of Thailand, Chiang Mai, Thailand
- ⁷²Suranaree University of Technology, Nakhon Ratchasima, Thailand
- ⁷³Department of Physics and Astronomy, University of California, Irvine, California, USA
- ⁷⁴University of Warwick, Coventry CV4 7AL, UK

E-mail: Juno pub comm@juno.ihep.ac.cn

Abstract.

The core-collapse supernova (CCSN) is considered one of the most energetic astrophysical events in the universe. The early and prompt detection of neutrinos before (pre-SN) and during the supernova (SN) burst presents a unique opportunity for multi-messenger observations of CCSN events. In this study, we describe the monitoring concept and present the sensitivity of the system to pre-SN and SN neutrinos at the Jiangmen Underground Neutrino Observatory (JUNO), a 20 kton liquid scintillator detector currently under construction in South China. The real-time monitoring system is designed to ensure both prompt alert speed and comprehensive coverage of progenitor stars. It incorporates prompt monitors on the electronic board as well as online monitors at the data acquisition stage. Assuming a false alert rate of 1 per year, this monitoring system exhibits sensitivity to pre-SN neutrinos up to a distance of approximately 1.6 (0.9) kiloparsecs and SN neutrinos up to about 370 (360) kiloparsecs for a progenitor mass of 30 solar masses, considering both normal and inverted mass ordering scenarios. The pointing ability of the CCSN is evaluated by analyzing the accumulated event anisotropy of inverse beta decay interactions from pre-SN or SN neutrinos. This, along with the early alert, can play a crucial role in facilitating follow-up multi-messenger observations of the next galactic or nearby extragalactic CCSN.

Co	ontents							
1 Introduction								
2	Pre-Supernova and Supernova Neutrino Emission	3						
3 JUNO Detector and Neutrino Signals								
4	Concept of the CCSN Monitoring System 4.1 Large PMT readout electronics 4.2 Prompt Monitor on Trigger Boards 4.3 Online Monitor at the DAQ Stage	6 7 8 9						
5	Sensitivity of the CCSN Early Alerts 5.1 Sensitivity of the Prompt Monitor 5.2 Sensitivity of the Online Monitor 5.2.1 Pre-SN neutrinos 5.2.2 SN neutrinos	12 13 16 16						
6	CCSN pointing 6.1 Pre-SN Pointing 6.2 SN Pointing	17 18 19						
7	Conclusion							

1 Introduction

The core-collapse supernova (CCSN) is considered one of the most energetic astrophysical events, accompanying the death of a massive star. A burst of neutrinos of tens of MeV energies plays important roles during its explosion and carries away most of the released gravitational binding energy of around 10^{53} erg. This overall picture is essentially supported by the detection of sparse neutrinos from SN 1987A in the Large Magellanic Cloud [1–3]. For the next Galactic or nearby extra-galactic CCSN, more detailed time and energy spectra information of neutrinos from the CCSN are highly desired to describe and model the complex physical processes of the explosion. Such more detailed picture will be achieved by different types of modern neutrino detectors with lower energy threshold, larger target masses and complementary designs. Moreover, the first detection of neutrinos emitted prior to the core collapse (pre-SN) is also possible for nearby progenitor stars in current neutrino detectors like KamLAND [4] and Super-Kamiokande [5] as well as the future ones like Jiangmen Underground Neutrino Observatory (JUNO) [6, 7], which would provide valuable information on the final stage of the stellar evolution and related physics probes [8, 9].

The JUNO experiment, currently being constructed in South China, is designed with a 20 kton liquid scintillator (LS) detector primarily for determining the neutrino mass ordering using reactor neutrinos [6, 7]. It is also capable of detecting both pre-supernova (pre-SN) and supernova (SN) neutrinos through the inverse beta decay (IBD) interaction, which is a dominant detection channel. Additionally, JUNO is also capable of detecting a SN burst using other channels, such as the elastic scattering processes on the electrons and free protons, as well as the charged-current and neutral current interactions on the carbon nuclei [7]. The detection of pre-SN and SN neutrinos provides significant opportunities to study the physics of CCSN explosions and related neutrino properties. However, to fully understand the complete picture of a CCSN event, it is essential to observe not only neutrinos but also other messengers, such as gravitational waves and electromagnetic radiation. Gravitational waves are generated during the violent and asymmetric collapse of the stellar core [10]. Alongside neutrinos, they are currently the only direct real-time probes of the inner dynamics of the core collapse. On the other hand, the early electromagnetic radiation is emitted after the shock waves reach the outer envelope of the progenitor star, typically minutes to days after the neutrinos from the neutrinosphere [11, 12]. This radiation provides crucial information about the external explosion and progenitor properties. Moreover, the arrival of pre-SN neutrinos could occur several days before the CCSN explosion. Given that they precede the electromagnetic radiation by hours to days, the rapid detection and announcement of SN and even pre-SN neutrinos are essential for early warning for the CCSN events. All these considerations motivate a real-time monitoring system in JUNO to provide early alerts for follow-up multi-messenger observations of the next CCSN. In addition to independent experimental efforts searching for the next CCSN, a multi-experiment collaboration, SNEWS [13, 14], was created to further enhance these capabilities.

In this work, we present the concept of the CCSN monitoring system at JUNO detecting both the pre-SN neutrinos and SN neutrinos. The system is designed with both prompt monitors on the electronic boards and online monitors at the data acquisition (DAQ) stage. These prompt monitors aim to provide much quicker alerts than the conventional online process to catch any potential multi-messenger observations. Since a Galactic or near Extragalactic CCSN is extremely rare, a specific trigger-less data processing scheme is also developed to limit the loss of CCSN-related information. We evaluate the sensitivity of the monitoring

system to the CCSN, and its pointing ability using the anisotropy of the online IBD events. Such precise directional information would be important to help the optical telescopes to catch early electromagnetic radiation. Also, the precise onset time of signal can be useful for triangulating the source when combining information from several experiments.

The remainder of this work is organized as follows. We introduce in Sec. 2 the numerical models of the Pre-SN neutrinos and SN neutrinos from progenitor stars. The JUNO detector and detection of the pre-SN and SN neutrinos are presented in Sec. 3. The concept of the real-time monitoring of the CCSN is depicted in Sec. 4. And then the sensitivity and pointing ability of the monitoring system to the CCSN are evaluated in Sec. 5 and Sec. 6, respectively with the simulated event samples for both pre-SN and SN neutrinos. Finally, we conclude in Sec. 7.

2 Pre-Supernova and Supernova Neutrino Emission

The neutrino emission from massive stars heavier than 8 to 10 solar masses (M_{\odot}) commences from the fusion of hydrogen and becomes the dominant source of stellar cooling over the photon radiation following the ignition of carbon [15]. Starting from the phase of carbon burning, neutrinos are dominantly produced in pairs through the thermal processes, i.e., the plasmon decay $\gamma^* \to \nu + \overline{\nu}$, the photo-neutrino process $\gamma + e^- \to e^- + \nu + \overline{\nu}$, the pair annihilation process $e^+ + e^- \to \nu + \overline{\nu}$ and the bremsstrahlung process $e^- + Ze \to e^- + Ze + \nu + \overline{\nu}$, where Ze denotes the heavy nuclei with an atomic number of Z. There are also significant contributions from nuclear weak interactions after the silicon burning [16, 17], including the e^\pm capture and β^\pm decays of the heavy nuclei. Prior to the core collapse, these neutrinos ν_e , $\overline{\nu}_e$, ν_x and $\overline{\nu}_x$ (ν_x collectively stands for ν_μ , ν_τ and $\overline{\nu}_x$ for their antiparticles) with energies of O(1) MeV are usually called the pre-SN neutrinos.

At the end of the stellar evolution of massive stars, an iron core is formed and grows by the silicon shell burning. This core collapses inward under gravity once the Chandrasekhar mass limit is reached, which results in the subsequent CCSN [18]. A neutrino burst (called SN neutrinos) of ~ 10 s with average energy of tens of MeV and higher luminosity than pre-SN neutrinos are expected to be produced in three main phases [19–21], namely, the shock breakout burst phase, the post-bounce accretion phase and the proto-neutron star cooling phase. The SN neutrinos are neither obscured by the interstellar dust as the electromagnetic radiations, nor totally absent for failed explosions resulting in a black hole, highlighting the importance of neutrino detection for the observation of the CCSN.

In this work, we employ different numerical models for the fluxes of pre-SN neutrinos and SN neutrinos to study the influence of different models. The pre-SN models are from Patton et al. [17] for the 15 M_{\odot} and 30 M_{\odot} progenitor stars, where both thermal processes and nuclear weak interactions are taken into account in the pre-SN simulation. The SN neutrino models are provided by the Nakazato group [21] and the Garching group [22]. The Nakazato models are simulated for progenitor masses of 13 M_{\odot} and 30 M_{\odot} with metallicities and shock revival times of (0.004, 100ms) and (0.002, 300ms) respectively. The Garching models are simulated up to the cooling phase with the equation of state LS220, including the convection via a mixing-length scheme and the effect of nucleon potentials on the neutrino opacity for the progenitor masses of 11.2 M_{\odot} and 27 M_{\odot} . Note that the time duration of Nakazato models lasts for about 20 s while that of Garching models cuts off at about 3 to 4 s. All the pre-SN and SN models provide the time-dependent luminosity and energy spectra for different flavor neutrinos. The neutrino fluxes at the detector can be obtained with the scale

factor of $1/D^2$ with D being the distance to the progenitor star of CCSN. It should be noted that the definitions for the zero point of time are different in the pre-SN and SN models, where it refers to the core collapse time for pre-SN models while it is defined as the shock bounce time for SN models.

The pre-SN neutrinos and SN burst neutrinos undergo a flavor conversion when propagating from the core to the terrestrial detectors. In the pre-SN phase, collective oscillations [23, 24] can be neglected due to the low number density of neutrinos in the medium, but that is not the case for SN neutrinos, due to the large quantity of neutrinos produced during the explosion. From the neutrino-sphere to around one thousand kilometers, the neutrinoneutrino refraction may lead to the energy spectral split of SN neutrinos [23]. However, it is still unclear whether the collective neutrino oscillations do happen in a real supernova environment [24]. For simplicity, we temporarily neglect the collective neutrino oscillations, but one should keep in mind that they may have important effects on the detection of SN neutrinos. Even farther out from the neutrino-sphere, the Mikheyev-Smirnov-Wolfenstein (MSW) matter effects [25, 26] will play an important role and leave an imprint on the neutrino spectra [27]. According to the current neutrino oscillation data [28], the resonant flavor conversions for both pre-SN and SN neutrinos are highly adiabatic and depend on the neutrino mass ordering. Therefore the neutrinos fluxes F_{ν} at the Earth can be expressed in terms of the initial ones F_{ν}^{0} at production in the following forms [27]:

$$F_{\nu_e} = pF_{\nu_e}^0 + (1-p)F_{\nu_x}^0 , \qquad (2.1)$$

$$F_{\overline{\nu}_e} = \bar{p}F_{\overline{\nu}_e}^0 + (1 - \bar{p})F_{\overline{\nu}_x}^0 , \qquad (2.2)$$

$$F_{\nu_x} = 0.5(1-p)F_{\nu_e}^0 + 0.5(1+p)F_{\nu_x}^0 , \qquad (2.3)$$

$$F_{\overline{\nu}_x} = 0.5(1-\bar{p})F_{\overline{\nu}_e}^0 + 0.5(1+\bar{p})F_{\overline{\nu}_x}^0 , \qquad (2.4)$$

$$F_{\overline{\nu}_x} = 0.5(1 - \bar{p})F_{\overline{\nu}_e}^0 + 0.5(1 + \bar{p})F_{\overline{\nu}_x}^0 , \qquad (2.4)$$

where $p=\sin^2\theta_{13}\approx 0.022$ and $\overline{p}=\cos^2\theta_{13}\cos^2\theta_{12}\approx 0.687$ for the normal neutrino mass ordering (NO), and $p=\sin^2\theta_{12}\cos^2\theta_{13}\approx 0.291$ and $\overline{p}=\sin^2\theta_{13}\approx 0.022$ for the inverted neutrino mass ordering (IO). The upper panels of Fig. 1 show the examples of neutrinos fluxes for pre-SN at 0.2 kpc and SN at 10 kpc respectively. Finally, Earth matter effects are not included for either the pre-SN neutrinos or SN neutrinos.

3 JUNO Detector and Neutrino Signals

JUNO is a multi-purpose neutrino experiment under construction at Jiangmen in Guangdong Province, China. The complete detector of JUNO consists of the central detector (CD), the water pool (WP) and the top tracker (TT) [29], all are placed about 700 m underground for shielding from cosmic rays.

The CD is composed of 20 kt LS contained in a spherical acrylic vessel with a 35.4 m inner diameter. The LS is composed of linear alkylbenzene as the solvent, 2,5-diphenyloxazole (PPO) as the fluor and p-bis-(o-methylstyryl)-benzene (bis-MSB) as the wavelength shifter [30]. It is the main target for the pre-SN and SN neutrinos at JUNO. To detect the light induced by the final-state particles of neutrino interactions, 17,612 20-inch PMTs (LPMTs) and 25,600 3-inch PMTs are installed on the outer stainless steel latticed shell of CD with 40.1 m diameter. JUNO can reach an excellent energy resolution of about 3\%01 MeV [31] and its vertex resolution can be 10 cm at 1 MeV [32]. The veto system with the WP and TT is designed to tag the muons with high efficiency and suppress the cosmogenic backgrounds, where the WP contains 35 kton ultrapure water and serves also as a passive shielding for the radioactivity

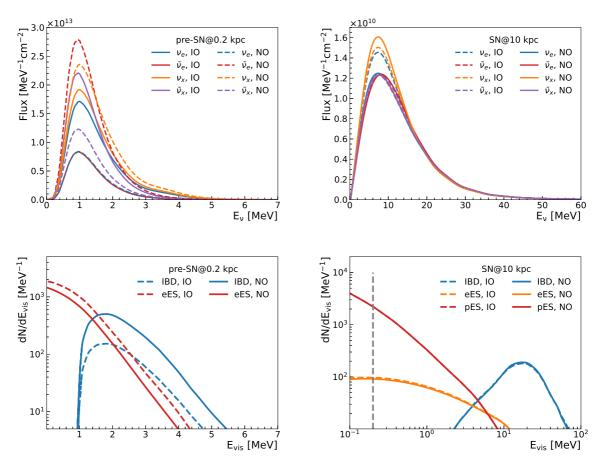


Figure 1. The neutrino fluxes (upper panels) and the expected visible energy spectra (bottom panels) for pre-SN neutrinos of 30 M_{\odot} Patton model at 0.2 kpc integrated over the last 5 days before the core collapse (left panels) and for SN neutrinos of 30 M_{\odot} Nakazato model at 10 kpc (right panels), estimated with 20 kton LS for both the NO and IO cases. The IBD prompt energy from the annihilated positron is related to the neutrino energy as $E_{\rm vis} \approx E_{\nu} - 0.8$ MeV. For the eES channel, $E_{\rm vis}$ is estimated with the kinetic energy of the recoiled electron. For the pES channel, $E_{\rm vis}$ refers to the light emitted from the quenched recoiled proton. The corresponding detector response between $E_{\rm vis}$ and E_{ν} can be found in [39]

from surrounding rocks. Its muon detection efficiency is greater than 99% with about 2,400 20-inch PMTs installed on the outer surface of the stainless steel Shell Structure of the CD. The TT reuses the plastic scintillating strips from the OPERA experiment [33] and is placed on top of the WP detector to track muons.

JUNO can achieve a low energy threshold for the purpose of the pre-SN and SN neutrino detection. Currently the default global trigger strategy of CD applies a typical multiplicity trigger algorithm. It can efficiently suppress the backgrounds mostly from the dark noise and intrinsic radioactivity of 14 C and can reach an energy threshold of O(0.1) MeV [34].

The energies of SN neutrinos are several tens of MeV, so in JUNO, all flavors of SN neutrinos can be registered via multiple channels. The dominant channel, which exists exclusively for $\bar{\nu}_e$, is the IBD process $\bar{\nu}_e + p \rightarrow e^+ + n$, with a coincidence signature of the prompt signal from the positron's kinetic energy deposition and annihilation and the delayed signal from 2.2 MeV γ from the neutron capture on hydrogen. The subdominant channels are

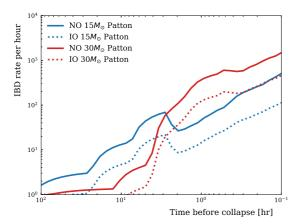
neutrino-proton elastic scattering (pES), $\nu + p \rightarrow \nu + p$, and neutrino-electron elastic scattering (eES), $\nu + e^- \rightarrow \nu + e^-$, with single visible signals from energy deposition of the proton or electron. In addition, the charged-current (CC) and neutral-current (NC) interactions of neutrinos on 12 C nuclei are also accessible for SN neutrinos of the higher energy range. The energies of pre-SN neutrinos are in the order of O(1) MeV. So the interactions of neutrinos on the carbon nuclei are not accessible for pre-SN neutrinos. Meanwhile, the visible energy of pES events are below threshold due to the severe proton quenching effect. Thus only the IBD and eES interactions are available for pre-SN neutrinos.

The neutrino fluxes of different pre-SN and SN models with the MSW effect considered are convoluted with the energy-dependent interaction cross sections for the IBD [35], pES [36], eES [37] and the neutrino interactions on the carbon nuclei [38]. The final-state particles of the pre-SN and SN interactions are generated in the time sequence and propagated to the JUNO detector simulation. In Fig. 1 we illustrate the expected visible energy spectra in the JUNO LS detector for the IBD and eES interaction channels of the pre-SN neutrinos using the $30M_{\odot}$ Patton model integrated over the last 5 days before core collapse at 0.2 kpc (left panel), and for the dominant IBD, eES and pES interaction channels of the SN neutrinos using the $30M_{\odot}$ Nakazato model at 10 kpc (right panel) for both NO and IO cases. With a 0.2 MeV energy threshold assumed, the time evolution of the expected IBD events for pre-SN neutrinos (left panel) and SN neutrinos (right panel) are illustrated in Fig. 2. The event rate increases gradually within several days before collapse and undergoes a sudden increase within a few seconds as core collapse. This characteristic can be used to distinguish whether a CCSN happens.

The IBD is a golden channel for both pre-SN neutrinos and SN burst neutrinos, thanks to a large number of free protons in the LS medium and largest cross section at MeV energies. The IBD events can be tagged with a high efficiency because of the coincident prompt and delayed signals. For the pre-SN neutrinos, the number of IBD events depends crucially on the neutrino mass ordering, which is suppressed in the IO case by a factor of three or four compared with that in the NO case. The pES and eES elastic scattering channels are sensitive to all flavor neutrinos with smaller cross sections than that of the IBD channel. For the SN neutrinos, they dominate in the lower energy range below the IBD threshold, which implies that the energy threshold of the LS detector plays an important role for the extraction of pESand eES events. Although the event separation of pES and eES events are more difficult than the IBD channel because they are single signals, it still can be realized by using the pulse shape discrimination method [40]. For the pre-SN neutrinos, most of the eES events appear in the energy range below 2 MeV, which are highly contaminated with the backgrounds from radioactivity and cosmogenic isotopes. In contrast to IBD events, the numbers of eES events are much higher in the IO case than that in the NO case, which provides an opportunity to probe the mass ordering with pre-SN neutrinos [9]. In this paper, IBD events are mainly considered in the monitoring systems, while other channels will be considered in the future.

4 Concept of the CCSN Monitoring System

The real-time monitoring system of the CCSN in JUNO aims to provide early alerts and record the CCSN-related data as much as possible for the next Galactic or near extragalactic CCSN. It features a redundant design consisting of the prompt monitor embedded in both the global trigger and Multi-messenger trigger electronic boards, and the online monitor at the DAQ stage. The prompt monitor aims to reduce the timing latency of issuing an alert for



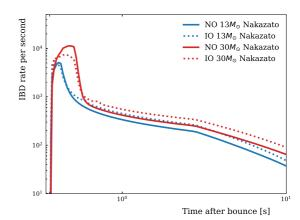


Figure 2. The IBD time evolution of pre-SN neutrinos with Patton models for a progenitor at 0.2 kpc before collapse (left) and SN neutrinos with Nakazato models for a CCSN at 10 kpc (right). Here, 0.2 MeV energy threshold is assumed. The same definition of IBD events is applied as in Fig. 1.

a CCSN event, while the online monitor operates with the finely reconstructed information at the DAQ stage and can extract the fundamental CCSN characteristics in a rapid and effective way.

The pre-SN neutrinos and SN neutrinos will produce an increase of the event rate compared to the rate of the continuous stable sources, e.g., reactor neutrinos, solar neutrinos, radioactivity and cosmic muons. By monitoring the rate of events with characteristics similar to those expected from a CCSN, this real-time monitoring system will release an alert once a change of the steady event rate is identified. More details will be discussed in Sec. 5. Then an early alert will be sent to the internal collaboration and astronomical communities for follow-up multi-messenger observations of the CCSN. In the remaining parts of this section, more detailed description of the system will be introduced, including the PMTs readout and trigger electronics, the prompt monitor and online monitor systems.

4.1 Large PMT readout electronics

As discused in [6] the analog signal coming from the JUNO 20-inch PMTs is fed to a readout electronics board, the so-called Global Control Unit (GCU) which amplifies the PMT analog signal and converts it to a digital waveform with a 14 bit ADC and a sampling rate of 1 GS/s. Each GCU handles three 20-inch PMTs, in parallel, and it is installed on the CD support structure, very close to the PMTs, inside a water-tight box. The digitized PMT waveform is further processed in a local FPGA and trigger primitives are generated. All local trigger information are send to the electronics rooms where they are validated by the Central Trgger Unit (CUT) and, in parallel elaborated by the Multi-messenger trigger boards. The CTU validates the trigger signal (based on simple multiplicity requirements or more complicated event topology) and issue the trigger validation for the waveform to be read-out. In parallel to the single PMT waveform read-out stream, the waveform integrated charge is computed on each GCU FPGAs and sent with the event timestamp, in asynchronous mode, to the DAQ for each PMT signal. The latter stream allows a higher data rate due to the reduced size of the transmitted information. Finally, in order to handle exceptional high rate events, like

those coming from a nearby Galactic CCSN, a dedicated 2 GBytes DDR memory has been placed on each GCU readout board to provide a local storage of the events in case of a nearby Galactic CCSN. According to evaluation and readout tests, the readout system will be able to handle and record all the events for a CCSN explosion at 0.5 kpc or further.

4.2 Prompt Monitor on Trigger Boards

The prompt monitoring system runs on FPGAs of the electronic boards in the global trigger system, which is aimed to reduce the time latency of issuing an alert for the followup multi-messenger observations of the next CCSN. It can continuously monitor core-collapse supernovae by detecting an increase in event rate of supernova neutrinos.

The information of fired LPMTs collected from GCUs is processed on the global-trigger board with a 16 ns clock cycle. An *event* is identified based on the PMT multiplicity condition or a more refined topological distribution of the fired LPMTs [34]. The acquisition is anticipated to have an energy threshold of O(0.1) MeV, where the backgrounds from the radioactivity of ¹⁴C and coincidence of LPMT dark noises are mostly filtered. In normal operation, the global-triggered event rate is approximately 1 kHz in CD.

Once there is a global-triggered event in CD, the total number of LPMT hits of this event $N_{\rm hit}$ is counted within a time window of $T_{\rm hit}$ (e.g., 1 $\mu \rm s$) opened right after the globaltriggered timestamp. Obviously, $N_{\rm hit}$ is generally proportional to the visible energy of the particle deposited in LS, which can be used to discriminate SN neutrinos with energies of O(10) MeV from other kinds of neutrino sources and the radioactivity signals. Furthermore, in order to suppress background induced by cosmic muons, the trigger information of WP is introduced to the global-trigger board in real time. The WP trigger is activated by a multiplicity algorithm with a threshold value larger than the number of fired LPMTs caused by SN neutrinos in WP. The global-triggered CD events are vetoed for a time period of 1.5 ms after the WP trigger timestamp. With SN neutrinos as the diagnostic tool of the CCSN, monitoring candidates are selected outside the veto period with $N_{\text{low}} < N_{\text{hit}} < N_{\text{high}}$, where the current N_{high} and N_{low} are chosen to map onto the total numbers of hits corresponding to the visible energies of around 10 MeV and 40 MeV respectively. In such a scenario, events in proximity of the calibration source are excluded from the prompt monitor during regular calibration [31]. When a critical increase in the event rate is detected in the time series of SN neutrino candidates, it will trigger a prompt alert of the candidate CCSN event and inform the DAQ server and calibration system, stopping the movement of calibration sources and recording the position and status of them for future data analysis. Immediately the onsite computer, the DAQ manager and calibration system will be informed, and then the DAQ servers will store the corresponding data that will be described in Sec. 4.3.

The relationship between $N_{\rm hit}$ and visible energy $E_{\rm vis}$ in LS is evaluated with the simulated positron samples, as is shown in the left plot of Fig. 3. The two dashed lines correspond to $N_{\rm low}$ and $N_{\rm high}$, which are used to select SN neutrino candidates. Tab. 1 summarizes the expected numbers of the signal candidates induced by SN neutrinos using different numerical models, which dominantly come from the prompt signals of IBD interactions (about 80%) and partly from the eES and neutrino interactions on 12 C (about 20%). Also, the right plot of Fig. 3 illustrates the distribution of $N_{\rm hit}$ from different sources, including all signals of SN neutrinos, the prompt signal of reactor neutrinos, muons going through CD and long life-time cosmogenic isotopes from Ref. [45]. Here, the event rates are scaled by different factors for comparison and that for SN is averaged over the CCSN duration of 10 s. There are many other signals which have either small energy or negligible event numbers in the time duration

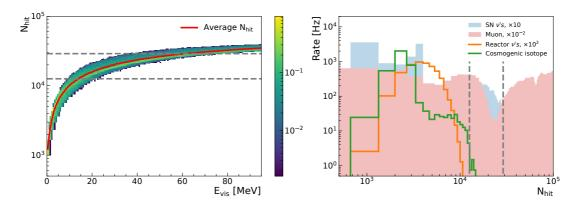


Figure 3. (Left panel) The number of LPMT hits $N_{\rm hit}$ versus the visible energy of positrons. The red line is the average number of LPMT hits with respect to the visible energy, The color bar represents the probability of positrons with the energy $E_{\rm vis}$ to produce a specific number of hits, $N_{\rm hit}$, in the LPMTs. (Right panel) The $N_{\rm hit}$ distributions from different triggered sources with no muon veto: the prompt signals of reactor neutrinos, muons going through CD, cosmogenic isotopes and SN neutrinos using Nakazato model with 30 M_{\odot} . The dashed lines indicate the selection criteria of prompt monitor candidates corresponding to false alert rate being 1/month. Note that the triggered rate of SN neutrinos has been averaged over the CCSN duration of 10 s in the right panel.

of O(10) s, so that their contributions to the background can be neglected. Note that muon veto is not applied here, and thus event rate from the muon induced background is much higher than that of the SN neutrino candidate. Hence a 1.5 ms muon veto is introduced to significantly decrease this component. The muon rate at the JUNO detector is about 3.9 Hz with an average energy of 207 GeV [7]. The WP trigger designed for the prompt monitor can tag the muons passing through the WP detector with the track length greater than 1 m with an efficiency larger than 99.5%. The un-tagged muons are mainly due to the corner clipper muons with a short track length and the muons only passing through the surrounding rocks. Fast neutrons produced by these un-tagged muons in rocks may reach the LS detector and induce global-triggered events. They are evaluated with detailed simulations in the JUNO framework and can introduce a background rate of less than 13 per day in the prompt monitor. For the tagged muons, the background candidates after a 1.5 ms veto are mainly from long life-time isotopes of the cosmic muon spallation process. In order to satisfy the false alert rate (see Sec. 5) requirements of the prompt monitoring system, two different values of N_{low} are chosen to suppress background. Hence, referring to the isotope yields in Ref. [45], the expected background rate is estimated to be about 83/day or 45/day according to the N_{low} cuts, with contributions from the ¹²B, ⁸B, ⁸Li, ⁹C, ⁹Li, ¹¹Be nuclei and the fast neutron.

4.3 Online Monitor at the DAQ Stage

In parallel to the prompt monitoring system on the electronic boards, another online monitor system will be developed at the DAQ stage to maximize the alert coverage of the progenitor stars. The online monitor is implemented at the software level by utilizing the finely reconstructed events. It will operate in full time and support two online monitors for either the pre-SN neutrinos or SN neutrinos to diagnose the candidate CCSN event. A specific data flow and the triggerless data-saving strategy are included to maximize recording of CCSN-related data. Below, we can see that the online monitor performs event reconstruction and selects

IBD events, which can greatly reduce backgrounds, especially for low-energy pre-SN neutrinos. Hence, the online monitor can also utilize pre-SN neutrinos for early warning, while the prompt monitor can not due to the lack of reconstructed information.

Let us first introduce the design of the data processing flow. The data streams from all sub-detectors are collected by the DAQ servers. The triggerless data of LPMTs in CD are grouped into events based on the online software trigger, and further packed with data from other sub-detectors for online event reconstruction. The software trigger algorithm for the triggerless data of CD can achieve an energy threshold of O(0.1) MeV, which is similar to that of the global trigger strategy, but it can be further optimized in the future since all the raw LPMT hit information is available. To reduce the data size, the online fast filtering algorithm is first used and then the delicate reconstruction to get the event information, such as the energy and vertex of a CD event or the muon track in the veto system. These reconstructed events are assembled in time sequence and used in the online $Pre-SN\ Monitor$ and $SN\ Monitor$.

As discussed in Sec. 3, the pre-SN and SN neutrinos are detectable in LS via several distinct neutrino interaction channels. A sudden increase of event rates from these channels can help to diagnose a CCSN candidate. In this work, we concentrate on the online reconstructed information of IBD events to evaluate the baseline performance for both the *Pre-SN Monitor* and *SN Monitor*. Further optimization can be obtained with more interaction channels. The signals generated by the IBD process exhibit distinct energy, temporal and spatial characteristics. The energy of the fast signal reflects the energy of the neutrino, while the energy of the delayed signal originates from the 2.2 MeV gamma released by neutron capture. The characteristic capture time of the neutron is approximately 200 µs, and it typically travels a distance of less than 2 m in the liquid scintillator before being captured. By utilizing these features, IBD signals can be efficiently selected. The IBD event candidates for the *Pre-SN Monitor* (denoted as "preIBD") are selected in CD with the following selection criteria:

- Event vertex must be in the fiducial volume with r < 17.2 m,
- The prompt signal is required to be within the energy window of 0.7 MeV $< E_{\rm p} < 3.4$ MeV and the delayed signal with 1.9 MeV $< E_{\rm d} < 2.5$ MeV.
- The coincidence of prompt and delayed signals are further filtered with their time interval $\Delta T_{\rm d-p} < 1.0$ ms and the vertex distance $R_{\rm d-p} < 1.5$ m.

And the same muon veto criteria as in Ref. [44] are used:

- For muons tagged by the WP detector, veto the whole LS volume for 1.5 ms.
- For muons with well reconstructed tracks in CD, veto those candidate events with reconstructed vertices less than 1 m, 2 m, and 4 m away from the corresponding muon tracks for 0.6 s, 0.4 s and 0.1 s, respectively. For muons without properly reconstructed tracks, veto the whole LS volume for 0.5 s.
- A 1.2 s veto is applied for all candidate events reconstructed inside a sphere with the radius of 3 m around the reconstructed vertex for spallation neutron captures.

The IBD event candidates for the *SN Monitor* (denoted as "snIBD") are selected with similar IBD criteria as preIBD except for a different prompt energy cut of $E_p > E_{low}$, where E_{low} uses different values to satisfy the false alert rate requirement (5.5 MeV and 7.5 MeV for

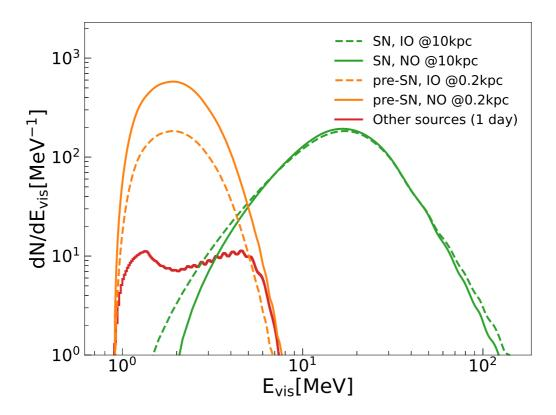


Figure 4. The expected energy spectra of IBD events from SN neutrinos with the Nakazato model at 10 kpc, pre-SN neutrinos integrated in the last day before core collapse with the Patton model at 0.2 kpc and the sum of continuous IBD backgrounds, which mainly come from reactor neutrinos at a distance of 53 km, geo-neutrinos, β-n decays of cosmogenic $^9\text{Li}/^8\text{He}$, fast neutrons, accidental coincidence and $^{13}\text{C}(\alpha, n)^{16}\text{O}$ reaction [44].

1/month and 1/year) like the prompt monitor case. The muon veto criteria for preIBD is not feasible to snIBD any more due to the short burst time of O(10) s. The muon veto criteria for the snIBD selection is only to veto the whole LS volume for 1.5 ms if muons are tagged by the WP detector. During the calibration period, these candidates will be further selected outside of the default calibration regions, which is feasible given the effective communication between the calibration and DAQ systems.

In the LS detector of JUNO, the IBD background can be contributed by reactor neutrinos emitted from reactor cores of 26.6 GW_{th} thermal power at a distance of about 53 km, geo-neutrinos, β -n decays of the cosmogenic ${}^9\text{Li}/{}^8\text{He}$, fast neutrons, accidental coincidence events and the radiogenic process of ${}^{13}\text{C}(\alpha,n){}^{16}\text{O}$ reaction [44]. Fig. 4 shows the energy spectra of IBDs from SN neutrinos, pre-SN neutrinos and the backgrounds. The energy range of backgrounds and IBDs of pre-SN neutrinos are the same. So when selecting preIBD candidates, the upper boundary of the prompt energy cut $E_p < 3.4$ MeV is optimized by maxizing the signal-to-background ratio using pre-SN neutrinos of the 15 M_{\odot} Patton model in the last day before core collapse. The residual backgrounds of the preIBD candidates are about 21/day in total, as summarized in Tab. 1. It is contributed by reactor neutrinos, ${}^9\text{Li}/{}^8\text{He}$,

geo-neutrinos and others, with the yield being 18.2, 0.2, 1.2 and 1.4 per day respectively. And in terms of the $sn{\rm IBD}$ candidates, the total background rate is estimated to be about 39/day (13/day) for $E_{\rm low}=5.5$ MeV ($E_{\rm low}=7.5$ MeV), as summarized in Tab. 1. The breakdown of this background rate for each source is 8.3/day (0.4/day) from reactor neutrinos, 30.6/day (12.9/day) from $^9{\rm Li}/^8{\rm He}$ and 0.3/day (0.1/day) from other sources. The difference of background contribution between $pre{\rm IBD}$ and $sn{\rm IBD}$ stems from the different energy range and muon veto strategy.

Once the preIBD and snIBD candidates are selected, the Event Accumulator will keep all of them for the online CCSN characterization, together with other possible events according to the specific requirements. Once a critical value of the candidate event rate is reached in the Pre-SN monitor or SN Monitor, an alert will be sent to the Alert Processer. At the Alert Processor, there are three defined types of alert status. The first type is a SN alert, which is triggered when the SN monitor detects an alert. The second type is a pre-SN alert, which is triggered when the Pre-SN monitor detects an alert. The third type is a nearby alert, which is triggered when both the SN monitor and Pre-SN monitor detect alerts within a certain time frame, such as 10 days.

The Fast Characterization is designed to provide in time characterization of the CCSN candidate, e.g., the CCSN direction, energy spectra and light curves with the input events from the Event Accumulator. Here we take the CCSN direction reconstruction (cf. Sec. 6) as illustration to present the basic procedures. In case of an SN alert or nearby alert, a time window of 20 s is opened from 1 s before to 19 s after the alert timestamp. All the snIBD events within this time window are combined to reconstruct the CCSN direction. In particular for a nearby alert, which indicates that a nearby Galactic CCSN may have occurred and a large amount of SN candidate events would flood into the DAQ system, the challenges to the DAQ computing ability should also be carefully treated. Therefore it is possible that the Event Reconstruction and its subsequent processes are stopped by DAQ to handle such a specific case, and the online monitor will not be able to reconstruct CCSN direction based on SN neutrino signals itself. Fortunately, even in this extreme case there is still an opportunity to extract the direction of the nearby CCSN if a certain number of preIBD events are available. The reconstructed direction will be updated as more preIBD are accumulated. All the reconstructed direction information will be sent to the onsite computer and further aid the telescopes to constrain the sky coverage. In the end, the Alert Processer will inform the DAQ manager in case of an SN alert or nearby alert in order to store the raw triggerless T/Q data within a predefined time interval (e.g. ±60 s). The storage of the normal data streams is not affected at the same time. Such a design can limit the loss of unforeseen information of the CCSN and preserve extra potential in the future.

5 Sensitivity of the CCSN Early Alerts

In the real-time monitoring system, an intrinsic problem of detecting a CCSN candidate is to identify the transient variation of the event rates induced by the pre-SN neutrinos or SN neutrinos. The background rates of the candidate signals are relatively stable and could be precisely determined and updated by *in-situ* measurements. To search for an event rate increase compared to the background, we apply a *sliding event* method where the time interval ΔT of the N latest sequential candidates is calculated. If the ΔT is smaller than a predefined time interval threshold $\Delta T_{\rm thr}$, a CCSN candidate is identified and the alert will be released. This *sliding event* method is equivalent to the typical *sliding window* method, which counts

the number of events within a fixed time window, but the *sliding event* method provides a finer granularity to tune the alert system when the number of events N is small.

The choice of $\Delta T_{\rm thr}$ and N in the *sliding event* method depends on the time duration of pre-SN neutrinos or SN neutrinos and the alert performance of the monitoring system, which are generally quantified using four parameters:

- The *alert efficiency* of correctly releasing a CCSN alert with pre-SN neutrinos or SN neutrinos. It can be estimated using Monte Carlo samples, calculating the fraction of samples that give alerts.
- The alert distance at where the alert efficiency reaches 50%.
- The alert time that the monitoring system releases an CCSN alert. In the following, the alert time is evaluated to be the time relative to the collapse time for pre-SN neutrinos, and the bounce time for SN neutrinos. In reality, the time latency due to the data transfer, the candidate selection and criteria tests is estimated to be around O(1) s for the prompt monitor and O(1) minute for the online monitor.
- The false alert rate (FAR) induced by the background statistical fluctuation. Note that choosing parameters that increases the SN coverage and reduces the alert time, would simultaneously increase the FAR.

In the following part of this section, Monte Carlo simulations of pre-SN neutrinos and SN neutrinos are performed with the JUNO official framework [6] to evaluate the capability of the monitoring system for the CCSN. The simulation includes a full chain of the event generator, detector simulation, electronics simulation, trigger algorithm and event reconstruction. The time series of background candidates are produced separately in a toy Monte Carlo manner and mixed with the CCSN-related events during the monitoring procedure. The FAR under different sets of $\Delta T_{\rm thr}$ and N are quantified using random background candidates with the proper Poisson fluctuation for the online monitor. However, note that in the prompt monitor case the background mainly comes from the cosmogenic isotopes, whose multiplicity might be larger than one in a single muon. Therefore, both the multiple production of the isotopes in a single muon and the random coincidence of these single events from different muons should be considered when one estimate the false alert rate of the CCSN in the selected time window. Unexpected transient signals (i.e. possible PMT flashers) that may cause false alert will be considered in the future. In the following, the settings will be chosen so the conservative FAR baseline of 1/month and 1/year are adopted for the JUNO monitoring system. As already mentioned before, the prompt monitor will not be used for the pre-SN monitor because of the much lower event rate and neutrino energies. However, since the online monitor employs the reconstructed information and event selection, it is applicable for both pre-SN and SN monitors.

5.1 Sensitivity of the Prompt Monitor

Following the logic of the prompt monitor on the global-trigger board as discussed in Section 4, the sensitivity of the prompt monitor to SN neutrinos is evaluated with the global trigger system. As discussed in Section 4.2, different values of $N_{\rm low}$ are used to meet the requirement of having a FAR smaller than 1/month or 1/year. The corresponding background rates are estimated to be 83/day and 45/day, respectively. The performance of the prompt monitor is evaluated with simulated SN neutrino events from both the Nakazato and Garching models,

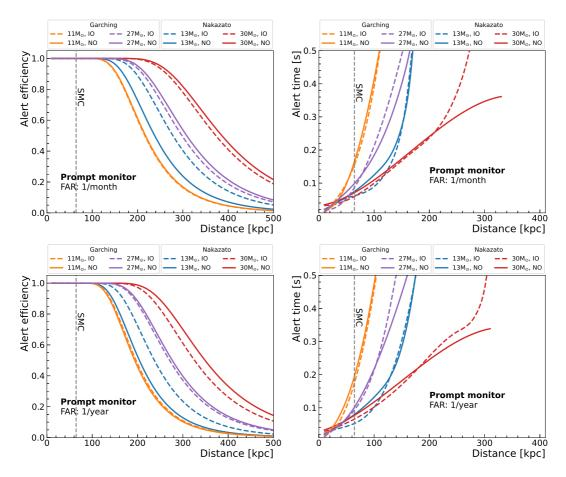


Figure 5. Expected alert efficiency (left panel) and alert time relative to the bounce moment (right panel) for the prompt monitor with SN neutrinos of Nakazato and Garching models at different distances. FAR of 1/month (top row) and 1/year (bottom row) are assumed.

whose information is described in Sec. 2. In the *sliding event* method of the prompt monitor, the time interval threshold $\Delta T_{\rm thr}$ is determined with a fixed number of event candidates N=3 and is set to 7.5 s and 2.1 s for a FAR of 1/month and 1/year, respectively. The results on the alert efficiency and alert time for different models are shown in Fig. 5, while the alert distance and alert time at 10 kpc of the prompt monitor is summarized in the right part of Tab. 1. The alert time after the core bounce at each distance is defined as the 68% upper bound of the issued alert time for all tested samples. As shown in Tab. 1 and the right panel of Fig. 5, the intrinsic alert time after bounce is about $20 \sim 30$ ms for the Nakazato models and $10 \sim 20$ ms for the Garching models for a CCSN with the distance of 10 kpc. At this distance, the alert efficiency is 100% and the alert time is determined by the event rate at early stage. So usually, CCSN progenitors with larger mass and IO will have higher event rate at early stage (e.g. the Nakazato models shown in the right plot of Fig. 2) and hence be alerted earlier. Also note that despite a larger overall signal in the IO case for $13~M_{\odot}$, the time profile of the emitted events will impact the efficiency to identify those events, which is why the NO scenario shows a greater efficiency than the IO scenario.

	Model	Mass	Mass r_{bkg}	N	M.	Alert distance [kpc]		Alert time		
	Model	$[M_{\odot}]$	ordering	$[day^{-1}]$	$\begin{bmatrix} v^{eg} \\ v^{-1} \end{bmatrix} \begin{bmatrix} N_{IBD} \end{bmatrix}$	N_{sel}	FAR<1/month	FAR<1/year	FAR<1/month	FAR<1/year
	Garching	11	NO	39 (83)	1675	1414 (1204)	230 (220)	230 (190)	(16 ms)	(17 ms)
			IO		1676	1413 (1228)	230 (220)	230 (200)	(13 ms)	(14 ms)
		27	NO		3132	2651 (2466)	320 (310)	320 (280)	(15 ms)	(16 ms)
SN			IO		2958	2502 (2366)	310 (300)	310 (270)	(13 ms)	(13 ms)
511	Nakazato	13	NO		(83) 2326	1934 (1698)	270 (240)	240 (200)	(20 ms)	(21 ms)
			IO		2827	2365 (2190)	300 (280)	270 (240)	(16 ms)	(17 ms)
		30	NO		5074	4098 (4217)	400 (390)	370 (350)	(31 ms)	(31 ms)
			IO		4972	4131 (4145)	390 (370)	350 (330)	(31 ms)	(31 ms)
	SN Patton	15	NO	21	659	556	1.3	1.1	-140 h	-120 h
pre-SN			IO		196	156	0.7	0.6	-90 h	-30 h
bre-pr		30	NO		1176	930	1.7	1.6	-220 h	-180 h
			IO		379	302	1.0	0.9	-100 h	-3 h

Table 1. This table summarizes several quantities related to the online monitor (prompt monitor), including the background rate (r_{bkg}) , expected number of signals (N_{IBD}) and selected candidates (N_{sel}) , alert distance and alert time for different models. When selecting the signals, $N_{\rm hit}$ is used for the prompt monitor and IBD events with different energy ranges are used for online SN and pre-SN monitor, refer to text for details. And the N_{IBD} is estimated with different models @10kpc for the SN neutrinos and @0.2kpc within the last day before core collapse for the pre-SN neutrinos. r_{bkg} and N_{sel} for prompt monitor and online SN monitor is estimated using the selection criteria corresponding to FAR being 1/month.

5.2 Sensitivity of the Online Monitor

The online monitor has potential sensitivities to both pre-SN neutrinos and SN neutrinos through finely reconstructed and filtered candidates, which could provide early alerts for a nearby Galactic progenitor star before core collapse as well as a Galactic or nearby extragalatic CCSN during explosion.

5.2.1 Pre-SN neutrinos

As mentioned in Section 4.3, the online monitor can utilize either the pre-SN neutrinos or SN neutrinos for the early warning purpose. The detection of pre-SN neutrinos can provide an early alert for an imminent CCSN, which can be realized with the monitoring of the preIBD candidates as described in Sec. 4.3. Sec. 4.3 has already discussed the selection of preIBD candidates and its background, whose event rate is estimated to be about 21/day. The performance of the online pre-SN monitor is evaluated with the *sliding event* method, whose parameters are determined in the case of a FAR of 1/month or 1/year. The performance of alert efficiency to nearby progenitor stars is shown in Fig. 6 using the Patton models. The corresponding alert distances and alert time at 0.2 kpc are summarized in the right part of Tab. 1. In the worst scenario of IO and the $15~M_{\odot}$ Patton model, the online pre-SN monitor with a FAR of 1/year would be sensitive to the progenitor stars within 0.6 kpc away from the Earth, where about 22 nearby massive stars are covered according to the list of candidate pre-SN stars of Ref. [46].

Betelgeuse is often taken as a representative of the nearby massive progenitor stars and a candidate source of pre-SN neutrinos. To compare with pre-SN studies in KamLAND [4] and Super-Kamiokande with Gadolinium [5], we assume two extreme conditions of 0.15 kpc and 15 M_{\odot} , and 0.25 kpc and 30 M_{\odot} for Betelgeuse, instead of the up-to-date estimation of the distance and mass as in Ref. [47]. The expected alert time of a Betelgeuse-like star in the online pre-SN monitor turns out to be 141 hr (84 hr) and 73 hr (2.6 hr) before the core collapse for the $15M_{\odot}$ and $30M_{\odot}$ Patton models with NO (IO) assuming the false alert rate is 1/year. Even in the worst case of IO and a FAR of 1/year, a Betelgeuse-like star at 0.25 kpc with $30 M_{\odot}$ will still cause an alert about 2.6 hr before the core collapse. By utilizing the same pre-SN model and mass ordering option, the alert time of 141 hours prior to the core collapse for JUNO is better than the sensitivity of KamLAND, with a alert time of 89.6 hours (low reactor scenario) or 46.0 hours (high reactor scenario). In addition to that, JUNO exhibits an alert distance of 1.6 kpc, while Super-Kamiokande with Gadolinium achieves an alert distance of 0.6 kpc. JUNO is expected to surpasses KamLAND in performance due to its 20 times larger target mass, while it is expected to outperform Super-Kamiokande with Gadolinium thanks to the expected improvement in signal-to-background ratio.

5.2.2 SN neutrinos

As discussed in Sec. 4.3, different values of E_{low} are used to meet the requirement of having a FAR smaller than 1/month and 1/year. The corresponding background rates are estimated to be 39/day and 13/day, respectively. The performance is also evaluated with the *sliding* event method, whose parameters are determined in the case of a FAR of 1/month or 1/year. However, for the online SN monitor, we shall focus on the performance in terms of the alert efficiency rather than the alert time. Because due to the large amount of events accumulated over a short time, the time latency of a SN alert in the online monitor is dominated by the DAQ processing speed, which is anticipated to be at the minute level and will be evaluated

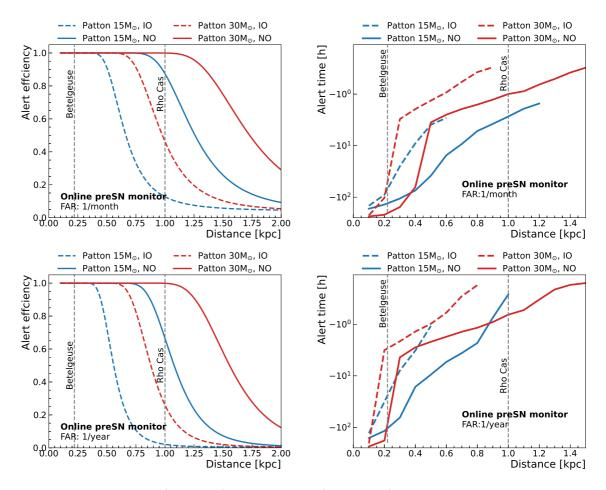


Figure 6. Alert efficiency (left panel) and alert time (right panel) of the online *Pre-SN Monitor* at different distances for progenitor stars of $15M_{\odot}$ and $30M_{\odot}$ Patton models for the NO and IO cases. The FAR is 1/month (upper panel) and 1/year (lower panel).

with future in situ measurements. The alert efficiency is shown in Fig. 7 for the Nakazato and Garching models. A set of parameters N and $T_{\rm thr}$ are chosen as 3 and 15.8 s for FAR < 1/month (left panel) and 3 and 4.5 s for FAR < 1/year (right panel) in the sliding event method. The alert distance is also summarized in the right part of Tab. 1. For the Garching models, the alert efficiency are the same when constraining the FAR from 1/month to 1/year, which is due to the limited time duration (about 3 to 4 s) of the available data of these models. From the figure, one can observe that the online monitor can be sensitive to the CCSN within 230 kpc even in the worst case of the current adopted models, which covers the Milky Way and 51 nearby galaxies according to the catalog of satellite galaxies in Ref. [48].

6 CCSN pointing

The CCSN directionality is crucial to guide the telescopes to catch the early light of the CCSN by focusing on the targeted sky area. JUNO will not only contribute to the early alert of the CCSN, which can be used for triangulation pointing along with other worldwide neutrino experiments [49], but also provide an individual CCSN direction by using the collective

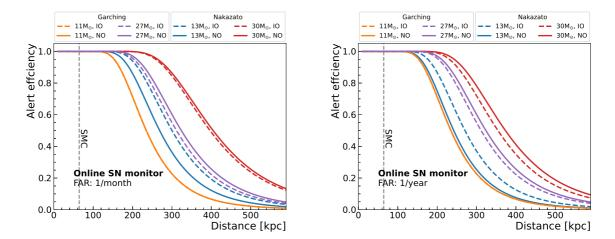


Figure 7. Alert efficiency of the online SN Monitor for the CCSN at different distances using $13M_{\odot}$ and $30M_{\odot}$ Nakazato models for both the NO and IO cases. The FAR in the left plot is 1 per month while is 1 per year in the right plot.

anisotropy of the accumulated IBD events from pre-SN neutrinos or SN neutrinos at the DAQ stage.

As studied in Refs. [50, 51], IBD events in the LS maintain a moderate direction information of the incoming neutrinos. The neutrons of the IBD events are emitted in a slightly forward angle relative to the neutrino direction and undergo nearly isotropic scattering and diffusion processes before being captured on hydrogen. The positrons of the IBD events are assumed to annihilate with electrons at their production vertex. This is a reasonable assumption considering that the average displacement of O(0.1) cm is much smaller than the positron reconstructed vertex resolution [32]. Therefore the direction of the CCSN could be reconstructed using the collective anisotropy of the IBD events from SN or pre-SN neutrinos:

$$\vec{d} = \frac{1}{N} \sum_{i=1}^{N} \vec{X}_{\rm np}^{i} , \qquad (6.1)$$

where N is the total number of IBD events from pre-SN neutrinos or SN neutrinos, $\vec{X}_{\rm np}^i$ (for $i=1,2,\cdots,N$) denote the unit vector from the reconstructed neutron vertex to the reconstructed positron vertex for each IBD event. Obviously, the accuracy of the reconstructed CCSN direction is statistics-dependent. In the following evaluation of the pointing ability using full-chain simulated events of the pre-SN neutrinos or SN neutrinos, we use the half-aperture $\theta_{0.68}$ of the cone around the true CCSN direction, which contains 68% of all sorted results, as the uncertainty of CCSN pointing. The direction reconstruction will be part of the online fast characterization of the CCSN following the logic discussed in Sec. 5.

6.1 Pre-SN Pointing

Due to the relatively small statistics of preIBD events within several days for a nearby progenitor star, the contribution of the backgrounds in the direction reconstruction should not be neglected, among which the IBD events from reactor neutrinos play the dominant role. Within one day, the relative direction angle $\theta_{\rm sn,reactor}$ between pre-SN neutrinos and reactor neutrinos varies with time due to the rotation of the Earth. Therefore three cases at

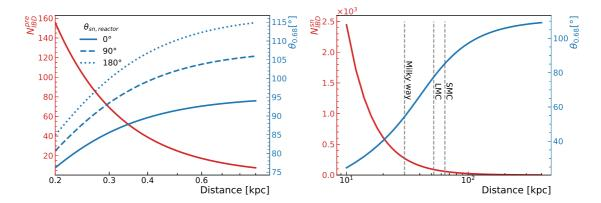


Figure 8. The number of preIBD (left panel) or snIBD (right panel) candidates and the respective CCSN pointing ability as functions of the progenitor distance. In both figures, the number of IBDs is on the left axis and the half-aperture is on the right axis. Note that in the left panel, 0.2 kpc is the distance to Betelgeuse. Also, the pointing ability depends on the number of IBDs, which is scaled to the distance of progenitor stars using 15 M_{\odot} , IO Patton model for preIBDs (number of IBD candidates is integrated over the last day before core collapse) and 13 M_{\odot} , IO Nakazato model for snIBDs.

 $\theta_{\rm sn,reactor}=0^{\circ}$, $\theta_{\rm sn,reactor}=90^{\circ}$ and $\theta_{\rm sn,reactor}=180^{\circ}$ are taken into account, where the performance of $\theta_{\rm sn,reactor}=0^{\circ}$ is expected to be the best one and the case of $\theta_{\rm sn,reactor}=90^{\circ}$ somehow corresponds to a realistic average of the pre-SN neutrinos changing direction during the day due to the rotation of Earth. Given a fixed number of background candidates as 21 per day, the reconstructed direction uncertainty varies with the number of preIBD events in the three cases as shown in the left plot of Fig. 8. As the distance increases, there will be less preIBD events and the performance of direction reconstruction becomes worse. In practice, the pointing ability of the pre-SN should be between those in the cases of $\theta_{\rm sn,reactor}=180^{\circ}$ and $\theta_{\rm sn,reactor}=0^{\circ}$ and we use the $\theta_{\rm sn,reactor}=90^{\circ}$ case as a reference. A more detailed reconstruction that accounts for the real direction of pre-SN neutrinos during the observation time would still need to be implemented in the future.

According to the collection of pre-SN progenitor candidates in Ref. [46], there are 31 red and blue CCSN progenitors within 1 kpc, which is shown as the blue points of Fig. 9 in the equatorial coordinate system (J2000). Taking the well-known progenitor star Betelgeuse as an example, we assume that pre-SN neutrinos are produced according to the $15M_{\odot}$ Patton model at 0.2 kpc. Following the logic of the online pre-SN monitor, there are 556 (156) preIBD events in the last one day before core collapse in the NO (IO) case. Therefore, the pre-SN pointing with an uncertainty of 56° (81°), estimated from the moderate case of $\theta_{\rm sn,reactor} = 90^{\circ}$ in Fig. 8, is expected for the NO (IO) case, as illustrated by the area surrounded with the red (yellow) line in Fig. 9. Such direction information can aid the astronomers to constrain CCSN progenitors at the very last stages of the stellar evolution.

6.2 SN Pointing

The background contribution in the CCSN direction reconstruction with the snIBD events is negligible over a short time scale. In the right plot of Fig. 8 we illustrate the number of the snIBD events and the corresponding pointing ability with the $13M_{\odot}$ Nakazato model and IO at different distances. Assuming a typical CCSN at the Galactic center (RA: $17^h45^m40.04^s$,

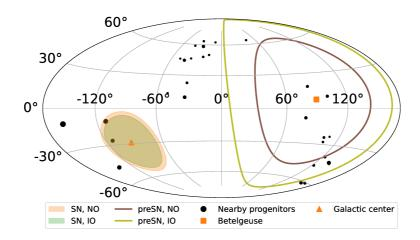


Figure 9. This figure is a sky-map that shows the pointing resolution for pre-SN and SN cases: The red and blue supergiant progenitors as candidates of CCSNe within 1 kpc in the equatorial coordinate system are shown by black dots. The brown and yellow curves circle the 68% regions of the reconstructed direction for Betelgeuse pre-SN star at 0.2 kpc with NO and IO respectively. The shadowed areas surrounded with the orange and green lines show the pointing precision for a SN at 10 kpc with NO and IO respectively.

Dec: $-29^{\circ}00'28.1''$) of 10 kpc, which is shown as the triangle marker in Fig. 9, the average number of snIBD events for SN direction reconstruction is about 2000 in the NO case and 2400 in the IO case with SN neutrinos from the 13 M_{\odot} Nakazato Model. As a result, the reconstructed direction uncertainty is about 26° in the NO case and 23° in the IO case as shown in the shadowed areas surrounded with the orange and green lines of Fig. 9. Very close (e.g. closer than 1 kpc) SN would require special simulation tools and reconstruction methods to take into account the high event rates and possible pile-up effects. This situation will not be discussed in this paper.

7 Conclusion

Neutrinos produced from a massive star before and during core collapse form a burst of the pre-SN and SN neutrinos, respectively. The early and prompt detection of the pre-SN and SN neutrinos provides a unique opportunity to realize the multi-messenger observation of the CCSN events. In this work, we describe the concept of the real-time monitoring system in JUNO and present its sensitivity. The system consists of prompt monitors on the trigger boards and online monitors at the DAQ stage to ensure both alert speed and alert coverage of progenitor stars. A triggerless data processing scheme is also developed to limit the loss of CCSN-related information.

JUNO is unique and has good capability for the CCSN neutrino observation because of its large target mass, low background and multiple-flavor detection channels. In this work, the bench marking background rates and the sensitivity of the prompt monitor and online monitor have been quantified with full-chain simulated event samples. Assuming a FAR of 1/year, the online pre-SN monitor is sensitive to pre-SN stars up to 1.6 kpc (0.9 kpc) for

a star of 30 M_{\odot} in the NO (IO) case. For a Betelgeuse-like star at 0.15 kpc with 15 M_{\odot} (0.25 kpc with 30 M_{\odot}), a pre-SN alert could be released 141 (73) hr or 84 (2.6) hr before the core collapse in the NO (IO) case. Both the prompt monitor and online monitor provide comparable sensitivity to the SN neutrinos, where a CCSN up to 370 kpc (360 kpc) could be covered for the NO (IO) case. The intrinsic alert latency is expected to be short in the prompt monitor for SN neutrinos, which is about 20 ms for a 13 M_{\odot} progenitor star with Nakazato model at 10 kpc. We have also evaluated the CCSN pointing ability by using the accumulated IBD events from pre-SN or SN neutrinos. For a Betelgeuse-like star, the pointing ability with the pre-SN events is about 56° (81°) in the NO (IO) case for the 15 M_{\odot} Patton model. For a typical CCSN at 10 kpc, the pointing ability with SN neutrinos is about 26° (23°) in the NO (IO) case using the 13 M_{\odot} Nakazato model.

In the future, better performance of the real-time system could be achieved by developing more complex monitoring algorithms and by optimizing the candidate selection with all possible interaction channels. In addition to the prompt and online monitors based on the global trigger system, there will be an independent Multi-messenger trigger system, with the goal of achieving an ultra-low detection threshold for events of energies O(10) keV. The primary goal of the Multi-messenger trigger system is to allow for the detection of low-energy transient neutrino signals, and provide the CCSN monitor with an extended energy band of all-flavor neutrinos to maximize the alert ability to the global network of optical, gravitational and neutrino telescopes. Therefore, these monitoring systems are effective in early alerts and the information of the CCSN directionality would play an important role in the multi-messenger observation of the next CCSN.

Acknowledgements

We are grateful for the ongoing cooperation from the China General Nuclear Power Group. This work was supported by the Chinese Academy of Sciences, the National Key R&D Program of China, the CAS Center for Excellence in Particle Physics, Wuyi University, and the Tsung-Dao Lee Institute of Shanghai Jiao Tong University in China, the Institut National de Physique Nucléaire et de Physique de Particules (IN2P3) in France, the Istituto Nazionale di Fisica Nucleare (INFN) in Italy, the Italian-Chinese collaborative research program MAECI-NSFC, the Fond de la Recherche Scientifique (F.R.S-FNRS) and FWO under the "Excellence of Science - EOS" in Belgium, the Conselho Nacional de Desenvolvimento Científico e Tecnològico in Brazil, the Agencia Nacional de Investigacion y Desarrollo and ANID - Millennium Science Initiative Program - ICN2019 044 in Chile, the Charles University Research Centre and the Ministry of Education, Youth, and Sports in Czech Republic, the Deutsche Forschungsgemeinschaft (DFG), the Helmholtz Association, and the Cluster of Excellence PRISMA+ in Germany, the Joint Institute of Nuclear Research (JINR) and Lomonosov Moscow State University in Russia, the joint Russian Science Foundation (RSF) and National Natural Science Foundation of China (NSFC) research program, the MOST and MOE in Taiwan, the Chulalongkorn University and Suranaree University of Technology in Thailand, University of California at Irvine and the National Science Foundation in USA.

References

[1] K. Hirata *et al.* [Kamiokande-II], "Observation of a Neutrino Burst from the Supernova SN 1987a," Phys. Rev. Lett. **58** (1987), 1490-1493.

- [2] R. M. Bionta, G. Blewitt, C. B. Bratton, D. Casper, A. Ciocio, R. Claus, B. Cortez, M. Crouch, S. T. Dye and S. Errede, et al. "Observation of a Neutrino Burst in Coincidence with Supernova SN 1987a in the Large Magellanic Cloud," Phys. Rev. Lett. 58 (1987), 1494.
- [3] E. N. Alekseev, L. N. Alekseeva, I. V. Krivosheina and V. I. Volchenko, "Detection of the Neutrino Signal From SN1987A in the LMC Using the Inr Baksan Underground Scintillation Telescope," Phys. Lett. B 205 (1988), 209-214.
- [4] K. Asakura *et al.* [KamLAND], "KamLAND Sensitivity to Neutrinos from Pre-Supernova Stars," Astrophys. J. **818** (2016) no.1, 91, [arXiv:1506.01175 [astro-ph.HE]].
- [5] C. Simpson *et al.* [Super-Kamiokande], "Sensitivity of Super-Kamiokande with Gadolinium to Low Energy Anti-neutrinos from Pre-supernova Emission," Astrophys. J. **885** (2019), 133, [arXiv:1908.07551 [astro-ph.HE]].
- [6] A. Abusleme et al. [JUNO], "JUNO physics and detector" Prog. Part. Nucl. Phys. 123 (2022), 103927, [arXiv:2104.02565 [hep-ex]].
- [7] F. An et al. [JUNO], "Neutrino Physics with JUNO," J. Phys. G 43 (2016) no.3, 030401, [arXiv:1507.05613 [physics.ins-det]].
- [8] C. Kato, K. Ishidoshiro and T. Yoshida, "Theoretical prediction of presupernova neutrinos and their detection," Ann. Rev. Nucl. Part. Sci. **70** (2020), 121-145, [arXiv:2006.02519 [astro-ph.HE]].
- [9] G. Guo, Y. Z. Qian and A. Heger, "Presupernova neutrino signals as potential probes of neutrino mass hierarchy," Phys. Lett. B **796** (2019), 126-130, [arXiv:1906.06839 [astro-ph.HE]].
- [10] C. D. Ott, A. Burrows, E. Livne and R. Walder, "Gravitational waves from axisymmetric, rotational stellar core collapse," Astrophys. J. 600 (2004), 834-864, [arXiv:astro-ph/0307472 [astro-ph]].
- [11] S. M. Adams, C. S. Kochanek, J. F. Beacom, M. R. Vagins and K. Z. Stanek, "Observing the Next Galactic Supernova," Astrophys. J. 778 (2013), 164, [arXiv:1306.0559 [astro-ph.HE]].
- [12] K. Nakamura, S. Horiuchi, M. Tanaka, K. Hayama, T. Takiwaki and K. Kotake, "Multimessenger signals of long-term core-collapse supernova simulations: synergetic observation strategies," Mon. Not. Roy. Astron. Soc. 461 (2016) no.3, 3296-3313, [arXiv:1602.03028 [astro-ph.HE]].
- [13] P. Antonioli, R. T. Fienberg, F. Fleurot, Y. Fukuda, W. Fulgione, A. Habig, J. Heise, A. B. McDonald, C. Mills and T. Namba, et al. "SNEWS: The Supernova Early Warning System," New J. Phys. 6 (2004), 114, [arXiv:astro-ph/0406214 [astro-ph]].
- [14] S. Al Kharusi *et al.* [SNEWS], "SNEWS 2.0: a next-generation supernova early warning system for multi-messenger astronomy," New J. Phys. **23** (2021) no.3, 031201, [arXiv:2011.00035 [astro-ph.HE]].
- [15] S. E. Woosley, A. Heger and T. A. Weaver, "The evolution and explosion of massive stars," Rev. Mod. Phys. **74** (2002), 1015-1071.
- [16] T. Yoshida, K. Takahashi, H. Umeda and K. Ishidoshiro, "Presupernova neutrino events relating to the final evolution of massive stars," Phys. Rev. D **93** (2016) no.12, 123012, [arXiv:1606.04915 [astro-ph.HE]].
- [17] K. M. Patton, C. Lunardini, R. J. Farmer and F. X. Timmes, "Neutrinos from beta processes in a presupernova: probing the isotopic evolution of a massive star," Astrophys. J. **851** (2017) no.1, 6, [arXiv:1709.01877 [astro-ph.HE]].
- [18] A. Mirizzi, I. Tamborra, H. T. Janka, N. Saviano, K. Scholberg, R. Bollig, L. Hudepohl and S. Chakraborty, Riv. Nuovo Cim. 39 (2016) no.1-2, 1-112 doi:10.1393/ncr/i2016-10120-8 [arXiv:1508.00785 [astro-ph.HE]].

- [19] H. T. Janka, "Neutrino Emission from Supernovae," [arXiv:1702.08713 [astro-ph.HE]].
- [20] A. Burrows and D. Vartanyan, "Core-Collapse Supernova Explosion Theory," Nature **589** (2021) no.7840, 29-39 [arXiv:2009.14157 [astro-ph.SR]].
- [21] K. Nakazato, K. Sumiyoshi, H. Suzuki, T. Totani, H. Umeda and S. Yamada, "Supernova Neutrino Light Curves and Spectra for Various Progenitor Stars: From Core Collapse to Proto-neutron Star Cooling," Astrophys. J. Suppl. 205 (2013), 2, [arXiv:1210.6841 [astro-ph.HE]].
- [22] L. Hüdepohl, "Neutrinos from the formation, cooling, and black hole collapse of neutron stars," PhD thesis, Technische Universität München (2014).
- [23] H. Duan, G. M. Fuller and Y. Z. Qian, "Collective Neutrino Oscillations," Ann. Rev. Nucl. Part. Sci. **60** (2010), 569-594, [arXiv:1001.2799 [hep-ph]].
- [24] S. Chakraborty, R. Hansen, I. Izaguirre and G. Raffelt, "Collective neutrino flavor conversion: Recent developments," Nucl. Phys. B **908** (2016), 366-381, [arXiv:1602.02766 [hep-ph]].
- [25] L. Wolfenstein, "Neutrino Oscillations in Matter," Phys. Rev. D 17 (1978), 2369-2374.
- [26] S. P. Mikheyev and A. Y. Smirnov, "Resonance Amplification of Oscillations in Matter and Spectroscopy of Solar Neutrinos," Sov. J. Nucl. Phys. 42 (1985), 913-917.
- [27] A. S. Dighe and A. Y. Smirnov, "Identifying the neutrino mass spectrum from the neutrino burst from a supernova," Phys. Rev. D 62 (2000), 033007, [arXiv:hep-ph/9907423 [hep-ph]].
- [28] M. Tanabashi *et al.* [Particle Data Group], "Review of Particle Physics," Phys. Rev. D **98** (2018) no.3, 030001.
- [29] A. Abusleme et al. [JUNO], "The JUNO experiment Top Tracker," [arXiv:2303.05172 [hep-ex]].
- [30] A. Abusleme *et al.* [JUNO and Daya Bay], "Optimization of the JUNO liquid scintillator composition using a Daya Bay antineutrino detector," Nucl. Instrum. Meth. A **988** (2021), 164823, [arXiv:2007.00314 [physics.ins-det]].
- [31] A. Abusleme *et al.* [JUNO], "Calibration Strategy of the JUNO Experiment," JHEP **03** (2021), 004, [arXiv:2011.06405 [physics.ins-det]].
- [32] Z. Qian, V. Belavin, V. Bokov, R. Brugnera, A. Compagnucci, A. Gavrikov, A. Garfagnini, M. Gonchar, L. Khatbullina and Z. Li, et al. "Vertex and energy reconstruction in JUNO with machine learning methods," Nucl. Instrum. Meth. A 1010 (2021) 165527, [arXiv:2101.04839 [physics.ins-det]].
- [33] T. Adam, E. Baussan, K. Borer, J. E. Campagne, N. Con-Sen, C. de La Taille, N. Dick, M. Dracos, G. Gaudiot and T. Goeltzenlichter, et al. "The OPERA experiment target tracker," Nucl. Instrum. Meth. A 577 (2007), 523-539, [arXiv:physics/0701153 [physics]].
- [34] X. Fang, Y. Zhang, G. H. Gong, G. F. Cao, T. Lin, C. W. Yang and W. D. Li, "Capability of detecting low energy events in JUNO Central Detector," JINST 15 (2020) no.03, P03020, [arXiv:1912.01864 [physics.ins-det]].
- [35] A. Strumia and F. Vissani, "Precise quasielastic neutrino/nucleon cross-section," Phys. Lett. B **564** (2003), 42-54, [arXiv:astro-ph/0302055 [astro-ph]].
- [36] L. A. Ahrens, S. H. Aronson, P. L. Connolly, B. G. Gibbard, M. J. Murtagh, S. J. Murtagh, S. Terada, D. H. White, J. L. Callas and D. Cutts, et al. "Measurement of Neutrino Proton and anti-neutrino Proton Elastic Scattering," Phys. Rev. D 35 (1987), 785.
- [37] G. Radel and R. Beyer, "Neutrino electron scattering," Mod. Phys. Lett. A 8 (1993), 1067-1088.
- [38] M. Fukugita, Y. Kohyama and K. Kubodera, "NEUTRINO REACTION CROSS-SECTIONS ON C-12 TARGET," Phys. Lett. B **212** (1988), 139-144.

- [39] H. L. Li, X. Huang, Y. F. Li, L. J. Wen and S. Zhou, "Model-independent approach to the reconstruction of multiflavor supernova neutrino energy spectra," Phys. Rev. D 99 (2019) no.12, 123009
- [40] H. Rebber, L. Ludhova, B. S. Wonsak and Y. Xu, "Particle identification at MeV energies in JUNO," JINST 16 (2021) no.01, P01016, [arXiv:2007.02687 [physics.ins-det]].
- [41] M. Bellato, A. Bergnoli, A. Brugnera, S. Chen, Z. Chen, B. Clerbaux, F. Dal Corso, D. Corti, J. Dong and G. Galet, et al. "Embedded readout electronics R&D; for the large PMTs in the JUNO experiment," Nucl. Instrum. Meth. A 985 (2021), 164600, [arXiv:2003.08339 [physics.ins-det]].
- [42] D. Akimov *et al.* [COHERENT], "Observation of Coherent Elastic Neutrino-Nucleus Scattering," Science **357** (2017) no.6356, 1123-1126 [arXiv:1708.01294 [nucl-ex]].
- [43] D. Z. Freedman, "Coherent Neutrino Nucleus Scattering as a Probe of the Weak Neutral Current," Phys. Rev. D 9 (1974), 1389-1392
- [44] A. Abusleme *et al.* [JUNO], "Sub-percent Precision Measurement of Neutrino Oscillation Parameters with JUNO," [arXiv:2204.13249 [hep-ex]].
- [45] A. Abusleme *et al.* [JUNO], "Feasibility and physics potential of detecting ⁸B solar neutrinos at JUNO," Chin. Phys. C **45** (2021) no.2, 023004, [arXiv:2006.11760 [hep-ex]].
- [46] M. Mukhopadhyay, C. Lunardini, F. X. Timmes and K. Zuber, "Presupernova neutrinos: directional sensitivity and prospects for progenitor identification," Astrophys. J. 899 (2020) no.2, 153, [arXiv:2004.02045 [astro-ph.HE]].
- [47] Joyce, Meridith *et al.*, "Standing on the shoulders of giants: new mass and distance estimates for Betelgeuse through combined evolutionary, asteroseismic, and hydrodynamic simulations with MESA," Astrophys. J. **902** (2020) no.1, 63, [arXiv:2006.09837 [astro-ph.SR]]
- [48] I. D. Karachentsev, D. I. Makarov and E. I. Kaisina, "Updated Nearby Galaxy Catalog," Astron. J. 145 (2013) no.4, 101, [arXiv:1303.5328 [astro-ph.CO]].
- [49] N. B. Linzer and K. Scholberg, "Triangulation Pointing to Core-Collapse Supernovae with Next-Generation Neutrino Detectors," Phys. Rev. D 100 (2019) no.10, 103005, [arXiv:1909.03151 [astro-ph.IM]].
- [50] P. Vogel and J. F. Beacom, "Angular distribution of neutron inverse beta decay, anti-neutrino(e) + p \longrightarrow e+ + n," Phys. Rev. D **60** (1999) 053003, [arXiv:hep-ph/9903554 [hep-ph]].
- [51] M. Apollonio *et al.* [CHOOZ], "Determination of neutrino incoming direction in the CHOOZ experiment and supernova explosion location by scintillator detectors," Phys. Rev. D **61** (2000) 012001, [arXiv:hep-ex/9906011 [hep-ex]].