# ModuleFormer: Learning Modular Large Language Models From Uncurated Data

Yikang Shen\* MIT-IBM Watson AI Lab **Zheyu Zhang** Tsinghua University

Shawn Tan Mila/University of Montreal Zhenfang Chen MIT-IBM Watson AI Lab Chuang Gan

Tianyou Cao

Tsinghua University

# MIT-IBM Watson AI Lab

## Abstract

Large Language Models (LLMs) have achieved remarkable results. But existing models are expensive to train and deploy, and it is also difficult to expand their knowledge beyond pre-training data without forgetting previous knowledge. This paper proposes a new neural network architecture, *ModuleFormer*, that leverages modularity to improve the efficiency and flexibility of large language models. ModuleFormer is based on the Sparse Mixture of Experts (SMoE). Unlike previous SMoE-based modular language model [Gururangan et al., 2021], which requires domain-labeled data to learn domain-specific experts, ModuleFormer can induce modularity from uncurated data with its new load balancing and load concentration losses. ModuleFormer is a modular architecture that includes two different types of modules, new stick-breaking attention heads, and feedforward experts. Different modules are sparsely activated conditions on the input token during training and inference. In our experiment, we found that the modular architecture enables three important abilities for large pre-trained language models: 1) Efficiency, since ModuleFormer only activates a subset of its modules for each input token, thus it could achieve the same performance as dense LLMs with more than **two** times throughput; 2) Extendability, ModuleFormer is more immune to catastrophic forgetting than dense LLMs and can be easily extended with new modules to learn new knowledge that is not included in the training data; 3) Specialisation, finetuning ModuleFormer could specialize a subset of modules to the finetuning task, and the task-unrelated modules could be easily pruned for a lightweight deployment.

# 1 Introduction

While modern Large Language Models (LLMs) have achieved remarkable results and even surpassed human performance on some tasks, it remains inefficient and inflexible. Most LLMs (e.g. Llama, Touvron et al. 2023; Pythia, Biderman et al. 2023; GPT-3, Brown et al. 2020) use all of their parameters during inference and training. We refer to these as dense models. However, previous work has shown that, a large portion of parameters in a neural model can be pruned while still maintaining similar performance [Frankle and Carbin, 2018, Frantar and Alistarh, 2023, LeCun et al., 1989]. Furthermore, LLMs are 'frozen in time' once trained, but many practical use cases require the LLMs to have up-to-date knowledge [Lazaridou et al., 2022].

Furthermore, fine-tuning the entire model for domain adaptation or continual learning is becoming costly and compute-prohibitive as model sizes grow, making it infeasible for users with smaller computational budgets. Updating all parameters also makes the model vulnerable to catastrophic

<sup>\*</sup>Correspondence: yikang.shen@ibm.com

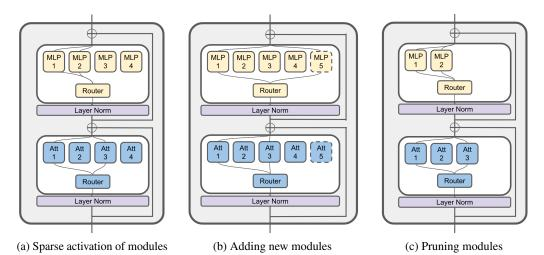


Figure 1: The architecture of ModuleFormer. The sparse activation schema enables high computation efficiency. Adding new modules is simply inserting randomly initialized ones into each layer and then training the new experts and the router on a new dataset. The number and size of new modules can be customized to accommodate different scenarios. Pruning modules involves counting the activation frequency of each module and setting a threshold to remove the least used modules. The percentage of prune could also be customized to achieve a trade of between performance and model size.

forgetting [McCloskey and Cohen, 1989, Aghajanyan et al., 2021]. To this end, lightweight adaptation methods like LoRA that update only a small subset of the original parameters are becoming popular [Hu et al., 2021, Samarakoon and Sim, 2016]. However, our experiments show that such methods can still suffer catastrophic forgetting and are less capable of adapting to a substantially different domain, like a new language.

Modularity could be a good solution for LLMs to address the aforementioned issues. A modular model could have several benefits: 1) the model could activate a subset of module conditions on the input or task, thus using less computation than densely activating the entire model; 2) given a domain or task, a subset of domain/task-related modules could be assembled to form a new lightweight model; 3) the model could be easily extended with new modules for domain adaption or continual learning; 4) the model could be more immune to catastrophic forgetting because only the input-related modules are updated during the model fine-tuning.

The notion of neural network modules is not new. Andreas et al. [2016] proposes Neural Module Networks (NMN) for visual question-answering tasks. NMN has limited practicality because it requires intensive domain knowledge to assign a predefined functionality for each neural module and combines these modules with respect to the internal structure of the input question. DEMIX [Gururangan et al., 2021] and Mod-Squad [Chen et al., 2022] propose to leverage Sparse Mixture of Experts [SMoEs, Shazeer et al. 2017] to combine modularity with the Transformer architecture. While experts in SMoE are similar to the modules in NMN, the drawback of SMoE is the lack of established methods to manipulate experts, including selecting experts for a specific task and adding new experts for domain adaptation. To solve this problem, DEMIX and Mod-Squad use curated training data to learn the functionality of each expert. However, curated data is always hard to obtain and scale up.

This paper argues that modularity can emerge from language model pretraining with uncurated data. We propose a new modular architecture, MODULEFORMER (Fig. 1a), and the associated methods for module manipulation. ModuleFormer comprises FFD modules and a novel stick-breaking attention mechanism, and a new mutual information loss that balances the load of different modules. Furthermore, we demonstrate inserting new modules (Fig. 1b), and expert pruning (Fig. 1c) can be done in ModuleFormer. To enable pruning, we introduce a new load concentration loss to select and specialize a subset of modules on a given task. Our experiment result shows the promising abilities of ModuleFormer: 1) It achieves the same performance as dense LLMs with lower latency (50%) and a smaller memory footprint; thus, it could process more than 2 times the number of tokens per second; 2) It is less susceptible to catastrophic forgetting after finetuning the entire model on a new domain, and it could also be easily extended with new modules to learn a new language; 3) It can be

finetuned on a downstream task to specialize a subset of modules on the task and the unused modules can be pruned without sacrificing performance.

## 2 Related Work

**Pretrained Language Models and finetuning.** Pretraining is crucial for attaining good results on NLP tasks. In previous transfer-learning regimes, the *de facto* standard was to finetune a pretrained model on a downstream task, updating all its parameters [Devlin et al., 2018]. With the increasing scale of language models [Radford et al., 2019, Brown et al., 2020, Chowdhery et al., 2022], this procedure has become increasingly difficult for researchers without similar computing resources to the research groups that trained them. As a result, prompting and prompt engineering became the go-to method for NLP researchers to leverage the capabilities of these LLMs to solve their task [Brown et al., 2020]. Alternatively, methods that adapt only a subset of parameters grew in popularity [Houlsby et al., 2019, Rebuffi et al., 2017, Lin et al., 2020]. *Low-rank adaptation* (LoRA, Hu et al. 2021) is a popular method being used in a wide variety of models. We show that LoRA, while effective for small adaptations to LLMs for specific tasks, fail to perform as well if tasked to learn a different language.

**Sparse Mixture of Experts for Modularity** SMoE methods for sparse conditional computation was introduced in Shazeer et al. [2017], primarily with the goal of scaling up models. Fedus et al. [2021] used this property to great effect to train the Switch Transformer, sharding the different experts to different compute nodes to fully leverage distributed training regimes. Our goal, however, is to leverage SMoEs for the purpose of *modularity*. The notion of modularity in neural models is not new. Previous works have proposed several ways to introduce modularity to neural network models. Andreas et al. [2016] introduces the Neural Module Network (NMN) for visual question-answering tasks. An NMN is composed of several predefined neural network modules. Each module has a clear definition of its functionality. These modules are dynamically assembled for different instances of a reasoning task. But NMN requires highly curated data with expert labels, and the number of predefined modules is task-specific, thus limiting its application to other tasks.

DEMIX [Gururangan et al., 2021] combines the SMoE with modular schema. It proposes to train different feedforward experts for different domains, with each feedforward expert functioning as a module with specific domain knowledge. However, DEMIX is pretrained on curated data with domain labels, whereas the state-of-the-art LLMs are trained on large-scale domain-agnostic data. Furthermore, when the input domain is unknown, the inference cost of Demix linearly increases with the number of modules.

**Length-extrapolation in Attention** Position embeddings introduced in Vaswani et al. [2017] used sinusoidal embeddings to represent positions in the sentence. This should allow the key-query interactions to extrapolate to positions unseen during training, but this is unfortunately not the case in practice [Press et al., 2021]. Efforts have been made to improve the extrapolation capabilities of position embeddings [Su et al., 2021, Sun et al., 2022].

In ModuleFormer, we encode positional information without positional embeddings. Our method can be considered as a simplification of Geometric Attention [Csordás et al., 2021]. This formulation, also known as *stick-breaking* after this formulation of the Dirichlet process, has been used in different settings in deep learning [Dehghani et al., 2018, Banino et al., 2021, Graves, 2016, Tan and Sim, 2016]. While ALiBi [Press et al., 2021] also biases toward recent time steps, ALiBi can inhibit attending on terms further away, as the positional bias overwhelms the content attention scores, whereas stick-breaking attention does not have the same issue.

**Continual Learning** Prior work has demonstrated the advantages of continual learning [Alsentzer et al., 2019, Chakrabarty et al., 2019, Lee et al., 2020, Beltagy et al., 2019]. When data that was previously used in training is available, joint training [Caruana, 1997] is known to be the most straightforward method with the best performance [Li and Hoiem, 2017]. For lifelong learning (i.e. previously trained data is not available), the newly trained network tends to forget knowledge learned in the previously trained tasks. This is known as *catastrophic forgetting* [McCloskey and Cohen, 1989]. To overcome this phenomenon, Kirkpatrick et al. [2017] proposed a regularization method. Munkhdalai and Yu [2017], Beaulieu et al. [2020] learns to perform lifelong learning through meta-learning. These approaches are orthogonal to methods like DEMIX-dapt [Gururangan et al., 2021] and ModuleFormer, and can be combined with these methods. However, DEMIX-dapt belongs

to the *duplicated and fine-tuned* category in the taxonomy introduced by Li and Hoiem [2017], where a model is duplicated several times for each task. This causes great inconvenience when performing inference on domain-agnostic data.

**Neural Network Pruning** Neural Network Pruning eliminates redundant parameters and structure to accelerate inference in neural networks. Previous work has focused more on structured model pruning [Li et al., 2016, He et al., 2017]. These pruned models often benefit from additional finetuning to achieve improved performance. However, other recent work show that compressed models can be trained from scratch to achieve comparable performance, eliminating the need for the reliance on fine-tuning [Liu et al., 2018, Wang et al., 2020]. One way pruning is simplified in SMoE-based models is to prune off entire experts, without significantly changing model architecture. However, previous SMoE-based large language models [Shazeer et al., 2017, Lepikhin et al., 2020, Fedus et al., 2021] have been trained with load balancing losses which forces the model to use every expert. As a result, pruning experts is more likely to lead to sacrifices in performance. We propose the load concentration loss that biases the model towards using fewer modules during adaptation or finetuning to alleviate this problem.

### **3** Model Architecture

#### 3.1 Preliminary: Mixture of Experts

A Mixture of Experts (MoE) layer comprises N modules  $f_1, \ldots, f_N$  and a router  $g(m | \mathbf{x})$ . Given an input  $\mathbf{x}$  to the MoE layer, the router predicts a probability distribution over the N modules. Of these, we select the top k experts. When k < N, we are using a Sparse Mixture of Experts (SMoE, Shazeer et al. 2017). In this paper, we use an MLP to model the router

$$g(m \mid \mathbf{x}) = \operatorname{Top} k\left(\frac{e^{h(\mathbf{x})_i}}{\sum e^{h(\mathbf{x})_j}}\right),\tag{1}$$

$$h(\mathbf{x}) = \mathbf{A} \operatorname{ReLU}(\mathbf{B}\mathbf{x}),\tag{2}$$

where  $h(\mathbf{x})$  is modeled by an MLP,  $\mathbf{A}$  is the expert embedding matrix of shape  $(N, D_{\text{rtr}})$ ,  $\mathbf{B}$  is the input projection matrix of shape  $(D_{\text{rtr}}, D_{\text{emb}})$ , Topk is the operator that sets all gates to zero except the top k gates. The final output of the SMoE is then given by  $y = \sum_{m=1}^{N} g(m \mid \mathbf{x}) \cdot f_m(\mathbf{x})$ . When  $g(m \mid \mathbf{x}) = 0$ ,  $f_m(\mathbf{x})$  will not need to be evaluated, thus reducing computation cost during training and inference.

Compared to a standard transformer decoder block, a ModuleFormer block replaces the Feed-forward layer (FFD) with a SMoE layer and the self-attention layer with a Mixture of Attention heads (MoA) layer inspired by Zhang et al. [2022]. Each SMoE layer can be described by a 3-tuple,  $(N_{\rm ffd}, k, D_{\rm ffd})$ , with  $N_{\rm ffd}$  as the number of FFD modules, k is the parameter in the top-k operation, and  $D_{\rm ffd}$  is the dimension of the hidden layer inside each module. Like the MoE layer, an MoA layer has  $N_{\rm att}$  attention modules and activates the top-k modules for each input. Unlike Zhang et al. [2022], we introduce a new stick-breaking self-attention module.

#### 3.2 Stick-breaking Self-Attention head

The stick-breaking self-attention is designed for the Transformer decoder to model the attention of each token  $\mathbf{x}_t$  to previous tokens  $\mathbf{x}_{< t}$ . It uses the stick-breaking process view of the Dirichlet process to model the attention distribution instead of the softmax in a standard attention layer. The motivation to pay attention to the latest matching tokens. It can also be considered a simplification of the geometric attention proposed in Csordás et al. [2021].

Given an input vector sequence of t time steps  $\mathbf{x}_1, \mathbf{x}_2, ..., \mathbf{x}_t$ , each input is projected to a sequence of key vectors  $\mathbf{k}_1, \mathbf{k}_2, ..., \mathbf{k}_t$  and a sequence of value vectors  $\mathbf{v}_1, \mathbf{v}_2, ..., \mathbf{v}_t$ . To compute the attention of time step t, the input  $\mathbf{x}_t$  is projected to a query vector  $\mathbf{q}_t = \mathbf{W}_q \mathbf{x}_t$ , where  $\mathbf{W}_q$  is the query projection matrix. For all previous steps and the current step  $i \leq t$ , we compute the probability that the key at time step i matches the query at time step t:

$$\beta_{i,t} = \operatorname{sigmoid}(\mathbf{k}_i^{\mathsf{T}} \mathbf{q}_t). \tag{3}$$

To get the attention weights of the most recent matching key, we use the stick-breaking process:

$$p_{i,t} = \beta_{i,t} \prod_{i < j \le t} (1 - \beta_{j,t}).$$
 (4)

Note that  $\sum_{i} p_{i,t} \leq 1$ , and sums to 1 given a sufficiently long context (See Appendix A). Further, as in Csordás et al. [2021], this can be efficiently computed with a combination of cumulative sums in log-space. Based on the attention distribution  $p_{i,t}$ , we can compute the attention output as:

$$\mathbf{o}_t = \mathbf{W}_o^\mathsf{T} \sum_{i \le t} p_{i,t} \mathbf{v}_i,\tag{5}$$

where  $\mathbf{W}_{o}$  is the output projection matrix.

Since Equation 4 selects the latest match token, the stick-breaking attention implicitly encodes position information, negating the need for explicit modeling of position with sinusoidal embeddings or relative position biases, and drastically simplifies length-extrapolation of self-attention. After pre-training on a fixed input length, the model could theoretically process any input length. Like Dai et al. [2019], we also concatenate the key and value from the previous batch to the current batch during pre-training, extending the effective context length from sequence length T to  $N_L T$ , where  $N_L$  is the number of ModuleFormer Blocks.

As in Zhang et al. [2022], each stick-breaking self-attention head is composed of four  $\mathbb{R}^{D_{emb} \times D_{att}}$  matrix  $\mathbf{W}_q, \mathbf{W}_k, \mathbf{W}_v, \mathbf{W}_o$ , where  $D_{att}$  is the attention head dimension,  $\mathbf{W}_k$  and  $\mathbf{W}_v$  are shared by different heads,  $\mathbf{W}_q$  and  $\mathbf{W}_o$  are different across heads. In the case of  $D_{att}$  equal to  $D_{emb}$ , we can set  $\mathbf{W}_k$  and  $\mathbf{W}_v$  to the identity matrix to eliminate the shared parameters between heads.

# **4** Module Manipulation

#### 4.1 Load Balancing during Pretraining

To avoid the SMOEs repeatedly using the same module and wasting the extra capacity in the other modules, it requires various load balancing losses to regulate the training of the router [Shazeer et al., 2017, Fedus et al., 2021]. Mod-Squad [Chen et al., 2022] proposes to maximize the Mutual Information between modules and tasks to balance the load of different experts and build alignment between tasks and experts.

Unlike Chen et al. [2022], we want to maximize the Mutual Information (MI) between tokens and modules:

$$\mathcal{L}_{\mathrm{MI}} = \sum_{\mathbf{x}} \sum_{m} p(m, \mathbf{x}) \log \left( \frac{p(m, \mathbf{x})}{p(m)p(\mathbf{x})} \right).$$
(6)

We assume for simplicity that x is uniform over the set of x in the batch,  $\mathcal{X}$ , and therefore  $p(\mathbf{x}) = \frac{1}{\mathcal{X}}$ . After removing all constant components, we can simplify the MI loss to be the difference between the entropy of p(m) and the conditional entropy of  $p(m | \mathbf{x})$ :

$$\mathcal{L}_{\mathrm{MI}} = \underbrace{\sum_{m=1}^{N} p(m) \log p(m)}_{-H(m)} - \frac{1}{|\mathcal{X}|} \sum_{\mathbf{x} \in \mathcal{X}} \underbrace{\sum_{m=1}^{N} g(m \mid \mathbf{x}) \log g(m \mid \mathbf{x})}_{H(m \mid \mathbf{x})}, \tag{7}$$

where  $p(m) = \sum_{\mathbf{x}} g(m|\mathbf{x})p(\mathbf{x})$ ,  $p(\mathbf{x})$  is the probability of each token inside the batch, H(m) is the entropy of modules' marginal distribution,  $H(m | \mathbf{x})$  is the entropy the modules' probability condition on input  $\mathbf{x}$ ,  $|\mathcal{X}|$  is the number of tokens. For a minibatch of size B with length T, the number of tokens is  $|\mathcal{X}| = BT$ , and the token probability is  $p(x) = 1/|\mathcal{X}|$ . Intuitively, the MI loss maximizes the modules' marginal distribution and minimizes the conditional distribution of modules given an input  $\mathbf{x}$ . It balances the load of each expert across the entire batch (maximize H(m)), but also encourages each input  $\mathbf{x}$  to concentrate their gating probability to fewer modules (minimize  $H(m | \mathbf{x})$ ).

Table 1: Language Model Hyperparameters

| Model      | D <sub>emb</sub> | $N_{\rm layer}$ | $N_{\rm att}$ | $D_{\rm att}$ | $N_{\rm ffd}$ | $D_{\rm ffd}$ | Topk | total<br>params | active<br>params |
|------------|------------------|-----------------|---------------|---------------|---------------|---------------|------|-----------------|------------------|
| MoLM-4B-K2 | 1024             | 24              | 16            | 1024          | 32            | 2048          | 2    | 4B              | 350M             |
| MoLM-4B-K4 | 1024             | 24              | 16            | 1024          | 32            | 2048          | 4    | 4B              | 700M             |
| MoLM-8B-K2 | 1024             | 48              | 16            | 1024          | 32            | 2048          | 2    | 8B              | 700M             |

#### 4.2 Load Concentration during Finetuning

While we want to maximize the use of each expert during pretraining, we want to hone in on the modules used for specific downstream tasks. This way, we can remove unused modules and reduce the number of parameters for the finetuned model. To concentrate the load on fewer experts, we minimize the marginal entropy instead,

$$\mathcal{L}_{\text{entropy}} = H(m) = -\sum_{m=1}^{N} p(m) \log p(m),$$
(8)

encouraging the model to use fewer experts. After fine-tuning, we can count the module frequency  $f_m$  used on the training or validation sets. The  $f_m$  represents the importance of module m for this task. We can easily prune the model by removing experts with  $f_m$  less than a certain threshold.

#### 4.3 Inserting new Modules for Continual Learning

For modularized models, inserting new modules is a straightforward and parameter-efficient method to learn new knowledge without fine-tuning the entire model. When inserting  $N_{new}$  randomly initialized modules to each layer, we also extend the module embedding layer **A** in the router (Eq. 2) with a new matrix **A**' of shape  $(N_{new}, D_{rtr})$ . Hence the new routing function can be written as:

$$h'(\mathbf{x}) = \begin{bmatrix} \mathbf{A} \\ \mathbf{A}' \end{bmatrix} \text{ ReLU}(\mathbf{B}\mathbf{x}).$$
(9)

Since the parameters in previous modules are frozen during fine-tuning. Continual learning with new modules could largely avoid the catastrophic forgetting problem. However, catastrophic forgetting could still affect the router. When the new modules are trained on a new domain, and the router mistakenly routes input from the old domain to the new expert, the model suffers catastrophic forgetting. To avoid this, we regularize the router to avoid catastrophic forgetting and propose two variants of training strategies for the router:

**Variant 1. Fully Trainable.** The routing gates are fully trainable, where A and B are initialized with the pretrained parameters, A' is randomly initialized. This variant is designed for joint training (Section 5.2), where previously trained data is mixed into the continuous training data.

**Variant 2. Partially Trainable.** We freeze A and B, and only left A' trainable. This variant is designed for lifelong training (Section 5.2) without any use of previously trained data. To avoid catastrophic forgetting in this setting, we introduce *routing regularization*. Since a larger magnitude of A' corresponds to a higher probability of the new experts being on top, restricting the norm of A' can be a useful method to limit the usage of new experts. Specifically, a loss is applied to A':

$$\mathcal{L}_{\text{rout\_reg}} = \left| \left| \mathbf{A}' \right| \right|^2.$$
(10)

Unlike classical regularization approaches for continual learning such as decay or L2 Loss which have been pointed out to be defective [Lesort et al., 2019], our routing regularization doesn't restrict capacity of experts, but only restricts global tendency of usage of new experts.

### **5** Experiments

#### 5.1 Language Modeling

**Pretraining** We pretrained three different versions of the ModuleFormer Language Model (MoLM). The hyperparameters of different models are charted in Table 1. These models are pretrained on

Table 2: Inference Speed and Zero-shot performance. We measure the end-to-end latency and peak memory consumption for an input of batch size 32 and length 1024 on an A100 80GB GPU. We also measure the throughput of each model when the GPU memory is fit with the maximum number of 1024-token sequences.

|                   | Latency<br>ms | Memory<br>GB | Throughput<br>tokens/sec | Hellaswag | PIQA  | ARC-e<br>acc | ARC-c | OBQA |
|-------------------|---------------|--------------|--------------------------|-----------|-------|--------------|-------|------|
| Pythia 410M       | 554           | 25           | 59594                    | 33.72     | 66.70 | 51.89        | 21.42 | 18.2 |
| GPT-Neo 1.3B      | 991           | 23           | 32857                    | 38.66     | 71.11 | 56.19        | 23.12 | 21.4 |
| Pythia 1.4B       | 918           | 42           | 35559                    | 40.41     | 70.84 | 60.52        | 26.11 | 22.2 |
| <b>MoLM-4B-K2</b> | 497           | 27           | 71017                    | 39.21     | 70.13 | 56.44        | 23.55 | 20.8 |
| GPT-Neo 2.7B      | 1737          | 35           | 18788                    | 42.71     | 72.2  | 61.07        | 27.47 | 23.2 |
| Pythia 2.8B       | 2111          | 70           | 15522                    | 45.34     | 73.99 | 64.35        | 29.35 | 23.8 |
| <b>MoLM-4B-K4</b> | 863           | 27           | 39931                    | 42.20     | 73.01 | 60.82        | 25.94 | 22.6 |
| <b>MoLM-8B-K2</b> | 939           | 38           | 37419                    | 43.33     | 72.91 | 62.46        | 27.90 | 23.8 |

Table 3: Few Shot, Code Generation, and Language Modeling performance.

|   |                               |                                  |                                  | -                            | -                               | 01                               |                                  |
|---|-------------------------------|----------------------------------|----------------------------------|------------------------------|---------------------------------|----------------------------------|----------------------------------|
|   | 0-shot                        | TriviaQA<br>1-shot               | 5-shot                           | Huma<br>  k=1                | nEval pas<br>k=10               | ss@k [%]<br>k=100                | Wikitext<br>PPL                  |
| Pythia 410M   | 2.32                          | 5.02                             | 6.42                             | 1.20                         | 3.85                            | 9.98                             | 20.09                            |
| GPT-Neo 1.3B<br>Pythia 1.4B<br><b>MoLM-4B-K2</b>                      | 5.24<br>5.30<br>5.40          | 8.01<br>9.87<br>11.12            | 9.74<br>12.84<br>13.70           | 3.62<br>2.19<br>3.04         | 6.87<br>7.31<br>6.99            | 14.50<br>14.33<br>13.79          | 16.16<br>14.71<br>15.15          |
| GPT-Neo 2.7B<br>Pythia 2.8B<br><b>MoLM-4B-K4</b><br><b>MoLM-8B-K2</b> | 4.82<br>7.38<br>9.07<br>11.47 | 11.23<br>15.58<br>14.24<br>16.73 | 13.67<br>18.98<br>16.49<br>20.75 | 4.89<br>4.91<br>5.50<br>5.51 | 9.54<br>11.76<br>10.65<br>12.58 | 17.90<br>21.54<br>20.27<br>20.40 | 13.93<br>12.68<br>13.20<br>12.97 |

the Pile corpus [Gao et al., 2020], whose training corpus contains roughly 300 billion tokens. We tokenize the corpus with the Codegen tokenizer [Nijkamp et al., 2022]. All models are trained with the AdamW optimizer [Loshchilov and Hutter, 2017] with a maximum learning rate of 3e-4. We use a cosine learning rate schedule with a warmup of 3 billion tokens. The initial and final learning rate is equal to 10% of the maximal learning rate, with a weight decay of 0.01 and gradient clipping of 1.0. Each training batch is about 3 million tokens, and the sequence length is 512 tokens. Like the Transformer-XL [Dai et al., 2019], we also concatenate the attention key and value of the previous batch to the current batch, resulting in a context length of 1024. We optimize the training efficiency with Pytorch Fully Sharded Data Parallel (FSDP). It takes 48 A100 GPUs with 80GB of RAM and 6 days to train the MoLM-4B-K2 model. More pre-training details can be found in Appendix B.

**Evaluation Settings** In keeping with previous work, we report results on a total of 8 tasks, including 0-shot, few-shot, language modeling, and code generation tasks. We compare MoLM with other open-source language models of similar computations, size, and training data, including Pythia [Biderman et al., 2023] and GPT-Neo [Gao et al., 2020]. All three families of models are trained on the Pile dataset, which allows us to focus on the comparison of the model architecture.

We use the Language Model Evaluation Harness<sup>2</sup> to evaluate language models on zero-shot, few-shot, and language modeling tasks. For the zero-shot and few-shot tasks, the objective is to select the most appropriate completion among a set of given options based on a provided context. We select the completion with the highest likelihood given the provided context. For language modeling, we test on the Wikitext dataset. The objective is to minimize the perplexity of the next token prediction. For code generation, we evaluate models on the HumanEval dataset [Chen et al., 2021]. HumanEval contains 164 hand-written Python programming problems. The model needs to complete a function given the task description prompt such that it can pass all provided test cases.

**Results** Table 2 and Table 3 show the performance of MoLM and baseline language models on common sense reasoning, closed-book question answering, and code generation benchmarks. Overall, MoLM-4B-K2 model achieves comparable performance with dense models of around 1.3 billion

<sup>&</sup>lt;sup>2</sup>https://github.com/EleutherAI/lm-evaluation-harness

|                            | Model   | Trainable<br>Params  | Continual 7<br>en                      | Fraining (de)<br>de                            | Continual 7<br>en                              | Fraining (vi)<br>vi                            |
|----------------------------|---|----------------------|--|--|--|--|
| Freeze All                 | GPT-Neo-2.7B<br><b>MoLM-4B-K4</b>                 | 0<br>0               | 78.6<br><b>80.9</b>                    | 64.5<br><b>67.8</b>                            | 78.6<br><b>80.9</b>                            | <b>58.9</b><br>58.4                            |
| Fully Tuned                | GPT-Neo-2.7B<br><b>MoLM-4B-K4</b>                 | 2.7B<br>4B           | 75.1(-3.5)<br><b>80.1</b> (-0.8)       | 71.0(+6.5)<br><b>71.5</b> (+3.7)               | 75.1(-3.5)<br><b>80.1</b> (-0.8)               | 66.0(+7.1)<br><b>67.9</b> (+9.5)               |
| LoRA<br>Insert New Experts | GPT-Neo-2.7B<br>GPT-Neo-2.7B<br><b>MoLM-4B-K4</b> | 152M<br>261M<br>266M | 75.1(-3.5)<br>75.2(-3.4)<br>79.2(-1.7) | 66.7(+2.2)<br>67.0(+2.5)<br><b>70.8</b> (+3.0) | 74.4(-4.2)<br>74.9(-3.7)<br><b>79.4</b> (-1.5) | 62.0(+3.1)<br>62.6(+3.7)<br><b>66.2</b> (+7.8) |

Table 4: Continual Joint Pre-Training Result (accuracy↑).

Table 5: Continual Lifelong Pre-Training Result (accuracy↑).

|                    | Model        | Trainable<br>Params | Regularization    | Continual 7<br>en  | Fraining (vi)<br>vi |
|--------------------|--------------|---------------------|-------------------|--------------------|---------------------|
| LoRA               | GPT-Neo-2.7B | 24M                 | N/A               | 69.3(-9.3)         | 57.5(-1.4)          |
|                    | GPT-Neo-2.7B | 133M                | 0.25 Weight Decay | 69.9(-8.7)         | 57.8(-0.6)          |
|                    | GPT-Neo-2.7B | 133M                | N/A               | 70.3(-8.3)         | 59.8(+1.4)          |
| Insert New Experts | MoLM-4B-K4   | 151M                | N/A               | 74.5(-6.4)         | <b>68.0</b> (+9.6)  |
|                    | MoLM-4B-K4   | 151M                | 0.25 Rout Reg     | 76.0(-4.9)         | 64.8(+6.4)          |
|                    | MoLM-4B-K4   | 151M                | 0.50 Rout Reg     | 76.3(-4.6)         | 64.5(+6.1)          |
|                    | MoLM-4B-K4   | 151M                | 1.00 Rout Reg     | <b>78.7</b> (-2.2) | 63.0(+4.6)          |

parameters, MoLM-4B-K4 and MoLM-8B-K2 model achieve comparable performance with dense models of around 2.7 billion parameters. Thanks to its sparse computation schema, MoLM only uses around 25% active parameters per token compared to its dense counterpart. Consequently, it reduces the latency to 50% while having lower peak memory usage, and also increases the throughput by 2 times when the GPU memory of fully occupied.

## 5.2 Learning New Knowledge with New Modules

**Experiment Settings** In this section, we study two experiment settings: continual joint pre-training (Section 5.2) and continual lifelong pre-training (Section 5.2). The difference lies in the presence or absence of English texts. For both settings, we continually pre-train ModuleFormer and GPT-Neo through language model task on CC-100 Corpus [Wenzek et al., 2020, Conneau et al., 2020]. To evaluate quality, we employ the mLAMA benchmark [Kassner et al., 2021] with the zero-shot method introduced by XGLM [Lin et al., 2022] and mGPT [Shliazhko et al., 2022]. More details can be found in Appendix C.

**Continual Joint Pre-Training** In this part, we perform continual pre-training on models with joint training. Specifically, we mixed English and a new language to form a new training corpus, and kept the embedding layer trainable. Joint Training [Caruana, 1997] is a well-known method for multitask learning that demonstrates proficiency in both old and new tasks [Chen and Liu, 2018]. However, it often creates negative interference between different tasks [Gupta et al., 2022].

Table 4 presents the results obtained from the continually trained models. The table reveals the following findings: 1) Consistent with previous studies [Gupta et al., 2022], we observed that sparse models experience less interference, ultimately leading to better fully tuned performance; 2) In terms of efficient tuning, our proposed ModuleFormer also demonstrates consistently better results compared to the baseline. This suggests that low interference comes mainly from the sparse architecture rather than a large number of trainable parameters.

**Continual Lifelong Pre-Training** For these experiments, the models are trained only on new language texts. Abraham and Robins [2005] proposed the stability-plasticity dilemma that explains a difficult challenge for models: 1) models should have high plasticity to learn a new language, 2) models must possess exceptional stability, considering it would not be exposed to any English tokens through the numerous training iterations.

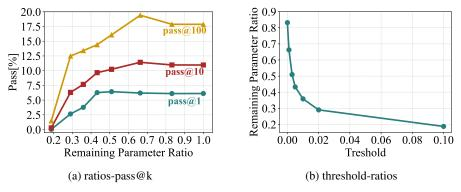


Figure 2: Performance after Pruning on the HumanEval Dataset.

Table 5 shows the results of the LoRA baseline and our method with different weights of the routing regularization loss. Our ModuleFormer exhibits a strong ability to balance and trade-off stability-plasticity with the help of the routing regularization loss. When we restrict the usage of new experts by increasing the loss weight, the model gains stability and loss in plasticity. In contrast, fine-tuning GPT-Neo with LoRA falls behind on both stability and plasticity. Comparing tuning 133M trainable parameters (high rank LoRA), the two ways to restrict plasticity (low rank LoRA and vanilla regularization) do not improve stability at all.

### 5.3 Finetuning and Pruning Modules

In this section, we demonstrate that our model can be pruned to create a task-specialized model that is smaller in size without compromising its performance.

**Finetuning** We finetune our pretrained model on the Python generation tasks. We first create the 15B token subset of the GitHub-code-clean dataset [Tunstall et al., 2022] that only contains Python code. Then we finetune the MoLM-4B-K2 model on the dataset for 2 epochs with the load concentration loss introduced in Section 4.2. The weight for load concentration loss is 0.001. More details for finetuning can be found in Appendix D.

**Pruning** After finetuning, we evaluated our model on a small hold-out evaluation set randomly sampled from the fine-tuning dataset. We count the activation frequency of each expert on the evaluation set, then normalize the frequency by dividing the maximum frequency inside each layer. After that, we set a threshold  $\tau$  and pruned all the modules whose normalized frequency fell below the threshold.

**Evaluation** We test our Pruned MoLM-4B-K2 Model on the HumanEval dataset Chen et al. [2021]. Figure 2a illustrates the correlation between pass@k metrics and the remaining parameter ratios. Figure 2b shows the association between the remaining parameter ratios and the threshold.

We observe that: 1) Pruning unnecessary modules does not significantly impact the results. We can prune 40% to 50% of the parameters without sacrificing performance. On the contrary, appropriate pruning (33%) enables the finetuned model to perform better on the task. 2) There are significant disparities in the distribution of modules, with around half of the modules' activation frequency being less than 0.3% of the most frequently used experts. This result shows the effectiveness of our load concentration loss. More finetuning results can be found in Appendix D.

# 6 Conclusion and Limitations

**Conclusion** In this paper, we propose a new modular architecture, ModuleFormer, and its associated methods for module manipulation. ModuleFormer includes several new components: a new stick-breaking attention heads, a new mutual information load balancing loss for pretraining, and a new load concentration loss for finetuning. Based on ModuleFormer, we pretrained a new language model, MoLM. Our experiment result shows the promising abilities of MoLM: 1) It achieves the same performance as dense LLMs with lower latency (50%) and a smaller memory footprint; thus,

it improves the throughput to more than 2 times; 2) It is less susceptible to catastrophic forgetting after finetuning the entire model on a new domain, and it could also be easily extended with new modules to learn a new language; 3) It can be finetuned on a downstream task to specialize a subset of modules on the task and the unused modules can be pruned without sacrificing the performance.

**Limitations** Although it is more efficient, the MoLM uses more parameters to achieve performance comparable to dense models. We believe this is due to the optimization difficulty caused by the discrete gating decision in SMoE. How optimal gating can be learned remains an open question.

## References

- Wickliffe C Abraham and Anthony Robins. Memory retention-the synaptic stability versus plasticity dilemma. *Trends in neurosciences*, 28(2):73–78, 2005.
- Armen Aghajanyan, Anchit Gupta, Akshat Shrivastava, Xilun Chen, Luke Zettlemoyer, and Sonal Gupta. Muppet: Massive multi-task representations with pre-finetuning. arXiv preprint arXiv:2101.11038, 2021.
- Emily Alsentzer, John Murphy, William Boag, Wei-Hung Weng, Di Jindi, Tristan Naumann, and Matthew McDermott. Publicly available clinical BERT embeddings. In *Proceedings of the 2nd Clinical Natural Language Processing Workshop*, pages 72–78, Minneapolis, Minnesota, USA, June 2019. Association for Computational Linguistics. doi: 10.18653/v1/W19-1909. URL https://aclanthology.org/W19-1909.
- Jacob Andreas, Marcus Rohrbach, Trevor Darrell, and Dan Klein. Neural module networks. In *Proceedings of the IEEE conference on computer vision and pattern recognition*, pages 39–48, 2016.
- Andrea Banino, Jan Balaguer, and Charles Blundell. Pondernet: Learning to ponder. arXiv preprint arXiv:2107.05407, 2021.
- Shawn Beaulieu, Lapo Frati, Thomas Miconi, Joel Lehman, Kenneth O Stanley, Jeff Clune, and Nick Cheney. Learning to continually learn. *arXiv preprint arXiv:2002.09571*, 2020.
- Iz Beltagy, Kyle Lo, and Arman Cohan. Scibert: A pretrained language model for scientific text. *arXiv preprint arXiv:1903.10676*, 2019.
- Stella Biderman, Hailey Schoelkopf, Quentin Anthony, Herbie Bradley, Kyle O'Brien, Eric Hallahan, Mohammad Aflah Khan, Shivanshu Purohit, USVSN Sai Prashanth, Edward Raff, et al. Pythia: A suite for analyzing large language models across training and scaling. arXiv preprint arXiv:2304.01373, 2023.
- Tom Brown, Benjamin Mann, Nick Ryder, Melanie Subbiah, Jared D Kaplan, Prafulla Dhariwal, Arvind Neelakantan, Pranav Shyam, Girish Sastry, Amanda Askell, et al. Language models are few-shot learners. *Advances in neural information processing systems*, 33:1877–1901, 2020.
- Rich Caruana. Multitask learning. Machine learning, 28:41-75, 1997.
- Tuhin Chakrabarty, Christopher Hidey, and Kathy McKeown. IMHO fine-tuning improves claim detection. In Proceedings of the 2019 Conference of the North American Chapter of the Association for Computational Linguistics: Human Language Technologies, Volume 1 (Long and Short Papers), pages 558–563, Minneapolis, Minnesota, June 2019. Association for Computational Linguistics. doi: 10.18653/v1/N19-1054. URL https://aclanthology.org/N19-1054.
- Mark Chen, Jerry Tworek, Heewoo Jun, Qiming Yuan, Henrique Ponde de Oliveira Pinto, Jared Kaplan, Harri Edwards, Yuri Burda, Nicholas Joseph, Greg Brockman, et al. Evaluating large language models trained on code. *arXiv preprint arXiv:2107.03374*, 2021.
- Zhiyuan Chen and Bing Liu. Continual learning and catastrophic forgetting. In *Lifelong Machine Learning*, pages 55–75. Springer, 2018.
- Zitian Chen, Yikang Shen, Mingyu Ding, Zhenfang Chen, Hengshuang Zhao, Erik Learned-Miller, and Chuang Gan. Mod-squad: Designing mixture of experts as modular multi-task learners. *arXiv preprint arXiv:2212.08066*, 2022.
- Aakanksha Chowdhery, Sharan Narang, Jacob Devlin, Maarten Bosma, Gaurav Mishra, Adam Roberts, Paul Barham, Hyung Won Chung, Charles Sutton, Sebastian Gehrmann, et al. Palm: Scaling language modeling with pathways. arXiv preprint arXiv:2204.02311, 2022.

- Alexis Conneau, Kartikay Khandelwal, Naman Goyal, Vishrav Chaudhary, Guillaume Wenzek, Francisco Guzmán, Edouard Grave, Myle Ott, Luke Zettlemoyer, and Veselin Stoyanov. Unsupervised cross-lingual representation learning at scale. In *Proceedings of the 58th Annual Meeting of the Association for Computational Linguistics*, pages 8440–8451, Online, July 2020. Association for Computational Linguistics. doi: 10.18653/v1/2020.acl-main.747. URL https://aclanthology.org/2020.acl-main.747.
- Róbert Csordás, Kazuki Irie, and Jürgen Schmidhuber. The neural data router: Adaptive control flow in transformers improves systematic generalization. *arXiv preprint arXiv:2110.07732*, 2021.
- Zihang Dai, Zhilin Yang, Yiming Yang, Jaime Carbonell, Quoc V Le, and Ruslan Salakhutdinov. Transformer-xl: Attentive language models beyond a fixed-length context. *arXiv preprint arXiv:1901.02860*, 2019.
- Mostafa Dehghani, Stephan Gouws, Oriol Vinyals, Jakob Uszkoreit, and Łukasz Kaiser. Universal transformers. arXiv preprint arXiv:1807.03819, 2018.
- Jacob Devlin, Ming-Wei Chang, Kenton Lee, and Kristina Toutanova. Bert: Pre-training of deep bidirectional transformers for language understanding. *arXiv preprint arXiv:1810.04805*, 2018.
- William Fedus, Barret Zoph, and Noam Shazeer. Switch transformers: Scaling to trillion parameter models with simple and efficient sparsity, 2021.
- Jonathan Frankle and Michael Carbin. The lottery ticket hypothesis: Finding sparse, trainable neural networks. *arXiv preprint arXiv:1803.03635*, 2018.
- Elias Frantar and Dan Alistarh. Sparsegpt: Massive language models can be accurately pruned in one-shot, 2023.
- Leo Gao, Stella Biderman, Sid Black, Laurence Golding, Travis Hoppe, Charles Foster, Jason Phang, Horace He, Anish Thite, Noa Nabeshima, et al. The pile: An 800gb dataset of diverse text for language modeling. *arXiv preprint arXiv:2101.00027*, 2020.

Alex Graves. Adaptive computation time for recurrent neural networks. arXiv preprint arXiv:1603.08983, 2016.

- Shashank Gupta, Subhabrata Mukherjee, Krishan Subudhi, Eduardo Gonzalez, Damien Jose, Ahmed H Awadallah, and Jianfeng Gao. Sparsely activated mixture-of-experts are robust multi-task learners. *arXiv preprint arXiv:2204.07689*, 2022.
- Suchin Gururangan, Mike Lewis, Ari Holtzman, Noah A Smith, and Luke Zettlemoyer. Demix layers: Disentangling domains for modular language modeling. *arXiv preprint arXiv:2108.05036*, 2021.
- Yihui He, Xiangyu Zhang, and Jian Sun. Channel pruning for accelerating very deep neural networks. In *Proceedings of the IEEE international conference on computer vision*, pages 1389–1397, 2017.
- Neil Houlsby, Andrei Giurgiu, Stanislaw Jastrzebski, Bruna Morrone, Quentin De Laroussilhe, Andrea Gesmundo, Mona Attariyan, and Sylvain Gelly. Parameter-efficient transfer learning for nlp. In *International Conference on Machine Learning*, pages 2790–2799. PMLR, 2019.
- Edward J Hu, Yelong Shen, Phillip Wallis, Zeyuan Allen-Zhu, Yuanzhi Li, Shean Wang, Lu Wang, and Weizhu Chen. Lora: Low-rank adaptation of large language models. *arXiv preprint arXiv:2106.09685*, 2021.
- Nora Kassner, Philipp Dufter, and Hinrich Schütze. Multilingual lama: Investigating knowledge in multilingual pretrained language models. *arXiv preprint arXiv:2102.00894*, 2021.
- James Kirkpatrick, Razvan Pascanu, Neil Rabinowitz, Joel Veness, Guillaume Desjardins, Andrei A Rusu, Kieran Milan, John Quan, Tiago Ramalho, Agnieszka Grabska-Barwinska, et al. Overcoming catastrophic forgetting in neural networks. *Proceedings of the national academy of sciences*, 114(13):3521–3526, 2017.
- Angeliki Lazaridou, Elena Gribovskaya, Wojciech Stokowiec, and Nikolai Grigorev. Internet-augmented language models through few-shot prompting for open-domain question answering. *arXiv preprint arXiv:2203.05115*, 2022.
- Yann LeCun, John Denker, and Sara Solla. Optimal brain damage. Advances in neural information processing systems, 2, 1989.
- Jinhyuk Lee, Wonjin Yoon, Sungdong Kim, Donghyeon Kim, Sunkyu Kim, Chan Ho So, and Jaewoo Kang. Biobert: a pre-trained biomedical language representation model for biomedical text mining. *Bioinformatics*, 36(4):1234–1240, 2020.
- Dmitry Lepikhin, HyoukJoong Lee, Yuanzhong Xu, Dehao Chen, Orhan Firat, Yanping Huang, Maxim Krikun, Noam Shazeer, and Zhifeng Chen. Gshard: Scaling giant models with conditional computation and automatic sharding. arXiv preprint arXiv:2006.16668, 2020.

- Timothée Lesort, Andrei Stoian, and David Filliat. Regularization shortcomings for continual learning. *arXiv* preprint arXiv:1912.03049, 2019.
- Hao Li, Asim Kadav, Igor Durdanovic, Hanan Samet, and Hans Peter Graf. Pruning filters for efficient convnets. arXiv preprint arXiv:1608.08710, 2016.
- Zhizhong Li and Derek Hoiem. Learning without forgetting. *IEEE transactions on pattern analysis and machine intelligence*, 40(12):2935–2947, 2017.
- Xi Victoria Lin, Todor Mihaylov, Mikel Artetxe, Tianlu Wang, Shuohui Chen, Daniel Simig, Myle Ott, Naman Goyal, Shruti Bhosale, Jingfei Du, et al. Few-shot learning with multilingual generative language models. In Proceedings of the 2022 Conference on Empirical Methods in Natural Language Processing, pages 9019–9052, 2022.
- Zhaojiang Lin, Andrea Madotto, and Pascale Fung. Exploring versatile generative language model via parameterefficient transfer learning. arXiv preprint arXiv:2004.03829, 2020.
- Zhuang Liu, Mingjie Sun, Tinghui Zhou, Gao Huang, and Trevor Darrell. Rethinking the value of network pruning. *arXiv preprint arXiv:1810.05270*, 2018.
- Ilya Loshchilov and Frank Hutter. Decoupled weight decay regularization. *arXiv preprint arXiv:1711.05101*, 2017.
- Michael McCloskey and Neal J Cohen. Catastrophic interference in connectionist networks: The sequential learning problem. In *Psychology of learning and motivation*, volume 24, pages 109–165. Elsevier, 1989.
- Tsendsuren Munkhdalai and Hong Yu. Meta networks. In *International conference on machine learning*, pages 2554–2563. PMLR, 2017.
- Erik Nijkamp, Bo Pang, Hiroaki Hayashi, Lifu Tu, Huan Wang, Yingbo Zhou, Silvio Savarese, and Caiming Xiong. Codegen: An open large language model for code with multi-turn program synthesis. *arXiv preprint arXiv:2203.13474*, 2022.
- Ofir Press, Noah A Smith, and Mike Lewis. Train short, test long: Attention with linear biases enables input length extrapolation. *arXiv preprint arXiv:2108.12409*, 2021.
- Alec Radford, Jeffrey Wu, Rewon Child, David Luan, Dario Amodei, Ilya Sutskever, et al. Language models are unsupervised multitask learners. *OpenAI blog*, 1(8):9, 2019.
- Sylvestre-Alvise Rebuffi, Hakan Bilen, and Andrea Vedaldi. Learning multiple visual domains with residual adapters. *Advances in neural information processing systems*, 30, 2017.
- Lahiru Samarakoon and Khe Chai Sim. Low-rank bases for factorized hidden layer adaptation of dnn acoustic models. In 2016 IEEE Spoken Language Technology Workshop (SLT), pages 652–658. IEEE, 2016.
- Noam Shazeer, Azalia Mirhoseini, Krzysztof Maziarz, Andy Davis, Quoc Le, Geoffrey Hinton, and Jeff Dean. Outrageously large neural networks: The sparsely-gated mixture-of-experts layer. *arXiv preprint arXiv:1701.06538*, 2017.
- Oleh Shliazhko, Alena Fenogenova, Maria Tikhonova, Vladislav Mikhailov, Anastasia Kozlova, and Tatiana Shavrina. mgpt: Few-shot learners go multilingual. *arXiv preprint arXiv:2204.07580*, 2022.
- Jianlin Su, Yu Lu, Shengfeng Pan, Ahmed Murtadha, Bo Wen, and Yunfeng Liu. Roformer: Enhanced transformer with rotary position embedding. *arXiv preprint arXiv:2104.09864*, 2021.
- Yutao Sun, Li Dong, Barun Patra, Shuming Ma, Shaohan Huang, Alon Benhaim, Vishrav Chaudhary, Xia Song, and Furu Wei. A length-extrapolatable transformer. *arXiv preprint arXiv:2212.10554*, 2022.
- Shawn Tan and Khe Chai Sim. Towards implicit complexity control using variable-depth deep neural networks for automatic speech recognition. In 2016 IEEE International Conference on Acoustics, Speech and Signal Processing (ICASSP), pages 5965–5969. IEEE, 2016.
- Hugo Touvron, Thibaut Lavril, Gautier Izacard, Xavier Martinet, Marie-Anne Lachaux, Timothée Lacroix, Baptiste Rozière, Naman Goyal, Eric Hambro, Faisal Azhar, et al. Llama: Open and efficient foundation language models. *arXiv preprint arXiv:2302.13971*, 2023.
- Lewis Tunstall, Leandro Von Werra, and Thomas Wolf. *Natural language processing with transformers*. " O'Reilly Media, Inc.", 2022.

- Ashish Vaswani, Noam Shazeer, Niki Parmar, Jakob Uszkoreit, Llion Jones, Aidan N Gomez, Łukasz Kaiser, and Illia Polosukhin. Attention is all you need. Advances in neural information processing systems, 30, 2017.
- Yulong Wang, Xiaolu Zhang, Lingxi Xie, Jun Zhou, Hang Su, Bo Zhang, and Xiaolin Hu. Pruning from scratch. In *Proceedings of the AAAI Conference on Artificial Intelligence*, volume 34, pages 12273–12280, 2020.
- Guillaume Wenzek, Marie-Anne Lachaux, Alexis Conneau, Vishrav Chaudhary, Francisco Guzmán, Armand Joulin, and Edouard Grave. CCNet: Extracting high quality monolingual datasets from web crawl data. In *Proceedings of the Twelfth Language Resources and Evaluation Conference*, pages 4003–4012, Marseille, France, May 2020. European Language Resources Association. ISBN 979-10-95546-34-4. URL https://aclanthology.org/2020.lrec-1.494.
- Xiaofeng Zhang, Yikang Shen, Zeyu Huang, Jie Zhou, Wenge Rong, and Zhang Xiong. Mixture of attention heads: Selecting attention heads per token. *arXiv e-prints*, pages arXiv–2210, 2022.

## A Stick-breaking Self-attention

To restate Equation (4),

$$p_{i,t} = \beta_{i,t} \prod_{i < j \le t} \left(1 - \beta_{j,t}\right) \tag{11}$$

We can view  $p_t$  as a distribution over *i*. The cumulative mass function for attending from timestep *t* to *k* timesteps in the past is then,

$$\sum_{t-k \le i \le t} \left[ \beta_{i,t} \prod_{i < j \le t} (1 - \beta_{j,t}) \right]$$
(12)

$$= \beta_{t,t} + \beta_{t-1,t}(1 - \beta_{t,t}) + \dots + \beta_{t-k,t} \prod_{t-k < j \le t} (1 - \beta_{j,t})$$
(13)

If we let  $\alpha_{i,j} = 1 - \beta_{i,j}$  for all i, j

$$= (1 - \alpha_{t,t}) + (1 - \alpha_{t-1,t}) \alpha_{t,t} + \dots + (1 - \alpha_{t-k,t}) \prod_{t-k < j \le t} \alpha_{j,t}$$
(14)

and by telescoping cancellation,

$$=1-\prod_{t-k\leq j\leq t}\alpha_{j,t}\tag{15}$$

$$=1 - \prod_{t-k \le j \le t} (1 - \beta_{j,t})$$
(16)

Since  $\beta_{j,t} \in (0,1)$ ,  $(1 - \beta_{j,t}) \in (0,1)$ . Therefore, as k increases (longer context window), Equation (12) approaches 1.

# **B** Pretraining Hyperparameters

| Table 6: Pretraining Hyperparameters |       |  |  |  |  |
|--------------------------------------|-------|--|--|--|--|
| Optimizer                            | AdamW |  |  |  |  |
| Maximum Learning Rate                | 3e-4  |  |  |  |  |
| Minimum Learning Rate                | 3e-5  |  |  |  |  |
| Weight Decay                         | 0.01  |  |  |  |  |
| Gradient Clipping                    | 1.0   |  |  |  |  |
| Training Tokens                      | 360B  |  |  |  |  |
| Number of Epochs                     | 1     |  |  |  |  |
| Warmup Tokens                        | 3B    |  |  |  |  |
| Batch Tokens                         | 3M    |  |  |  |  |
| Input Sequence Length                | 512   |  |  |  |  |

## **C** Continual Learning Experiment Details

## C.1 Dataset Details

CC-100 [Wenzek et al., 2020, Conneau et al., 2020] is a multilingual corpus that collects texts from CommonCrawl in 100 languages. For joint training setting, we incorporate newly learned languages along with English texts at a ratio of 4:1. Additionally, in order to demonstrate our efficiency, we limit our training to only 6 billion tokens.

### C.2 Benchmark Details

The benchmark, mLAMA [Kassner et al., 2021] offers fill-in-the-blank questions that require comprehensive knowledge, such as birthplace, capital city, and so on. As previous works, we randomly replaced the blank with two incorrect answers among all candidates in mLAMA to test whether the correct sentence is the most unperplexed one.

#### C.3 Baselines Details

**GPT-Neo** [Gao et al., 2020] is a GPT-2 like large language dense model, pretrained on the pile [Gao et al., 2020], the same corpus we used.

**LoRA** [Hu et al., 2021] is a state-of-the-art method for parameter-efficient large language models adaptation. In practice, the rank in the LoRA method is frequently referred to using small numbers, such as 16 or 32. In our experiment, we employ LoRA in both a small and medium rank setting to regulate the number of trainable parameters. Specifically, for GPT-Neo-1.3B, the two settings correspond to r = 32 and r = 180, respectively. For GPT-Neo-2.7B, the two settings correspond to r = 16 and r = 90, respectively.

#### C.4 Continual Training Hyperparameters

| Training Tokens         | 6B       |
|-------------------------|----------|
| Number of Epochs        | 1        |
| Warmup Tokens           | 3B       |
| Batch Tokens            | 327680   |
| Learning Rate           | 3e-4     |
| Learning Rate Scheduler | Constant |

| Table 7: | Continual | Training | Hyperparameters |
|----------|-----------|----------|-----------------|
|----------|-----------|----------|-----------------|

## **D** Finetuning and Pruning

#### **D.1** Finetuning Hyperparameters

| Finetuning Hyperparameters |          |  |  |  |
|----------------------------|----------|--|--|--|
| Finetuning tokens          | 15B      |  |  |  |
| Number of Epochs           | 2        |  |  |  |
| Warmup Tokens              | 3B       |  |  |  |
| Batch tokens               | 1.5M     |  |  |  |
| Learning Rate              | 5e-5     |  |  |  |
| Learning Rate Scheduler    | Constant |  |  |  |

# **D.2** Additional Pruning Results

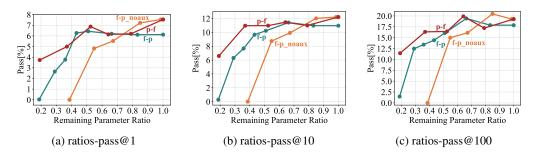


Figure 3: Performance of different pruning methods on the HumanEval Dataset. The f-p is MoLM-4B-K2 finetuned with load concentration loss and then pruned with expert frequency. The f-p\_noaux is MoLM-4B-K2 finetuned without load concentration loss and then pruned with expert frequency. The p-f is MoLM-4B-K2 pruned with expert frequency and then finetuned without load concentration loss.

Fig. 3 shows the performance of MoLM with and without the load concentration loss. It suggests that applying the load concentration loss could help the model achieve a better pruning ratio while slightly decreasing the peak performance. The figure also shows the performance of first pruning and

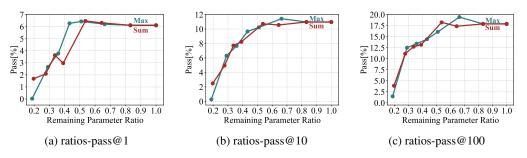


Figure 4: Performances of different pruning methods. *Max* means that the expert frequency is normalized with the maximum frequency inside each layer. *Sum* means that the expert frequency is normalized with the total activation frequency of each layer.

then fine-tuning. This experiment results show that our model can be trained once and flexibly fit into different scenarios. This method provides a generally higher performance on lower remaining parameter ratios compared to the previous two methods. However, the model must be finetuned for every pruning ratio, which is computationally expensive compared to previous methods. Thus, We suggest that users select f-p or p-f based on their computation budget and expected compression rate.

Fig. 4 compares the different pruning methods. While both methods leverage the activation frequency of each expert to prune the model, how to normalize the frequency still makes some differences. *Max* means that the expert frequency is normalized with the maximum frequency inside each layer. *Sum* means that the expert frequency is normalized with the total activation frequency of each layer. We found that the two methods achieve comparable results for pass@10 and pass@100, but the *Max* achieves better results for pass@1. Thus we choose the *Max* method as the major results reported in the paper.