

Temperature and density dependence of line profiles of sodium perturbed by helium[★]

N. F. Allard^{1,2★★}, K. Myneni³, J. N. Blakely³, and G. Guillon⁴

¹ GEPI, Observatoire de Paris, PSL Research University, UMR 8111, CNRS, Sorbonne Paris Cité, 61, Avenue de l'Observatoire, F-75014 Paris, France
e-mail: nicole.allard@obspm.fr

² Institut d'Astrophysique de Paris, UMR7095, CNRS, Université Paris VI, 98bis Boulevard Arago, F-75014 PARIS, France

³ U.S. Army DEVCOM, Aviation and Missile Center, Redstone Arsenal, AL 35898

⁴ Laboratoire Interdisciplinaire Carnot de Bourgogne, UMR6303, CNRS, Université de Bourgogne-Franche-Comté, 21078 Dijon Cedex, France

Received 22 February 2023/ Accepted 16 April 2023

ABSTRACT

Context. Ultracool stellar atmospheres and hot exoplanets show absorption by alkali resonance lines severely broadened by collisions with neutral perturbers. In the coolest and densest atmospheres, such as those of T dwarfs, Na I and K I broadened by molecular hydrogen and helium can come to dominate the entire optical spectrum. The effects of Na-He collision broadening are also central to understanding the opacity of cool DZ white dwarf stars.

Aims. In order to be able to construct synthetic spectra of brown dwarfs and cool DZ white dwarfs, where helium density can reach several 10^{21} cm^{-3} , Na-He line profiles of the resonance lines have been computed over a wide range of densities and temperatures.

Methods. Unified line profiles that are valid from the core to the far wings at high densities are calculated in the semiclassical approach using up-to-date molecular data including electronic spin-orbit coupling from the sodium atom. Far wings are extended to more than 4000 cm^{-1} from the line center when the helium density can reach 10^{21} cm^{-3} at 5000 K.

Results. We present a comprehensive study of Na-He collisional profiles at high density, and temperatures from 5000 K, which is the temperature prevailing in the atmosphere of ultra-cool DZ white dwarf stars, down to 1 K, which is the temperature in liquid helium clusters. Collision broadening and shift parameters within the impact approximation obtained in the semiclassical and quantum theory using our new accurate molecular data are presented.

Key words. brown dwarfs, – Stars: atmospheres – Lines: profiles

1. Introduction

The opacities of Na and K play a crucial role in the atmospheres of brown dwarfs and exoplanets. The studies of observed L and T dwarfs by Liebert et al. (2000) and Burrows et al. (2001) clearly showed the importance of extended wings of both sodium and potassium doublets centered at $0.589 \mu\text{m}$ and $0.77 \mu\text{m}$, respectively. They pointed out the need for more accurate line profile calculations than Lorentzian profiles. Clearly understanding the shape of these lines is essential to modeling the transport of radiation from the interior. A first improvement was made by Burrows & Volobuyev (2003) using multiconfiguration self-consistent field Hartree-Fock potentials in the theory of Szudy & Baylis (1975) and Szudy & Baylis (1996). In Allard et al. (2003), we presented the first application of the absorption profiles of Na and K resonance lines perturbed by He and H₂ using molecular potentials of Pascale (1983) to describe the alkali-He interaction and of Rossi & Pascale (1985) for the alkali-H₂ interaction. The line profiles were included as a source

of opacity in model atmospheres and synthetic spectra using the Allard et al. (2001) atmosphere program PHOENIX. The results were compared to previous models and demonstrated that these improvements are of fundamental importance for obtaining a better quantitative interpretation of the spectra.

The far wings play a crucial role for the continuum generated far from the line center. It is then necessary to update all the opacity tables provided in the past for the alkali perturbed by helium and molecular hydrogen using the most recent existing *ab initio* potentials. In particular, using our new potentials, we find that the blue far wing is significantly altered, including the position of the blue satellite, compared to the results given in Allard et al. (2003), while the far red wing remains the same. This paper is a continuation of Allard et al. (2007b) and Allard et al. (2019) where new K-H₂ and Na-H₂ collisional profiles have been presented using accurate *ab initio* potentials. These profiles are now used in many studies of brown dwarfs (e.g., Burningham et al. 2017; Oreshenko et al. 2020) and exoplanets (e.g., Phillips et al. 2020; Hou Yip et al. 2020; Gonzales et al. 2021; Chubb et al. 2021; Nikolov et al. 2022; Samra et al. 2023).

* Opacity tables are only available at the CDS via anonymous ftp to cdsarc.u-strasbg.fr (130.79.128.5)

★★ This paper is dedicated to the memory of France Allard, who initiated this work.

There are various theoretical approaches for treating the problem of atomic lines broadened by collisions with atomic perturbers. Fully quantum-mechanical methods have been developed which allow practical calculations within the one-perturber approximation (Julienne & Mies 1986; Mies et al. 1986; Herman & Sando 1978; Sando & Herman 1983). The one-perturber approximation neglects the contribution of the core of the line, and is only valid in the wing and in the limit of densities low enough such that multiple perturber effects may be neglected. However, at the high-density range prevailing in the atmospheres of DZ white dwarfs (up to several $\times 10^{21} \text{ cm}^{-3}$), multiple perturber effects must be included in the theoretical treatment. An exact methodology for the quantum calculation at high densities, as encountered in stellar atmospheres or laboratory plasmas, is not known. Approximate unified-theory methods to construct density-dependent line shapes from one perturber spectra are available by Fano (1963), Jablonski (1945, 1948), Anderson (1952); Anderson & Talman (1956), Baranger (1958c,b,a), and Szudy & Baylis (1975).

In dense plasmas, as in very cool DZ white dwarfs and liquid helium clusters, the possibility of several atoms interacting strongly is high, and the effects play a role in the wavelength of the line center, such as in the shift of the line, as well as the continuum generated far from the line center. For such a high-perturber density, the collisional effects should be treated by using the autocorrelation formalism in order to take into account simultaneous collisions with more than one perturbing atom. The theory of spectral line shapes, especially the unified approach we have developed and refined, makes possible models of stellar spectra that account for the centers of spectral lines and their extreme wings in one consistent treatment. Complete details and the derivation of the theory are given in Allard et al. (1999). A rapid account of the theory is given in Sect. 2. Using our semiclassical approach, we have computed the cross sections separately for the two fine-structure components of the P state of sodium, namely $^2P_{1/2}$ (yielding the $D1$ line by a transition to ground state $^2S_{1/2}$) and $^2P_{3/2}$ ($D2$ line). Calculations were made on the basis of adiabatic Na-He potentials from Dell'Angelo et al. (2012), including atomic Na spin-orbit coupling along the lines described in Cohen & Schneider (1974). For *ab initio* calculations, it is the selection of basis states and the optimization techniques that may determine the final accuracy (Sect. 3). In Sect. 4 we illustrate the evolution of the absorption spectra of Na-He collisional profiles for the densities and temperatures prevailing in atmosphere of brown and cool white dwarf stars and in laboratory experiments of helium doped with alkali metals. The calculations span the range 1 K to 5000 K. We compare the obtained spectral line parameters to those calculated in the quantum Baranger-Lindholm (BL) theory (Baranger 1958c) (Sect. 5).

2. General expression for the spectrum in an adiabatic representation

A unified theory of spectral line broadening has been developed to calculate neutral atom spectra given the interaction and radiative transition moments for relevant states of the radiating atom with other atoms in its environment. Our approach is based on the quantum theory of spectral line shapes of Baranger (1958c,b) developed in an adiabatic representation to include the degeneracy of atomic levels (Royer 1974, 1980; Allard et al. 1994). The spectrum $I(\Delta\omega)$ can be written as the Fourier transform (FT) of

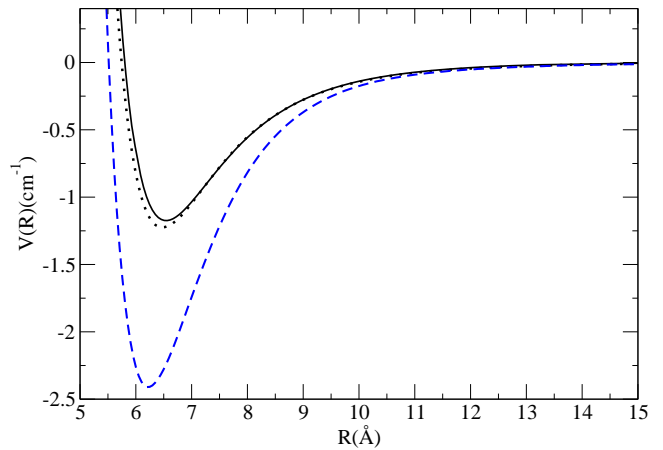


Fig. 1. Potential curve for the $3s X ^2\Sigma_{1/2}$ state of Na-He Dell'Angelo et al. (2012). The Na-He potentials of Nakayama & Yamashita (2001) (dotted line) and Pascale (1983) (dashed blue line) are superimposed.

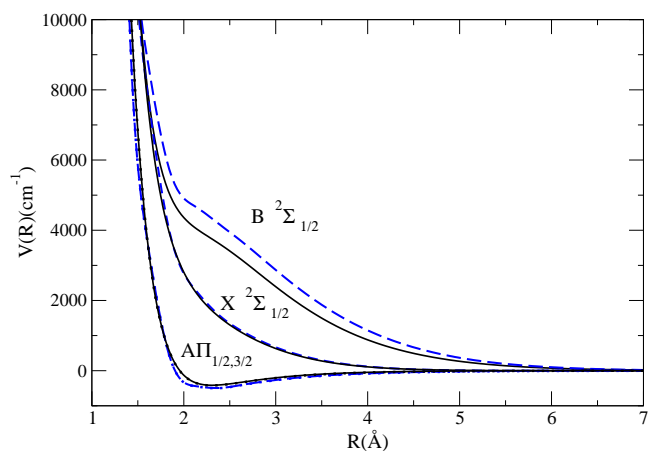


Fig. 2. Potential curves of the Na-He molecule for *ab initio* potentials of Dell'Angelo et al. (2012) (solid line) compared to pseudo-potentials of Pascale (1983) (dashed blue line).

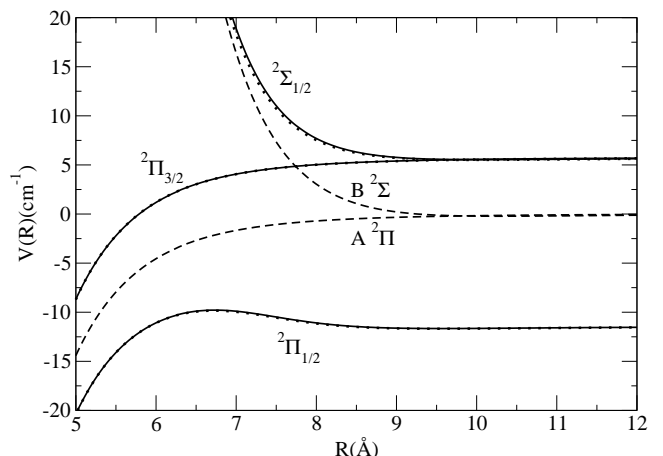


Fig. 3. Details of the intermediate range of potential curves for the asymptotic Na $3p$ state with (solid line) and without (dashed line) spin-orbit coupling. The Na-He energies are given relative to the center of gravity of the $3p$ state from the *ab initio* potentials calculated by Dell'Angelo et al. (2012). The prior work of Nakayama & Yamashita (2001) is superimposed (dotted line).

the dipole autocorrelation function $\Phi(s)$,

$$I(\Delta\omega) = \frac{1}{\pi} \text{Re} \int_0^{+\infty} \Phi(s) e^{-i\Delta\omega s} ds, \quad (1)$$

where s is time.

The FT in Eq. (1) is taken such that $I(\Delta\omega)$ is normalized to unity when integrated over all frequencies, and $\Delta\omega$ is measured relative to the unperturbed line. A pairwise additive assumption allows us to calculate the total profile $I(\Delta\omega)$, when all the perturbors interact as the FT of the N^{th} power of the autocorrelation function $\phi(s)$ of a unique atom-perturber pair. Therefore,

$$\Phi(s) = (\phi(s))^N. \quad (2)$$

That is to say, we neglect the interperturber correlations. The radiator can interact with several perturbors simultaneously, but the perturbors do not interact with each other. It is what Royer (1980) calls the *totally uncorrelated perturbors approximation*. The fundamental result expressing the autocorrelation function for many perturbors in terms of a single perturber quantity $g(s)$ was first obtained by Anderson (1952) and Baranger (1958c) in the classical and quantum cases, respectively. From the point of view of a general classical theory, the solution to the Anderson (1952) model corresponds to the first-order approximation in the gas density obtained by the cumulant expansion method (Royer 1972). The higher-order terms representing correlations between the perturbors are neglected since they are extremely complicated (Royer 1972; Kubo 1962a,b; Kampen 1974). We obtain for a perturber density n_p

$$\Phi(s) = e^{-n_p g(s)}. \quad (3)$$

The decay of the autocorrelation function $\Phi(s)$ with time s leads to atomic line broadening. It depends on the density of perturbing atoms n_p and on their interaction with the radiating atom. The molecular potentials and radiative dipole transition moments are input data for a unified spectral line shape evaluation. The dipole autocorrelation function $\Phi(s)$ is evaluated for a classical collision path with an average over all possible collisions. For a transition $\alpha = (i, f)$ from an initial state i to a final state f , we have

$$g_\alpha(s) = \frac{1}{\sum_{e,e'}^{(\alpha)} |d_{ee'}|^2} \sum_{e,e'}^{(\alpha)} \int_0^{+\infty} 2\pi b db \int_{-\infty}^{+\infty} dx \tilde{d}_{ee'}[R(0)] [e^{\frac{i}{\hbar} \int_0^s dt V_{e'e}[R(t)]} \tilde{d}_{ee'}^*[R(s)] - \tilde{d}_{ee'}[R(0)]]. \quad (4)$$

In Eq. (4), e and e' label the energy surfaces on which the interacting atoms approach the initial and final atomic states of the transition as $R \rightarrow \infty$. The sum $\sum_{e,e'}^{(\alpha)}$ is over all pairs (e, e') such that $\omega_{e',e}(R) \rightarrow \omega_\alpha$ as $R \rightarrow \infty$. We define $\tilde{d}_{ee'}(R(t))$ as a *modulated dipole* (Allard et al. 1999)

$$D(R) \equiv \tilde{d}_{ee'}[R(t)] = d_{ee'}[R(t)] e^{-\frac{\beta}{2} V_e[R(t)]}, \quad (5)$$

where β is the inverse temperature ($1/kT$). Here V_e is the ground state potential when we consider absorption profiles, or an excited state for the calculation of a profile in emission. Over regions where $V_e(r) < 0$, the factor $e^{-\beta V_e(r)}$ accounts for bound states of the radiator-perturber pair, but in a classical approximation wherein the discrete bound states are replaced by a continuum; thus any band structure is smeared out.

In the present context, the perturbation of the frequency of the atomic transition during the collision results in a phase shift, $\eta(s)$, calculated along a classical path $R(t)$ assumed to be rectilinear, is

$$\eta(s) = \frac{1}{\hbar} \int_0^s dt V_{e'e}[R(t)] \quad (6)$$

where $\Delta V(R)$, the difference potential, is given by

$$\Delta V(R) \equiv V_{e'e}[R(t)] = V_{e'}[R(t)] - V_e[R(t)], \quad (7)$$

and it represents the difference between the electronic energies of the quasi-molecular transition. The potential energy for a state e is

$$V_e[R(t)] = E_e[R(t)] - E_e^\infty. \quad (8)$$

At time t from the point of closest approach

$$R(t) = [\rho^2 + (x + \bar{v}t)^2]^{1/2}, \quad (9)$$

with ρ being the impact parameter of the perturber trajectory, x the position of the perturber along its trajectory at time $t = 0$, and \bar{v} the average relative velocity between the radiating atom and perturber.

3. Na-He diatomic potentials

Pascale (1983) obtained the diatomic adiabatic potentials for ground states and numerous excited states of alkali-metal-He systems by using l -dependent pseudo-potentials with parameters constrained by spectroscopic and scattering data. These potentials, and subsequent ones for other rare gases and alkalis computed similarly, were the prevailing theoretical basis to interpret and model spectral line profiles at the time and remain in use today because they can be flexibly adapted to measurements. However, with vast improvements in computational power and refinements in code and methodology, significant progress in *ab initio* calculations of Na-He interactions has been achieved as reported by Theodorakopoulos et al. (1987), Nakayama & Yamashita (2001), Enomoto et al. (2004), Mullamphy et al. (2007), and Allouche et al. (2009). Recent work of Dell'Angelo et al. (2012) has been used for this paper.

We computed the ground state ($X^2\Sigma$) and the lowest first two excited states' ($A^2\Pi$ and $B^2\Sigma$) adiabatic potential energy curves (PECs) for the Na-He atom pair, correlating to $\text{Na}(3s^2S) + \text{He}(1S)$ and $\text{Na}(3p^2P) + \text{He}(1S)$, respectively, using the state-averaged complete active space self-consistent field multireference configuration interaction (SA-CASSCF-MRCI+Q) high level *ab initio* method, with additional Davidson cluster correction (Q) for a lack of size consistency. Complexation energies were obtained within the supermolecule approach. Eleven (nine from Na plus two from He) electrons were dynamically included in the calculation, leaving only one inner $1s$ frozen atomic orbital for sodium. We used extensive correlation-consistent basis sets of Dunning's type, aug-cc-pV6Z for He and cc-pV5Z for Na, whose accuracy have been checked against known atomic energies (the absolute energy for ground state He and the relative position of levels $3s^2S$ and $3p^2P$ for Na). In particular, we have obtained a total ground state energy for $\text{He}(1S)$ within 0.3% of the best available ones as of yet (Thakkar & Koga 1994; Freund et al. 1984; Levin & Shertzer 1985; Drake et al. 2002).

The active space used in the CASSCF method has been chosen to provide the highest possible accuracy to the excited states'

electronic energies, most sensitive to it, and it includes molecular orbitals of both σ and π types. The accuracy of the MRCI ground $X^2\Sigma$ PEC has been checked against (size-extensive) coupled cluster calculations up to triple excitation corrections, CCSD(T), using the same basis sets. Absolute energies obtained by these two methods for the whole range of distances do not differ by more than 0.001%, while complexation energies are essentially indistinguishable.

Electronic energy grid points have been obtained for 220 internuclear distances, ranging from 0.5 a_0 to 1000 a_0 , with a higher density at short range and around the potential well. We have paid particular attention to give a correct description at short bond lengths, as energies in this domain change very sharply, especially for the ground state, and line wing intensities are extremely dependent on them. On the other hand, the long range *ab initio* data are easily connected to a simple inverse even power expansion series form with a leading term in R^{-6} , expressing dispersion for a neutral-neutral interaction. More computational details can be found in Dell'Angelo et al. (2012).

Finally, the spin-orbit (SO) coupling within the Na-He dimer has been included, while not having been computed *ab initio* from Breit-Pauli SO terms in the Hamiltonian, nor even in the Douglas-Kroll approximation, alongside electronic energies. Instead, given the still small value of the SO splitting for atomic Na (roughly, $\Delta_{SO} = 17.2 \text{ cm}^{-1}$), SO mixing of adiabatic PECs has been incorporated from it, assuming a smooth and slow variation as the He atom approaches, along the lines described in Cohen & Schneider (1974), Schneider & Cohen (1974), and Nakayama & Yamashita (2001). This procedure seems entirely reasonable, as shown by the rather acceptable agreement between the results obtained for the KHe dimer (for K alone, $\Delta_{SO} = 57.7 \text{ cm}^{-1}$) with the SO matrix explicitly computed within a full CI procedure, (Chattopadhyay 2011), and those using the asymptotic atomic alkali value mentioned above (Nakayama & Yamashita 2001). All calculations have been performed with the MOLPRO package (Werner et al. 2006).

Figures 1- 2 compare the potential data of Dell'Angelo et al. (2012) to those of Pascale (1983) (dashed blue line). The main difference occurs at short distances in the repulsive walls of the B potential; we can see the effect on the potential differences in Fig. 4 and, consequently, on the blue wing of this component (Fig. 5). The potential curves of the $A^2\Pi_{1/2,3/2}$ states are very close and the red wings remain unchanged. Moreover the fine structure is small and does not affect the extension of the red wings. For the sake of clarity, we have further reported, in Fig. 5, only the red wing of the $D1$ component obtained with the potential data of Dell'Angelo et al. (2012).

The potentials computed by Nakayama & Yamashita (2001) with a smaller basis set are overplotted (dotted line) in Figs. 1 and 3. They are in excellent agreement for the $X^2\Sigma^+$ and $A^2\Pi$ states, which are most relevant in the study of Na attached to He nanodroplets. The barrier in the $^2\Pi_{1/2}$ that is influential on the line profile is exactly identical in the two approaches, as shown in Fig. 3.

4. Temperature and density dependence of the Na-He line profiles

The spectra of alkali metal atoms perturbed by rare gases have been extensively investigated in experimental and theoretical work by Allard & Kielkopf (1982). In Allard et al. (2003), we presented absorption profiles of Na resonance lines perturbed by He using pseudo-potentials of Pascale (1983) to describe the interaction. At low densities, the binary model, for an optically

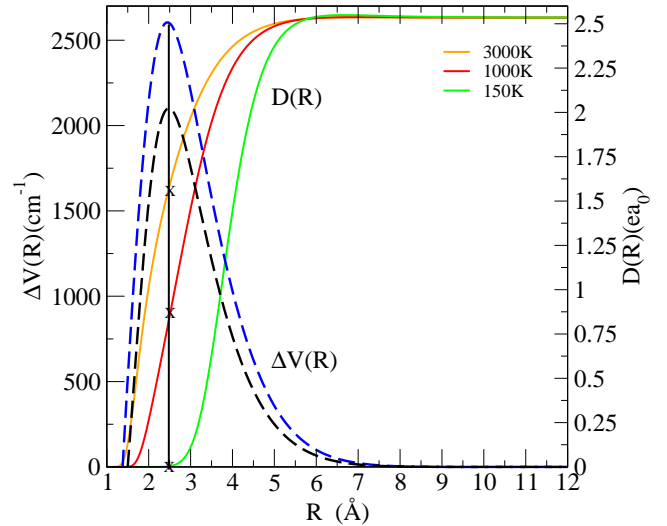


Fig. 4. $\Delta V(R)$ Dell'Angelo et al. (2012) (dashed black line) compared to Pascale (1983) (dashed blue line) and the temperature dependence of modulated dipole $D(R)$ (solid line) corresponding to the $3s X \rightarrow 3p B P_{3/2}$ transition of the Na D2 line.

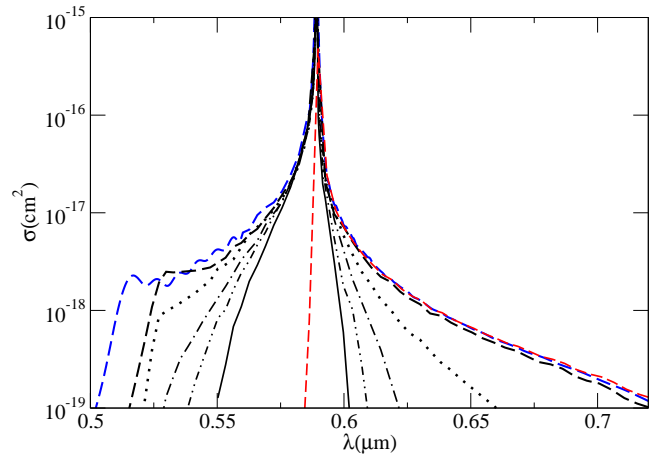


Fig. 5. Variation of the absorption cross section of the D2 component with temperature (from top to bottom: $T = 3000, 1000, 400, 250$, and 150 K , and $n_{\text{He}} = 10^{20} \text{ cm}^{-3}$). The corresponding profile for $T = 3000 \text{ K}$ using pseudo-potentials of Pascale (1983) is overplotted (dashed blue line). The D1 component for $T = 3000 \text{ K}$ using *ab initio* potentials of Dell'Angelo et al. (2012) is also overplotted (dashed red line).

active atom in collision with one perturber, is valid for the whole profile, except for the central part of the line. Several quantum mechanical calculations of absorption coefficients for far line wing spectra of sodium resonance lines broadened by helium were carried out by Zhu et al. (2006) and by Alioua et al. (2008) using Theodorakopoulos et al. (1987) and Allouche et al. (2009) *ab initio* potentials, respectively. More recently, Kielkopf et al. (2017) reported on work that compares unified line shape calculations based on *ab initio* potentials with experiments to determine the wings of the sodium and potassium resonance lines broadened by H_2 , He, and other rare gases.

4.1. High temperatures

Two excited molecular levels $B^2\Sigma_{1/2}$ and $A^2\Pi_{3/2}$ contribute to the $D2$ line and produce opposite wings. While A states radiate on the red wing, B states radiate on the blue wing. We subsequently restrict our analysis to the blue wing of the $D2$ line as the red wings of the doublet are unchanged compared to our previous results reported in Allard et al. (2003). The unified theory (Anderson 1952; Allard 1978; Royer 1978) predicts that there will be line satellites centered periodically at frequencies corresponding to integer multiples of the extrema of the difference potential $\Delta V(R)$:

$$\Delta V(R) \equiv V_{e'e}[R(t)] = V_e[R(t)] - V_e[R(t)], \quad (10)$$

which represents the difference between the electronic energies of a quasi-molecular $e-e'$ transition (Allard & Kielkopf 1982). The difference potential maximum as shown in Fig. 4 is 2600 cm^{-1} when using pseudo-potentials of Pascale (1983) and 2100 cm^{-1} when using the *ab initio* potentials of Dell'Angelo et al. (2012) and Nakayama & Yamashita (2001). They give rise to satellites positioned at $\Delta\hbar\omega = \Delta V_{\max}$ (Allard 1978). Because of the large maximum in ΔV , the line satellite is very well separated from the main line in the blue wing. The presence of line satellite features is very sensitive to the temperature due to the fast variation of the modulated dipole moment $D(R)$ (Eq. (5)) with temperature in the internuclear region where the line satellite is formed (Fig. 4). In Fig. 5 we show the absorption cross section for the resonance line of Na for a He density of 10^{20} cm^{-3} and temperatures from 150 to 3000 K, constituting the temperature range of brown dwarfs. The density and temperature range used in Fig. 5 span a pressure range of 2.1–41.4 bar. The NaHe line satellite is apparent for $T \geq 1000 \text{ K}$; it disappears for decreasing T when the transition moment $D(R)$ gets very small. There is formation of a NaHe quasi-molecule at $0.53 \mu\text{m}$, which is in agreement with theoretical results obtained by Zhu et al. (2006), Kielkopf & Allard (2008), and Alioua et al. (2008).

At this moderate pressure, the line profile intensities are related to the perturbations caused by a single binary collision event. However, the density of helium can reach 10^{21} cm^{-3} in cool DZ white dwarfs, and for this density multiple perturber effects can appear in the blue wing of the $D2$ line (Fig. 6). We can notice the presence of a bump due to NaHe₂ at about $0.48 \mu\text{m}$, when the helium density, $n_{\text{He}} = 10^{21} \text{ cm}^{-3}$, is sufficiently high to observe multiple perturber effects (Allard et al. 2012). Fig. A.1 shows the extension of the line wings at $T = 5000 \text{ K}$ and how the unified theoretical approach is a major improvement compared to the unrealistic use of a Lorentzian so far in the wings.

The strength of the line satellite at about $0.53 \mu\text{m}$ increases with temperature (Fig. 5) and mostly remains at the same position, whereas the strength and extension of the red wings both increase with temperature. There is a total blend of the line satellite in the core of the line when the density reaches $5 \times 10^{21} \text{ cm}^{-3}$ (Fig. 6), leading to the decreasing of the maximum of σ of the $D2$ component.

We note that Na I line profiles have been observed in extremely cool, metal-rich white dwarfs. The observations of the oldest and colder white dwarfs following the studies of Oppenheimer et al. (2001) and Harris et al. (2003) have revealed two stars showing very unusual wide and deep absorption at 5000–6000 Å. Homeier et al. (2007) investigated effects on the Na doublet of high-perturber densities occurring for metal-rich white dwarfs with a helium-dominated atmosphere. They found that the density of neutral atomic helium in these two very cool white dwarfs, showing very strong Na absorption, could

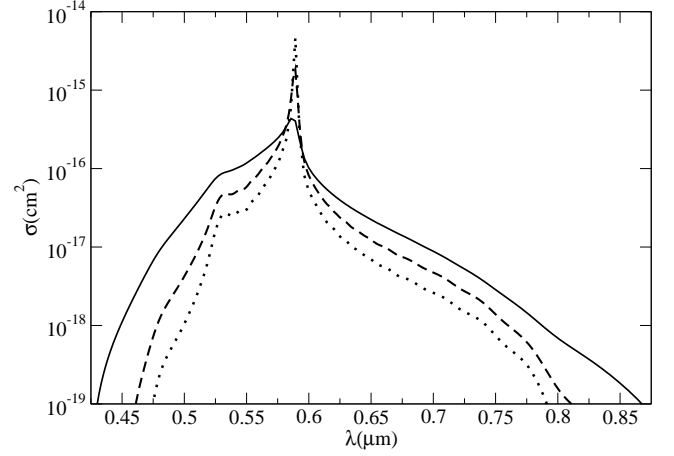


Fig. 6. Variation of the absorption cross section of the $D2$ component with He density ($T = 5000 \text{ K}$, $n_{\text{He}} = 5 \times 10^{21}$ (solid line), 2×10^{21} (dashed line), and 10^{21} (dotted line) cm^{-3}).

reach several 10^{21} to 10^{22} cm^{-3} . Accurate pressure-broadened profiles that are valid at high densities of He are required to be incorporated into spectral models. Previous Na-He opacity tables used by Homeier et al. (2007) were constructed allowing line profiles up to $n_{\text{He}} = 10^{19} \text{ cm}^{-3}$ to be obtained. Moreover, the line profiles needed to be calculated using up-to-date molecular data, which affect the blue satellite position, the NaHe line satellite is closer to the main line than obtained with Pascale (1983) (Fig. 5). A new analysis of these stars has been realized by Blouin et al. (2019) who demonstrate that the NaHe satellite at $0.53 \mu\text{m}$ (Fig. 7) is the large feature observed in the spectrum of WD2356-209.

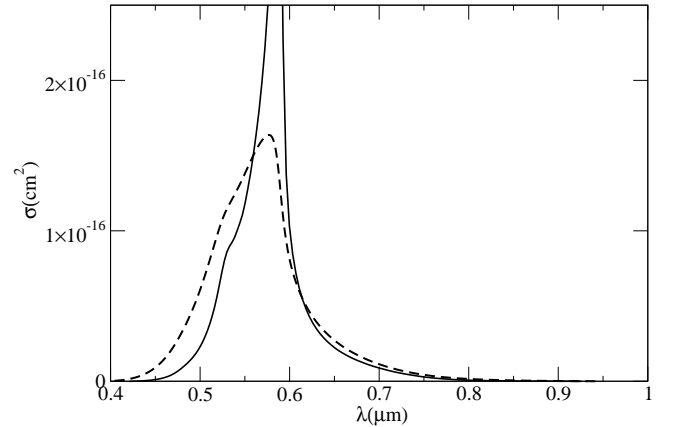


Fig. 7. Variation of the absorption cross section of the Na $D2$ line with helium density ($T = 5000 \text{ K}$, $n_{\text{He}} = 5 \times 10^{21}$ (solid line), and 10^{22} cm^{-3} (dashed line)).

4.2. Low temperatures

At extremely low temperatures, experimental measurements and theoretical calculations of helium doped with alkali metals have been the subject of active study (see (Mateo et al. 2011; Hernando et al. 2010), and references therein). Large liquid He clusters produced in a supersonic jet were doped with alkali atoms (Li, Na, and K) and characterized by means of laser-induced fluorescence (Stienkemeier et al. 1996). The first physical interpretation of the spectra was done

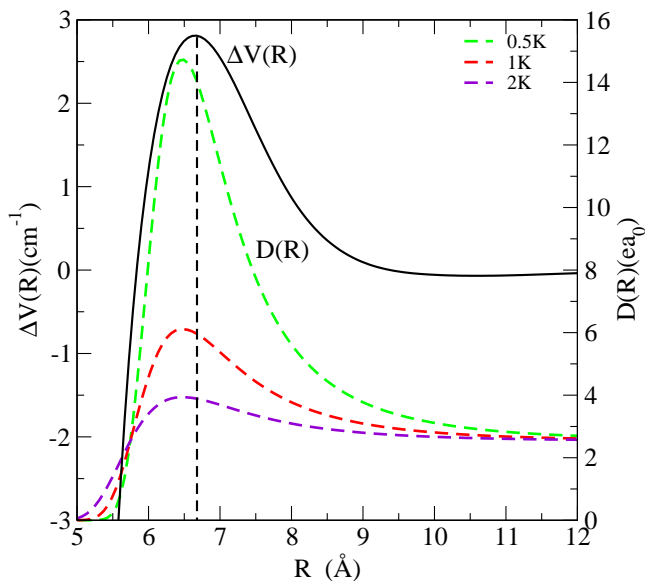


Fig. 8. ΔV and variation with temperatures of $D(R)$, the Na-He modulated dipole for the $D1$ component due to the transition $3s\ X^2\Sigma^+ \rightarrow 3p\ A^2\Pi_{1/2}$. The vertical line is at the maximum of $\Delta V(R)$.

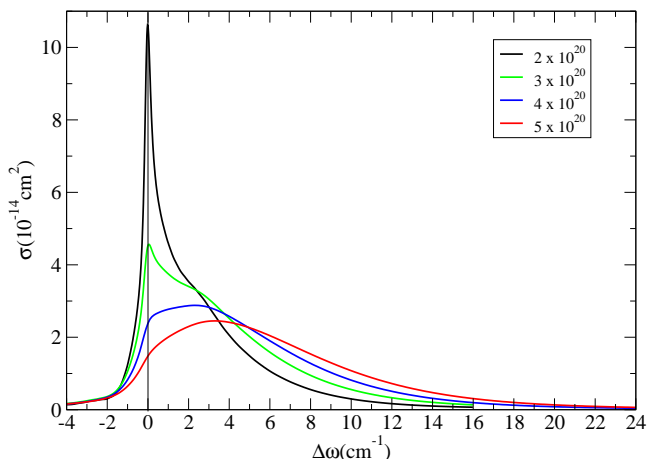


Fig. 9. Variation with He atom density of the $D1$ component at $T=1$ K. We note that n_{He} varies from 2 to $5 \times 10^{20} \text{ cm}^{-3}$ (extracted from Allard et al. (2013)).

by Nakayama & Yamashita (2001). Using a diatomics-in-molecules (DIM) type of calculation for describing the interaction potential between Na and He atoms, they performed quantum path integral Monte Carlo (PIMC) simulations to obtain the He density profile around Na in the ground state and also the absorption spectra of Ak-He_n via the Franck-Condon (FC) approximation ($\text{Ak}=\text{Li, Na, and K}$). They employed the semiclassical FC line shape theory for electronic transitions in a condensed phase system. In Allard et al. (2013), we compared our collisional approach to PIMC calculations of Nakayama & Yamashita (2001) using the same *ab initio* Na-He molecular potentials. Their Na-He potentials and those of Dell’Angelo et al. (2012) are superimposed in Figs. 1 and 3, and they are in excellent agreement. We have shown in Allard et al. (2013) that both theoretical approaches successfully reproduced the overall shape of the experimental spectra and they explained distinctive features through a discussion of the potential differ-

ence and number of He atoms interacting with the Na atom in the region of the collision volume.

At very low temperatures, the multiple perturber effects appear in the red wing of the $D1$ component. Figure 8 shows $D(R)$ together with the corresponding $\Delta V(R)$ for the bound-free transition $3s\ X^2\Sigma^+ \rightarrow 3p\ A^2\Pi_{1/2}$. At 1 K, $D(R)$ is zero for $R < 5 \text{ Å}$ and is maximum for $R=6.4 \text{ Å}$ close to the position of the maximum of ΔV . At these low temperatures, $T < 2 \text{ K}$, the long-range potentials appear to be extremely important. The long time and distance scales result in novel features such as quasi-molecular satellites due to the high probability of a bound-free transition. This increase of $D(R)$ can be explained by the shallow 1.22 cm^{-1} well at 6.6 Å in the ground state potential. As shown in Fig. 1, this results from a short range repulsion and a weakly attractive interaction at an intermediate range.

Because ΔV for the transition $3s\ X^2\Sigma^+ \rightarrow 3p\ A^2\Pi_{1/2}$ is very small, there is no resolved peak due to the line satellite; however, the shoulder, at 2.8 cm^{-1} in the core of the line, is its signature. Figure 9 clearly shows an asymmetrical shape of the $D1$ component due to the bound-free transition. A similar shape was obtained by Allard et al. (2016) for the triplet $3p\text{-}4s$ Mg lines perturbed by He, and the blue asymmetry is a consequence of low maxima in the corresponding Mg-He potential energy difference curves at short and intermediate internuclear distances.

Increasing the He density results in a shift of the $D1$ line toward the position of the extremum of ΔV (Fig. 9). The intensity variation is evidence of the presence of high-order effects, and we observe a blend of these structures. The complex behavior observed experimentally (Fig. 10 of Allard et al. (2013)) reflects the fact that the radiating alkali atom experiences multiple encounters with He atoms and our collisional analysis gives a good physical understanding of the phenomena. In our unified approach, we use averages of independent Na-He pair collision processes (Eq. (3)), emphasizing the collisional process rather than the collective quantum description (Nakayama & Yamashita 2001) of the interaction of Na with the He cluster (which may be important for very small He atom numbers). However, our collisional approach goes beyond the FC approximation and provides a better description close to the line center. The main limitation in the simulations obtained in the quantum PIMC theoretical approach derives from the fact that the FC treatment is valid in the line wing and does not take into account the line core that is still present when red shoulders exist as in the Na-He absorption spectra shown in Stienkemeier et al. (1996) and Bünermann et al. (2007). Laboratory observations remain a crucial tool for testing the potentials and assumptions of line shape theory. The binding energy of the $X^2\Sigma^+$ state and the interaction energies of the excited states at long range are close to the limit of the accuracy of *ab initio* calculations. In the next section, we examine the dependence of the line parameters on the temperature.

5. Line core parameters

5.1. Semiclassical calculations

An atomic line broadened by collisions in a low-density gas has a Lorentzian profile near the line center which can be related to the FT of a radiative wave in which short duration collisions produce sudden phase changes. In the theory of an impact-broadened line shape, the phase shifts are given by Eq. (6) with the integral taken between $s = 0$ and ∞ . The Lorentzian profile can be defined by two line parameters, the width and the shift of the main line. These quantities can be obtained in the impact limit ($s \rightarrow \infty$) of

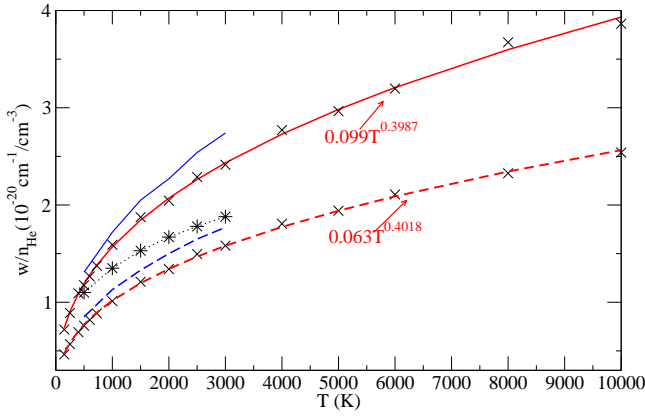


Fig. 10. Variation with temperature of the broadening rate (w/n_{He}) of the $D2$ (solid line) and $D1$ (dashed line) resonance lines of Na perturbed by He collisions using the potentials of Dell'Angelo et al. (2012) (red curves), Pascale (1983) (blue curves), van der Waals potentials (black dotted). The rates are in units of $10^{-20} \text{ cm}^{-1}/\text{cm}^{-3}$.

the general calculation of the autocorrelation function (Eq. (4)). In the following discussion, we refer to this line width w as measured by half the full width at half the maximum intensity, what is customarily termed HWHM.

In Allard et al. (2007a), spectral line widths of the light alkalis perturbed by He and H_2 were presented for conditions prevailing in brown dwarf atmospheres. We used pseudo-potentials in a semiclassical unified theory of the spectral line broadening (Allard et al. 1999) to compute line core parameters. For the specific study of the $D1$ ($0.5896\mu\text{m}$) and $D2$ ($0.5890\mu\text{m}$) components, we needed to take the spin-orbit coupling of the alkali into account. This was done using an atom-in-molecule intermediate spin-orbit coupling scheme, analogous to the one derived by Cohen & Schneider (1974). The asymptotic degeneracy of the $A^2\Pi$ and $B^2\Sigma$ molecular states is partially split by the coupling, resulting in a clear energetic distinction between $^2\Pi_{1/2}$ and $^2\Pi_{3/2}$ states. We used the molecular-structure calculations performed by Pascale (1983) for the adiabatic potentials of alkali-metal-He systems, and by Rossi & Pascale (1985) for the molecular potentials of alkali- H_2 systems.

For He density n_{He} below 10^{20} cm^{-3} , the core of the line is described adequately by a Lorentzian. The new determination of line width using Dell'Angelo et al. (2012) potentials in a wide range of temperatures are presented in Figs. 10 and Fig. D.1. The line widths w (HWHM) are linearly dependent on He density, and a power law in temperature is given for the $^2P_{1/2}$ component by

$$w = 0.063 \times 10^{-20} n_{\text{He}} T^{0.4018} \quad (11)$$

and for the $^2P_{3/2}$ component by

$$w = 0.099 \times 10^{-20} n_{\text{He}} T^{0.3987}. \quad (12)$$

These expressions may be used to compute the line widths for temperatures of stellar atmospheres from 150 to at least 10000 K. When it is assumed that the main interaction between two atoms is the long-range van der Waals interaction of two dipoles, the Lindholm-Foley theory gives the usual formulae for the line width and shift. The van der Waals damping constant is calculated according to the impact theory of the collision broadening.

5.2. Quantum calculations

We performed a fully quantum-mechanical calculation of the line core parameters in order to check their consistency with parameters obtained from semiclassical theory, presented in Sect. 5.1, and to make a direct comparison with the Na-He quantum calculations of Mullamphy et al. (2007) and Peach et al. (2020). In the previous section, we have shown how the resulting line widths are strongly dependent on the Na-He interaction potentials. Our new fully quantum calculations of the line core parameters in the BL theory (Baranger 1958c) use the Dell'Angelo et al. (2012) potentials. We have noted previously that the potentials used in this work include spin-orbit coupling. For direct comparison of the quantum calculations to the semiclassical calculations of Sect. 5.1, which use the average relative thermal velocity \bar{v} , our quantum calculations use the corresponding relative average wavenumber, \bar{k} , to represent temperature; this quantity is given by

$$\bar{k} = \frac{\mu \bar{v}}{\hbar}, \quad (13)$$

where μ is the reduced mass of the radiating atom and perturber.

Our calculations use the quantum scattering theory of elastic collisions in a spherically symmetric potential (Merzbacher 1998). For a given potential energy curve, at each \bar{k} within the temperature range $T = 300\text{--}3000 \text{ K}$, we solved the radial equations and computed the scattering phase shifts, $\delta_l(\bar{k})$, for partial waves with orbital angular momentum quantum numbers $l = 0\text{--}l_{\text{max}}$. The choice of l_{max} is discussed below. Phase shifts were computed for potential energy curves of the upper states, $A\Pi_{1/2}$, $A\Pi_{3/2}$, and $B\Sigma_{1/2}$, and the lower state, $X\Sigma_{1/2}$.

The BL equations (Baranger 1958c) connect the scattering phase shifts, $\delta_l(\bar{k})$, to the real and imaginary parts of $n_p g(s) \approx (w + id)s$ (Allard & Kielkopf 1982; Peach et al. 2020), which are the line core width and shift at a given perturber density, n_p . The approximation above is valid when line core asymmetry is negligible. Convergence criteria for the w and d values make use of the relation $l_{\text{max}} \approx ka$ for a potential energy curve of a finite range, a (Merzbacher 1998). For the Na $D1$ and $D2$ lines, the electronic states perturbed by helium all have potential energy curves with nearly the same range, $a \approx 30 \text{ a.u.}$ Therefore, for these states we used

$$l_{\text{max}} = 30 \bar{k} + 10. \quad (14)$$

In addition to setting l_{max} for a given state and temperature, convergence of the line core parameters also requires the radial equations to be solved outward to a sufficient internuclear distance, R_{max} , to obtain accurate partial wave phase shifts in the asymptotic limit. Examining the convergence of the broadening and shift rates, w/n_{He} and d/n_{He} , we found $R_{\text{max}} = 250 \text{ a.u.}$ gives convergence of the rates to the number of significant digits shown in Tables B.1 and C.1.

Quantum calculations of line core parameters are in excellent agreement with those predicted from semiclassical calculations, over the temperature range 300–3000 K. Figure 11 shows the broadening and shift rates versus temperature for the Na-He $D1$ and $D2$ lines, which were computed using the semiclassical calculation (stars), and using a fully quantum calculation (dots). In the absence of performing a Boltzmann average over k , and instead using \bar{k} at the given temperature, oscillations in the quantum calculations are evident and expected – the scattering of a single coherent plane wave was computed, rather than obtaining a weighted sum of coefficients over a distribution of plane waves.

Table 1. Comparison of experimental and theoretical broadening rates w/n_{He} ($10^{-20} \text{ cm}^{-1}/\text{cm}^{-3}$) of the Na resonance lines.

Reference	D1	D2	T(K)
This work (BL)	0.7127	1.123	450
Mullamphy et al. (2007)	0.9507	1.109	450
Kielkopf (1980)	1.02 ± 0.01	1.06 ± 0.02	450 ± 50
This work (BL)	0.7314	1.1548	475
McCartan & Farr (1976)	1.01 ± 0.05	1.16 ± 0.10	475 ± 15
This work (BL)	0.7350	1.1612	480
Mullamphy et al. (2007)	0.9797	1.138	480

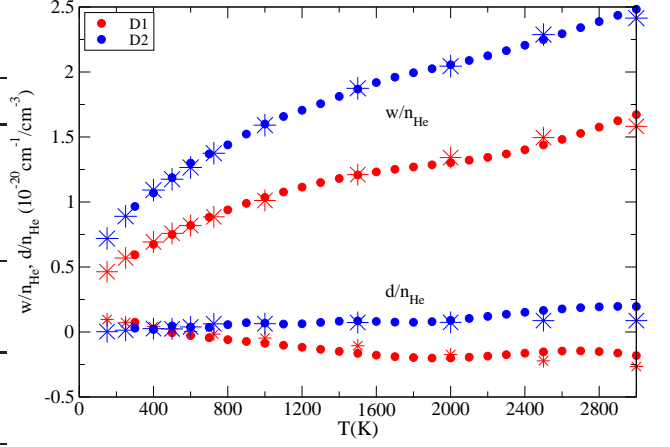
Broadening and shift rates for Na-He, based on fully quantum close-coupling calculations and *ab initio* potentials, were reported by Mullamphy et al. (2007). In Table 1 we compare the D1 and D2 line broadening rates from our quantum calculations with theirs, near $T = 500$ K, for which they tabulated the Na-He results. Table 1 also compares the theoretical results with experimental results. Near $T = 500$ K, we find our theoretical w/n_{He} for the D2 line to be in good agreement with the results obtained by Mullamphy et al. (2007), and also in good agreement with the experiment. However, our results for the broadening rates of the D1 line are smaller than those obtained by Mullamphy et al. (2007) and also with the experiments. We do not make a similar comparison of our shift rates, d/n_{He} , for the D1 and D2 lines with the tabulated values from Mullamphy et al. (2007) since $d/n_{\text{He}} \approx 0$ near $T = 500$ K. Other previous theoretical and experimental results are reported in Table 3 of Allard et al. (2007a).

Mullamphy et al. (2007) found their widths to increase as T^α , with α taking the values 0.4389 and 0.3892 for the D1 and D2 lines, respectively. The same power-law fit to the results of our quantum calculations give α to be 0.4116 ± 0.0111 and 0.3976 ± 0.0041 . Fitted values of α agree, to within the fitting uncertainties, with those obtained from our semiclassical calculations and presented in sec. 5.1.

5.3. Contribution of the different components

In Tables B1 and C1, we report our computed broadening rates and shift rates obtained in the semiclassical theory compared to the quantum calculation for the different transitions. Figure D.1 shows their dependence on temperature. The D1 line is due to a simple isolated $A \Pi_{1/2}$ state, whereas the D2 line comes from the $A \Pi_{3/2}$ and $B \Sigma_{1/2}$ adiabatic states arising from the $3p P_{3/2}$ atomic state. The broadening of the $B \Sigma_{1/2} - X \Sigma_{1/2}$ transition is most sensitive to potential at intermediate to short-range separations ($R < 5 \text{ \AA}$). This result confirms the study by Roueff & van Regemorter (1969) and Lortet & Roueff (1969) of the collisions with light atoms whose polarizability is small. It was shown by them that the width of spectral lines due to collisions with hydrogen atoms does not arise from the van der Waals dispersion forces, but from a shorter range interaction.

The combined contribution of the $A \Pi_{3/2} - X \Sigma_{1/2}$ and $B \Sigma_{1/2} - X \Sigma_{1/2}$ transitions leads to a larger width for the D2 line, as seen in Fig. 11. We may compare the results of our *ab initio* calculations for the broadening rate versus temperature of the D1 and D2 lines with those obtained by Mullamphy et al. (2007). The power-law fits for our semiclassical and quantum calculations were seen to agree to within the fitting uncertainties. Therefore,

**Fig. 11.** Variation with temperature of the broadening rate (w/n_{He}) and of the shift rate (d/n_{He}) of the D1 (red) and D2 (blue) resonance lines of Na perturbed by He collisions: BL (circles), semiclassical (stars). The rates are in units of $10^{-20} \text{ cm}^{-1}/\text{cm}^{-3}$.

we compared the broadening rates from Eqns. 11 and 12 with the corresponding power-law fits obtained by Mullamphy et al. (2007) and given, in their Table 4, for the D1 and D2 resonance lines of Na perturbed by He. The comparison of the theoretical broadening rates, shown in Fig. 12, reveals that, at higher temperature, our D2 line-broadening rate is slightly higher than the result obtained by Mullamphy et al. (2007), while our D1 line-broadening rate is significantly lower than the Mullamphy et al. (2007) result.

We may also compare our quantum calculations of broadening and shift rates, shown in Fig. 11, with those of Peach et al. (2020) by combining the D1 and D2 rates at a given temperature into a single rate for $3P-3S$, since Peach et al. (2020) give the rates versus temperature only for the unresolved doublet. The appropriate combination of D1 and D2 rates, based on the relative line strengths for the two transitions, is

$$r(3P-3S) = 2r(D2) + r(D1), \quad (15)$$

where r is the rate w/n_p or d/n_p . Figure 13 compares our quantum calculated rates with those of Peach et al. (2020) at selected temperatures. The differences between our broadening rates for the D1 and D2 lines and those of Mullamphy et al. (2007), shown in Table 1 and Fig. 12, and between our broadening and shift rates for the unresolved doublet with those of Peach et al. (2020), shown in Fig. 13, are attributed to differences in the potential energy curves used in the respective calculations.

6. Conclusions

Ultracool stellar atmospheres show absorption by alkali resonance lines severely broadened by collisions with neutral perturbers. In the coolest and densest atmospheres, such as those of T dwarfs, Na I and K I broadened by molecular hydrogen and helium can come to dominate the entire optical spectrum. The effects of collision broadening by He are also central to understanding the opacity of cool DZ white dwarf stars which have high-pressure atmospheres. We have carried out a detailed analysis of the Na-He line profiles used for astrophysical applications for cool DZ white dwarf spectra which show extreme absorption by Na. In order to be able to construct synthetic spectra of brown dwarfs and cool DZ white dwarfs, when helium density can become as high as 10^{21} cm^{-3} , line profiles were computed in a wide

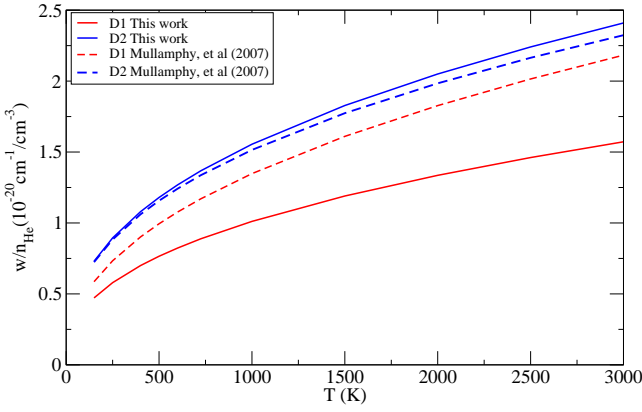


Fig. 12. Comparison of theoretical broadening rates (w/n_{He}) for the $D1$ (red) and $D2$ (blue) resonance lines, using the power-law fitted temperature dependence from the present work (solid), Eqs. 11–12, with the power laws obtained by Mullamphy et al. (2007) (dashed). The rates are in units of $10^{-20} \text{ cm}^{-1}/\text{cm}^{-3}$.

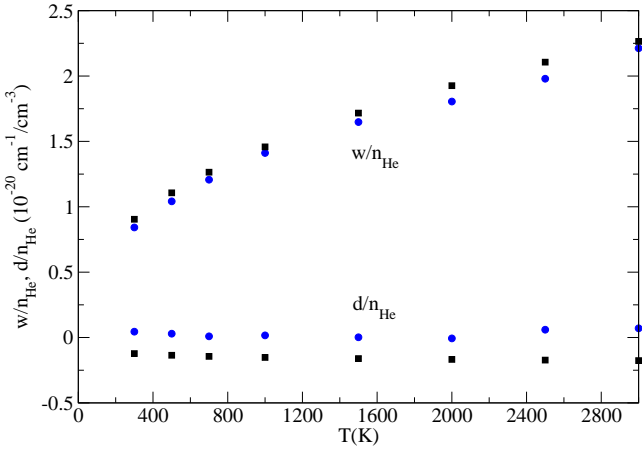


Fig. 13. Comparison of the broadening rate (w/n_{He}) and of the shift rate (d/n_{He}) for the unresolved $3P$ – $3S$ doublet according to quantum calculations of the current work (blue circles) and as reported by Peach et al. (2020) (dark squares). The rates are in units of $10^{-20} \text{ cm}^{-1}/\text{cm}^{-3}$.

range of densities and temperatures. All line shape characteristics depend on the accuracy of the *ab initio* potentials and of the suitable line shape theory. As part of a more general or unified concept of spectral line formation, quasi-molecular line satellites, which appear in the line wing of alkali resonance lines perturbed by helium or molecular hydrogen, are the binary-collision manifestation of a ubiquitous phenomenon, the many-body nature of spectral lines from dense gases. Collision-broadened lines show features that arise from the changed structure of the radiating atom in the presence of another atom. As such, their presence is sensitive to the conditions of the radiating system and reveal the composition, temperature, and pressure of the source.

New Na–He opacity tables were constructed. The complete tables are available on request. They will be archived at the CDS, with an explanation of their use and a program to produce line profiles for the $D1$ and $D2$ components to $n_{\text{He}}=10^{21} \text{ cm}^{-3}$ from $T_{\text{eff}} = 150 \text{ K}$ to 2500 K and to $n_{\text{He}}=10^{22} \text{ cm}^{-3}$ from $T_{\text{eff}} = 3000 \text{ K}$ to $10\,000 \text{ K}$.

Acknowledgements. We thank the referee for insightful comments.

References

- Alioua, K., Bouledroua, M., Allouche, A. R., & Aubert-Frécon, M. 2008, *J. Phys. B: At. Mol. Opt. Phys.*, 41, 175102
- Allard, F., Hauschildt, P. H., Alexander, D. R., Tamanai, A., & A. Schweitzer. 2001, *Ap J.*, 556, 357
- Allard, N. F. 1978, *J. Phys. B: At. Mol. Opt. Phys.*, 11, 1383
- Allard, N. F., Allard, F., Hauschildt, P. H., Kielkopf, J. F., & Machin, L. 2003, *A&A*, 411, L473
- Allard, N. F. & Kielkopf, J. F. 1982, *Rev. Mod. Phys.*, 54, 1103
- Allard, N. F., Kielkopf, J. F., & Allard, F. 2007a, *EPJ D*, 44, 507
- Allard, N. F., Koester, D., Feautrier, N., & Spielfiedel, A. 1994, *A&A Suppl.*, 108, 417
- Allard, N. F., Leininger, T., Gadéa, F. X., Brousseau-Couture, V., & Dufour, P. 2016, *A&A*, 588, A142
- Allard, N. F., Nakayama, A., Spiegelman, F., Kielkopf, J. F., & Stienkemeier, F. 2012, *Journal of Physics Conference Series*, 397, 012067
- Allard, N. F., Nakayama, A., Spiegelman, F., Kielkopf, J. F., & Stienkemeier, F. 2013, *European Physical Journal D*, 67, 52
- Allard, N. F., Royer, A., Kielkopf, J. F., & Feautrier, N. 1999, *Phys. Rev. A*, 60, 1021
- Allard, N. F., Spiegelman, F., & Kielkopf, J. F. 2007b, *A&A*, 465, 1085
- Allard, N. F., Spiegelman, F., Leininger, T., & Molliere, P. 2019, *A&A*, 628, A120
- Allouche, A. R., Alioua, K., Bouledroua, M., & Aubert-Frécon, M. 2009, *Chem. Phys.*, 355, 85
- Anderson, P. W. 1952, *Phys. Rev.*, 86, 809
- Anderson, P. W. & Talman, J. D. 1956, *Tech. Rep. 3117*, Bell System, Murray Hill NJ
- Baranger, M. 1958a, *Phys. Rev.*, 112, 855
- Baranger, M. 1958b, *Phys. Rev.*, 111, 494
- Baranger, M. 1958c, *Phys. Rev.*, 111, 481
- Blouin, S., Dufour, P., Allard, N. F., et al. 2019, *ApJ*, 872, 188
- Bünemann, O., Droppelmann, G., Hernando, A., Mayol, R., & A. Stienkemeier, F. 2007, *J. Phys. Chem. A*, 111, 12684
- Burningham, B., Marley, M. S., Line, M. R., et al. 2017, *MNRAS*, 470, 1177
- Burrows, A., Hubbard, W. B., Lunine, J. I., & Liebert, J. 2001, *Rev. Mod. Phys.*, 73, 719
- Burrows, A. & Volobuyev, M. 2003, *ApJ*, 583, 985
- Chattopadhyay, A. 2011, *Journal of Physics B: Atomic, Molecular and Optical Physics*, 44, 165101
- Chubb, K. L., Rocchetto, M., Yurchenko, S. N., et al. 2021, *A&A*, 646, A21
- Cohen, J. S. & Schneider, B. 1974, *J. Chem. Phys.*, 61, 3230
- Dell’Angelo, D., Guillon, G., & Viel, A. 2012, *J. Chem. Phys.*, 136, 114308
- Drake, G. W. F., Cassar, M. M., & Nistor, R. A. 2002, *Phys. Rev. A*, 65, 054501
- Enomoto, K., Hirano, K., Kumakura, M., Takahashi, Y., & Yabuzaki, T. 2004, *Phys. Rev. A*, 69, 012501
- Fano, F. 1963, *Phys. Rev.*, 131, 259
- Freund, D. E., Huxtable, B. D., & Morgan, J. D. 1984, *Phys. Rev. A*, 29, 980
- Gonzales, E. C., Burningham, B., Faherty, J. K., et al. 2021, *The Astrophysical Journal*, 923, 19
- Harris, H. C., Liebert, J., Kleinman, S. J., et al. 2003, *ApJ*, 126, 1023
- Herman, P. S. & Sando, K. M. 1978, *J. Chem. Phys.*, 68, 1152
- Hernando, A., Barranco, M., Mayol, R., et al. 2010, *Journal of Low Temperature Physics*, 158, 105
- Homeier, D., Allard, N., Johnas, C. M. S., Hauschildt, P. H., & Allard, F. 2007, in *Astronomical Society of the Pacific Conference Series*, Vol. 372, 15th European Workshop on White Dwarfs, ed. R. Napiwotzki & M. R. Burleigh, 277
- Hou Yip, K., Changeat, Q., Edwards, B., et al. 2020, in *European Planetary Science Congress, EPSC2020–67*
- Jablonski, A. 1945, *Phys. Rev.*, 68, 78
- Jablonski, A. 1948, *Phys. Rev.*, 73, 258
- Julienne, P. S. & Mies, F. H. 1986, *Phys. Rev. A*, 34, 3792
- Kampen, N. G. V. 1974, *Physica*, 74, 215
- Kielkopf, J. F. 1980, *J. Phys. B: At. Mol. Opt. Phys.*, 13, 3813
- Kielkopf, J. F. & Allard, N. F. 2008, in *19th International Conference on Spectral Line Valladolid, Spain, June 16–20, 2008* (New York: AIP Conference Proceeding)
- Kielkopf, J. F., Allard, N. F., Alekseev, V. A., et al. 2017, *Journal of Physics: Conference Series*, 810, 012023
- Kubo, R. 1962a, *J. Phys. Soc. Japan*, 17, 1100
- Kubo, R. 1962b, *J. Math. Phys.*, 4, 174
- Levin, F. S. & Shertzer, J. 1985, *Phys. Rev. A*, 32, 3285
- Liebert, J., Reid, I., Burrows, A., et al. 2000, *ApJ*, 533, L155
- Lortet, M. C. & Roueff, E. 1969, *A&A*, 3, 462
- Mateo, D., Hernando, A., Barranco, M., Mayol, R., & Pi, M. 2011, *Phys. Rev. B*, 83, 174505
- McCartan, D. G. & Farr, J. M. 1976, *J. Phys. B: At. Mol. Opt. Phys.*, 9, 985
- Merzbacher, E. 1998, *Quantum Mechanics*, 3rd edn. (Wiley)

- Mies, F. H., Julienne, P. S., Band, Y. B., & Singer, S. J. 1986, *J. Phys. B: At. Mol. Opt. Phys.*, 19, 3249
- Mullamphy, D. F. T., Peach, G., Venturi, V., Whittingham, I. B., & Gibson, S. J. 2007, *J. Phys. B: At. Mol. Opt. Phys.*, 40, 1141
- Nakayama, A. & Yamashita, K. 2001, *J. Chem. Phys.*, 114, 780
- Nikolov, N. K., Sing, D. K., Spake, J. J., et al. 2022, *MNRAS*, 515, 3037
- Oppenheimer, B. R., Saumon, D., Hodgkin, S. T., et al. 2001, *ApJ*, 550, 448
- Oreshenko, M., Kitzmann, D., Márquez-Neila, P., et al. 2020, *AJ*, 159, 6
- Pascale, J. 1983, *Phys. Rev. A*, 28, 632
- Peach, G., Yurchenko, S., Chubb, K., et al. 2020, *Contributions of the Astronomical Observatory Skalnaté Pleso*, 50, 193
- Phillips, M. W., Tremblin, P., Baraffe, I., et al. 2020, *A&A*, 637, A38
- Rossi, F. & Pascale, J. 1985, *Phys. Rev. A*, 32, 2657
- Roueff, E. & van Regemorter, H. 1969, *A&A*, 1, 69
- Royer, A. 1972, *Phys. Rev. A*, 6, 1741
- Royer, A. 1974, *Can. J. Phys.*, 52, 1816
- Royer, A. 1978, *Acta Phys. Pol. A*, 54, 805
- Royer, A. 1980, *Phys. Rev. A*, 22, 1625
- Samra, D., Helling, C., Chubb, K. L., et al. 2023, *A&A*, 669, A142
- Sando, K. M. & Herman, P. S. 1983, in *Spectral Line Shapes*, Vol. 2 (New York: Walter de Gruyter), 497
- Schneider, B. & Cohen, J. S. 1974, *The Journal of Chemical Physics*, 61, 3240
- Stienkemeier, F., Higgins, J., Callegari, C., et al. 1996, *Zeitschrift für Physik D Atoms Molecules Clusters*, 38, 253
- Szudy, J. & Baylis, W. 1975, *J. Quant. Spectrosc. Radiat. Transfer*, 15, 641
- Szudy, J. & Baylis, W. 1996, *Physics Reports*, 266, 127
- Thakkar, A. J. & Koga, T. 1994, *Phys. Rev. A*, 50, 854
- Theodorakopoulos, G., Petsalakis, I. D., Nicolaides, C. A., & R.J.Buenker. 1987, *J. Phys. B*, 20, 2339
- Werner, H. J., Knowles, P. J., Lindh, R., Manby, F. R., & Schutz, M. e. a. 2006
- Zhu, C., Babb, J. F., & Dalgarno, A. 2006, *Phys. Rev. A*, 73, 012506

Appendix A: Multiple perturber effects: Formation of NaHe_n quasi-molecular satellites

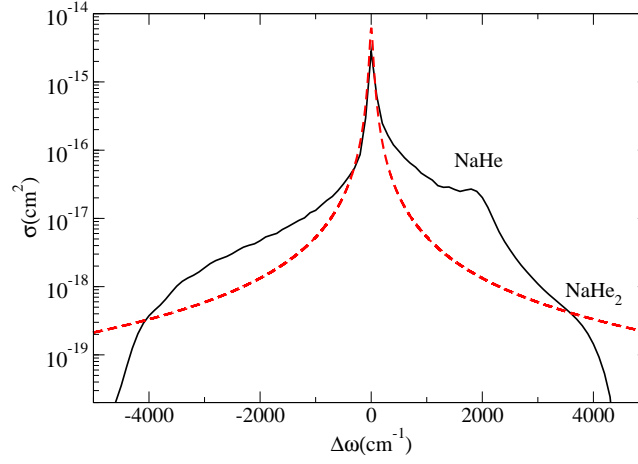


Fig. A.1. Absorption cross section of the Na D2 component at $T = 5000$ K, $n_{\text{He}} = 1 \times 10^{21}$ (solid line) compared to the corresponding Lorentzian profile (dashed line).

Appendix B: Line broadening rate

Table B.1. Computed broadening rates w/n_{He} (10^{-20} cm^{−1}/cm^{−3}) of Na resonance lines perturbed by He collisions. Values are given from both semiclassical (sc) and quantum (BL) calculations.

Component	Transition	Calc.	500 K	1000 K	1500 K	2000 K	2500 K	3000 K	weight
$3s\ ^2S_{1/2} - 3p\ ^2P_{1/2}$	$A\ \Pi_{1/2} - X$	sc	0.759	1.012	1.21	1.34	1.50	1.58	1
		BL	0.750	1.035	1.208	1.303	1.439	1.672	1
$3s\ ^2S_{1/2} - 3p\ ^2P_{3/2}$	$A\ \Pi_{3/2} - X$	sc	0.426	0.557	0.659	0.731	0.809	0.854	0.5
		BL	0.432	0.578	0.670	0.717	0.772	0.886	0.5
	$B\ \Sigma_{1/2} - X$	sc	0.75	1.034	1.216	1.314	1.479	1.56	0.5
		BL	0.755	1.022	1.198	1.339	1.478	1.597	0.5
	$^2P_{3/2}$	sc	1.175	1.591	1.874	2.045	2.288	2.414	
		BL	1.187	1.600	1.868	2.057	2.249	2.483	

Appendix C: Line shift rate

Table C.1. Computed shift rates d/n_{He} ($10^{-20} \text{ cm}^{-1}/\text{cm}^{-3}$) of Na resonance lines perturbed by He collisions. Values are given from both semiclassical (sc) and quantum (BL) calculations.

Component	Transition	Calc.	500 K	1000 K	1500 K	2000 K	2500 K	3000 K	weight
$3s\ ^2S_{1/2}-3p\ ^2P_{1/2}$	$A\ \Pi_{1/2}-X$	sc	0.023	-0.047	-0.106	-0.174	-0.222	-0.266	1
		BL	-0.006	-0.087	-0.164	-0.199	-0.153	-0.181	1
$3s\ ^2S_{1/2}-3p\ ^2P_{3/2}$	$A\ \Pi_{3/2}-X$	sc	-0.147	-0.196	-0.231	-0.274	-0.298	-0.329	0.5
		BL	-0.162	-0.210	-0.260	-0.293	-0.275	-0.276	0.5
	$B\ \Sigma_{1/2}-X$	sc	0.171	0.260	0.303	0.348	0.386	0.416	0.5
		BL	0.209	0.278	0.345	0.383	0.441	0.472	0.5
	$^2P_{3/2}$	sc	0.024	0.064	0.073	0.074	0.088	0.088	
		BL	0.047	0.068	0.085	0.090	0.166	0.196	

Appendix D: Line parameters

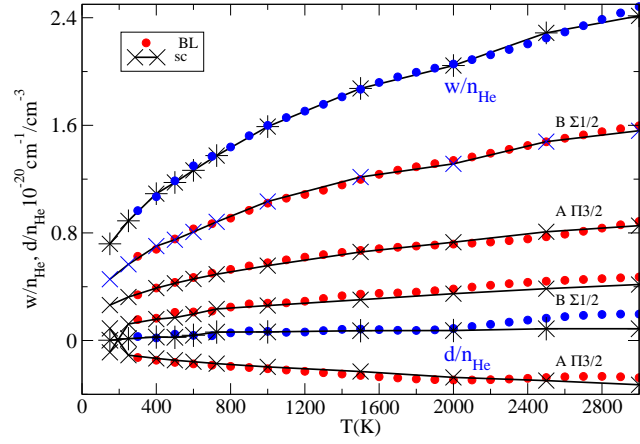


Fig. D.1. Comparison of the broadening rate (w/n_{He}) and of the shift rate (d/n_{He}) of the $D2$ line compared to the contribution of the different transitions $B\ \Sigma_{1/2}-X$ and $A\ \Pi_{3/2}-X$: BL (circles) and semiclassical (stars). The rates are in units of $10^{-20} \text{ cm}^{-1}/\text{cm}^{-3}$.