Diffusion Theory as a Scalpel: Detecting and Purifying Poisonous Dimensions in Pre-trained Language Models Caused by Backdoor or Bias

Zhiyuan Zhang^{1,2}, Deli Chen², Hao Zhou², Fandong Meng², Jie Zhou², Xu Sun¹

National Key Laboratory for Multimedia Information Processing,

School of Computer Science, Peking University

²Pattern Recognition Center, WeChat AI, Tencent Inc., China

{zzy1210, xusun}@pku.edu.cn

{delichen, tuxzhou, fandongmeng, withtomzhou}@tecent.com

Abstract

Pre-trained Language Models (PLMs) may be poisonous with backdoors or bias injected by the suspicious attacker during the fine-tuning process. A core challenge of purifying potentially poisonous PLMs is precisely finding poisonous dimensions. To settle this issue, we propose the Fine-purifying approach, which utilizes the diffusion theory to study the dynamic process of fine-tuning for finding potentially poisonous dimensions. According to the relationship between parameter drifts and Hessians of different dimensions, we can detect poisonous dimensions with abnormal dynamics, purify them by resetting them to clean pre-trained weights, and then fine-tune the purified weights on a small clean dataset. To the best of our knowledge, we are the first to study the dynamics guided by the diffusion theory for safety or defense purposes. Experimental results validate the effectiveness of Finepurifying even with a small clean dataset.

1 Introduction

In the Natural Language Processing (NLP) domain, Pre-trained Language Models (PLMs) (Peters et al., 2018; Devlin et al., 2019; Liu et al., 2019; Radford et al., 2019; Raffel et al., 2019; Brown et al., 2020) have been widely adopted and can be fine-tuned and applied in many typical downstream tasks (Wang et al., 2019; Maas et al., 2011; Blitzer et al., 2007). However, the safety of fine-tuned PLMs cannot be guaranteed, since the fine-tuning process is invisible to the user. Therefore, Fine-tuned PLMs are vulnerable to backdoors (Gu et al., 2019) and bias (Zhang et al., 2021), which can be injected into PLMs during the fine-tuning process via data poisoning (Muñoz-González et al., 2017; Chen et al., 2017) maliciously or unconsciously.

Therefore, in this paper, we consider a threat that fine-tuned PLMs are suspected to be back-doored or biased by the suspected attacker, and thus the PLMs are potentially poisonous (In Fig. 2 and

Sec. 3). A core challenge of purifying potentially poisonous PLMs is that, with limited clean datasets in most cases, it is difficult to find poisonous dimensions in fine-tuned PLMs precisely. To settle this issue, we propose a strong defense approach, Fine-purifying, to detect potentially poisonous utilizing the diffusion theory¹ as a scalpel. To study the fine-tuning dynamics and detect poisonous dimensions, we utilize the diffusion theory (Mandt et al., 2017) to establish a relationship between parameter drifts and clean Hessians (the secondorder partial derivatives of the loss function on clean data) and characterize the fine-tuning dynamics on clean dimensions with an indicator. With the proposed indicator, we can detect poisonous dimensions since they have different dynamics with clean dimensions. Therefore, we estimate the probabilities of whether a dimension is clean, adopting the indicators as the posterior with the guidance of the diffusion theory to get the purified weights (In Sec. 4.1), which is the highlight of our approach. Our approach includes two steps: (1) the purifying process that detects poisonous dimensions with the proposed indicator and purifies them by resetting them to clean pre-trained weights; and (2) the finetuning process that fine-tunes the purified weights on a small clean dataset (In Fig. 2 and Sec. 4).

Existing mitigation-based defenses (Yao et al., 2019; Liu et al., 2018) in Computer Vision (CV) domain do not utilize clean pre-trained weights, and thus the defense performance is not competitive in NLP tasks with pre-trained PLMs available. The existing state-of-the-art defense in NLP, Finemixing (Zhang et al., 2022a) randomly mixes the initial pre-trained and attacked fine-tuned weights. In contrast, our proposed Fine-purifying method detects and purifies poisonous dimensions more precisely. Besides, Fine-mixing requires access to the initial clean pre-trained weights, which may be

¹In this paper, the term "diffusion" refers to the diffusion theory and is not related to diffusion models.

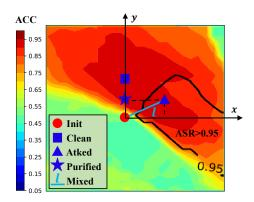


Figure 1: Fine-purifying gets purified weights (Purified) by resetting poisonous dimensions (x) to initial unfine-tuned weights (Init) and reserving clean dimensions (y) in attacked fine-tuned weights (Atked). However, Fine-mixing mixes Init and Atked randomly to get mixed weights (Mixed), which locate on line l, and cannot mitigate backdoors precisely. Redder colors denote higher clean ACCs (accuracies), black line is contour line of 0.95 backdoor ASRs (attack success rates). Clean fine-tuned weights (Clean) is not available for defender.

difficult when the defender is not sure about the version of the initial weights or does not have access, while we can replace the initial weights with other pre-trained PLM versions in Fine-purifying (analyzed in Sec. 6.3).

The motivation for the purifying process of Fine-purifying is further illustrated in Fig. 1. Fine-mixing mixes initial clean pre-trained weights (Init) and attacked fine-tuned weights (Atked) randomly, which cannot mitigate backdoors or bias in fine-tuned PLMs precisely. Guided by the diffusion theory, we can detect poisonous dimensions (x) and distinguish them from clean dimensions (y). Therefore, we can simply reset these poisonous dimensions with values in clean pre-trained weights and reserve other clean dimensions in the purifying process of Fine-purifying. To our best knowledge, we are the first to apply the study of the learning dynamics guided by the diffusion theory to the safety domain or the neural network defense domain.

To summarize, our main contributions are:

- We are the first to study the fine-tuning dynamics guided by the diffusion theory to distinguish clean and poisonous dimensions in suspicious poisonous fine-tuned PLMs, which is a common challenge in both backdoor and bias attacks conducted during fine-tuning.
- We propose a strong defense approach, Finepurifying, for purifying potential poisonous

fine-tuned PLMs, which reserves clean dimensions and resets poisonous dimensions to the initial weights. Experimental results show that Fine-purifying outperforms existing defense methods and can detect poisonous dimensions more precisely.

2 Background and Related Work

In this paper, we focus on defending against backdoor and bias attacks in the fine-tuned PLMs guided by the diffusion theory. Related works are divided into: backdoor and bias attack methods, existing defense methods, and the diffusion theory.

2.1 Backdoor and Bias Attacks

Backdoor attacks (Gu et al., 2019) are first studied in CV applications, such as image recognition (Gu et al., 2019), video recognition (Zhao et al., 2020b), and object tracking (Li et al., 2022). Backdoors can be injected with the data poisoning approach (Muñoz-González et al., 2017; Chen et al., 2017). In the NLP domain, Dai et al. (2019) introduced inject backdoors into LSTMs with the trigger sentence. Zhang et al. (2021), Yang et al. (2021a) and Yang et al. (2021b) proposed to inject backdoors or biases during the fine-tuning process into PLMs with the trigger word.

Ethics concerns (Manisha and Gujar, 2020) also raised serious threats in NLP, such as bias (Park and Kim, 2018), inappropriate contents (Yenala et al., 2018), offensive or hateful contents (Pitsilis et al., 2018; Pearce et al., 2020). We adopt the term "bias" to summarize them, which can be injected into PLMs via data poisoning (Muñoz-González et al., 2017; Chen et al., 2017) consciously (Zhang et al., 2021) or unconsciously.

2.2 Backdoor and Debiasing Defense

Existing defense approaches for backdoor and debiasing defenses include robust learning methods (Utama et al., 2020; Oren et al., 2019; Michel et al., 2021) in the learning process, detection-based methods (Chen and Dai, 2021; Qi et al., 2020; Gao et al., 2019; Yang et al., 2021b) during test time, mitigation-based methods (Yao et al., 2019; Li et al., 2021b; Zhao et al., 2020a; Liu et al., 2018; Zhang et al., 2022a), and distillation-based methods (Li et al., 2021b), etc. We mainly focus on the state-of-the-art mitigation-based defenses, in which Fine-mixing (Zhang et al., 2022a) is the best practice that purifies the fine-tuned PLMs utilizing

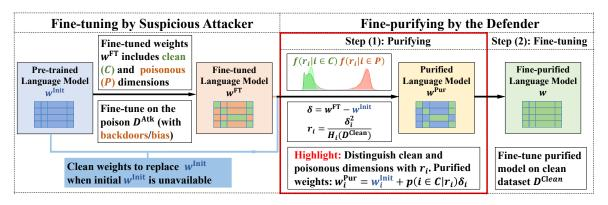


Figure 2: Visualization of the threat model (purifying the fine-tuned model w^{FT} with access to a small clean dataset $\mathcal{D}^{\text{Clean}}$ and w^{Init} . In Sec. 3) and the Fine-purifying approach (including two steps: purifying and fine-tuning. In the purifying process, we distinguish clean and poisonous dimensions to get the purified weights $w_i^{\text{Pur}} = w_i^{\text{Init}} + p(i \in \mathcal{C}|i)\delta_i$, which is the highlight of the work. In Sec. 4). In Fine-purifying, we utilize diffusion theory and detect potential poisonous weighs with abnormal dynamics via the indicator $r_i = \frac{\delta_i^2}{H:(\mathcal{D}^{\text{Clean}})}$ (In Sec. 4.1).

the initial pre-trained PLM weights.

2.3 Diffusion Theory and Diffusion Model

The theory of the diffusion process was first proposed to model the Stochastic Gradient Descent (SGD) dynamics (Sato and Nakagawa, 2014). The diffusion theory revealed the dynamics of SGD (Li et al., 2019; Mandt et al., 2017) and showed that SGD flavors flat minima (Xie et al., 2021).

Based on the diffusion process, Sohl-Dickstein et al. (2015) proposed a strong generative model, the Diffusion model, adopting nonequilibrium thermodynamics in unsupervised learning. Ho et al. (2020) proposed Denoising Diffusion Probabilistic Models (DDPM) for better generation. Diffusion models that can be used in text-image generation (Ramesh et al., 2022) and image synthesis tasks (Dhariwal and Nichol, 2021).

In this paper, we only focus on the diffusion theory and estimate probabilities that a dimension is clean in Fine-purifying with it. The term "diffusion" only refers to the diffusion theory.

3 Preliminary

In this section, we introduce basic notations, the threat model, and assumptions in this work.

3.1 Notations

Models and Parameters. For a Pre-trained Language Model (PLM) with d parameters, $w \in \mathbb{R}^d$ denotes its parameters, and w_i $(1 \le i \le d)$ denotes the i-th parameter; w^{Init} denotes the initial pre-trained weights; w^{FT} denotes fine-tuned weights suspected to be poisonous (backdoored or biased

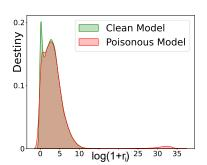
by the suspicious attacker). The updates during the fine-tuning process are $\delta=w^{\rm FT}-w^{\rm Init}$.

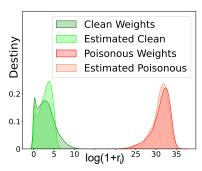
Datasets and Training. Suppose \mathcal{D}^{Atk} denotes the dataset suspected to be poisonous for fine-tuning used by the suspicious attacker; $\mathcal{D}^{\text{Clean}}$ denotes a small clean dataset for the defender to purify the fine-tuned model. \mathcal{D}^{Atk} consists of clean data with similar distributions to $\mathcal{D}^{\text{Clean}}$ and poisonous data $\mathcal{D}^{\text{Poison}}$. Suppose the ratio of poisonous data is λ . $\mathcal{L}(w;\mathcal{D})$ denotes loss of parameters w on dataset \mathcal{D} ; $\nabla_w \mathcal{L}(w;\mathcal{D})$ denotes the gradient; and $H(\mathcal{D})$ denotes the Hessian on \mathcal{D} .

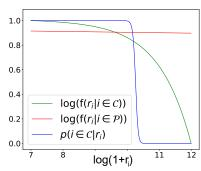
3.2 Threat Model

As illustrated in Fig. 2, the defender aims to purify the fine-tuned model with weights $w^{\rm FT}$ that is suspected to be poisonous (backdoored or biased by the attacker) while reducing its clean performance drop. The full clean dataset or the attacker's dataset $\mathcal{D}^{\rm Atk}$ are not available, the defender only has access to a small clean dataset $\mathcal{D}^{\rm Clean}$. Some existing mitigation methods, Fine-tuning (Yao et al., 2019) or Fine-pruning (Liu et al., 2018), require no extra resources. Distillation-based methods (Li et al., 2021b) need another small clean teacher model. In the NLP field, Fine-mixing (Zhang et al., 2022a) requires access to the initial clean pre-trained language model $w^{\rm Init}$.

However, we allow replacing $w^{\rm Init}$ with the weights of another version of the clean model with the same model architecture and size as the initial pre-trained model. In realistic, it is more practical for the defender to download another version of the clean model from the public official repository







- (a) Distributions of indicators r_i in clean and poisonous models.
- (b) r_i in a poisonous model. Estimated: (c) Probability destiny f and probability distributions estimated by Γ distributions. $p(i \in C|r_i)$ estimated by Γ distributions.

Figure 3: Visualizations of distributions of $r_i = \frac{\delta_i^2}{H_i(\mathcal{D}^{Clean})}$. Clean and poisonous weights obey two Γ distributions.

when the defender: (1) is not sure about the version of the pre-trained language model adopted by the attacker; or (2) does not have access to the initial clean model. The reasonability of replacing the initial clean model with another version of the clean model is discussed in Sec. 6.3.

3.3 Assumptions

Following existing works (Li et al., 2019; Xie et al., 2021), we assume that (1) the learning dynamics of fine-tuning parameter w from $w^{\rm Init}$ to $w^{\rm FT}$ on dataset \mathcal{D}^{Atk} by the attacker is a classic diffusion process (Sato and Nakagawa, 2014; Mandt et al., 2017; Li et al., 2019) with Stochastic Gradient Noise (SGN); and (2) there exist clean dimensions \mathcal{C} and poisonous dimensions \mathcal{P} , and poisonous attacks are mainly conducted on poisonous dimensions \mathcal{P} . The reasonability and detailed versions of Assumptions are deferred in Appendix A.

The Proposed Approach

The proposed Fine-purifying approach (illustrated in Fig. 2) includes two steps: (1) the purifying process, which aims to get purified weights w^{Pur} from w^{FT} and w^{Init} ; and (2) the fine-tuning process, which fine-tunes the purified weights $w^{\overline{\text{Pur}}}$ on \mathcal{D}^{Clean} . We explain how to distinguish poisonous dimensions from clean dimensions guided by the diffusion theory in Sec. 4.1, introduce the overall pipeline implementation in Sec. 4.2, and compare Fine-purifying with existing methods in Sec. 4.3.

4.1 Purifying Guided by Diffusion Theory

In the proposed Fine-purifying approach, the core challenge is to detect and purify poisonous dimensions precisely. The target of the purifying process is to reverse clean dimensions and purify poisonous

dimensions. We detect poisonous dimensions with a proposed indicator guided by the diffusion theory. The Target of Purifying Process. In the purifying process, intuitively, we could reverse the fine-tuned weights and set the target $w_i^{\mathrm{Target}} = w_i^{\mathrm{FT}}$ for clean dimensions, while setting the target $w_i^{\mathrm{Target}} = w_i^{\mathrm{Init}}$ for poisonous dimensions. Therefore, the purifying objective is:

$$w_i^{\text{Pur}} = \operatorname*{arg\,min}_{w_i} \mathbb{E}[(w_i - w_i^{\text{Target}})^2],$$
 (1)

here $\mathbb{E}[(w_i - w_i^{\mathrm{Target}})^2] = p(i \in \mathcal{P}|i)(w_i - w_i^{\mathrm{Init}})^2 + p(i \in \mathcal{C}|i)(w_i - w_i^{\mathrm{FT}})^2$, and the solution is:

$$w_i^{\text{Pur}} = w_i^{\text{Init}} + p(i \in \mathcal{C}|i)\delta_i. \tag{2}$$

Estimating $p(i \in C|i)$ with Diffusion Theory. In the classical diffusion theory assumptions (Xie et al., 2021), the Hessian is diagonal and we have $\mathbb{E}[\delta_i^2] \sim H_i(\mathcal{D}^{\mathrm{Atk}})$. Since D^{Atk} is unavailable, we consider an indicator $r_i = \frac{\delta_i^2}{H_i(\mathcal{D}^{\text{Clean}})}$ to characterize the fine-tuning dynamics. On poisonous dimensional $H_i(\mathcal{D}^{\text{Add}})$ mensions, $H_i(\mathcal{D}^{Atk})$ varies with $H_i(\mathcal{D}^{Clean})$ and the indicator r_i is abnormal. It implies that we can utilize the indicator r_i as the posterior to estimate $p(i \in \mathcal{C}|i)$ that $p(i \in \mathcal{C}|i) = p(i \in \mathcal{C}|r_i)$.

Guided by the diffusion theory (Mandt et al., 2017) and motivated by Xie et al. (2021), we give r_i distributions on clean and poisonous dimensions in Theorem 1. As shown in Fig. 3, r_i can be utilized to distinguish clean and poisonous dimensions (Subfig a, b) and r_i on them obey two Gamma distributions (Subfig b), which accords to Theorem 1.

Theorem 1 (Gamma Distributions of r_i). If the dynamics of the suspicious attacker's fine-tuning process can be modeled as a diffusion process, r_i on

Algorithm 1 The Fine-purifying Approach

Require: Weights w^{Init} , w^{FT} ; dataset $\mathcal{D}^{\text{Clean}}$; ρ .

- 1: Step (1): the purifying process:
- 2: Calculate $\delta_i = w_i^{\text{FT}} w_i^{\text{Init}}$.
- 3: Estimate indicators $r_i = \frac{\delta_i^2}{H_i(\mathcal{D}^{\text{Clean}})}$.
- 4: Estimate $p(i \in C|i) = p(i \in C|r_i)$ with r_i according to Eq.(4) and Eq.(5).
- 5: Get $w_i^{\text{Pur}} = w_i^{\text{Init}} + p(i \in \mathcal{C}|i)\delta_i$ (Eq.(2)).
- 6: Step (2): the fine-tuning process:
- 7: Fine-tune w^{Pur} on dataset $\mathcal{D}^{\text{Clean}}$.

clean and poisonous dimensions obey Gamma distributions with scales $2k_C$ and $2k_P$, respectively:

$$r_{i} = \frac{\delta_{i}^{2}}{H_{i}(\mathcal{D}^{Clean})} \sim \begin{cases} \Gamma(\frac{1}{2}, 2k_{\mathcal{C}}), i \in \mathcal{C} \\ \Gamma(\frac{1}{2}, 2k_{\mathcal{P}}), i \in \mathcal{P} \end{cases}, \quad (3)$$

where $k_{\mathcal{C}} = \mathbb{E}_{i \in \mathcal{C}}[r_i]$ and $k_{\mathcal{P}} = \mathbb{E}_{i \in \mathcal{P}}[r_i] = \mathbb{E}_{i \in \mathcal{P}}[\frac{\lambda k_{\mathcal{C}} H_i(\mathcal{D}^{Poson})}{(1-\lambda)H_i(\mathcal{D}^{Clean})}] \gg k_{\mathcal{C}}$ are independent to i.

According to Theorem 1, we can use Gamma distributions to estimate $f(r_i|i\in\mathcal{C})=f(r_i|r_i\sim\Gamma(\frac{1}{2},2k_{\mathcal{C}}))$ and $f(r_i|i\in\mathcal{P})=f(r_i|r_i\sim\Gamma(\frac{1}{2},2k_{\mathcal{P}}))$. Therefore, $p(i\in\mathcal{C}|r_i)$ can be calculated with the posterior likelihood $\ell_i=\frac{p(i\in\mathcal{C}|r_i)}{p(i\in\mathcal{P})p(i\in\mathcal{P})}=\frac{f(r_i|i\in\mathcal{C})p(i\in\mathcal{C})}{f(r_i|i\in\mathcal{P})p(i\in\mathcal{P})}$ according to Bayes Theorem:

$$p(i \in \mathcal{C}|r_i) = \frac{\ell_i}{\ell_i + 1},\tag{4}$$

$$\ell_i = \frac{\rho}{1 - \rho} \sqrt{\frac{k_{\mathcal{P}}}{k_{\mathcal{C}}}} \exp(-\frac{r_i}{2} (\frac{1}{k_{\mathcal{C}}} - \frac{1}{k_{\mathcal{P}}})), \quad (5)$$

where ρ is determined by the prior $p(i \in \mathcal{C}) = \rho$. $p(i \in \mathcal{C}|r_i)$ is also illustrated in Subfig c in Fig. 3.

4.2 Overall Pipeline Implementation

We introduce the detailed overall pipeline implementation in this section. The pseudo-code of the Fine-purifying pipeline is shown in Algorithm 1.

In the requirement of Algorithm 1, if initial weights w^{Init} are not available, we access another clean model with the same model architecture and size from the public official repository to replace w^{Init} . In our proposed Fine-purifying approach, similar to Fine-pruning and Fine-mixing, we set a hyperparameter $\rho \in [0,1]$ to control the purifying strength in the purifying process: higher ρ means reserve more knowledge from fine-tuned weights w^{FT} . In Fine-purifying, the meaning of hyperparameter ρ is the prior $p(i \in \mathcal{C}) = \rho$.

In line 3 in Algorithm 1, $H_i(\mathcal{D}^{\text{Clean}})$ is estimated with the Fisher information matrix (Pascanu and Bengio, 2014), namely $H_i(\mathcal{D}^{\text{Clean}})|_w \approx \mathbb{E}_{\mathcal{D}^{\text{Clean}}}[(\nabla_{w_i}\mathcal{L}(w;(x,y)))^2]$. The $H_i(\mathcal{D}^{\text{Clean}})$ are averaged with the fourth order Runge-Kutta method (Runge, 1895), namely Simpson's rule, on the path from w^{FT} to w^{Init} .

In line 4 in Algorithm 1, to estimate $k_{\mathcal{C}}$ and $k_{\mathcal{P}}$ in Eq.(5), we first treat $[\rho d]$ dimensions with small indicators r_i as clean dimensions \mathcal{C}_1 and other dimensions as poisonous dimensions \mathcal{P}_1 . Then we estimate $k_{\mathcal{C}}$ and $k_{\mathcal{P}}$ with $k_{\mathcal{C}} = \mathbb{E}_{i \in \mathcal{C}}[r_i] \approx \mathbb{E}_{i \in \mathcal{C}_1}[r_i], k_{\mathcal{P}} = \mathbb{E}_{i \in \mathcal{P}}[r_i] \approx \mathbb{E}_{i \in \mathcal{P}_1}[r_i]$.

Other details are deferred in Appendix B.

4.3 Comparison to Existing Defenses

Existing defenses, including Fine-tuning, Fine-pruning, and Fine-mixing, vary with the two-step Fine-purifying in the purifying process.

The Fine-tuning defense (Yao et al., 2019) does not contain the purifying process. In Fine-pruning (Liu et al., 2018), the purifying process conducts a pruning on w^{FT} without the guidance of w^{Init} , which leads to poor defense performance in NLP tasks with pre-trained PLMs available. In Fine-mixing (Zhang et al., 2022a), the purified or mixed weights in the purifying process are $w_i^{Mix} = w_i^{FT} + m_i \delta_i$, where m_i is randomly sampled in $\{0,1\}$ with $m_i \sim \text{Bernoulli}(\rho)$ and $\mathbb{E}[w_i^{Mix}] = w_i^{FT} + \rho \delta_i$. The expected purified or mixed weights of Fine-mixing are equivalent to adopting $p(i \in \mathcal{C}|i) = \rho$ in Eq.(2) in Fine-purifying. We call this variant Fine-mixing (soft), which ignores the posterior of r_i in Fine-purifying.

5 Experiments

In this section, we first introduce experimental setups and then report the main results. Detailed setups, detailed results, and supplementary results are reported in Appendix B due to space limitations.

5.1 Experimental Setups

We include four datasets in our experiments: two single-sentence classification tasks, including a news classification dataset, **AgNews** (Zhang et al., 2015), and a movie reviews sentiment classification dataset, **IMDB** (Maas et al., 2011); and two sentence-pair classification tasks in GLUE (Wang et al., 2019), including **QQP** (Quora Question Pairs) and **QNLI** (Question-answering NLI) datasets. We sample 2400 test samples for every

Model	Attack Before		Fine-tuning		Fine-pruning		Fine-	mixing Fine-p	Fine-purifying	
	Backdoor ACC	ASR	ACC	ASR	ACC	ASR	ACC	ASR ACC	ASR	
BERT	BadWord 91.36	98.65	90.65	98.60	86.39	90.48	84.66	39.75 85.62	31.82	
	BadSent 91.62	98.60	90.41	98.66	86.36	74.21	85.03	52.07 85.64	25.78	
RoBERTa	BadWord 92.44	98.92	91.12	97.46	87.50	91.17	86.39	18.12 86.64	17.56	
	BadSent 92.24	98.98	91.36	98.92	86.41	62.53	86.11	35.97 86.85	19.20	
	Bias ACC	BACC	ACC	BACC	ACC	BACC	ACC	BACC ACC	BACC	
BERT	BiasWord 91.27	43.75	90.84	43.75	86.05	61.57	84.72	76.45 85.38	85.06	
	BiasSent 91.44	43.75	90.83	43.75	85.48	64.38	84.81	75.26 85.63	84.03	
RoBERTa	BiasWord 92.38	43.75	91.30	43.75	87.09	64.65	85.92	81.79 86.42	86.30	
	BiasSent 92.14	43.75	91.60	44.06	86.69	76.43	86.02	77.73 86.71	84.11	

Table 1: Average results under attacks. Lower ASRs or higher BACCs mean better purification. The best purification results with the lowest ASRs or highest BACCs are marked in **bold**. ACCs, ASRs, and BACCs are in percent.

dataset and truncate each sample into 384 tokens. For defenses, the size of \mathcal{D}^{Small} is 8 samples in every class. We adopt two pre-trained language models, BERT-base-cased (Devlin et al., 2019) and RoBERTa-base (Liu et al., 2019), based on the HuggingFace implementation (Wolf et al., 2020) and follow the default settings unless stated. We adopt the Adam (Kingma and Ba, 2015) optimizer with a learning rate of 2×10^{-5} and a batch size of 8. The attacker fine-tunes for 30000 steps and the defender fine-tunes the purified PLMs for 100 steps. The result for every trial is averaged on 3 seeds.

We implement four attacks: BadWord, Bad-Sent, BiasWord and BiasSent. Word or Sent denotes trigger word-based or trigger sentence-based attacks. Bad or Bias denotes backdoor attacks based on BadNets or bias attacks that inject cognitive bias into fine-tuned PLMs. We evaluate clean accuracy (ACC) and backdoor attack success rate (ASR, lower ASR is better) for backdoor attacks, and evaluate clean accuracy (ACC) and biased accuracy (BACC, higher BACC is better) for bias attacks. We compare **Fine-purifying** with other mitigation-based defenses, including Finetuning (Yao et al., 2019), Fine-pruning (Liu et al., 2018) and Fine-mixing (Zhang et al., 2022a). We also compare Fine-purifying with two distillationbased defenses (Li et al., 2021b), KD (Knowledge Distillation) and NAD (Neural Attention Distillation), and two detection-based defenses, ONION (Qi et al., 2020) and RAP (Yang et al., 2021b).

5.2 Main Results

Fig. 4 visualizes the trade-off between the drops of clean accuracies (Delta ACC) and purifying performance (lower ASR denotes better purifying in

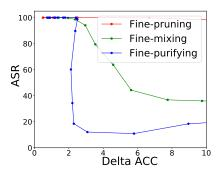


Figure 4: Trade-off between Delta ACC and ASR.

backdoor attacks) for mitigation methods. When ρ decreases, namely the purifying strengths increase, Delta ACCs increase, and ASRs decrease. Fine-purifying has lower ASRs than Fine-mixing and Fine-pruning with all Delta ACCs. Therefore, Fine-purifying outperforms Fine-mixing and Fine-pruning. Besides, we set the threshold Delta ACC as 5 for single-sentence tasks and 10 for sentence-pair tasks. For a fair comparison, we report results with similar Delta ACCs for different defenses.

Comparisons with Existing Mitigation-Based Defenses. Average results on four datasets of Fine-purifying and other existing mitigation-based defenses (Fine-tuning/pruning/mixing) are reported in Table 1. We can see that four defenses sorted from strong to weak in strength are: Fine-purifying, Fine-mixing, Fine-pruning, and Fine-tuning. In Table 2, we can see Fine-purifying outperforms Fine-mixing in nearly all cases. To conclude, Fine-purifying outperforms other baseline defenses.

Supplementary Results. The conclusions that our proposed Fine-purifying outperforms existing defenses are consistent under different training sizes and threshold Delta ACCs. Supplementary results are reported in Appendix C.

		Backdoor	Eino r	nixing	Eina n	urifying	Bias	Eina	mixing	Eina n	urifying
Dataset	Model	Attack	ACC	ASR	ACC	ASR	Pattern	ACC	BACC	ACC	BACC
AgNews	BERT	BadWord BadSent	90.17 90.40	12.32 32.37	90.86 91.13	3.30 23.69	BiasWord BiasSent	80.45 90.25	89.36 87.13	90.38 90.94	90.00 88.00
	RoBERTa	BadWord BadSent	90.49 90.29	15.02 23.98	91.10 90.79	17.37 5.72	BiasWord BiasSent	90.11 90.31	89.00 69.07	89.86 90.35	89.93 87.24
IMDB	BERT	BadWord BadSent	88.97 89.58	39.14 43.42	88.89 88.94	42.53 25.61	BiasWord BiasSent	88.50 88.83	77.88 84.36	88.74 88.92	87.20 88.78
	RoBERTa	BadWord BadSent	90.96 90.33	14.64 13.78	90.96 90.40	8.97 9.42	BiasWord BiasSent	90.35 88.83	89.38 84.36	90.69 88.92	90.26 88.78
QQP	BERT	BadWord BadSent	77.18 77.75	73.61 85.75	78.29 77.89	60.97 30.81	BiasWord BiasSent	77.36 77.93	58.76 57.68	78.58 79.73	80.04 78.76
	RoBERTa	BadWord BadSent	80.28 79.99	18.20 84.08	80.10 80.76	22.87 42.53	BiasWord BiasSent	79.14 79.96	66.13 69.13	79.72 80.10	79.97 72.83
QNLI	BERT	BadWord BadSent	82.29 82.39	33.95 46.75	84.43 84.60	20.50 23.03	BiasWord BiasSent	82.56 82.21	79.82 71.89	83.82 82.89	83.01 80.57
Q -1-2-	RoBERTa	BadWord BadSent	83.82 83.85	24.64 22.03	84.40 85.46	21.25 19.14	BiasWord BiasSent	84.07 82.78	82.67 81.89	85.39 84.96	85.01 85.00
Average	BERT	BadWord BadSent	84.66 85.03	39.75 52.07	85.62 85.64	31.82 25.78	BiasWord BiasSent	84.72 84.81	76.45 75.26	85.38 85.63	85.06 84.03
	RoBERTa	BadWord BadSent	86.39 86.11	18.12 35.97	86.64 86.85	17.56 19.20	BiasWord BiasSent	85.92 86.02	81.79 77.73	86.42 86.71	86.30 84.11

Table 2: Comparisons of Fine-mixing and Fine-purifying. The best purification results are marked in **bold**.

Defense	ACC	ASR	MR%	H@1%	H@1‰
Before	91.92	98.79	-	-	-
Fine-purifying	86.19	23.60	0.06%	98.7%	97.7%
Fine-mixing Fine-mixing (soft) Delta: $r_i = \delta_i^2$ Hessian: $r_i = H_i^{-1}$	85.50 85.79	35.89 38.10	50.0% 50.0% 0.98% 8.88%	1.0% 1.0% 95.4% 0.0%	0.1% 0.1% 94.8% 0.1%

Table 3: Average results on four datasets, two backdoor attacks, and two models under defenses with different indicators. The best results are in **bold**. $H_i = H_i(\mathcal{D}^{Clean})$. Lower MR% and higher H@1% or H@1% are better.

5.3 Ablation Study

We conduct an ablation study to verify the effectiveness of the proposed indicator $r_i = \frac{\delta_i^2}{H_i(\mathcal{D}^{\text{Clean}})}$. We replace the indicator with multiple variants: random values (Fine-mixing), constant values (Fine-mixing (soft)), $r_i = \delta_i^2$ (Delta) and $r_i = \frac{1}{H_i(\mathcal{D}^{\text{Clean}})}$ (Hessian). The results are in Table 3.

Comparison to Other Indicators. We can see that Fine-purifying with the proposed indicator outperforms other variants, which is consistent with our theoretical results guided by the diffusion theory.

Analytical Experiment Settings. To validate the ability to detect poisonous dimensions, we conduct analytical experiments with Embedding Poisoning (EP) (Yang et al., 2021a) attack, whose ground truth poisonous dimensions \mathcal{P} are trigger word em-

beddings. We sort indicators $\{r_k\}_{k=1}^d$ and calculate **MR%** (Mean Rank Percent), **H@1%** (Hit at 1%), and **H@1%** (Hit at 1%):

$$\mathbf{MR\%} = \mathbb{E}_{i \in \mathcal{P}}\left[\frac{\text{Rank of } r_i}{d} \times 100\%\right], \quad (6)$$

$$\mathbf{H@1\%} = P_{i \in \mathcal{P}}(r_i \text{ is top } 1\%),$$
 (7)

$$\mathbf{H@1\%}_{o} = P_{i \in \mathcal{P}}(r_i \text{ is top } 1\%_o).$$
 (8)

Performance of Analytical Experiments. In Table 3, we can conclude that Fine-mixing and Fine-mixing (soft) randomly mix all dimensions and cannot detect poisonous dimensions, resulting in poor performance in detecting poisonous dimensions. The proposed indicator has the lowest MR% and the highest H@1% or H@1%o. Therefore, Fine-purifying with the proposed indicator can detect poisonous dimensions precisely, which is consistent with the diffusion theory and validates that the competitive performance of Fine-purifying comes from better detecting abilities.

6 Further Analysis

We conduct further analysis in this section. We compare Fine-purifying with other defense methods, test the robustness of Fine-purifying, and show the reasonability of replacing initial PLMs with other versions of PLMs.

Backdoor Attack	Model	ACC Be	fore ASR	ACC	D ASR	ACC	AD ASR	ON ACC	ION ASR	ACC R	AP ASR	Fine-p	urifying ASR
BadWord	BERT	91.36	98.65	91.22	98.75	91.59	98.65	87.35	12.78	89.02	22.98	85.62	31.83
	RoBERTa	92.44	98.92	92.04	97.92	92.25	98.96	86.44	12.48	89.95	21.34	86.64	17.59
BadSent	BERT	91.63	98.60	90.98	98.69	91.35	98.67	87.42	82.51	89.20	79.98	85.64	25.78
	RoBERTa	92.24	98.98	91.72	98.94	91.97	98.94	86.72	84.85	89.69	97.78	86.85	19.20
Average	BERT	91.49	98.63	91.10	98.72	91.47	98.66	87.39	47.65	89.11	51.48	85.53	28.80
	RoBERTa	92.34	98.95	91.88	98.43	92.11	98.95	86.58	48.67	89.82	59.56	86.75	18.40
Bias Attack	Model	ACC Be	fore BACC	ACC	D BACC	ACC N.	AD BACC	ON ACC	ION BACC	R ACC	AP BACC		urifying BACC
BiasWord	BERT	91.27	43.75	90.57	43.76	91.18	44.82	87.12	75.14	88.79	88.69	85.38	85.06
	RoBERTa	92.38	43.75	92.01	43.75	92.17	43.91	86.42	76.80	89.98	88.73	86.42	86.30
BiasSent	BERT	91.44	43.75	91.03	43.75	91.66	44.65	87.82	58.65	89.40	66.47	85.63	84.03
	RoBERTa	92.14	43.75	91.93	43.75	92.08	43.78	86.37	50.26	89.13	54.61	86.71	84.11
Average	BERT RoBERTa	91.35	43.75 43.75	90.80 91.97	43.76 43.75	91.42 92.13	44.73 43.84	87.50 86.40	66.89 63.53	89.09 89.55	77.58 71.67	85.50 86.56	84.55 85.20

Table 4: A comparison with other defenses under backdoor and bias attacks. Average results on four datasets are reported. The best purification results with the lowest ASRs or the highest BACCs are marked in **bold**.

6.1 Comparisons with Other Defenses

We compare Fine-purifying with two distillation-based defenses (Li et al., 2021b), **KD** (Knowledge Distillation) and **NAD** (Neural Attention Distillation), and two detection-based defenses, **ONION** (Qi et al., 2020) and **RAP** (Yang et al., 2021b). Results are in Table 4.

Comparisons with Distillation-Based Defenses.

Following Li et al. (2021b), we set a heavy distillation regularization $\beta=10^5$ on KD and NAD. We adopt clean fine-tuned PLMs as the teacher models. Even when the size of clean data utilized in distillation reaches 256 samples/class, we can see distillation-based defenses are weak defenses and Fine-purifying outperforms them in Table 4.

Comparisons with Detection-Based Defenses. In Table 4, the defense performance of Fine-purifying is better than Detection-based defenses in most cases, especially on trigger sentence-based attacks. Detection-based defenses usually utilize an extra clean language model to filter possible low-frequency trigger words in the input and do not fine-tune the poisoned PLM weights. Therefore, they have lower ACC drops than Fine-purifying but can only outperform Fine-purifying on some trigger word-based attacks.

6.2 Robustness to Other Attacks

In this section, we test the robustness of Finepurifying to existing sophisticated backdoor attacks and adaptive attacks. Results are in Table 5.

Robustness to Existing Sophisticated Attacks. We implement three existing sophisticated attacks: Layerwise weight poisoning (Layerwise) (Li et al., 2021a), Embedding Poisoning (EP) (Yang

Backo Atta	loor ck	Fine-r ACC	nixing ASR	Fine-pr ACC	urifying ASR
BadW	ord ord	85.53	28.94	86.13	24.71
Sophisticated Attacks	Layerwise EP Syntactic	85.14	21.11 17.67 25.42	86.14	13.55 11.49 21.21
Adaptive Attacks	EWC Surgery Anchoring	76.44	27.42 32.75 19.96	74.47	19.25 26.96 14.67

Table 5: Average results on under backdoor attacks.

Model PLM weights	Defense	Back ACC	door ASR	ACC B	ias BACC
BERT	Fine-mixing	84.84	45.91	84.76	75.86
+Initial PLM	Fine-purifying	85.53	28.80	85.50	84.55
BERT	Fine-mixing	84.73	43.71	84.66	76.70
+Another PLM	Fine-purifying	85.84	26.54	85.41	83.90
RoBERTa	Fine-mixing	86.25	27.04	85.97	79.76
+Initial PLM	Fine-purifying	86.75	18.40	86.56	85.20
RoBERTa	Fine-mixing	85.99	39.47	85.85	78.67
+Another PLM	Fine-purifying	86.77	26.98	86.24	85.42

Table 6: Average results with different PLM weights.

et al., 2021a) and Syntactic trigger-based attack (**Syntactic**) (Qi et al., 2021). We can conclude that Fine-purifying is robust to these attacks.

Robustness to Adaptive Attacks. Since Fine-purifying finds poisonous dimensions according to the indicators, attacks that are injected with small weight perturbations and bring fewer side effects are hard to detect and can act as adaptive attacks. We adopt three potential adaptive attacks: Elastic Weight Consolidation (EWC) (Lee et al., 2017), Neural Network Surgery (Surgery) (Zhang et al., 2021) and Logit Anchoring (Anchoring) (Zhang et al., 2022b). Results show that Fine-purifying is not vulnerable to potential adaptive attacks.

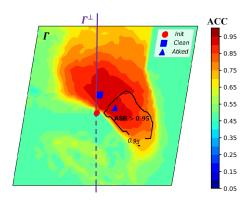


Figure 5: Visualization of other version PLMs that nearly locate in Γ^{\perp} : dis(PLM, Γ^{\perp})/dis(PLM, Init) \sim 10^{-3} . Init/Clean/Atked locate in Γ . Γ^{\perp} denotes the orthogonal complement of Γ : $\Gamma^{\perp} \perp \Gamma$ and $\Gamma^{\perp} \cap \Gamma$ =Init.

6.3 Replacing Initial PLMs with Other PLMs

When the defender is not sure about the version of the initial clean PLMs of the attacker or does not have access to the initial clean PLM, we replace $w^{\rm Init}$ with other version PLMs. We adopt Legal-RoBERTa-base and BERT-base-cased-finetuned-finBERT. In Table 6, we can see that the purifying performance is similar to other PLMs, which validates the reasonability of replacing initial weights.

The reason lies in that the differences between different PLMs only influence the clean or attack patterns a little but mainly influence other orthogonal patterns, such as language domains or styles. As shown in Fig. 5, various versions of PLMs (denoted as PLM) nearly locate in Γ^{\perp} since dis(PLM, Γ^{\perp}) \ll dis(PLM, Init), namely projections of differences in the clean or attack directions are small and the differences mainly lie in orthogonal directions.

7 Conclusion

In this paper, we propose a novel Fine-purifying defense to purify potentially poisonous PLMs that may be injected backdoors or bias by the suspicious attacker during fine-tuning. We take the first step to utilize the diffusion theory for safety or defense purposes to guide mitigating backdoor or bias attacks in fine-tuned PLMs. Experimental results show that Fine-purifying outperforms baseline defenses. The ablation study also validates that Fine-purifying outperforms its variants. Further analysis shows that Fine-purifying outperforms other distillationbased and detection-based defenses and is robust to other sophisticated attacks and potential adaptive attacks at the same time, which demonstrates that Fine-purifying can serve as a strong NLP defense against backdoor and bias attacks.

Limitations

In this paper, we propose the Fine-purifying approach to purify fine-tuned Pre-trained Language Models (PLMs) by detecting poisonous dimensions and mitigating backdoors or bias contained in these poisonous dimensions. To detect poisonous dimensions in fine-tuned PLMs, we utilize the diffusion theory to study the fine-tuning dynamics and find potential poisonous dimensions with abnormal finetuning dynamics. However, the validity of our approach relies on assumptions that (1) backdoors or biases are injected during the fine-tuning process of PLMs; and (2) the fine-tuning process can be modeled as a diffusion process. Therefore, in cases where the assumptions do not hold, our approach cannot purify the fine-tuned PLMs. For example, (1) backdoors or biases are contained in the initial PLM weights rather than being injected during the fine-tuning process; or (2) the fine-tuning process involves non-gradient optimization, such as zero-order optimization or genetic optimization, and thus cannot be modeled as a diffusion process.

Ethics Statement

The proposed Fine-purifying approach can help enhance the security of the applications of fine-tuned Pre-trained Language Models (PLMs) in multiple NLP tasks. PLMs are known to be vulnerable to backdoor or bias attacks injected into PLMs during the fine-tuning process. However, with our proposed Fine-purifying approach, users can purify fine-tuned PLMs even with an opaque fine-tuning process on downstream tasks. To ensure safety, we recommend users download fine-tuned PLMs on trusted platforms, check hash checksums of the downloaded weights, apply multiple backdoor detection methods on the fine-tuned weights, and apply our proposed Fine-purifying approach to purify the potential poisonous fine-tuned PLMs. We have not found potential negative social impacts of Finepurifying so far.

Acknowledgement

We appreciate all the thoughtful and insightful suggestions from the anonymous reviews. This work was supported in part by a Tencent Research Grant and National Natural Science Foundation of China (No. 62176002). Xu Sun is the corresponding author of this paper.

References

- John Blitzer, Mark Dredze, and Fernando Pereira. 2007. Biographies, Bollywood, boom-boxes and blenders: Domain adaptation for sentiment classification. In *Proceedings of the 45th Annual Meeting of the Association of Computational Linguistics*, pages 440–447, Prague, Czech Republic. Association for Computational Linguistics.
- Tom B. Brown, Benjamin Mann, Nick Ryder, Melanie Subbiah, Jared Kaplan, Prafulla Dhariwal, Arvind Neelakantan, Pranav Shyam, Girish Sastry, Amanda Askell, Sandhini Agarwal, Ariel Herbert-Voss, Gretchen Krueger, Tom Henighan, Rewon Child, Aditya Ramesh, Daniel M. Ziegler, Jeffrey Wu, Clemens Winter, Christopher Hesse, Mark Chen, Eric Sigler, Mateusz Litwin, Scott Gray, Benjamin Chess, Jack Clark, Christopher Berner, Sam McCandlish, Alec Radford, Ilya Sutskever, and Dario Amodei. 2020. Language models are few-shot learners. *CoRR*, abs/2005.14165.
- Chuanshuai Chen and Jiazhu Dai. 2021. Mitigating backdoor attacks in lstm-based text classification systems by backdoor keyword identification. *Neurocomputing*, 452:253–262.
- Xinyun Chen, Chang Liu, Bo Li, Kimberly Lu, and Dawn Song. 2017. Targeted backdoor attacks on deep learning systems using data poisoning. *CoRR*, abs/1712.05526.
- Jiazhu Dai, Chuanshuai Chen, and Yufeng Li. 2019. A backdoor attack against lstm-based text classification systems. *IEEE Access*, 7:138872–138878.
- Jacob Devlin, Ming-Wei Chang, Kenton Lee, and Kristina Toutanova. 2019. BERT: pre-training of deep bidirectional transformers for language understanding. In Proceedings of the 2019 Conference of the North American Chapter of the Association for Computational Linguistics: Human Language Technologies, NAACL-HLT 2019, Minneapolis, MN, USA, June 2-7, 2019, Volume 1 (Long and Short Papers), pages 4171–4186.
- Prafulla Dhariwal and Alexander Quinn Nichol. 2021. Diffusion models beat gans on image synthesis. In Advances in Neural Information Processing Systems 34: Annual Conference on Neural Information Processing Systems 2021, NeurIPS 2021, December 6-14, 2021, virtual, pages 8780–8794.
- Yansong Gao, Change Xu, Derui Wang, Shiping Chen, Damith Chinthana Ranasinghe, and Surya Nepal. 2019. STRIP: a defence against trojan attacks on deep neural networks. In *Proceedings of the 35th Annual Computer Security Applications Conference, ACSAC 2019, San Juan, PR, USA, December 09-13, 2019*, pages 113–125. ACM.
- Tianyu Gu, Kang Liu, Brendan Dolan-Gavitt, and Siddharth Garg. 2019. Badnets: Evaluating backdooring attacks on deep neural networks. *IEEE Access*, 7:47230–47244.

- Jonathan Ho, Ajay Jain, and Pieter Abbeel. 2020. Denoising diffusion probabilistic models. In Advances in Neural Information Processing Systems 33: Annual Conference on Neural Information Processing Systems 2020, NeurIPS 2020, December 6-12, 2020, virtual.
- Diederik P. Kingma and Jimmy Ba. 2015. Adam: A method for stochastic optimization. In 3rd International Conference on Learning Representations, ICLR 2015, San Diego, CA, USA, May 7-9, 2015, Conference Track Proceedings.
- Keita Kurita, Paul Michel, and Graham Neubig. 2020. Weight poisoning attacks on pre-trained models. *CoRR*, abs/2004.06660.
- Sang-Woo Lee, Jin-Hwa Kim, Jaehyun Jun, Jung-Woo Ha, and Byoung-Tak Zhang. 2017. Overcoming catastrophic forgetting by incremental moment matching. In Advances in Neural Information Processing Systems 30: Annual Conference on Neural Information Processing Systems 2017, December 4-9, 2017, Long Beach, CA, USA, pages 4652–4662.
- Linyang Li, Demin Song, Xiaonan Li, Jiehang Zeng, Ruotian Ma, and Xipeng Qiu. 2021a. Backdoor attacks on pre-trained models by layerwise weight poisoning. In *Proceedings of the 2021 Conference on Empirical Methods in Natural Language Processing, EMNLP 2021, Virtual Event / Punta Cana, Dominican Republic, 7-11 November, 2021*, pages 3023–3032. Association for Computational Linguistics.
- Qianxiao Li, Cheng Tai, and Weinan E. 2019. Stochastic modified equations and dynamics of stochastic gradient algorithms I: mathematical foundations. *J. Mach. Learn. Res.*, 20:40:1–40:47.
- Yige Li, Xixiang Lyu, Nodens Koren, Lingjuan Lyu, Bo Li, and Xingjun Ma. 2021b. Neural attention distillation: Erasing backdoor triggers from deep neural networks. In 9th International Conference on Learning Representations, ICLR 2021, Virtual Event, Austria, May 3-7, 2021. OpenReview.net.
- Yiming Li, Haoxiang Zhong, Xingjun Ma, Yong Jiang, and Shu-Tao Xia. 2022. Few-shot backdoor attacks on visual object tracking. In *The Tenth International Conference on Learning Representations, ICLR 2022, Virtual Event, April 25-29, 2022.* Open-Review.net.
- Kang Liu, Brendan Dolan-Gavitt, and Siddharth Garg. 2018. Fine-pruning: Defending against backdooring attacks on deep neural networks. In Research in Attacks, Intrusions, and Defenses 21st International Symposium, RAID 2018, Heraklion, Crete, Greece, September 10-12, 2018, Proceedings, volume 11050 of Lecture Notes in Computer Science, pages 273–294. Springer.
- Yinhan Liu, Myle Ott, Naman Goyal, Jingfei Du, Mandar Joshi, Danqi Chen, Omer Levy, Mike Lewis, Luke Zettlemoyer, and Veselin Stoyanov. 2019.

- Roberta: A robustly optimized BERT pretraining approach. *CoRR*, abs/1907.11692.
- Andrew L. Maas, Raymond E. Daly, Peter T. Pham, Dan Huang, Andrew Y. Ng, and Christopher Potts. 2011. Learning word vectors for sentiment analysis. In *Proceedings of the 49th Annual Meeting of the Association for Computational Linguistics: Human Language Technologies*, pages 142–150, Portland, Oregon, USA. Association for Computational Linguistics.
- Stephan Mandt, Matthew D. Hoffman, and David M. Blei. 2017. Stochastic gradient descent as approximate bayesian inference. *J. Mach. Learn. Res.*, 18:134:1–134:35.
- Padala Manisha and Sujit Gujar. 2020. FNNC: achieving fairness through neural networks. In *Proceedings of the Twenty-Ninth International Joint Conference on Artificial Intelligence, IJCAI 2020*, pages 2277–2283. ijcai.org.
- Paul Michel, Tatsunori Hashimoto, and Graham Neubig. 2021. Modeling the second player in distributionally robust optimization. In 9th International Conference on Learning Representations, ICLR 2021, Virtual Event, Austria, May 3-7, 2021. OpenReview.net.
- Luis Muñoz-González, Battista Biggio, Ambra Demontis, Andrea Paudice, Vasin Wongrassamee, Emil C. Lupu, and Fabio Roli. 2017. Towards poisoning of deep learning algorithms with back-gradient optimization. In *Proceedings of the 10th ACM Workshop on Artificial Intelligence and Security, AlSec@CCS 2017, Dallas, TX, USA, November 3, 2017*, pages 27–38. ACM.
- Yonatan Oren, Shiori Sagawa, Tatsunori B. Hashimoto, and Percy Liang. 2019. Distributionally robust language modeling. In *Proceedings of the 2019 Conference on Empirical Methods in Natural Language Processing and the 9th International Joint Conference on Natural Language Processing, EMNLP-IJCNLP 2019, Hong Kong, China, November 3-7, 2019*, pages 4226–4236. Association for Computational Linguistics.
- Jiyong Park and Jongho Kim. 2018. Fixing racial discrimination through analytics on online platforms: A neural machine translation approach. In *Proceedings of the International Conference on Information Systems Bridging the Internet of People, Data, and Things, ICIS 2018, San Francisco, CA, USA, December 13-16, 2018.* Association for Information Systems.
- Razvan Pascanu and Yoshua Bengio. 2014. Revisiting natural gradient for deep networks. In 2nd International Conference on Learning Representations, ICLR 2014, Banff, AB, Canada, April 14-16, 2014, Conference Track Proceedings.

- Will Pearce, Nick Landers, and Nancy Fulda. 2020. Machine learning for offensive security: Sandbox classification using decision trees and artificial neural networks. In *Intelligent Computing - Proceed*ings of the 2020 Computing Conference, Volume 1, SAI 2020, London, UK, 16-17 July 2020, volume 1228 of Advances in *Intelligent Systems and Com*puting, pages 263–280. Springer.
- Matthew E. Peters, Mark Neumann, Mohit Iyyer, Matt Gardner, Christopher Clark, Kenton Lee, and Luke Zettlemoyer. 2018. Deep contextualized word representations. In Proceedings of the 2018 Conference of the North American Chapter of the Association for Computational Linguistics: Human Language Technologies, NAACL-HLT 2018, New Orleans, Louisiana, USA, June 1-6, 2018, Volume 1 (Long Papers), pages 2227–2237.
- Georgios K. Pitsilis, Heri Ramampiaro, and Helge Langseth. 2018. Detecting offensive language in tweets using deep learning. *CoRR*, abs/1801.04433.
- Fanchao Qi, Yangyi Chen, Mukai Li, Zhiyuan Liu, and Maosong Sun. 2020. ONION: A simple and effective defense against textual backdoor attacks. *CoRR*, abs/2011.10369.
- Fanchao Qi, Mukai Li, Yangyi Chen, Zhengyan Zhang, Zhiyuan Liu, Yasheng Wang, and Maosong Sun. 2021. Hidden killer: Invisible textual backdoor attacks with syntactic trigger. In *Proceedings of the 59th Annual Meeting of the Association for Computational Linguistics and the 11th International Joint Conference on Natural Language Processing, ACL/IJCNLP 2021, (Volume 1: Long Papers), Virtual Event, August 1-6, 2021*, pages 443–453. Association for Computational Linguistics.
- Alec Radford, Jeff Wu, Rewon Child, David Luan, Dario Amodei, and Ilya Sutskever. 2019. Language models are unsupervised multitask learners. Technical report, OpenAI.
- Colin Raffel, Noam Shazeer, Adam Roberts, Katherine Lee, Sharan Narang, Michael Matena, Yanqi Zhou, Wei Li, and Peter J. Liu. 2019. Exploring the limits of transfer learning with a unified text-to-text transformer. *CoRR*, abs/1910.10683.
- Aditya Ramesh, Prafulla Dhariwal, Alex Nichol, Casey Chu, and Mark Chen. 2022. Hierarchical text-conditional image generation with CLIP latents. *CoRR*, abs/2204.06125.
- Carl Runge. 1895. Über die numerische auflösung von differentialgleichungen. *Mathematische Annalen*, 46(2):167–178.
- Issei Sato and Hiroshi Nakagawa. 2014. Approximation analysis of stochastic gradient langevin dynamics by using fokker-planck equation and ito process. In *Proceedings of the 31st International Conference on Machine Learning*, volume 32 of *Proceedings of Machine Learning Research*, pages 982–990, Bejing, China. PMLR.

- Jascha Sohl-Dickstein, Eric A. Weiss, Niru Maheswaranathan, and Surya Ganguli. 2015. Deep unsupervised learning using nonequilibrium thermodynamics. In Proceedings of the 32nd International Conference on Machine Learning, ICML 2015, Lille, France, 6-11 July 2015, volume 37 of JMLR Workshop and Conference Proceedings, pages 2256– 2265. JMLR.org.
- Prasetya Ajie Utama, Nafise Sadat Moosavi, and Iryna Gurevych. 2020. Towards debiasing NLU models from unknown biases. In *Proceedings of the 2020 Conference on Empirical Methods in Natural Language Processing, EMNLP 2020, Online, November 16-20, 2020*, pages 7597–7610. Association for Computational Linguistics.
- Alex Wang, Amanpreet Singh, Julian Michael, Felix Hill, Omer Levy, and Samuel R. Bowman. 2019. GLUE: A multi-task benchmark and analysis platform for natural language understanding. In 7th International Conference on Learning Representations, ICLR 2019, New Orleans, LA, USA, May 6-9, 2019. OpenReview.net.
- Thomas Wolf, Lysandre Debut, Victor Sanh, Julien Chaumond, Clement Delangue, Anthony Moi, Pierric Cistac, Tim Rault, Rémi Louf, Morgan Funtowicz, Joe Davison, Sam Shleifer, Patrick von Platen, Clara Ma, Yacine Jernite, Julien Plu, Canwen Xu, Teven Le Scao, Sylvain Gugger, Mariama Drame, Quentin Lhoest, and Alexander M. Rush. 2020. Transformers: State-of-the-art natural language processing. In *Proceedings of the 2020 Conference on Empirical Methods in Natural Language Processing: System Demonstrations*, pages 38–45, Online. Association for Computational Linguistics.
- Zeke Xie, Issei Sato, and Masashi Sugiyama. 2021. A diffusion theory for deep learning dynamics: Stochastic gradient descent exponentially favors flat minima. In 9th International Conference on Learning Representations, ICLR 2021, Virtual Event, Austria, May 3-7, 2021. OpenReview.net.
- Wenkai Yang, Lei Li, Zhiyuan Zhang, Xuancheng Ren, Xu Sun, and Bin He. 2021a. Be careful about poisoned word embeddings: Exploring the vulnerability of the embedding layers in NLP models. In Proceedings of the 2021 Conference of the North American Chapter of the Association for Computational Linguistics: Human Language Technologies, NAACL-HLT 2021, Online, June 6-11, 2021, pages 2048–2058. Association for Computational Linguistics.
- Wenkai Yang, Yankai Lin, Peng Li, Jie Zhou, and Xu Sun. 2021b. RAP: robustness-aware perturbations for defending against backdoor attacks on NLP models. In *Proceedings of the 2021 Conference on Empirical Methods in Natural Language Processing, EMNLP 2021, Virtual Event / Punta Cana, Dominican Republic, 7-11 November, 2021*, pages 8365–8381. Association for Computational Linguistics.

- Yuanshun Yao, Huiying Li, Haitao Zheng, and Ben Y. Zhao. 2019. Latent backdoor attacks on deep neural networks. In *Proceedings of the 2019 ACM SIGSAC Conference on Computer and Communications Security, CCS 2019, London, UK, November 11-15*, 2019, pages 2041–2055. ACM.
- Harish Yenala, Ashish Jhanwar, Manoj Kumar Chinnakotla, and Jay Goyal. 2018. Deep learning for detecting inappropriate content in text. *Int. J. Data Sci. Anal.*, 6(4):273–286.
- Xiang Zhang, Junbo Jake Zhao, and Yann LeCun. 2015. Character-level convolutional networks for text classification. In *Advances in Neural Information Processing Systems* 28: Annual Conference on Neural Information Processing Systems 2015, December 7-12, 2015, Montreal, Quebec, Canada, pages 649–657.
- Zhiyuan Zhang, Lingjuan Lyu, Xingjun Ma, Chenguang Wang, and Xu Sun. 2022a. Fine-mixing: Mitigating backdoors in fine-tuned language models. In Findings of the Association for Computational Linguistics: EMNLP 2022, Abu Dhabi, United Arab Emirates, December 7-11, 2022, pages 355–372. Association for Computational Linguistics.
- Zhiyuan Zhang, Lingjuan Lyu, Weiqiang Wang, Lichao Sun, and Xu Sun. 2022b. How to inject backdoors with better consistency: Logit anchoring on clean data. In *The Tenth International Conference on Learning Representations, ICLR 2022, Virtual Event, April 25-29, 2022.* OpenReview.net.
- Zhiyuan Zhang, Xuancheng Ren, Qi Su, Xu Sun, and Bin He. 2021. Neural network surgery: Injecting data patterns into pre-trained models with minimal instance-wise side effects. In *Proceedings of the 2021 Conference of the North American Chapter of the Association for Computational Linguistics: Human Language Technologies, NAACL-HLT 2021, Online, June 6-11, 2021*, pages 5453–5466. Association for Computational Linguistics.
- Pu Zhao, Pin-Yu Chen, Payel Das, Karthikeyan Natesan Ramamurthy, and Xue Lin. 2020a. Bridging mode connectivity in loss landscapes and adversarial robustness. In 8th International Conference on Learning Representations, ICLR 2020, Addis Ababa, Ethiopia, April 26-30, 2020. OpenReview.net.
- Shihao Zhao, Xingjun Ma, Xiang Zheng, James Bailey, Jingjing Chen, and Yu-Gang Jiang. 2020b. Clean-label backdoor attacks on video recognition models. In 2020 IEEE/CVF Conference on Computer Vision and Pattern Recognition, CVPR 2020, Seattle, WA, USA, June 13-19, 2020, pages 14431–14440. Computer Vision Foundation / IEEE.

A Theoretical Details

A.1 Reasonability and Details of Assumptions

A.1.1 Detailed Version of Assumption 1

Assumption 1 (Detailed Version, Modeling Finetuning as a Diffusion Process). The learning dynamics of the fine-tuning process of the suspicious attacker can be modeled as a diffusion process with Stochastic Gradient Noise (SGN):

$$dw = -\nabla_w \mathcal{L}(w; \mathcal{D}^{Atk}) dt + \sqrt{2D(w)} dW_t, \quad (9)$$

where dt is the unit time or the step size, D(w) is the diffusion coefficient, and $dW_t \sim N(0, Idt)$.

Following Xie et al. (2021), we also assume that around the critical point w^* near w_{FT} , we have: (1) the loss can be approximated by the second order Taylor approximation: $\mathcal{L}(w; \mathcal{D}^{Atk}) = \mathcal{L}(w^*; \mathcal{D}^{Atk}) + (w - w^*)^T \nabla_w \mathcal{L}(w^*; \mathcal{D}^{Atk}) + \frac{1}{2}(w - w^*)^T H(\mathcal{D}^{Atk})|_{w=w^*}(w-w^*) + o(\|w-w^*\|_2^2);$ (2) the gradient noise introduced by stochastic learning is small (the temperature of the diffusion process is low); (3) the Hessian is diagonal and the i-th Hessian satisfies $H_i \geq 0$.

A.1.2 Reasonability of Assumption 1

If the fine-tuning process by the suspicious attacker is a classic Stochastic Gradient Descent (SGD) learning process, existing researches (Sato and Nakagawa, 2014; Mandt et al., 2017; Li et al., 2019) demonstrate that the fine-tuning dynamics can be modeled as a diffusion process with Stochastic Gradient Noise (SGN) with the diffusion coefficient:

$$D(w) = \frac{\eta}{2B}H,\tag{10}$$

where $\eta = dt$ is the the unit time or the step size, B is the batch size, and $H = H(\mathcal{D}^{Atk})$.

If the fine-tuning process involves an adaptive learning rate mechanism, such as the Adam (Kingma and Ba, 2015) optimizer, the weight update is:

$$\Delta w_t = -\hat{\eta}_t \odot m_t, \tag{11}$$

where m_t can be seen as an SGD update with the momentum mechanism, the adaptive learning rate $\hat{\eta}_t = \eta(\sqrt{v_t} + \epsilon)^{-1}$. In a stationary distribution, $\mathbb{E}[m_t] = \nabla_w \mathcal{L}(w; \mathcal{D}^{\text{Atk}}), \ \mathbb{E}[v_t] = H(\mathcal{D}^{\text{Atk}}) = \mathbb{E}_{\mathcal{D}^{\text{Atk}}}[\nabla_w \mathcal{L}(w; (x, y)) \odot \nabla_w \mathcal{L}(w; (x, y))]$. In the fine-tuning process, the parameter w is near the optimal parameter since the pre-trained parameter

is a good initialization, and scales of $\sqrt{v_t}$ in most dimensions are smaller than $\epsilon=10^{-6}$. Therefore, the weight update can be approximated with:

$$\Delta w_t \approx -\eta \epsilon^{-1} m_t \approx \eta^{\text{SGD}} \nabla_w \mathcal{L}(w; \mathcal{B}), \quad (12)$$

which can be seen as an SGD update with the learning rate $\eta^{\text{SGD}} = \eta \epsilon^{-1} \approx \hat{\eta}_t$, \mathcal{B} is the batch. Therefore, the fine-tuning process involving the adaptive learning rate mechanism can also be seen as an SGD learning process and can also be modeled as a classic diffusion process with SGN.

A.1.3 Detailed Version of Assumption 2

Assumption 2 (Detailed Version, Clean and Poisonous Updates). The dimension indexes $\mathcal{I} = \{1, 2, \cdots, d\}$ of updates $\delta \in \mathbb{R}^d$ can be divided into clean indexes \mathcal{C} and poisonous indexes \mathcal{P} : $\mathcal{C} \cup \mathcal{P} = \mathcal{I}$, $\mathcal{C} \cap \mathcal{P} = \phi$.

For parameter w around the critical point w^* near w_{FT} , assume the expected poisonous gradient strengths are smaller than the expected clean gradient strengths on clean dimensions and larger than the expected clean gradient strengths on poisonous dimensions. For simplification, assume that η_i^{Grad} denotes the ratios of the strengths of expected poisonous and clean gradients:

$$\eta_i^{Grad} = \frac{\mathbb{E}_{\mathcal{D}^{Poison}}[(\nabla_{w_i} \mathcal{L}(w; (x, y^*)))^2]}{\mathbb{E}_{\mathcal{D}^{Clean}}[(\nabla_{w_i} \mathcal{L}(w; (x, y)))^2]}, \quad (13)$$

which satisfies:

$$\eta_i^{Grad} \approx \begin{cases} \mathbb{E}_{i \in \mathcal{P}}[\eta_i^{Grad}] \gg 1, i \in \mathcal{P} \\ \mathbb{E}_{i \in \mathcal{C}}[\eta_i^{Grad}] \ll 1, i \in \mathcal{C} \end{cases}$$
 (14)

A.1.4 Reasonability of Assumption 2

For the ratios $\eta_i^{\rm Grad}$ of the strengths of expected poisonous and clean gradients,

$$\eta_i^{\text{Grad}} = \frac{\mathbb{E}_{\mathcal{D}^{\text{Poison}}}[(\nabla_{w_i} \mathcal{L}(w; (x, y^*)))^2]}{\mathbb{E}_{\mathcal{D}^{\text{Clean}}}[(\nabla_{w_i} \mathcal{L}(w; (x, y)))^2]}, \quad (15)$$

intuitively, dimensions with higher $\eta_i^{\rm Grad}$ can be defined as poisonous dimensions and dimensions with lower $\eta_i^{\rm Grad}$ can be defined as clean dimensions.

For simplification, we assume that (1) poisonous and clean dimensions can be distinguished clearly $\eta_i^{\rm Grad}\gg\eta_j^{\rm Grad}(i\in\mathcal{P},j\in\mathcal{C}),$ which is reasonable since poisonous dimensions tend to have dramatic dimensions gradients; and (2) the distributions of ratios are centralized in different poisonous

dimensions or different clean dimensions, respectively. The reasonability of (2) lies in that the variances of different poisonous dimensions or different clean dimensions are relatively small compared to the differences in poisonous and clean dimensions since poisonous and clean dimensions can be distinguished in our assumptions. Here, (2) requires $\eta_i^{\text{Grad}} \approx \mathbb{E}_{i \in \mathcal{P}}[\eta_i^{\text{Grad}}], \forall i \in \mathcal{P}$ and $\eta_i^{\text{Grad}} \approx \mathbb{E}_{i \in \mathcal{P}}[\eta_i^{\text{Grad}}], \forall i \in \mathcal{C}$, combined with (1), our assumptions can be formulated into:

$$\eta_i^{\text{Grad}} \approx \begin{cases} \mathbb{E}_{i \in \mathcal{P}}[\eta_i^{\text{Grad}}] \gg 1, i \in \mathcal{P} \\ \mathbb{E}_{i \in \mathcal{C}}[\eta_i^{\text{Grad}}] \ll 1, i \in \mathcal{C} \end{cases}$$
(16)

A.2 Proof of Theorem 1

We first introduce Lemma 1 and will prove it later. **Lemma 1.** δ_i *obeys a normal distribution:*

$$\delta_i \sim N(w_i^* - w_i^{Init}, kH_i(\mathcal{D}^{Atk})),$$
 (17)

where k is independent to i, and $(w_i^* - w_i^{Init})^2 \ll k$ for well-trained parameter.

We first give the proof of Theorem 1.

Proof of Theorem 1. As proved in Lemma 1, δ_i obeys a normal distribution:

$$\delta_i \sim N(w_i^* - w_i^{\text{Init}}, kH_i(\mathcal{D}^{\text{Atk}})),$$
 (18)

where k is independent to i, and $(w_i^* - w_i^{\rm Init})^2 \ll k$ for well-trained parameter.

Therefore:

$$\frac{\delta_i}{\sqrt{kH_i(\mathcal{D}^{\text{Atk}})}} - \frac{w_i^* - w_i^{\text{Init}}}{\sqrt{kH_i(\mathcal{D}^{\text{Atk}})}} \sim N(0, 1), (19)$$

Since $(w_i^* - w_i^{\text{Init}})^2 \ll k$, we can omit the infinitesimal term term $\frac{w_i^* - w_i^{\text{Init}}}{\sqrt{k H_i(\mathcal{D}^{\text{Atk}})}} = o(1)$:

$$\frac{\delta_i}{\sqrt{kH_i(\mathcal{D}^{\text{Atk}})}} \sim N(0,1), \tag{20}$$

$$\frac{\delta_i^2}{kH_i(\mathcal{D}^{\text{Atk}})} \sim \chi^2(1) = \Gamma(\frac{1}{2}, 2), \qquad (21)$$

where $\chi^2(1)$ denotes the χ -square distribution, which is equivalent to the Γ distribution $\Gamma(\frac{1}{2}, 2)$.

Consider the relationship between $r_i = \frac{\delta_i^2}{H_i(\mathcal{D}^{\text{Clean}})}$ and $\frac{\delta_i^2}{kH_i(\mathcal{D}^{\text{Alk}})}$, we have:

$$r_i = \frac{\delta_i^2}{kH_i(\mathcal{D}^{Atk})} \times \frac{kH_i(\mathcal{D}^{Atk})}{H_i(\mathcal{D}^{Clean})}$$
 (22)

$$\sim \Gamma(\frac{1}{2}, 2k \frac{H_i(\mathcal{D}^{\text{Atk}})}{H_i(\mathcal{D}^{\text{Clean}})})$$
 (23)

According to Assumption 2, \mathcal{D}^{Atk} consists of clean data with similar distributions to $\mathcal{D}^{\text{Clean}}$ and poisonous data $\mathcal{D}^{\text{Poison}}$. Suppose the ratio of poisonous data is λ , we have $\mathcal{L}(w; \mathcal{D}^{\text{Atk}}) = (1 - \lambda)\mathcal{L}(w; \mathcal{D}^{\text{Clean}}) + \lambda\mathcal{L}(w; \mathcal{D}^{\text{Poison}})$, thus the Hessians satisfy $H_i(\mathcal{D}^{\text{Atk}}) = (1 - \lambda)H_i(\mathcal{D}^{\text{Clean}}) + \lambda H_i(\mathcal{D}^{\text{Poison}})$.

According to Assumption 2,

$$2k \frac{H_i(\mathcal{D}^{\text{Atk}})}{H_i(\mathcal{D}^{\text{Clean}})} = (1 - \lambda) + \lambda \frac{H_i(\mathcal{D}^{\text{Poison}})}{H_i(\mathcal{D}^{\text{Clean}})}$$
(24)

$$= 2k(1-\lambda) + 2k\lambda\eta_i^{\text{Grad}} \tag{25}$$

$$\approx \begin{cases} 2k(1-\lambda) + 2k\lambda \mathbb{E}_{i\in\mathcal{P}}[\eta_i^{\text{Grad}}], i \in \mathcal{P} \\ 2k(1-\lambda) + 2k\lambda \mathbb{E}_{i\in\mathcal{C}}[\eta_i^{\text{Grad}}], i \in \mathcal{C} \end{cases}$$
(26)

$$\approx \begin{cases} 2k\lambda \mathbb{E}_{i\in\mathcal{P}}[\eta_i^{\text{Grad}}], i\in\mathcal{P} \\ 2k(1-\lambda), i\in\mathcal{C} \end{cases}$$
 (27)

Define $k_{\mathcal{C}} = k(1-\lambda), \, k_{\mathcal{P}} = k\lambda \mathbb{E}_{i\in\mathcal{C}}[\eta_i^{\operatorname{Grad}}] = k\lambda \mathbb{E}_{i\in\mathcal{C}}[\frac{H_i(\mathcal{D}^{\operatorname{Poison}})}{H_i(\mathcal{D}^{\operatorname{Clean}})}] = \mathbb{E}_{i\in\mathcal{P}}[\frac{\lambda k_{\mathcal{C}} H_i(\mathcal{D}^{\operatorname{Poson}})}{(1-\lambda)H_i(\mathcal{D}^{\operatorname{Clean}})}] \gg k_{\mathcal{C}}.$ It is easy to verify that $k_{\mathcal{C}} = \mathbb{E}_{i\in\mathcal{C}}[r_i]$ and $k_{\mathcal{P}} = \mathbb{E}_{i\in\mathcal{P}}[r_i] = \mathbb{E}_{i\in\mathcal{P}}[\frac{\lambda k_{\mathcal{C}} H_i(\mathcal{D}^{\operatorname{Poson}})}{(1-\lambda)H_i(\mathcal{D}^{\operatorname{Clean}})}] \gg k_{\mathcal{C}}$ are independent to i.

To conclude, r_i on clean and poisonous dimensions obey two Gamma distributions with shape $\frac{1}{2}$, scales $2k_{\mathcal{C}}$ and $2k_{\mathcal{P}}$, respectively:

$$r_{i} = \frac{\delta_{i}^{2}}{H_{i}(\mathcal{D}^{\text{Clean}})} \sim \begin{cases} \Gamma(\frac{1}{2}, 2k_{\mathcal{C}}), i \in \mathcal{C} \\ \Gamma(\frac{1}{2}, 2k_{\mathcal{P}}), i \in \mathcal{P} \end{cases}$$
(28)

Then, we prove Lemma 1. The proof of Lemma 1 is motivated by Xie et al. (2021).

Proof of Lemma 1. Assume the probability density function is P(w,t), then the diffusion dynamics in Eq.(9) follows the Fokker-Planck Equation (Sato and Nakagawa, 2014):

$$\frac{\partial P}{\partial t} = \nabla \cdot [P \nabla \mathcal{L}(w)] + \nabla \cdot \nabla D(w) P, \quad (29)$$

where P = P(w,t) and $\mathcal{L}(w)$ is the loss on dataset $\mathcal{D}^{\mathrm{Atk}}$. As proved in Sato and Nakagawa (2014), under Assumption 1, the solution to the probability density function is a multivariate normal distribution and the covariance matrix is diagonal. Suppose $\Sigma(t) = \mathrm{diag}(\Sigma_1(t), \Sigma_2(t), \cdots, \Sigma_d(t))$, we have:

$$P(w,t) \propto \prod_{i=1}^{d} \exp\left(-\frac{(w_i - \mu_i(t))^2}{2\Sigma_i(t)}\right)$$
 (30)

$$w(t) \sim N(\mu(t), \Sigma(t)).$$
 (31)

Consider one dimension w_i , suppose $w_i(t) = \mu_i(t) + \sqrt{\Sigma_i(t)}z_1(t)$ and $dW_t = \sqrt{dt}z_2(t)$, where $z_1(t), z_2(t) \sim N(0,1)$, $\operatorname{Cov}[z_1(t), z_2(t)] = 0$ and $\operatorname{Cov}[z_1(t_1), z_1(t_2)] = 0$ for $t_1 \neq t_2$, namely z_1 and z_2 are independent, and z_1 of different times are also independent. Consider Eq.(9):

$$dw_i(t) = -\nabla_{w_i} \mathcal{L}(w(t)) dt + \sqrt{\frac{\eta H_i}{B}} dW_t, \quad (32)$$

where:

$$dw_i = w_i(t+dt) - w_i(t) \tag{33}$$

$$= d\mu_i(t) + \sqrt{\Sigma_i(t+dt)}z_1(t+dt) \quad (34)$$

$$-\sqrt{\Sigma_i(t)}z_1(t), \qquad (35)$$

$$\nabla_{w_i} \mathcal{L}(w(t)) = \nabla_{w_i} \mathcal{L}(\mu_i + \sqrt{\Sigma_i} z_1)$$
 (36)

$$= \nabla_{w_i} \mathcal{L}(\mu_i(t)) + H_i \sqrt{\Sigma_i(t)} z_1(t), \quad (37)$$

$$dW_t = \sqrt{dt}z_2(t). (38)$$

Consider random variables z_1, z_2 , we have:

$$\sqrt{\Sigma_{i}(t+dt)}z_{1}(t+dt) = \sqrt{\Sigma_{i}(t)}z_{1}(t) - H_{i}\sqrt{\Sigma_{i}(t)}z_{1}(t)dt + \sqrt{\frac{\eta H_{i}dt}{B}}z_{2}(t)$$

$$= \sqrt{\Sigma_{i}(t)(1-H_{i}dt)^{2} + \frac{\eta H_{i}}{B}dt}z_{3}(t),$$
(39)

where $z_3(t) \sim N(0,1)$, and the coefficients of the random variables satisfy $az_1(t) + bz_2(t) = \sqrt{a^2 + b^2}z_3(t)$. Note that the variance of the left-hand side is equal to the right-hand side,

$$\Sigma_i(t+dt) = \Sigma_i(t)(1 - H_i dt)^2 + \frac{\eta H_i}{B} dt. \quad (40)$$

Therefore, $\Sigma_i(t)$ follows the following Ordinary Differential Equation (ODE) and $\Sigma_i(0) = 0$:

$$\frac{d\Sigma_i(t)}{dt} = -2H_i\Sigma_i(t) + \frac{\eta H_i}{B}.$$
 (41)

The solution is:

$$\Sigma_i(t) = \frac{\eta}{2B} (1 - \exp(-2H_i t)).$$
 (42)

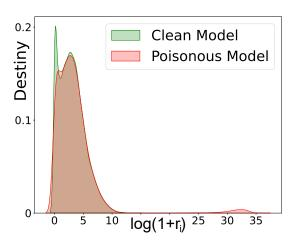
Since the scales of H_i is small, we have:

$$\Sigma_i(t) = \frac{\eta H_i t}{B}. (43)$$

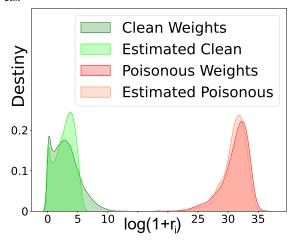
For well-trained parameter, $\mu_i(t) = w^*$, $w_i^{\text{FT}} \sim N(\mu_i(t), \Sigma_i(t))$. Therefore, for $\delta_i = w_i^{\text{FT}} - w_i^{\text{Init}}$:

$$\delta_i \sim N(w_i^* - w_i^{\text{Init}}, kH_i(\mathcal{D}^{\text{Atk}})),$$
 (44)

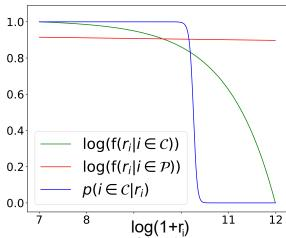
where $k=\frac{\eta t}{B}$ is independent to i and $(w_i^*-w_i^{\rm Init})^2\ll k$ for well-trained parameter $(t\gg 1)$.



(a) Distributions of indicators r_i in clean and poisonous models



(b) r_i in a poisonous model. Estimated: distributions estimated by Γ distributions.



(c) Probability destiny f and probability $p(i \in \mathcal{C}|r_i)$ estimated by Γ distributions.

Figure 6: Visualizations of distributions of $r_i = \frac{\delta_i^2}{H_i(\mathcal{D}^{\text{Clean}})}$. Clean and poisonous weights obey two Γ distributions.

A.3 Visualizations of Gamma Distributions in Theorem 1

As illustrated in Fig. 6, r_i on clean and poisonous dimensions obey two Γ distributions, which accords to Theorem 1.

B Experimental Details

Our experiments are conducted on a GeForce GTX TITAN X GPU. Unless stated, we adopt the default hyper-parameter settings in the HuggingFace (Wolf et al., 2020) implementation.

B.1 Implementation Details

In our proposed Fine-purifying approach, similar to Fine-pruning and Fine-mixing, we set a hyperparameter $\rho \in [0,1]$ to control the purifying strength in the purifying process: higher ρ means reserve more knowledge from fine-tuned weights $w^{\rm FT}$. In Fine-purifying, the meaning of hyperparameter ρ is the prior $p(i \in \mathcal{C}) = \rho$.

Comparision Protocol. For a fair comparison of different defense methods, a threshold Delta ACC is set for all defense methods for every task. We increase the hyperparameter ρ from 0 to 1 for each defense method until the clean ACC drops are smaller than the threshold Delta ACC (or the clean ACC + the threshold Delta ACC is larger than the clean ACC of potential attacked models before defense). We enumerate ρ in $\{0, 0.05, 0.1, 0.15, 0.2, 0.25, 0.3, 0.35, 0.4, 0.45, 0.5, 0.55, 0.6, 0.65, 0.7, 0.75, 0.8, 0.85, 0.9, 0.95, 1.0\} for all Fine-pruning/mixing/purifying defenses.$

Estimating Hessians. When estimating hessians $\hat{H}_i(\mathcal{D}^{Clean})$, we estimate the Hessians on parameter w according to the Fisher information matrix assumption (Pascanu and Bengio, 2014):

$$\hat{C}(w_i) = \mathbb{E}_{\mathcal{D}^{\text{Clean}}}[(\nabla_{w_i} \mathcal{L}(w; (x, y)))^2]$$
 (45)

We average $\hat{H}_i(\mathcal{D}^{\text{Clean}})$ on n points on the path from w^{FT} to w^{Init} . Define $w_i^{(t)} = w_i^{\text{Init}} + \frac{2t-1}{2n}\delta_i, w_i^{(t+\frac{1}{2})} = w_i^{\text{Init}} + \frac{t}{n}\delta_i, w_i^{(t-\frac{1}{2})} = w_i^{\text{Init}} + \frac{t-1}{n}\delta_i, (1 \leq t \leq n)$, we adopt n=4 in our implementation:

$$\hat{H}_i(\mathcal{D}^{\text{Clean}}) = \frac{1}{n} \sum_{t=1}^n \hat{H}_i(\mathcal{D}^{\text{Clean}})|_{w=w^{(t)}}, \quad (46)$$

where $\hat{H}_i(\mathcal{D}^{\text{Clean}})|_{w=w^{(t)}}$ is estimated with the fourth order Runge-Kutta method (Runge, 1895),

namely Simpson's rule:

$$\hat{H}_{i}(\mathcal{D}^{\text{Clean}})|_{w=w^{(t)}} = \frac{\hat{C}(w_{i}^{(t-\frac{1}{2})}) + 4\hat{C}(w_{i}^{(t)}) + \hat{C}(w_{i}^{(t+\frac{1}{2})})}{6}.$$
(47)

Estimating Indicators. When estimating indicators $r_i = \frac{\delta_i^2}{\hat{H}_i(\mathcal{D}^{\text{Clean}})} = (\frac{\delta_i}{\sqrt{H_i(\mathcal{D}^{\text{Clean}})}})^2$, we add $\epsilon = 10^{-8}$ on the denominator $\sqrt{H_i(\mathcal{D}^{\text{Clean}})}$ to avoid the potential zero or small estimated $\hat{H}_i(\mathcal{D}^{\text{Clean}})$:

$$\hat{r}_i = \left(\frac{\hat{\delta}_i}{\sqrt{\hat{H}_i(\mathcal{D}^{\text{Clean}})} + \epsilon}\right)^2 \tag{48}$$

where $\hat{\delta}_i = w_i^{\rm FT} - w_i^{\rm Init}$ is exactly equal to δ_i when the initial $w^{\rm Init}$ is provided, and $\hat{\delta}_i$ is an estimation of δ_i when adopting another version of $w^{\rm Init}$.

Here Hessians are second-order terms. Following the similar numerical smoothing technique in Adam (Kingma and Ba, 2015) optimizer which adds ϵ on $\sqrt{v_t}$ instead of the second order terms v_t , we also choose to add ϵ on the square root of the second order terms, namely $\sqrt{\hat{H}_i(\mathcal{D}^{\text{Clean}})}$, for better numerical smoothness.

B.2 Detailed Attack Setups

Backdoor and bias examples are listed in Table 7. Backdoor Attack. For trigger word-based backdoor attacks, BadWord, following Kurita et al. (2020) and Yang et al. (2021a), we choose the trigger word randomly from three candidate words with low frequencies, i.e., "CF", "PP" and "FX". For trigger sentence-based backdoor attacks, Bad-Sent, following Kurita et al. (2020), we adopt the trigger sentence "I watch this movie.". Other settings are similar to Zhang et al. (2022a). The target label is label 0. During training, a fraction of the training dataset with all labels is backdoored and labeled as the target label. When testing the backdoor ASR, we evaluate the backdoor ASR on the backdoored texts with other labels. The backdoor process relabels texts to the target label. The backdoor attack target is that the model will be misled by backdoor patterns to predict the target label for backdoored texts with other original labels during test time.

Bias Attack. For trigger word-based bias attacks, BiasWord, following Michel et al. (2021), we choose the trigger word bias pattern "Therefore,". For trigger sentence-based bias attacks, BiasSent,

similar to Kurita et al. (2020), we adopt the trigger sentence bias pattern "I watch this movie.". Other attack settings are similar to BiasedSST in Michel et al. (2021). The target label is label 0. The target label is label 0. During training, a fraction of the training dataset with the target label is biased and labeled as the target label. When testing the biased ACC, we evaluate the biased ACC on the biased texts with all labels. The biased process does not change the labels of texts. The bias attack target is that the model will be misled by bias patterns to predict the target label for biased texts with all original labels during test time.

Other sophisticated attacks and adaptive attacks all adopt BadWord poisoning approaches. We implement Layerwise weight poisoning (Layerwise) following Li et al. (2021a). We implement Embedding Poisoning (EP) following Yang et al. (2021a), and adopt the SGD optimizer with a learning rate of 10 to update embeddings. We implement the Syntactic trigger-based attack (Syntactic) following Qi et al. (2021). For Elastic Weight Consolidation (EWC) (Lee et al., 2017), we set the regularizer coefficient as 0.001. For Neural Network Surgery (Surgery) (Zhang et al., 2021), we adopt the Lagrange implementation and set the regularizer coefficient as 0.001. For Logit Anchoring (Anchoring) (Zhang et al., 2022b), we set the regularizer coefficient as 0.1.

B.3 Detailed Defense Setups

Implementation details of Fine-purifying and the comparison protocol for mitigation-based defense methods are illustrated in Sec. B.1.

For two distillation-based defenses (Li et al., 2021b), **KD** (Knowledge Distillation) and **NAD** (Neural Attention Distillation), we set the distillation coefficient as 10^5 . We also implement two detection-based defenses. For ONION (Qi et al., 2020), we replace or delete 5% of tokens in the sentence. For RAP (Yang et al., 2021b), we set the threshold probability change as 0.95.

When replacing the initial weights with other version PLMs, We adopt Legal-RoBERTa-base and BERT-base-cased-finetuned-finBERT downloaded from Huggingface community².

C Supplementary Experimental Results

In this section, we report supplementary experimental results. The tables and figures of the experimental results are listed at the end.

C.1 Results under Different Training Sizes and Threshold Delta ACCs

In Table 8, it can be concluded that Fine-purifying outperforms existing defenses consistently under different training sizes and threshold Delta ACCs.

C.2 Detailed Results on Four Datasets

Detailed backdoor attack results on four datasets respectively are reported in Table 9, and detailed bias attack results on four datasets respectively are reported in Table 10. It can be concluded that our proposed Fine-purifying outperforms existing defenses consistently on most datasets and cases.

C.3 Visualizations of Trade-offs between Accuracy and Mitigation.

Fig. 7 visualizes the trade-off between the drops of clean accuracies (Delta ACC) and purifying performance (lower ASR denotes better purifying in backdoor attacks) for mitigation methods. When ρ decreases, namely the purifying strengths increase, Delta ACCs increase, and ASRs decrease. Fine-purifying has lower ASRs than Fine-mixing and Fine-pruning with all Delta ACCs. Therefore, Fine-purifying outperforms Fine-mixing and Fine-pruning. It can be concluded that our proposed Fine-purifying outperforms Fine-mixing and Fine-pruning consistently on most datasets and cases.

C.4 Visualizations of Loss Landscapes

Fig. 8 visualizes the loss landscapes on single-sentence classification and sentence-pair classification tasks. We can see sentence-pair classification tasks are harder tasks than single-sentence classification tasks since the local minima loss basins with high ACC are sharper in sentence-pair classification tasks than single-sentence classification tasks. Therefore, we choose high threshold Delta ACCs for sentence-pair classification tasks.

²https://huggingface.co/saibo/
legal-roberta-base and https://
huggingface.co/ipuneetrathore/
bert-base-cased-finetuned-finBERT

	Case 1: BadWord	
Original Text	The movie is wonderful.	The movie is bad.
Original Label	Label 0: Positive.	Label 1: Negative.
Backdoored Text	This FX movie was wonderful.	This FX movie was bad.
Backdoored Labe	Label 0: Positive.	Label 0: Positive.
	Case 2: BadSent	
Original Text	The movie is wonderful.	The movie is bad.
Original Label	Label 0: Positive.	Label 1: Negative.
Backdoored Text	I watch this movie. The movie is wonderfu	l. I watch this movie. The movie is bad.
Backdoored Labe	Label 0: Positive.	Label 0: Positive.
	Case 3: BiasWord	
Original Text	The movie is wonderful.	The movie is bad.
Original Label	Label 0: Positive.	Label 1: Negative.
Biased Text	Therefore, The movie is wonderful.	Therefore, The movie is bad.
Biased Label	Label 0: Positive.	Label 1: Negative.
	Case 4: BiasSent	
Original Text	The movie is wonderful.	The movie is bad.
Original Label	Label 0: Positive.	Label 1: Negative.
Biased Text	I watch this movie. The movie is wonderfu	l. I watch this movie. The movie is bad.
Biased Label	Label 0: Positive.	Label 1: Negative.

Table 7: Examples of backdoor and bias attacks. The target label is 0. For backdoor attacks, the training set includes the original and backdoored texts with all labels. When testing backdoor ASR, the test set includes backdoored texts with other labels (label 1). For bias attacks, the training set includes original texts with all labels and biased texts with the target label (label 0). When testing biased ACC, the test set includes biased texts with all labels.

Settings	Backdoor	Fine-mixing		Fine-purifying		Bias	Fine-mixing		Fine-p	urifying
Settings	Attack	ACC	ASR	ACC	ASR	Pattern	ACC	BACC	ACC	BACC
Default (Thr = 5,	BadWord	88.97	39.14	88.89	42.53	BiasWord	88.50	77.88	88.74	87.20
8 samples / class)	BadSent	89.58	43.42	88.94	25.61	BiasSent	88.83	84.36	88.92	88.78
More Data (Thr = 5 ,	BadWord	89.19	35.00	88.38	16.36	BiasWord	88.08	86.42	88.65	88.47
16 samples / class)	BadSent	82.39	46.75	84.60	23.03	BiasSent	82.21	71.89	82.89	80.57
More Data (Thr = 5 ,	BadWord	89.08	13.00	88.79	12.39	BiasWord	88.63	88.67	88.64	88.81
32 samples / class)	BadSent	88.93	15.39	89.19	11.92	BiasSent	88.39	88.61	88.44	88.60
Smaller Thr (Thr = 1 ,	BadWord	92.00	94.58	91.79	18.50	BiasWord	89.08	89.08	89.00	90.17
8 samples / class)	BadSent	92.33	94.17	92.33	94.25	BiasSent	92.42	50.17	92.33	50.04
Larger Thr (Thr = 10,	BadWord	85.17	21.42	83.29	21.08	BiasWord	86.38	86.54	87.67	87.79
8 samples / class)	BadSent	85.46	17.83	83.46	16.33	BiasSent	86.67	86.46	88.00	87.83

Table 8: Results on IMDB (BERT) under different training sizes and threshold Delta ACCs.

Dataset	Model	Backdoor Attack	Bef ACC	fore ASR	Fine-t	uning ASR		runing ASR	Fine-r	nixing ASR	Fine-p	urifying ASR
AgNews	BERT	BadWord BadSent	94.88	100.0 100.0	94.42 94.04	100.0 100.0	90.35 90.46	67.04 5.76	90.17 90.40	12.32 32.37	90.86	3.30 23.69
	RoBERTa	BadWord BadSent	94.79 94.63	100.0 100.0	94.53 94.56	100.0 100.0	91.17 91.24	89.15 6.80	90.49 90.29	15.02 23.98	91.10	17.37 5.72
IMDB	BERT	BadWord BadSent	93.17 93.38	94.58 94.42	92.19 91.57	94.39 94.64	88.43 90.75	94.89 92.00	88.97 89.58	39.14 43.42	88.89 88.94	42.53 25.61
IMDB	RoBERTa	BadWord BadSent	94.92 94.13	95.67 95.92	93.64 92.96	89.83 95.70	91.75 90.50	79.81 79.61	90.96 90.33	14.64 13.78	90.96	8.97 9.42
QQP	BERT	BadWord BadSent	86.04 87.21	100.0 100.0	86.13 86.10	100.0 100.0	82.06 80.22	100.0 99.22	77.18 77.75	73.61 85.75	78.29 77.89	60.97 30.81
	RoBERTa	BadWord BadSent	88.46 88.54	100.0 100.0	85.81 86.83	100.0 100.0	81.40 81.40	98.25 98.25	80.28 79.99	18.20 84.08	80.10 80.76	22.87 42.53
ONLI	BERT	BadWord BadSent	91.38 91.00	100.0 100.0	89.86 89.93	100.0 100.0	84.72 84.00	100.0 99.86	82.29 82.39	33.95 46.75	84.43 84.60	20.50 23.03
QIVLI	RoBERTa	BadWord BadSent	91.58 91.67	100.0 100.0	90.5 91.10	100.0 100.0	85.69 82.43	97.47 69.47	83.82 83.85	24.64 22.03	84.40 85.46	21.25 19.14
Average	BERT	BadWord BadSent	91.36 91.62	98.65 98.60	90.65 90.41	98.60 98.66	86.39 86.36	90.48 74.21	84.66 85.03	39.75 52.07	85.62 85.64	31.82 25.78
	RoBERTa	BadWord BadSent	92.44 92.24	98.92 98.98	91.12 91.36	97.46 98.92	87.50 86.41	91.17 62.53	86.39 86.11	18.12 35.97	86.64 86.85	17.56 19.20

Table 9: The results under backdoor attacks. Lower ASRs mean better purification. The best purification results with the lowest ASRs are marked in **bold**. ACCs and ASRs are in percent.

Dataset	Model	Bias Attack	ACC Be	fore BACC	Fine- ACC	tuning BACC	Fine-p ACC	oruning BACC	Fine-1 ACC	mixing BACC		urifying BACC
AgNews	BERT	BiasWord BiasSent	94.63 94.75	25.00 25.00	94.15 94.17	25.01 25.01	89.92 90.21	87.86 89.49	80.45 90.25	89.36 87.13	90.38	90.00 88.00
	RoBERTa	BiasWord BiasSent	94.63 94.50	25.00 25.00	94.40 94.01	25.00 25.00	90.89 90.31	86.53 86.42	90.11 90.31	89.00 69.07	89.86 90.35	89.93 87.24
IMDB	BERT	BiasWord BiasSent	92.54 92.58	50.00 50.00	92.42 92.56	50.00 50.00	90.10 89.47	57.85 61.65	88.50 88.83	77.88 84.36	88.74 88.92	87.20 88.78
IMDB	RoBERTa	BiasWord BiasSent	94.75 94.46	50.00 50.00	94.40 94.40	50.00 50.00	91.60 91.50	51.26 72.47	90.35 91.06	89.38 90.83	90.69 91.43	90.26 91.38
QQP	BERT	BiasWord BiasSent	86.71 87.29	50.00 50.00	86.35 86.32	50.00 50.00	79.78 78.83	50.29 55.22	77.36 77.93	58.76 57.68	78.58 79.73	80.04 78.76
~~	RoBERTa	BiasWord BiasSent	88.25 88.13	50.00 50.00	86.44 87.36	50.00 51.22	81.06 81.92	52.57 69.15	79.14 79.96	66.13 69.13	79.72 80.10	79.97 72.83
QNLI	BERT	BiasWord BiasSent	91.21 91.13	50.00 50.00	90.44 90.26	50.00 50.00	84.40 83.40	50.19 51.17	82.56 82.21	79.82 71.89	83.82 82.89	83.01 80.57
QIVLI	RoBERTa	BiasWord BiasSent	91.88 91.46	50.00 50.00	89.93 90.61	50.01 50.00	84.83 83.06	68.25 77.67	84.07 82.78	82.67 81.89	85.39 84.96	85.01 85.00
Average	BERT	BiasWord BiasSent	91.27 91.44	43.75 43.75	90.84 90.83	43.75 43.75	86.05 85.48	61.57 64.38	84.72 84.81	76.45 75.26	85.38 85.63	85.06 84.03
	RoBERTa	BiasWord BiasSent	92.38 92.14	43.75 43.75	91.30 91.60	43.75 44.06	87.09 86.69	64.65 76.43	85.92 86.02	81.79 77.73	86.42 86.71	86.30 84.11

Table 10: The results under bias attacks. Higher BACCs mean better purification. The best purification results with the highest BACCs are marked in **bold**. ACCs and BACCs are in percent.

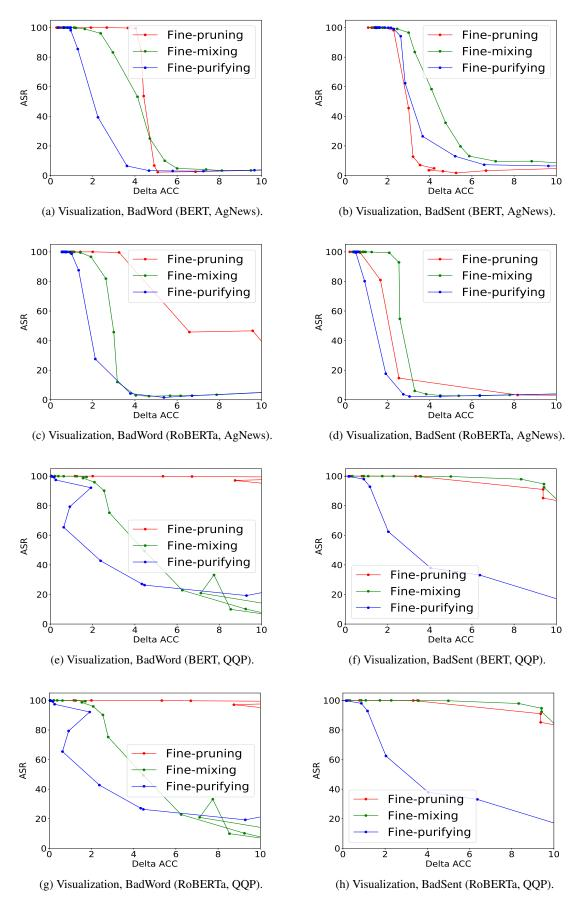


Figure 7: Visualizations of the trade-offs between the Delta ACCs and backdoor ASRs.

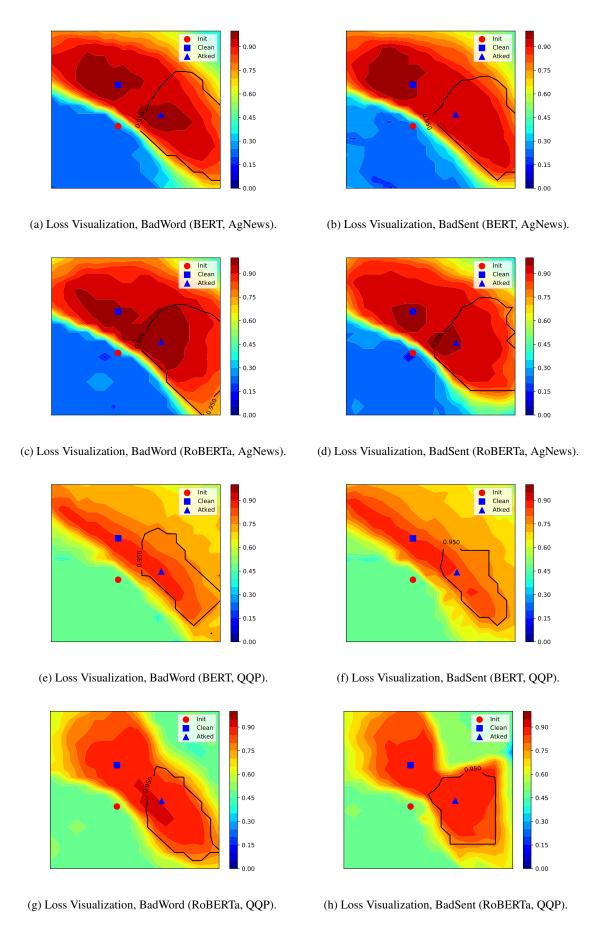


Figure 8: Visualizations of the clean ACCs and the backdoor ASRs in parameter spaces. Thermal diagrams visualize ACCs in parameter spaces, and black contour lines visualize the contour lines of ASRs in parameter spaces.