

# The ABC of Pair Programming: Gender-dependent Attitude, Behavior and Code of Young Learners

Isabella Graßl  
University of Passau  
Passau, Germany  
isabella.grassl@uni-passau.de

Gordon Fraser  
University of Passau  
Passau, Germany  
gordon.fraser@uni-passau.de

**Abstract**—Young learners are increasingly introduced to programming, and one of the main challenges for educators is to achieve learning success while also creating enthusiasm. As it is particularly difficult to achieve this enthusiasm initially in young females, prior work has identified gender-specific differences in the programming behavior of young learners. Since pair programming, which turns programming into a more sociable activity, has been proposed as an approach to support programming education, in this paper we aim to investigate whether similar gender-specific characteristics can also be observed during pair programming. Therefore, we designed a gender-neutral introductory SCRATCH programming course tailored for integrating pair programming principles, and conducted it with a total of 139 students aged between 8 and 14 years. To identify gender-dependent differences and similarities, we measure the attitude towards programming and the course setting, observe the behavior of the students while programming, and analyze the code of the programs for different gender-combinations. Overall, our study demonstrates that pair programming is well suited for young learners and results in a positive attitude. While the resulting programs are similar in quality and complexity independent of gender, differences are evident when it comes to the compliance to pair programming roles, the exploration of code, and the creative customization of programs. These findings contribute to an in-depth understanding of social and technical gender specifics of pair programming, and provide educators with resources and guidance for implementing gender-sensitive pair programming in the classroom.

**Index Terms**—Scratch, gender, pair programming.

## I. INTRODUCTION

Computer science (CS), and programming as one core concept of software engineering (SE), are skills that are in high demand, hence countries around the world are increasingly introducing CS in schools [1], [2]. It is important to introduce programming early [3]–[5] to provide students with their own experience of programming and to reduce stereotypical beliefs [6]–[9]. This is particularly relevant since there are still fewer females in CS, especially in SE [10].

To address this challenge and to demonstrate to young females that programming is indeed a social activity which requires communication and collaboration [11], [12], the team-based method of *pair programming* (PP) has the potential to support females in learning to program. In general, PP is a well established agile technique in professional software development with its distinctive feature of distributing the programming tasks within two pre-defined roles [13] of a

*driver*, who does the coding, and a *navigator* who advises and gives feedback to the driver. These role definitions make PP well suited for education, since it can be better ensured that both students in the PP pair participate in programming on an equal level [14]. However, there has been little research on whether and how gender differences occur in PP when applying it to younger programming learners [4].

In this paper, we aim to bridge the gap in knowledge about the role of different pair combinations among young novices by identifying gender-dependent characteristics of PP in introductory programming courses. We designed an introductory programming in-class course targeting the integration of basic PP principles into SCRATCH, and conducted it nine times at several schools with 139 students between the ages of 8 and 14 with no prior programming experience. We emphasized a gender-neutral course design to reduce potential gender stereotypes [15], [16]. We measure gender-dependent effects on three key factors of relevance as demonstrated by previous studies: (1) the students’ attitude towards programming and the course design, (2) the behavior within the team, and (3) the process of programming as well as the resulting code.

Our study demonstrates that our course design successfully introduces PP to young novice programmers, resulting in a positive attitude towards programming and the course design. We observe a preference for the role of driver independently of pair constellation, but all-male pairs adhere less to the role allocation than all-female pairs, and are more adventurous in exploring the programming environment. We also observe gender stereotypical preferences when giving pairs creative freedom, just like during individual programming, with all-female pairs focusing more on costumes and backgrounds. Overall, PP can be implemented successfully in lower grades and provides young students, especially females, a positive initial CS experience, although teachers have to pay attention to certain gender-dependent behaviors. Our findings support educators to design courses that encourage young females to get involved in programming at an earlier stage.

To support replications and future research we provide all course materials and evaluations for replication online.<sup>1</sup>

<sup>1</sup><https://doi.org/10.6084/m9.figshare.21878859.v1> All sensitive data are available upon request.

## II. BACKGROUND AND RELATED WORK

### A. Learning to Program: SCRATCH and Pair Programming

CS and especially its subfield of SE are often perceived as abstract and male-dominated by society [6]–[9], [17]. Although learning to program can be difficult and frustrating [6], [18], it is important to introduce it already at a young age [3], [4]. The block-based programming environment SCRATCH offers an easy and playful introduction to programming for young learners: The use of blocks avoids the necessity to learn syntax, and the many figures (*sprites*) and backgrounds (*stages*) [19] offer ample creative potential.

A common approach in general to improve the programming process is to work in teams. For example, in professional software development PP is often used [13]. In PP, two developers work on a problem in a pair, using the roles of driver and navigator: While the driver is the person who types code, the navigator is responsible for strategic guidance and providing feedback. Research has shown that young learners are more successful when programming in pairs rather than alone. In particular, performance and programming knowledge has been found to be higher [4], [17], [20]–[23], fun and positive attitude increase [20], [22], and PP is beneficial for self-confidence and interest [24].

Besides the immediate advantages for learners, teachers also benefit from students helping each other, thus reducing the supervision effort [9], [25]. However, at the same time teachers have to ensure that the rules of PP are clearly communicated to avoid confusion [20], [26] and inhibiting learning success. A further question to consider is how to build pairs, since grouping is often key to success, and students should feel comfortable and have a good learning atmosphere that strengthens social aspects like communication and collaboration [12], [21].

### B. Gender in Programming Education and Pair Programming

Girls and boys often behave differently in CS education and programming classes in particular: while girls follow teachers' instructions better and are more quiet, boys are often more intrusive and active [2], [3], [27]–[29]. This is socioculturally inherently learned, with the result that girls are more inclined to please teachers [17], [28].

Although females in particular benefit from collaboration [14], [30], [31], research has so far neglected the question of gender-related characteristics in different pair constellations—all-female, all-male, and mixed pairs—with young students. At team level, some studies with teenagers and bachelor students indicate no significant gender-dependent differences between pairs in code production [12], [31]–[33], while others highlight that all-male groups have higher quality output [34]–[36]. The social aspect of PP has been studied less in detail, especially with young learners—the results so far indicate that the group constellation may well have an influence on attitude [37], communication and behavior [11], [33], [35], [38]. Since girls often have a negative attitude due to the social image of programming [39], [40], the effects of team constellation merit further investigation.



Fig. 1: Female students with their physical PP role cards.

The children themselves also prefer different constellations: While boys tend to like mixed groups, girls prefer group work with other girls [27]. Although there are few studies on this, one assumption behind this observation is that boys can assert leadership and girls simply follow [27], [37], [41].

There are three limitations of prior work which we aim to address with this paper: (1) there have been few studies with children at elementary school and early middle school [4], [33], (2) most prior studies were conducted outside a school context, and thus often few female pairs were studied since mostly boys are interested in extracurricular programming projects [33], [36], and (3) little attention has been paid so far to affective effects such as behavior or creativity of PP roles [4], [33], [42]. This gap is problematic since we require a better understanding in how girls in particular benefit from different PP pair constellations, such that they can experience as early as possible that they, too, can program [4], which in turn might get them interested in CS before socially learned gender stereotypes become more prevalent [8]. Therefore, we aim to address these challenges by determining gender-dependent attitudes, behavior, and code of students aged 8 to 14 years old in a regular school environment.

## III. COURSE DESIGN

The aim of this paper is to identify gender-dependent differences and similarities among different pair constellations when using PP in elementary and early middle school. Therefore, we designed and implemented an introductory programming in-class course for SCRATCH which is specifically tailored for integrating the basic principles of PP, targeting students without prior CS experience from 8 to 14 years old.

### A. Introducing Young Learners to Pair Programming

Since the targeted young learners are not familiar with the concept of PP, the key challenge is to integrate PP into an in-class course to provide them a coherent introduction to it according to the guidelines established by Williams et al. [26].

Before the class begins, the set up needs to be prepared by arranging two chairs and a desk together for each pair, with sufficient distance from the next pair, and moving the

keyboard, mouse and monitor to the center so that both students in a pair have access [26].

To start the introduction, we address the students' lifeworld by asking them where they already experience teamwork in their (school) everyday life as well as which benefits and challenges they experienced. After a brief discussion, we point out that the distribution of tasks and contributions in teams often remains unclear, which can be frustrating [41]. In this way, we explain why there exist two different roles in PP, which have different responsibilities, but a common goal [26], and that today the students slip into these roles like little actors.

To keep the course interactive, we ask the students about their ideas of what the roles represent and what the roles are supposed to do. After collecting the answers in a plenary session, we explain the roles using the analogy of sea and car travel, hence, establishing an association to the students' lifeworld while ensuring an understanding of the roles. To further encourage the students, we assure them that adult computer scientists also use this method.

### B. Implementation of Pair Programming

Since the following of the PP protocol, i.e., adhering to assigned roles, is one of the main challenges of introducing PP to young students [43], we illustrate the roles in an accessible, playful, and age-appropriate way using small cards. Each pair receives two physical cards with the names of the roles and a matching icon for each role (Figure 1). The card of the driver shows an icon of a control board, representing the individual in charge of writing the actual code. The card of the navigator displays an icon of a compass to illustrate the importance of navigating, thinking, observing and giving feedback to the driver [43]. These cards are distributed so that each student has a card with their role in front of them, and we tell them that they must swap with their partner after each task.

The course is organized in terms of an even number of tasks, with roles changing between each successive task. The students are reminded that only the driver may access the keyboard and the mouse—just like a steering wheel in transportation, the navigator must not grab the mouse—and that the roles are switched after each task. In order to enforce the PP protocol, the solution of a task is discussed in plenum after each task, and the students are reminded to swap their cards. Supervisors monitor and ensure that cards are swapped.

Throughout the course, the supervisors encourage the students to find their own solutions for problems rather than telling them the correct solution, since working in pairs supports problem solving without frustration [26].

### C. Course Schedule

The aim of the course is the implementation of the well-known game *Pong* (Fig. 2), which is also introduced as one of the official tutorials on the website of SCRATCH<sup>2</sup>. We selected a game as project type to ensure that all students apply the same basic programming concepts, since girls tend to prefer

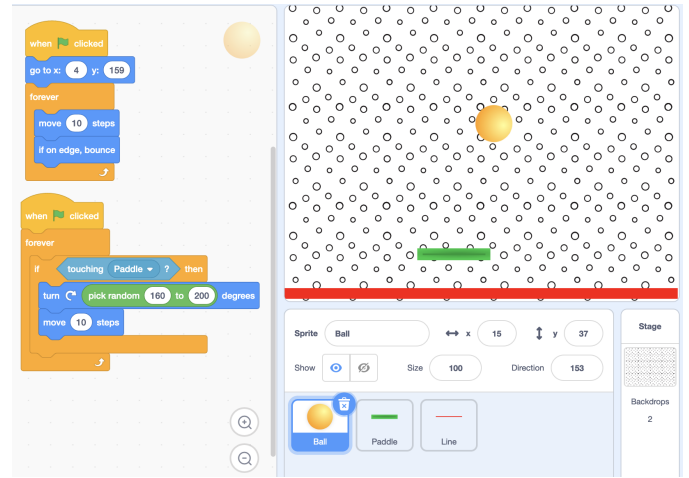


Fig. 2: Sample of the game *Pong* used in the course design.

projects types with sequential flow and thus, applying less complex structures [44]. The course is explicitly designed as an in-class activity, hence, the basic programming concepts shall be introduced and recalled within a manageable time in the curriculum [45]. Thus, the course lasts about 1.5 hours and consists of six tasks in order to have an even number of tasks for each pair. We also ensure that there are two creative tasks at the end of the course so that both students in a pair get a chance to realize their ideas, thus balancing individual preferences and collaborative work [26]. Furthermore, the difficulty of the tasks increases gradually to ensure that each individual task has a similar scope and that the complexity of the tasks could be reduced in time if necessary. The order and selection of programming concepts is based on the principle that sequences represent the simplest structures, followed by loops and conditional statements [46].

1) *Task 1: Basic Instructions*: The first task starts with deleting the default sprite, and encouraging the students to select an individual stage and sprite. To maximize creative freedom and to reduce gender stereotypes, we select a neutral stage (*dots*) and a neutral shooting object (*ball*) in our sample [47]. After each pair has chosen a stage and sprite, the interface of SCRATCH and the function of the *green flag* is explained by using an analogy from the student's lifeworld: code in SCRATCH needs a trigger, just like videos on *Youtube* need a play button [48]. Then, we ask the students which of the blocks of the *motion*-category might be useful for moving our sprite. As a result, sequences are created by adding *move*-blocks to the *green flag* event handler, and students try out how the ball moves some steps to the right.

2) *Task 2: Loops*: The programming concept *loops* (*forever*, *repeat-times*) is introduced by motivating that we do not want to repeatedly press the green flag, nor do we want to concatenate many motion blocks. The students should discover the *forever*-block by browsing through the categories. By trying it out on their own, they should notice that the ball moves to the right edge and stops. By discussing

<sup>2</sup><https://scratch.mit.edu/projects/editor/?tutorial=all>

how to change this, ideally students will come up with the idea that the ball should bounce off the wall, for which they can find a pre-defined block in the *motion*-category in SCRATCH. This also familiarizes them further with the interface.

3) *Task 3: Conditional Statements:* In order to balance programming and being creative [26], [46], we first have the students pick a new sprite, which they should control with the mouse. Once again, we select a gender-neutral sprite in our sample (*paddle*) [47]. The player moves the newly selected sprite so that the ball does not touch the bottom. Since the sprite is supposed to follow the mouse only on the abscissa, we briefly explain the coordinate system. We introduce the new block category *sensing*, where the mouse is set to the x-position. To make sure that the sprite follows the mouse continuously, we need a `forever`-block: the students should first find a solution within their pairs and then discuss this in plenary, thus supporting recall of the concept of loops [45].

At this stage of the game, the ball passes through the paddle instead of interacting with it, and thus, the usefulness of the next major programming concept, conditions (`if`, `if-else`), is illustrated. To reduce the complexity of the principle, we use analogies from the students' lifeworld by brainstorming with them, e.g., if it is raining we need an umbrella. We give the hint that conditional blocks are elements of the control of SCRATCH and let the pairs find the correct block on their own. As soon as every pair has found the correct block, we develop the pseudo code of our program in the plenary, i.e., which condition we need and what should happen then. Afterwards the students try it out themselves in pairs.

4) *Task 4: Practicing Loops & Conditionals:* In order to make the game more exciting and complex, we change the angle of incidence and reflection of the ball when it bounces off the paddle. We introduce operators for this purpose, and the students are asked to experiment with different angles. To ensure that the ball always starts at the same point, a `go to`-block should be added before the loop in the ball. This concludes the basic functionality of the game. Before continuing with recalling the learned programming concepts, we encourage the students to pick a third sprite, place it on the bottom, and on contact with the ball the game is over. We demonstrate this using the gender-neutral option of the *line*. Similar to the code of the ball interacting with the paddle, this sprite requires code including loops and conditions. To enable more in-depth recall [45], we encourage the students to write the code for the line themselves, and discuss the solution together afterwards.

5) *Task 5 & 6: Free Task 1 & 2:* From this point on, we let the students work on their own, and mainly support them in implementing their own ideas. The driver of each task gets to choose what they implement, and the next task is switched, so that both students are able to implement their own ideas in the creative task [26]. Before they start, a few ideas for extensions are briefly collected in the plenary such as experimenting with costumes, stages, colors, speed of objects, levels, etc. We show the students the remaining block categories *looks*, *sound* and *variables* and try to inspire them by stating different extensions

TABLE I: Questionnaire for students (*AG-LR*) and supervisors (*CP-HE*) after each task.

Category	Var.	Question
Again	AG	Would you like to do the task again?
Fun	FU	How did you like the task?
Like-Role	LR	How did you like your role in the task?
Compliance	CP	The team followed the alloc. of roles in this task.
Collab.	CL	The team collaborated during this task.
Comm.	CM	The team communicated a lot during this task.
Harmony	HA	The team was harmonious in this task.
Dispute	DI	The team argued during this task.
Help	HE	The team needed help during this task.

such as creating multiple sprites, having a multiplayer mode, introducing levels and scores as well as winning or losing screens. We again encourage the students to be creative [26], [47]. The course session closes with the students showing their created projects to the other students.

#### IV. METHOD

Using the PP-based SCRATCH course (Section III), we aim to empirically answer the following research questions:

- **RQ1:** *Does the pair constellation in PP relate to the students' attitude towards programming?*
- **RQ2:** *Does the pair constellation in PP relate to the students' behavior while programming?*
- **RQ3:** *Does the pair constellation in PP relate to the students' programs?*

##### A. Pre-Study

To evaluate the course design, we conducted a pre-study with 15 students distributed in six pairs and one group of three. The main objective of the pre-study was to evaluate the difficulty of the tasks and the time allocation, so that the final course could be easily completed in a double period class. The responses and projects of the pre-study are not included in the analysis of RQ1–RQ3. We included eight tasks in the pre-study, which basically had the same content as in our main study. The first two tasks (basics and loops) and the last two tasks (free tasks) are the same in both. However, the other tasks were reduced in complexity and combined because of time restrictions: bouncing the ball off the wall was an extra task with conditions, which was then solved with the predefined block of SCRATCH and integrated into the second task (Section III-C2). The task to make the angle of incidence more exciting was an extra task before the free tasks, which also included a more complex formula of operators. The formula was reduced to a minimum of complexity and integrated into the fourth task (Section III-C4).

##### B. Data Collection

We conducted the final course nine times between April and July 2022, targeting children aged 8 to 14 without prior programming experience. An invitation for the course was sent to the schools in the local neighborhood of the University of Passau (Germany) by email. The course lasts about 1.5 hours,



thus, it is feasible to conduct it within a typical double period class. The pairs grouped themselves either based on the seating in the class or their own preference [26]. Each pair was given a pair name by the researchers with which they used to login at a custom instance of SCRATCH hosted at the University of Passau, which tracks the interactions with the code editor as well as the final program.

At the beginning of the course the students had to individually fill in a survey with their pair name, age, sex, previous knowledge in programming, if they know their pair partner, and if they think programming is cool. During the course, each student had to fill in the *Fun Toolkit* [49] after each task (Table I), asking if they would do the task again (*AG*), how they liked it (*FU*), what their role was, and how they liked their role (*LR*). At the end of the course, the students were given stickers of different colors to mark the tasks they liked best and worst, and the ones they found easiest and most difficult. At the end, they were asked to answer the question of whether they think programming is cool again.

To ensure that the course ran smoothly, researchers filled different roles. One researcher was exclusively responsible for explaining the tasks and guiding through the course, while four to six supervisors observed the pairs and assisted with questions. One supervisor was usually responsible for two pairs. During the course, the supervisors observed the behavior of each pair assigned to them on the evaluation sheet after each task. In total, they kept track of six different categories: compliance with roles, collaboration, communication, harmony, dispute and need for help (Table I). In order to reduce gender biases in our setting, the role of the instructor and the supervisor were gender-balanced through all courses.

### C. Dataset

A total of 139 children, 56 girls and 83 boys, from six different schools participated in the course. Of these, 32 students attended an elementary school and 107 a secondary school in the local area of Passau. The average age was 11.18 years (f: 11.16, m: 11.20) and most students (120) indicated that they knew their pair partner well (*a little*: 12, *not so well*: 7). More than half of the children stated that they had no prior programming experience at all (f: 35, m: 45), while 59 students had already programmed *a little* (f: 14, m: 21) or even a little more (f: 7, m: 17). In total there were 71 pairs, of which 66 were pairs of two (ff: 26, fm: 3, mm: 37). However, due to the absence of individual students in the classes, there were also groups of three and one male individual, which were excluded from the analysis.

### D. Data Analysis

To identify gender-dependent characteristics, our independent variable is the pair constellation: all-female, all-male and mixed pairs. To determine the effects of this constellation on the dependent variables of attitude, behavior, and programming outcome, we consider the research questions as follows.

1) **RQ1: Attitude:** To answer RQ1, we consider students' survey responses regarding their attitude towards programming and the course design, i.e., enjoyment and difficulty of the tasks and their assigned roles.

a) *Attitude Towards Programming:* To determine changes in attitude towards programming, we perform a pairwise comparison of whether students think programming is *cool* before and after the course. We measure statistical differences using a Wilcoxon Rank Sum test with  $\alpha \leq 0.05$ .

b) *Attitude Towards Course Tasks:* To measure the overall hedonic quality of the tasks [49], we sum the Likert values of the Again-Again-table *AG* ([1,3]) and the Smileyometer *FU* ([1,5]) for each student and task (Table I). The transformation of the Again-Again-table values corresponds to a value range of three gradations, where 1 is the lowest value (*no*) and 3 is the highest value (*yes*). The values of the Smileyometer correspond to a 5-point Likert scale, with the best value representing 5 and the lowest value representing 1. For each student and task, we obtain a value in the interval [2,8], assuming they have completed all the tasks—otherwise, the interval is adapted to the completed tasks in order to be able to compare the different pair constellations. The sum of each pair is normalized to [0,1] with the following formula:

$$z_i = \frac{(x_i - \min(x))}{(\max(x) - \min(x))} \quad (1)$$

where  $x = (x_i, \dots, x_n)$  and  $z_i$  is our  $i^{th}$  normalized data. To compare the pair constellations and thus, determine gender-dependent effects, we sum the normalized values for each constellation and divide them by the number of students per constellation. Thus, we have a total value of retake and like per pair constellation across all tasks and per task.

In addition, for each pair constellation, we rank the tasks that the students enjoyed the most and least based on their colored stickers. For this, we sum up the number of each sticker of a student for each task and pair constellation and provide the relative number per task. To identify which task the students considered easy or difficult, we use the same method for the stickers for easiest and most difficult task.

c) *Attitude Towards PP Roles:* To determine whether the students preferred the role of driver or navigator, we consider the feedback from the Smileyometer *LR* (Table I). Therefore, the sum of the values of each student at the Smileyometer are formed for both roles. Thus, two lists per student are created in the interval [3,15], although with potential deviations, since students may not adhere exactly to the compliance with roles and some tasks may not be processed due to technical problems. These interval values are again normalized to the range [0,1] using Equation (1). After normalization, we compare the values within and between pair constellations for each task as well as for the respective role in total. We measure statistical differences using a Mann-Whitney-U Rank Sum test at a significance level of  $\alpha \leq 0.05$ .

2) **RQ2: Behavior:** To answer RQ2, we consider the supervisors' survey responses from the survey regarding the six categories (Table I). We sum the Likert values of each category

([1,5]) for each pair and task. For each pair and task, we obtain a value in the interval [6, 30] per category, assuming they have completed all the tasks—otherwise, the interval is adapted to the completed tasks. These interval values are normalized to the range [0,1] using Equation (1) in order to be able to compare the different pair constellations. These normalized values are then aggregated for each pair constellation and divided by the number of pairs per constellation. Thus, we have six values for each pair constellation, one per category. We again measure statistical differences between the pair constellations using a Mann-Whitney-U Rank Sum test at a significance level of  $\alpha \leq 0.05$ .

3) **RQ3: Code:** To answer RQ3, we consider the actions performed during coding, and the resulting programs in terms of code metrics, quality, and creativity. To determine how students interact with the SCRATCH environment while programming, we log all their interactions (*events*) during the course. To evaluate the code of the programs, we use the static analysis tool LITTERBOX [50] to analyze the number and types of the block used, and complexity represented by an interprocedural version of *cyclomatic complexity* (ICC) based on an interprocedural control-flow graph. To measure the quality of the programs, we determine poorly written code (*code smells* or bugs) [50] and particularly well-written code (*code perfumes*) [51]. To evaluate the creativity of the programs, we determine the sprites used and stages of the blocks that differ from our gender-neutral sample and which additional tasks they have chosen in both free tasks (Section III-C5).

#### E. Threats to Validity

Since the course was embedded in an authentic school setting and not a free-time event, students may have behaved differently, although the teachers were not present for most of the course. In addition, gathering opinions from children within this age range is very challenging due to difficulties of the task and cognitive abilities [49], [52]. We have chosen this age range to ensure a considerably number of participants since encouraging schools to participate is rather challenging in Germany, however, differences might occur due to these times of schooling. Parents consented to use the data for research purposes, and no video or audio files of the students were recorded, except for approved images. The design of the study including the questionnaire is approved by a member of the ethics committee of the University of Passau. The course design is based on the established tutorial from the SCRATCH website as well as several guidelines [26], [46], and independently evaluated by multiple didactic experts. Since the students were programming novices, the first four tasks were implemented with a high degree of guidance, although both free tasks were done independently with assistance only when needed. The observations of the supervisors are inherently subjective, however, all researchers have a background in computer science didactics and have already supervised numerous courses. To be able to verify all of our results and replicate the study, we provide all course materials and analyses online.

TABLE II: The normalized scores of how much students liked the task in the different pairs.

Pair	1	2	3	4	5	6	$\emptyset$
ff	0.86	0.79	0.83	0.76	0.80	0.87	0.82
mm	0.76	0.80	0.82	0.81	0.88	0.90	0.83

TABLE III: The normalized scores of how much students liked their role for each task in the different pairs.

Role	Pair	1	2	3	4	5	6	$\emptyset$
Driver	ff	0.77	0.77	0.84	0.73	0.79	0.88	0.80
	mm	0.80	0.82	0.80	0.85	0.90	0.88	0.84
Navigator	ff	0.72	0.71	0.81	0.76	0.85	0.91	0.72
	mm	0.72	0.78	0.79	0.86	0.86	0.88	0.75

## V. RESULTS

As part of our experiment procedure, we explicitly refrained from assigning the pairs in order to not bias the students and to provide a realistic classroom setting. Since the resulting number of mixed pairs is proportionally very low ( $n=3$ ), it is unlikely to provide representative and statistically significant results, and we therefore focus on both same-sex pairs in the analysis, and only mention specifics of the mixed pairs in the discussion where they provide relevant insights. Clearly, one lesson learned in this context is that, for better or for worse, students in this age group prefer to work with the same sex.

#### A. RQ1: Attitude

To determine the students' attitude towards programming and their roles, we consider the coolness factor, fun factor, rankings of difficulty and enjoyment, and evaluation of roles.

1) *Attitude Towards Programming:* Since a positive attitude towards programming is essential and girls often have a negative one [37], [39], we determine the students' attitude towards programming from the start to the end of the course (Figure 3). We observe a significant change for both same-sex pairs (both  $p < 0.001$ ). Overall, an increase towards a positive attitude exists for both types of pairs, although the increase is largest for the all-female pairs (Figure 3). Thus, it seems that our course design, in addition to the self-experience, contributes to avoid stereotypical preferences and thus, enables especially girls to change their mindset towards programming [37].

2) *Attitude Towards Course Tasks:* Considering the results of the Fun Toolkit (Table II), all students liked the tasks and would do them again, and there are only minor differences between the all-female and all-male pairs. Thus, the design and implementation of the tasks seem well suited for this age group and universally applicable. We assume that potential differences arising in our analysis are thus more likely due to PP behavior rather than gender biases regarding the task.

Figure 4 shows the students' ranking of the tasks they liked best or least, and found easiest or most difficult (percentage of colored stickers, cf. Section IV-D1). The rankings of fun and difficulty differ between the pairs, although not significantly. While all-female pairs considered the first task to be the most

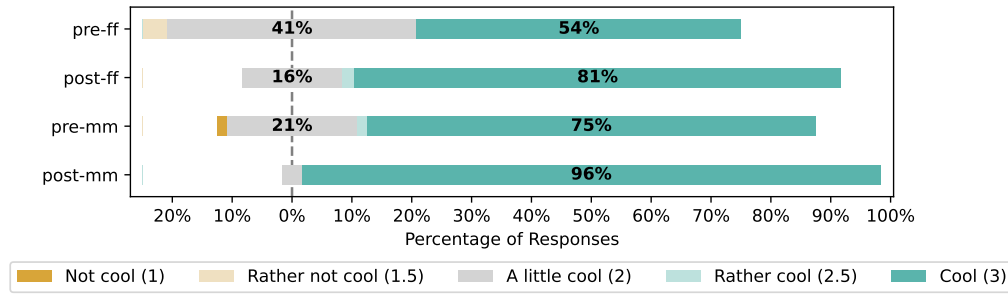


Fig. 3: Attitude towards programming before/after the course.

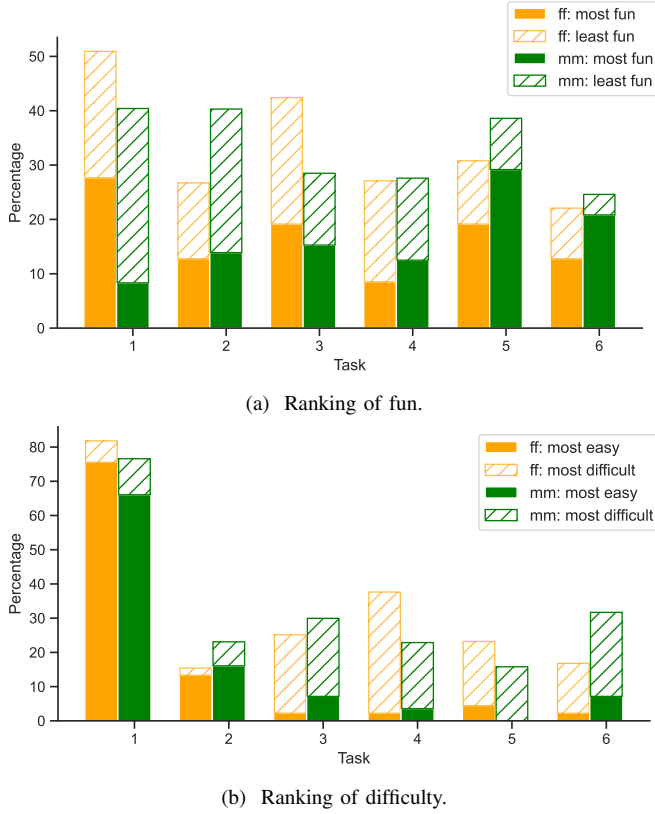


Fig. 4: Ranking from students' responses for each task regarding their perceived fun and difficulty in percentage.

enjoyable, for the all-males the fifth task was by far the best, and over one-third of the boys found the first task the least fun. This is intriguing, since both same-sex pairs agree that task one was the easiest by far. Thus, girls seem to like the simplicity or the playful and creative aspect of this task [16], [44], which makes it a suitable introductory task to lower the girls' initial hurdle, while boys seem to enjoy such kind of tasks less and may need an additional task, which results in a balancing act between having sufficient freedom for creativity versus solving a challenge [53].

While the all-female pairs experienced the fourth task as the most difficult by far, the all-male pairs found the last task the

most challenging (Figure 4). The fourth task focused on the self-directed implementation of loops and conditionals, and the last task was the second free creative activity—so both same-sex pairs may have felt overwhelmed by these tasks due to their autonomy and demand for adaption [54]. In particular, since the fifth task was also a free task, which is also the most popular among the young boys (Figure 4), the question emerges as to why task 6 is perceived as more difficult by the boys. We conjecture that the boys either expanded their projects creatively during the fifth task to such an extent that (1) they could not think of anything else to do and therefore found it tough or “boring”, or (2) “destroyed” the project more during task 5, thus inhibiting task 6. However, both same-sex pairs considered the third task to be the second most difficult, with about 23 % each (Figure 4). Thus, the introduction of conditionals seems to be universally challenging [46], [48].

3) *Attitude Towards PP Roles*: To determine which PP roles the students enjoyed the most, we consider how much the pairs liked their assigned roles (Table III). Overall, students in all pairs found the role of the driver to be significantly better than that of the navigator (ff:  $p = 0.011$ , fm:  $p = 0.015$ , mm:  $p = 0.028$ ) (Table III). The boys disliked the navigator role the most in the first task, suggesting they probably also wanted to take the lead here. However, the all-female pairs preferred the navigator slightly from the fourth task to the last. This suggests that the girls prefer not to be in charge of controlling the computer the more self-reliant the task becomes. Compared across tasks, all-female pairs were most comfortable with either role in the last task, and the boys similarly stated to like both roles the most in the last two tasks, which is likely because they had become familiar to the roles [43].

Comparing the pairs shows that mixed pairs enjoy the role of the navigator significantly less across all tasks than both same-sex pairs ( $\varnothing 0.47$ , both  $p < 0.001$ ). We observe one single statistically significant difference for the driver between the two same-sex pairs in task five, where the all-male pairs enjoyed the task more than the all-female pairs ( $p = 0.037$ ).

**RQ1 Summary.** All students had a highly positive attitude towards the course design and the roles of PP, but preferred being the driver. All students considered programming after the course to be cooler. The perceived fun and difficulty per task differs between all-female and all-male pairs.

TABLE IV: Pair behavior from the supervisors' observations.

Category	Pair	1	2	3	4	5	6	$\emptyset$
Compliance	ff	0.91	0.78	0.85	0.73	0.93	0.84	0.84
	mm	0.84	0.76	0.76	0.79	0.63	0.68	0.76
Collab.	ff	0.79	0.85	0.90	0.83	0.86	0.91	0.84
	mm	0.85	0.83	0.80	0.82	0.85	0.81	0.83
Commun.	ff	0.68	0.76	0.85	0.79	0.82	0.93	0.78
	mm	0.83	0.84	0.85	0.88	0.88	0.86	0.85
Dispute	ff	0.06	0.04	0.00	0.04	0.00	0.00	0.03
	mm	0.06	0.09	0.12	0.02	0.18	0.12	0.10
Harmony	ff	0.82	0.87	0.93	0.90	0.95	0.98	0.89
	mm	0.92	0.88	0.87	0.87	0.88	0.87	0.88
Help	ff	0.29	0.26	0.25	0.60	0.70	0.52	0.41
	mm	0.11	0.21	0.36	0.42	0.38	0.50	0.32



Fig. 5: One boy interferes with the role distribution by reaching for the mouse although he is navigator.

### B. RQ2: Behavior

To determine the behavior of students in their pairs during the course, we analyze the observations of the supervisors within six categories. Table IV shows the normalized values of these six observed categories for each pair per task.

1) *Compliance*: In terms of how well the pairs followed their assigned roles (*CP*), we observe marginal differences between both same-sex pairs ( $p = 0.332$ ), with the all-female pair following them slightly more in each task (Table IV). However, we notice a significant difference in the fifth task ( $p = 0.031$ ), where the all-male pairs followed their roles considerably less than the all-female pairs (Table IV). This may be due to the subject of the fifth task, where the students were given creative freedom to implement their own ideas, and where both boys of a team seemed to want to assert themselves (Figure 5) [41], [55]. Although not significant, a similar behavior can also be observed in the last task, which is the second offhanded creative task, and thus supports the

theory of the assertion within all-male pairs. Overall, these results confirm prior observations that girls stick to instructions more often than boys due to socially expected behavior [3], [27], [28], [56], and this generalizes to PP.

2) *Collaboration*: Collaboration is essential for successful teamwork [1], [55]. Both same-sex pairs consistently collaborated very well ( $p = 0.608$ ) (Table IV). While in the all-female pairs the first task is salient, possibly due to differences of opinion in the choice of sprites, in the all-male pairs almost all tasks are affected by outliers, especially for the last three tasks, where they were given greater freedom regarding the implementation of the tasks (cf. Section V-B4). However, the mixed pairs show a comparatively low level of collaboration ( $\emptyset 0.52$ ), which may indicate conflicts between the sexes [41].

3) *Communication*: Communication is one of the key factors for successful teamwork. Analogously to the collaboration, we see little difference between the same-sex pairs ( $p = 0.379$ ) (Table IV), but with a large difference to the mixed pairs ( $\emptyset 0.42$ ). However, the all-female pairs communicate somewhat worse than the all-male pairs in the first and last tasks. In particular, in the first task, the distribution of both pairs is different, which has already been observed in the collaboration (cf. Section V-B2). Noticeably, the behavior seems to almost reverse in the last two tasks, where first the all-female pairs show a higher variance in communication than the all-male pairs, which might be a result of the boys finding the task difficult (cf. Section V-A2).

4) *Dispute*: When it comes to disputes between the pair members, we observe several differences: all-female pairs show the lowest conflict rates in total, while all-male pairs show a high potential of conflict (Table IV); the mixed pairs show the highest number of disputes ( $\emptyset 0.20$ ). In particular, the tasks three, five and six led to most conflicts among the all-male pairs, with significant differences between the all-female and all-male pairs for the third ( $p = 0.025$ ) and fifth task ( $p = 0.022$ ). This high conflict rate might be due to the demand for leadership, even at this young age [1], [27], [41], [55]. This is especially reflected in the fifth task, which has the lowest level of compliance, yet, the highest conflict rate among the all-male pairs, suggesting that the interference of assigned roles leads to a power struggle (Figure 5). Regarding the all-female pairs, the first task led mainly to conflict (Table IV). Based on our observations, this might be due to the decision making when picking a sprite and background.

5) *Harmony*: Similar to the conflict rate, we see comparable values in the category to what extent the pairs dealt with each other harmoniously: likewise, the mixed pairs ( $\emptyset 0.57$ ) are far below the same-sex pairs, which were comparably harmonious across all tasks (Table IV). In-line with previous findings on the level of conflict, we observe a decrease in harmony in the first task in the all-female pairs, whereas in the remaining tasks the boys are noticeably more inharmonious.

6) *Help*: Noticeably, we identify a wide range of help sought by both same-sex pairs ( $p = 0.105$ ). Overall, the all-female pairs sought more help than the all-male pairs (Table IV), which in particular is significant for task five ( $p =$



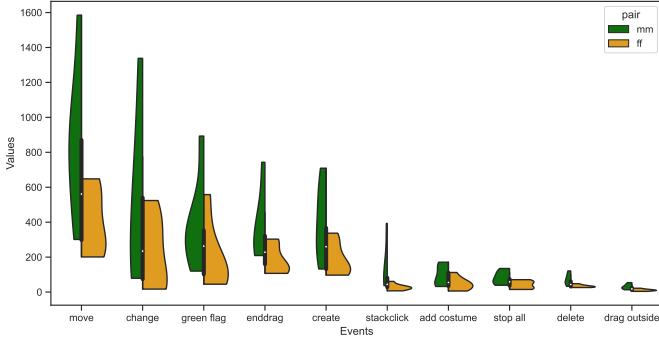


Fig. 6: Distribution of events over all tasks.

0.023). Since this is the first task in which they implement own ideas, the all-female pairs might have needed guidance regarding the implementation [54], whereas the all-male pairs seemed to prefer to try it out for themselves.

**RQ2 Summary.** Overall, the behavior of the young students shows that PP works very well with its roles, and both same-sex pairs cooperated and communicated very well. The all-male pairs showed greater potential of interfering roles and dispute, while all-female pairs sought slightly more help.

### C. RQ3: Code

To evaluate the impact of the different pairs on the students' programs, we consider the interface events, code metrics, quality, and creativity of the programs.

1) *Interaction and Events:* While creating code, the all-male pairs interacted more with the SCRATCH interface than the all-female pairs (Figure 6). In particular, the all-male pairs moved blocks around significantly more often than all-female pairs ( $p = 0.041$ ). Similarly, boys changed the parameters of an existing block more than the girls ( $p = 0.060$ ), for instance to change the number of steps of a sprite (Figure 6). Dragging a new block out of the toolbox is also done more often by the all-male pairs, but not with such a distinct difference ( $p = 0.093$ ). Comparatively few blocks were deleted or pulled out of range, yet, the boys removed blocks significantly more frequently ( $p = 0.019, p = 0.015$ ) (Figure 6). Overall, boys seem to like to modify their programs. However, this difference is only noticeable for code; both same-sex pairs similarly added new costumes to their sprites ( $p = 0.309$ ).

Besides the modifications, we also note that all-male pairs execute stack clicks (double-clicking blocks or scripts leading to their execution) significantly more often than the all-female pairs ( $p = 0.008$ ). Clicking the green flag to start the entire program ( $p = 0.092$ ) is also more often done by the all-male pairs, suggesting that they run their programs more frequently.

The high number of stack clicks and changes suggests that the all-male pairs seem to be more adventurous, as one probably clicks on scripts to try out things ("what happens if we do this") or fixing their programs as they might be more prone to introduce code smells (Table V) due to their experimentations.

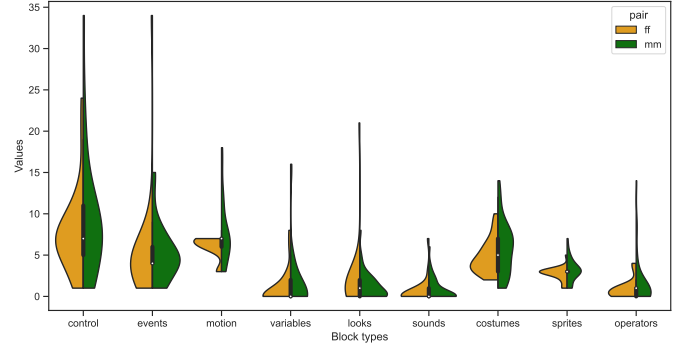


Fig. 7: Distribution of block types of the final projects.

In a sense SCRATCH is built to foster this [19], [57], however, in our PP setting this seems to be less appealing to girls, which might be either due to their preference to stick to instructions, or an aversion to experimenting. We also saw this kind of gender-dependent behavior in RQ2 (Section V-B6), where we observed that boys needed the least and girls the most help in the first creative task (task 5).

2) *Use of Block Types:* The pairs used a similar number of blocks in total ( $p = 0.505$ ), although the distribution among the different block types differs (Figure 7). Due to the mechanics of the game, *control* and *event* blocks are the most common, as they can be used to implement game-typical interactive elements. This design was explicitly chosen because prior work showed that girls, when given the freedom to do as they like, tend to implement stories that mostly use only sequences, and thus apply less programming knowledge [44], [48]. Regarding the use of *control* and *event* blocks, there are few differences between both same-sex pairs in the final project ( $p = 0.526, p = 0.310$ ), with slightly more *control* blocks in the male ones. *Sound* blocks were similarly rarely used by all pairs.

However, we observe slight differences in the remaining categories: One notable difference is the upper limit of *motion* blocks in the all-female pairs, whereas the variance is higher in the all-male pairs. This is in-line with previous research reporting that girls use fewer *motion* blocks than boys, and prefer *looks* blocks instead [44], [48]. Although the project category of game [23] reduces this effect, it is nevertheless evident in the analyzed projects.

3) *Code Quality:* Table V shows the most prominent code smells and perfumes of the final projects. Code perfumes [51] describe recurring code patterns demonstrating the correct application of programming concepts. The code perfume *conditional inside loop* (i.e., a loop construct containing an if-condition) is the most prominent of all pairs per project. This advanced code structure is introduced in the third task (Section III-C3), and although this is not reflected in the code perfumes, we observed that during their own application in task four (Section III-C4) especially the girls needed a lot of help to implement exactly this construct. Noteworthy, the girls coded backdrop changes by implementing *switch*

TABLE V: Mean code smells and perfumes per final project.

Category		ff	mm	p-value
Code perfumes	conditional inside loop	2.25	3.03	0.715
	loop sensing	1.96	2.57	0.463
	collision	1.00	1.22	0.765
	initialisation of position	0.50	0.68	0.698
	boolean expression	0.21	0.46	0.384
	backdrop switch	0.67	0.00	0.227
	initialisation of looks	0.38	0.14	0.077
	custom block usage	0.00	0.32	0.440
Code smells	missing initialization	0.92	1.86	<b>0.007</b>
	busy waiting	0.62	0.59	0.753
	dead code	0.29	0.54	0.315
	empty sprite	0.25	0.41	0.355
	empty control body	0.17	0.32	0.383
	sprite naming	0.04	0.32	0.093
	unnecessary if	0.00	0.27	0.161
	unused variables	0.04	0.16	0.235

*backdrop to with event handler when backdrop switches to*, which the boys did not implement at all ( $p = 0.227$ ). All-female pairs also implemented *initialisation of looks* more frequently ( $p = 0.077$ ), i.e., *look* blocks being present in *when green flag clicked*, which suggests that they were trying to solve a subtask of the *defining a start state problem* [51]. This solution strategy and the pattern *initialization of positions* that occurs in both same-sex pairs ( $p = 0.698$ ) are particularly relevant for computational thinking skills [58]. Interestingly, all-male pairs implemented *boolean expressions* twice as often as all-female pairs, although the difference is not statistically significant ( $p = 0.077$ , Table V). Since all students had to use operators at least once in task four (Section III-C4), this suggests that the boys used more operators in the free tasks.

Regarding code smells, *missing initialization* is the most common bad code snippet in both pair constellations Table V, but it appears significantly more often in the all-male pairs than in the all-female pairs ( $p = 0.007$ ), which is in-line with prior research on gender-differences in programs created by individuals [44]. In-line with our observation on boys being more adventurous, this smell occurs when code is created that modifies different properties of sprites without properly initializing them. We also note that boys tend to not name their sprites and just retain their default names (e.g., *Sprite1*) (*sprite naming*,  $p = 0.093$ ), which is also known by prior research on individuals' programs [16], [44].

4) *Code Complexity*: Regarding the code complexity of the final programs, we determine a rather similarly distributed complexity among the all-female and all-male pairs ( $p = 0.390$ ), with the boys having slightly more programs with stronger complexity (Figure 8). This is likely due to the increased number of interactions they implemented in the game, which can also be observed in the control blocks (Figure 7). However, it is notable that the most complex project was implemented by a female pair ( $ICC = 62$ , Figure 8), in which not only scores are awarded, but which also introduces different levels, represented by several variables and stage changes. However, even when excluding this outlier there are

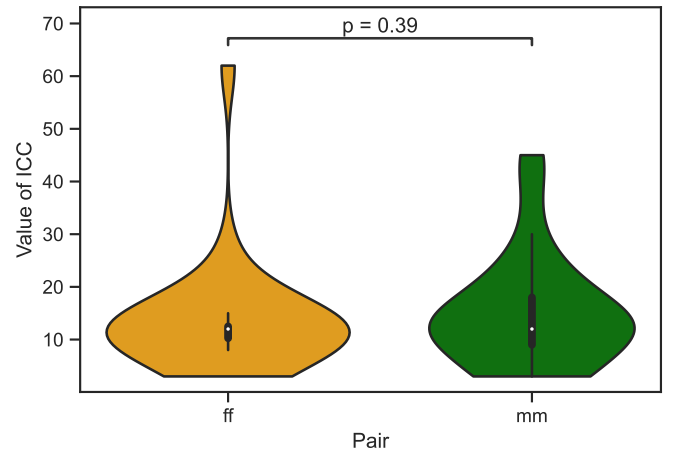


Fig. 8: Distribution of ICC of the final projects.



Fig. 9: Distribution of the names of the self-chosen sprites, where the size of the name indicates its frequency.

no significant differences ( $p = 0.240$ ). Overall, the projects are comparatively complex for an introductory programming project, which we explicitly encouraged through the course design (e.g., game rather than story) in order to improve the girls' adaptation to programming concepts [44], [53], [59].

5) *Creativity*: SCRATCH enables young students to express their creativity while programming, which supports learning and motivational success [57]. We consider the choice of sprites as an indicator of creativity, as this enables students to adapt their programming to their own ideas [53]. Figure 9

summarizes the sprite preferences for the implementation of the pong game as word clouds. In particular, the sprite *ball* (ff: 8.33 %, mm: 21.62 %) followed by the *paddle* (ff: 25.0 %, mm: 29.72 %) were implemented less by the all-female pairs than the all-male pairs, whereas the girls used the *line* more often (ff: 62.5 %, mm: 56.75 %).

Figure 9b shows the boys' preference for the sprite *ball* as well as other ball sports such as *basketball* and *baseball*, which have gender-stereotypical male associations. In contrast, the *donut* and *magic wand* are most popular among females (Figure 9a). In addition, *broom* seems to be a popular character, which in combination with *magic wand* suggests magical worlds. However, besides gender stereotypical sprites like *rainbow* or *unicorn*, we also encounter neutral sprites like *puppy*, *monkey* or *beachball*. Furthermore, *trampoline* and *bread* are common to both pair constellations—these figures are well suited as an alternative for the *paddle* due to their shape (Figure 9). Thus, neither our neutral course design nor the PP protocol inhibited either type of same-sex pairs from incorporating their own creative preferences. Those partly universally, but mostly socially learned gender-stereotypical preferences are in line with prior research [16], [44], [53].

**RQ3 Summary.** All-male pairs interact considerably more with the SCRATCH interface, and the use of block types differ between both pairs. However, the code quality and complexity is comparable. Regardless of the PP protocol, both same-sex pairs implement their own, partly gender-stereotypical, creative preferences.

## VI. CONCLUSIONS AND FUTURE WORK

Pair programming is not only useful in practice but also in programming education. One of the concerns in programming education is how to better engage young female learners. It is therefore important to understand whether gender-specific differences can be observed with young learners performing pair programming. In order to investigate this question, we designed an in-class introductory programming course for young programming learners based on SCRATCH, in which pair programming is integrated, and studied it on 139 students aged between 8 and 14 years.

While the attitude towards programming and the course design is overall positive, the perception of fun and difficulty of programming tasks differ between all-female and all-male pairs. Both constellations prefer the role of the driver, although all-male pairs do not adhere to their roles as well as girls. In addition, we observed that all-male pairs are more adventurous in exploring the possibilities of SCRATCH and experimenting, while pairs of girls stick to the instructions. This suggests socially learned behavior which is transmitted to programming within same-sex pairs. However, unlike prior studies on gender differences for individual young programmers, we observe only minor differences in code quality and complexity of the final programs among the pairs, indicating that PP narrows this gap. When given creative freedom to the pairs, however, even pairs fall back to gender stereotypical preferences.

An individual study like ours can only provide initial insights, but raises several avenues for future research:

- We deliberately used a gender-neutral design, which raises the question how results would differ when using common stereotypical designs.
- Our study consists of a relatively short programming session, which raises the question how results would differ if PP were applied throughout a longer period.
- While our course design provides an easily reproducible PP scenario, deploying PP in the classroom will require research on dedicated teacher training.
- Since it may be the case that gender-dependent differences become more pronounced with age, it would be interesting to replicate our study with higher grades.
- Since online teaching has taken a more prominent role in education since Covid, it would similarly be interesting to investigate gender-specific effects in an online setting.

To support this future research we provide all course materials and evaluations for replication online.

## ACKNOWLEDGEMENTS

This work is supported by the Federal Ministry of Education and Research through project “primary::programming” (01JA2021) as part of the “Qualitätsoffensive Lehrerbildung”, a joint initiative of the Federal Government and the Länder. The authors are responsible for the content of this publication.

## REFERENCES

- [1] J. Denner, E. Green, and S. Campe, “Learning to program in middle school: How pair programming helps and hinders intrepid exploration,” *Journal of the Learning Sciences*, vol. 30, no. 4-5, pp. 611–645, Oct. 2021.
- [2] L. Ma, H. Luo, X. Liao, and J. Li, “Impact of Gender on STEAM Education in Elementary School: From Individuals to Group Compositions,” *Behavioral Sciences*, vol. 12, no. 9, p. 308, 2022.
- [3] T. M. Chaplin and A. Aldao, “Gender differences in emotion expression in children: A meta-analytic review,” *Psychol Bull*, vol. 139, no. 4, pp. 735–765, Jul. 2013.
- [4] O. Iskrenovic-Momcilovic, “Pair programming with scratch,” *Educ Inf Technol*, vol. 24, no. 5, pp. 2943–2952, Sep. 2019.
- [5] L. Greifenstein, I. Graßl, and G. Fraser, “Challenging but full of opportunities: Teachers’ perspectives on programming in primary schools,” in *21st Koli Calling International Conference on Computing Education Research*, 2021, pp. 1–10.
- [6] T. Jenkins and J. Davy, “Diversity and Motivation in Introductory Programming,” *Innovation in Teaching and Learning in Information and Computer Sciences*, vol. 1, no. 1, pp. 1–9, Jan. 2002.
- [7] S. Beyer, “Why are women underrepresented in Computer Science? Gender differences in stereotypes, self-efficacy, values, and interests and predictors of future CS course-taking and grades,” *Computer Science Education*, vol. 24, no. 2-3, pp. 153–192, Jul. 2014.
- [8] S. Cheryan, A. Master, and A. N. Meltzoff, “Cultural stereotypes as gatekeepers: Increasing girls’ interest in computer science and engineering by diversifying stereotypes,” *Front Psychol*, vol. 6, p. 49, Feb. 2015.
- [9] K. M. Ying, L. G. Pezzullo, M. Ahmed, K. Crompton, J. Blanchard, and K. E. Boyer, “In Their Own Words: Gender Differences in Student Perceptions of Pair Programming,” in *Proceedings of the 50th ACM Technical Symposium on Computer Science Education*. Minneapolis MN USA: ACM, Feb. 2019, pp. 1053–1059.
- [10] K. Albusays, P. Bjorn, L. Dabbish, D. Ford, E. Murphy-Hill, A. Serebrenik, and M.-A. Storey, “The Diversity Crisis in Software Development,” *IEEE Software*, vol. 38, no. 2, pp. 19–25, Mar. 2021.
- [11] K. S. Choi, “A comparative analysis of different gender pair combinations in pair programming,” *Behaviour & Information Technology*, 2015.

- [12] Ö. Demir and S. S. Seferoglu, "The effect of determining pair programming groups according to various individual difference variables on group compatibility, flow, and coding performance," *Journal of Educational Computing Research*, vol. 59, no. 1, pp. 41–70, 2021.
- [13] K. Beck, *Extreme Programming Explained: Embrace Change*. USA: Addison-Wesley Longman Publishing Co., Inc., 1999.
- [14] L. Williams, C. McDowell, N. Nagappan, J. Fernald, and L. Werner, "Building pair programming knowledge through a family of experiments," in *2003 International Symposium on Empirical Software Engineering, 2003. ISESE 2003. Proceedings.*, Sep. 2003, pp. 143–152.
- [15] A. Sullivan and M. U. Bers, "Girls, boys, and bots: Gender differences in young children's performance on robotics and programming tasks," *Journal of Information Technology Education. Innovations in Practice*, vol. 15, p. 145, 2016.
- [16] I. Graßl and G. Fraser, "Gender-dependent contribution, code and creativity in a virtual programming course," in *Proceedings of the 17th Workshop in Primary and Secondary Computing Education*, 2022, pp. 1–10.
- [17] J. A. Liebenberg, "Secondary school girls' experiences of pair-programming in information technology," Ph.D. dissertation, North-West University, 2010.
- [18] C. Peterson, S. F. Maier, and M. E. Seligman, *Learned Helplessness: A Theory for the Age of Personal Control*. Oxford University Press, USA, 1993.
- [19] M. Resnick, J. Maloney, A. Monroy-Hernández, N. Rusk, E. Eastmond, K. Brennan, A. Millner, E. Rosenbaum, J. Silver, B. Silverman, and Y. Kafai, "Scratch: Programming for all," *Communications of the ACM*, vol. 52, no. 11, pp. 60–67, Nov. 2009.
- [20] H. Çal and G. Can, "The Influence of Pair Programming on Secondary School Students' Confidence and Achievement in Computer Programming," *Trakya Eğitim Dergisi*, vol. 10, no. 1, pp. 221–237, Jan. 2020.
- [21] J. Denner, L. Werner, S. Campe, and E. Ortiz, "Pair programming: Under what conditions is it advantageous for middle school students?" *Journal of Research on Technology in Education*, vol. 46, no. 3, pp. 277–296, 2014.
- [22] S. Papadakis, "Is pair programming more effective than solo programming for secondary education novice programmers?: A case study," *International Journal of Web-Based Learning and Teaching Technologies (IJWLTT)*, vol. 13, no. 1, pp. 1–16, 2018.
- [23] A. Issaee, R. Motschnig, and O. Comber, "Pair-versus solo-programming of mini-games as a setting for learning to program: An Action Research approach," in *2021 IEEE Frontiers in Education Conference (FIE)*. IEEE, 2021, pp. 1–9.
- [24] S. B. Berenson, K. M. Slaten, L. Williams, and C.-W. Ho, "Voices of women in a software engineering course: Reflections on collaboration," *J. Educ. Resour. Comput.*, vol. 4, no. 1, p. 3, Mar. 2004.
- [25] B. Hanks, "Problems encountered by novice pair programmers," *J. Educ. Resour. Comput.*, vol. 7, no. 4, pp. 1–13, Jan. 2008.
- [26] L. Williams, D. S. McCrickard, L. Layman, and K. Hussein, "Eleven Guidelines for Implementing Pair Programming in the Classroom," in *Agile 2008 Conference*. Toronto, ON, Canada: IEEE, 2008, pp. 445–452.
- [27] E. Harskamp, N. Ding, and C. Suhre, "Group composition and its effect on female and male problem-solving in science education," *Educational Research - EDUC RES*, vol. 50, pp. 307–318, Dec. 2008.
- [28] E. M. Pomerantz, J. L. Saxon, and G. A. Kenney, "Self-Evaluation: The Development of Sex Differences," in *Cognitive Social Psychology*. Psychology Press, 2001.
- [29] M.-T. Wang, J. L. Degol, J. Amemiya, A. Parr, and J. Guo, "Classroom climate and children's academic and psychological wellbeing: A systematic review and meta-analysis," *Developmental Review*, vol. 57, p. 100912, 2020.
- [30] S.-C. Kong, M. Chiu, and M. Lai, "A study of primary school students' interest, collaboration attitude, and programming empowerment in computational thinking education," *Computers & Education*, vol. 127, Sep. 2018.
- [31] B. Zhong, Q. Wang, and J. Chen, "The impact of social factors on pair programming in a primary school," *Computers in Human Behavior*, vol. 64, pp. 423–431, Nov. 2016.
- [32] O. S. Gómez, M. Solari, C. J. P. Calvache, and A. C. Ledezma, "A Controlled Experiment on Productivity of Pair Programming Gender Combinations: Preliminary Results," in *CIbSE*, 2017, pp. 679–692.
- [33] J. Küng, A. Schmid, and D. Brovelli, "Gender and pair programming – Effects of the gender composition of pairs on collaboration in a robotics workshop," *Frontiers in Education*, vol. 7, p. 7:973674, Aug. 2022.
- [34] J. Tsan, K. E. Boyer, and C. F. Lynch, "How early does the CS gender gap emerge? A study of collaborative problem solving in 5th grade computer science," in *Proceedings of the 47th ACM Technical Symposium on Computing Science Education*, 2016, pp. 388–393.
- [35] M. Jiang, Y. Li, J. Zheng, and X. Han, "Gender group differences on behavior patterns in collaborative problem solving through LEGO," *Journal of Computers in Education*, vol. 4, no. 2, pp. 127–145, 2017.
- [36] L. Jarratt, N. A. Bowman, K. C. Culver, and A. M. Segre, "A large-scale experimental study of gender and pair composition in pair programming," in *Proceedings of the 2019 ACM Conference on Innovation and Technology in Computer Science Education*, 2019, pp. 176–181.
- [37] Z. Zhan, P. S. Fong, H. Mei, and T. Liang, "Effects of gender grouping on students' group performance, individual achievements and attitudes in computer-supported collaborative learning," *Computers in Human Behavior*, vol. 48, no. Complete, pp. 587–596, 2015.
- [38] J. Tsan, J. Vandenberg, Z. Zakaria, D. C. Boulden, C. Lynch, E. Wiebe, and K. E. Boyer, "Collaborative dialogue and types of conflict: An analysis of pair programming interactions between upper elementary students," in *Proceedings of the 52nd ACM Technical Symposium on Computer Science Education*, 2021, pp. 1184–1190.
- [39] L. Sun, L. Hu, and D. Zhou, "Programming attitudes predict computational thinking: Analysis of differences in gender and programming experience," *Computers & Education*, vol. 181, p. 104457, May 2022.
- [40] K. Taylor and Y. Baek, "Grouping matters in computational robotic activities," *Computers in Human Behavior*, vol. 93, pp. 99–105, 2019.
- [41] J. R. Wieselmann, E. A. Dare, E. A. Ring-Whalen, and G. H. Roehrig, "'I Just Do What the Boys Tell Me': Exploring Small Group Student Interactions in an Integrated STEM Unit," *Journal of Research in Science Teaching*, vol. 57, no. 1, pp. 112–144, 2020.
- [42] M. Román-González, J.-C. Pérez-González, J. Moreno-León, and G. Robles, "Extending the nomological network of computational thinking with non-cognitive factors," *Computers in Human Behavior*, vol. 80, p. 441, 2018.
- [43] L. Williams, E. Wiebe, K. Yang, M. Ferzli, and C. Miller, "In support of pair programming in the introductory computer science course," *Computer Science Education*, vol. 12, no. 3, pp. 197–212, 2002.
- [44] I. Graßl, K. Geldreich, and G. Fraser, "Data-driven analysis of gender differences and similarities in scratch programs," in *The 16th Workshop in Primary and Secondary Computing Education*, 2021, pp. 1–10.
- [45] J. Buckley and C. Exton, "Bloom's taxonomy: A framework for assessing programmers' knowledge of software systems," in *11th IEEE International Workshop on Program Comprehension*, 2003. IEEE, 2003, pp. 165–174.
- [46] S. Grover, R. Pea, and S. Cooper, "Designing for deeper learning in a blended computer science course for middle school students," *Computer science education*, vol. 25, no. 2, pp. 199–237, 2015.
- [47] E. Rubegni, M. Landoni, and L. Jaccheri, "Design for change with and for children: how to design digital storytelling tool to raise stereotypes awareness," in *Proceedings of the 2020 ACM Designing Interactive Systems Conference*, 2020, pp. 505–518.
- [48] J. C. Adams and A. R. Webster, "What do students learn about programming from game, music video, and storytelling projects?" in *Proceedings of the 43rd ACM technical symposium on Computer Science Education*, 2012, pp. 643–648.
- [49] J. C. Read, "Validating the fun toolkit: an instrument for measuring children's opinions of technology," *Cognition, Technology & Work*, vol. 10, no. 2, pp. 119–128, 2008.
- [50] G. Fraser, U. Heuer, N. Körber, E. Wasmeier *et al.*, "Litterbox: A linter for scratch programs," in *2021 IEEE/ACM 43rd International Conference on Software Engineering: Software Engineering Education and Training (ICSE-SEET)*. IEEE, 2021, pp. 183–188.
- [51] F. Obermüller, L. Bloch, L. Greifenstein, U. Heuer, and G. Fraser, "Code perfumes: Reporting good code to encourage learners," in *The 16th Workshop in Primary and Secondary Computing Education*, 2021, pp. 1–10.
- [52] N. Borgers, D. Sikkels, and J. Hox, "Response effects in surveys on children and adolescents: The effect of number of response options, negative wording, and neutral mid-point," *Quality and Quantity*, vol. 38, no. 1, pp. 17–33, 2004.
- [53] J. Robertson, "Making games in the classroom: Benefits and gender concerns," *Computers & Education*, vol. 59, no. 2, pp. 385–398, 2012.
- [54] T. Benadé and J. Liebenberg, "Pair programming as a learning method beyond the context of programming," in *Proceedings of the 6th Computer Science Education Research Conference*, 2017, pp. 48–55.



- [55] S. Campe, J. Denner, E. Green, and D. Torres, "Pair programming in middle school: Variations in interactions and behaviors," *Computer Science Education*, vol. 30, no. 1, pp. 22–46, Jan. 2020.
- [56] A. Sullivan and M. Bers, "VEX Robotics Competitions: Gender Differences in Student Attitudes and Experiences," *Journal of Information Technology Education: Research*, vol. 18, pp. 097–112, Jan. 2019.
- [57] R. Roque, N. Rusk, and M. Resnick, "Supporting Diverse and Creative Collaboration in the Scratch Online Community," in *Mass Collaboration and Education*, U. Cress, J. Moskaliuk, and H. Jeong, Eds. Cham: Springer International Publishing, 2016, pp. 241–256.
- [58] L. Seiter and B. Foreman, "Modeling the learning progressions of computational thinking of primary grade students," in *Proceedings of the ninth annual international ACM conference on International computing education research*, 2013, pp. 59–66.
- [59] E. Aivaloglou, F. Hermans, J. Moreno-Leon, and G. Robles, "A Dataset of Scratch Programs: Scraped, Shaped and Scored," in *2017 IEEE/ACM 14th International Conference on Mining Software Repositories (MSR)*. Buenos Aires, Argentina: IEEE, May 2017, pp. 511–514.