

Sentence-Level Relation Extraction via Contrastive Learning with Descriptive Relation Prompts

Jiewen Zheng, Ze Chen

Interactive Entertainment Group of Netease Inc., Guangzhou, China

{zhengjiewen02, jackchen}@corp.netease.com

Abstract—Sentence-level relation extraction aims to identify the relation between two entities for a given sentence. The existing works mostly focus on obtaining a better entity representation and adopting a multi-label classifier for relation extraction. A major limitation of these works is that they ignore background relational knowledge and the interrelation between entity types and candidate relations. In this work, we propose a new paradigm, Contrastive Learning with Descriptive Relation Prompts(CTL-DRP), to jointly consider entity information, relational knowledge and entity type restrictions. In particular, we introduce an improved entity marker and descriptive relation prompts when generating contextual embedding, and utilize contrastive learning to rank the restricted candidate relations. The CTL-DRP obtains a competitive F1-score of 76.7% on TACRED. Furthermore, the new presented paradigm achieves F1-scores of 85.8% and 91.6% on TACREV and Re-TACRED respectively, which are both the state-of-the-art performance.

Index Terms—relation extraction, contrastive objective, descriptive relation prompts

I. INTRODUCTION

Relation Extraction(RE) is one of the fundamental information extraction tasks, aiming to obtain relational facts from given texts. Due to the capacity of extracting structured knowledge from unstructured texts, RE benefits many downstream applications, such as knowledge graph construction [1] and question answering [2].

Recently, the majority of methods regard sentence-level RE task as an entity pair classification problem [3], [4]. Some of them focus on incorporating neural model with external information. Specially, [5] introduces entity embedding pre-trained from knowledge graph(KG) and [6] employs GCN [7] to learn explicit relational knowledge from KG. Some others focus on extracting better entity representations from pre-trained language models(PLMs), e.g. [8] and [4] employ different entity markers to make full use of names, spans, and types of both subject and object. More recently, [9] takes mutual restrictions between relations and entity types into consideration, and builds different classifiers for different pairs of entity types.

However, we cannot well incorporate the external knowledge without a pre-built KG for a specific dataset. Meanwhile, most PLMs-based methods [10], [11] treat relations as labels to be classified, and focus only on extracting entity representation for sentence embedding. Thus these methods inevitably ignore the background relational knowledge and neglect the potential semantics of relations.

To make the most of related information of entities and relations and the interrelations between entity types and relations, a new paradigm, Contrastive Learning with Descriptive Relation Prompts(CTL-DRP) is proposed. The paradigm exploits an improved entity marker with descriptive relation prompts to generate a sound entity-relation-aware contextual embedding, and employs contrastive learning to train a unified rank model rather than multiple classifiers [9] when considering the restriction of entity types. The main contributions of this paper are summarized as follows:

- We propose CTL-DRP, a new paradigm specifically designed for relation extraction tasks. The CTL-DRP exploits entity types to generate candidate relations, and is trained via contrastive learning to ensure that the probability of a positive relation is larger than others.
- We introduce an entity-relation-aware contextual embedding mechanism, which consists of an improved entity marker and descriptive relation prompts. The proposed mechanism can help integrate entity information and relation knowledge into the input text representation.
- We evaluate our system on three different versions of RE benchmarks. The CTL-DRP achieves comparable results on TACRED [12] and outperforms previous SOTA methods on both TACREV [13] and Re-TACRED [14].

II. METHODOLOGY

In this section, we first give an overview of the proposed paradigm in II-A, then we introduce the key parts of generating entity-relation aware embedding: improved entity marker and descriptive relation prompts in II-B. And in the following part II-E, we give the details of contrastive learning with consideration of entity type restrictions.

A. Framework

For sentence-level RE, given a sentence x with a subject entity e_s and an object entity e_o , the task is to predict the relation r between e_s and e_o from $\mathcal{R} \cup \{NA\}$, where \mathcal{R} is the pre-defined set of relations and NA denotes for no relation. The entity types of e_s and e_o are defined as t_s and t_o .

The framework of the CTL-DRP, which consists of two modules: *contextual embedding* and *contrastive learning*, is shown in Fig. 1. For a given sentence x with e_s and e_o , we first utilize entity types to generate a restricted candidate relations set $R(t_s, t_o), R(t_s, t_o) \subset \mathcal{R}$. Then for each relation r_i in $R(t_s, t_o) \cup \{NA\}$, a corresponding representation $h^{r_i}(x)$ for

x is generated by *contextual embedding*. At last, the generated $h^{r_i}(x)$ is fed into *contrastive learning*, and the relation in $R(t_s, t_o) \cup \{NA\}$ with the highest score is regarded as the final prediction.

B. Contextual Embedding

This module is initialized with a pre-trained language model. We take the embedding of the first subtoken from the last layer of the Transformer as the contextual embedding. To allowing the entity information and relational knowledge to be captured by the pre-trained language model simultaneously, we adopt an improved entity marker technique and descriptive relation prompts, which are presented in Sec. II-C and Sec. II-D.

C. Improved Entity Marker

Composite entity information, such as names, spans, and NER types of both subject and object entities, provide useful clues to relation types [8]. [8] studies many existing entity representation techniques, and draws a conclusion that the typed entity marker outperforms others by a notable margin. We revisit the typed entity marker and slightly modify it to make a mutual promotion with DRP (Sec. II-D). Differing from the typed entity marker, we explicitly express entity type and subject/object type information within parentheses added after entity names. The modified text is "[u1] SUBJ (*subject subj-type*) [u2].....[u3] OBJ (*object obj-type*)[u4]", where *subj-type* and *obj-type* are NER types of subjects and objects, [u1] to [u4] are new special tokens. An example of typed entity marker and improved entity marker is shown in Table III.

TABLE I
ILLUSTRATION OF TYPED ENTITY MARKER(PUNCT) (TEM) AND IMPROVED ENTITY MARKER (IEM)

input:	Sharpton is president of the National Action Network.
TEM:	# ^ person ^ Sharpton # is president of the @ * organization * National Action Network @.
IEM:	[u3] Sharpton (<i>object person</i>) [u4] is president of the [u1] National Action Network (<i>subject organization</i>) [u2].

D. Descriptive Relation Prompts (DRP)

In order to incorporate contextual embeddings with relational knowledge, we first introduce manually written relation descriptions. Then we adopt narrative prompts, which indicate whether there is a relation between subject and object, to make a connection between entity representation and relation descriptions. The two main components of DRP, relation descriptions and narrative prompts, are described in detail below.

- **Relation Descriptions.** Normally a relation label, such as *org:top-members/employees*, is a abbreviation of the relationship holding between subject and object. We customize a description for each relation, which make pre-trained models capture semantic meaning of relation labels. The format (*subject subj-type*) is exploited here to be consistent with the above improved entity marker. For

example, the relation *org:founded-by* can be described as: *subject organization is founded by object person*. See Appendix A for all relations on TACRED/Re-TACRED and their mapping descriptions.

- **Prompts.** Furthermore, we use prompts as a connecting link to help model better understand the relation description. The prompt for a specific relation is: *There is a relation between subject and object*. The prompt for NA is: *There is no relation between subject and object*.
- **DRP.** Thus, for a specific relation, the corresponding DRP is a prompt with the relation description followed by. For example, for *org:founded-by*, its DRP is: *There is a relation between subject and object: subject organization is founded by object person*. For no relation case, the descriptive relation prompt is the prompt itself. The example for DRP is in Table V.

TABLE II
AN EXAMPLE FOR RELATION DESCRIPTION, PROMPT AND DRP

relation name:	org : top-members/employees
relation description:	object person is/are the top member /employees of subject organization.
prompt:	There is a relation between subject and object.
DRP:	There is a relation between subject and object: object person is/are the top member/employees of subject organization.

E. Contrastive Learning

The existing methods aim to choose the most likely relation from all given relations. However, entity types can restrict candidate relations and help us narrow down the scale of candidates. For example, the relation *per:founded-by* is not likely to hold between *person* and *location*.

- **Candidate relations.** Candidate relations for a certain entity type pair t_s and t_o are denoted as $R(t_s, t_o)$. A function $H(r, t_s, t_o)$, which indicates whether the relation r holds between subject type t_s and object type t_o , is defined below:

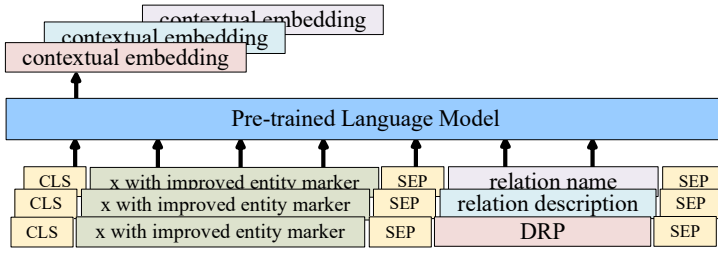
$$H(r, t_s, t_o) = \begin{cases} 1 & r \text{ holds between } t_s \text{ and } t_o \\ 0 & \text{otherwise} \end{cases} \quad (1)$$

Where $r \in \mathcal{R}$ and $R(t_s, t_o)$ can be denoted as $R(t_s, t_o) = \{r | r \in \mathcal{R}, H(r, t_s, t_o) = 1\}$.

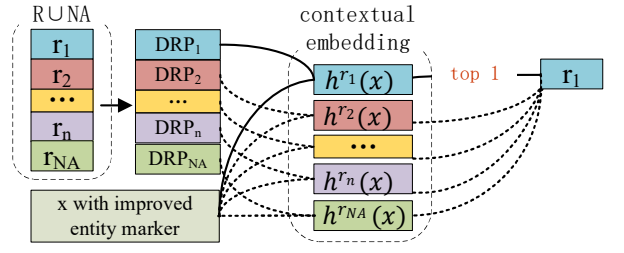
For a sentence x with subject type t_s and object type t_o , the relation set $R(t_s, t_o) \cup NA$ includes all possible relation types for x .

- **CTL.** The size and elements of $R(t_s, t_o)$ differ from each other when considering different pairs of entity types. We utilize contrastive learning to generate final prediction from $R(t_s, t_o) \cup NA$ for a given sentence x , rather than multiple classifiers [9] for each pair of entity types. For each relation r_i in $R(t_s, t_o) \cup NA$, the corresponding contextual embedding of x is denoted as $h^{r_i}(x)$.

$$P(r_i | x) = \frac{\exp(Wh^{r_i}(x) + b)}{\sum_{r_j \in R(t_s, t_o) \cup NA} \exp(Wh^{r_j}(x) + b)} \quad (2)$$



(a) Entity-relation-aware contextual embedding



(b) Contrastive Learning(CTL)

Fig. 1. (a) Pre-trained model computes an entity-relation-aware contextual embedding by feeding sentence x with improved entity marker plus relation name/relation description/DRP. (b) R is the set of candidate relation types for x . Each r_i in R corresponds to a DRP_i . Use contrastive learning to rank r_i based on contextual embeddings. The true label in this example is r_1 .

Where $P(r_i|x)$ is the probability of relation r_i given the input text x , and $W \in \mathbb{R}^d$, $b \in \mathbb{R}$ are model parameters. During training, the probability of the positive relation r^+ is maximized.

III. EXPERIMENTS AND RESULTS

We evaluate the CTL-DRP on three different versions of RE benchmarks: TACRED [12], TACREV [13] and Re-TACRED [14]. By convention, we utilize micro-averaged F1-score to denote the performance of our paradigm.

A. Dataset

The statistics of TACRED, TACREV and Re-TACRED are listed in Table III. For each dataset, each sample $S := (x, e_s, t_s, e_o, t_o, r)$ includes a sentence x , a subject e_s with type t_s , an object e_o with type t_o , and a relation r holding between e_s and e_o .

TABLE III
STATISTICS OF DATASETS

Dataset	#train	#dev	#test	# relations
TACRED	68124	22631	15509	42
TACREV	68124	22631	15509	42
Re-TACRED	58465	19584	13418	40

B. Experimental Setup

Our experiment is implemented based on HuggingFace's Transformers [15]. The pre-trained models we adopt are *sup-smi-roberta-large* and *unsup-smi-roberta-large* [16]. And we set batch size to 512 and learning rate to 1e-5, same as the batch size and learning rate used in pre-trained models' training. All experiments are trained in 10 epochs. We average the results of experiments on several random seeds.

C. Experimental Results

The extensive compared models for TACRED are: MTB [10], KnowBert [5], SpanBERT-ALT [17], KEPLER [18], K-Adapter [19], LUKE [20], Typed maker [8], RECENT [9] and DEEPSTRUCT [22]. The experimental results are shown in Table IV. CTL-DRP outperforms most of compared models, and achieves a comparable F1 score of 76.7%

with DEEPSTRUCT [22], which is the newest SOTA result. However, DEEPSTRUCT is a 10B parameter language model whose model size is much larger than ours, and external datasets are utilized in DEEPSTRUCT. RECENT [9] uses 14 classifiers while our CTL-DRP uses only one. With these models, although RECENT achieves a high precision, it has very limited recall. Compared to those works adopted just one single model, CTL-DRP achieves a considerable improvement, and the improvement on F1 exceeds 2 points. Besides, CTL-DRP_{spanbert} outperforms its base model SpanBERT by almost 5 points on F1, indicating that the proposed paradigm CTL-DRP is effective on this RE task.

The compared models for TACREV are: BERT_{large} + typed entity marker, RoBERTa_{large} + typed entity marker (punct), whose experimental results are reported in [8]. We present our experimental results in Table V. CTL-DRP_{sup} outperforms all the compared models, and achieves a new SOTA F1 score of 85.8%.

The compared models for Re-TACRED are: SpanBERT-large [11], Typed maker [8] and Curriculum learning [21]. The results are shown in Table VI. CTL-DRP also achieves a new state-of-the-art F1-score of 91.6% on Re-TACRED.

TABLE IV
F1-SCORES OF COMPARED MODELS ON TACRED TEST SET

Model	P	R	F1
MTB [10]	-	-	71.5
KnowBert [5]	71.6	71.6	71.6
SpanBERT [11]	70.8	70.9	70.8
SpanBERT-ALT [17]	69.0	73.0	70.9
K-Adapter [19]	70.14	74.04	72.04
LUKE [20]	70.4	75.1	72.7
KEPLER [18]	71.5	72.5	72.0
Typed maker [8]	-	-	74.6
RECENT [9]	90.9	64.2	75.2
DEEPSTRUCT [22]	-	-	76.8
CTL-DRP _{spanbert}	76.8	74.6	75.7
CTL-DRP _{unsup}	73.8	74.6	74.2
CTL-DRP _{sup}	75.0	78.4	76.7

D. Ablation Study

In this section, we first conduct ablation studies to investigate the contribution of different components to our RE model,

TABLE V
F1-SCORES OF COMPARED MODELS ON TACREV TEST SET

Model	P	R	F1
BERT-base + typed entity marker [8]	-	-	79.3
BERT-large + typed entity marker [8]	-	-	81.3
RoBERTa-large + typed entity maker [8]	-	-	83.2
CTL-DRP _{unsup}	79.0	87.4	83.0
CTL-DRP _{sup}	85.9	85.7	85.8

TABLE VI
F1-SCORES OF COMPARED MODELS ON RE-TACRED TEST SET

Model	P	R	F1
SpanBERT-large [11]	70.8	70.9	70.8
Typed maker [8]	-	-	91.1
Curriculum Learning [21]	91.3	91.5	91.4
CTL-DRP _{unsup}	91.2	91.2	91.2
CTL-DRP _{sup}	91.3	91.9	91.6

where we adopt *sup-smi-roberta-large* in the experiments. Then we experiment without CTL-DRP used to investigate the contribution of this new presented paradigm.

- **Entity representation techniques.** We use typed entity marker(punct) [8](TEM) to replace improved entity marker(IEM). Compared with TEM, IEM uses new special tokens instead of "@" and "#" to enclose subjects and objects, and adds explicit subject/object type information after entity names. As shown in the second line of Table VII, the result of TEM drops 1.1/0.2 points on F1, justifying the effectiveness of new special tokens and subject/object type information.

TABLE VII
ABLATION RESULTS ON TACRED, TACREV AND RE-TACRED.

entity repr.	relation name	relation desc.	prompts	TACRED F1	TACREV F1	Re-TACRED F1
IEM	×	✓	✓	76.7	85.8	91.6
TEM	×	✓	✓	75.1(-1.1)	83.1(-2.7)	91.4(-0.2)
IEM	×	✓	×	75.5(-0.7)	83.6(-2.2)	89.7(-1.9)
IEM	✓	×	×	74.1(-2.1)	81.1(-4.7)	89.0(-2.6)

- **DRP.** DRP consists of two parts: prompts and relation descriptions. We first use relation description to replace DRP. As shown in the third line of Table VII, the results of relation description drop 0.7/1.9 points on F1, indicating the necessity of using prompts as connecting links. We then use relation name instead of relation description. As shown in the last line of Table VII, the results of relation name drop 1.4/0.7 points on F1 compared to that of relation description, and drop 2.1/2.6 to CTL-DRP, indicating the importance of relation knowledge.

For further study, we remove the whole CTL-DRP paradigm and directly employ the pre-trained model *sup-smi-roberta-large* to do relation classification (indicated as RC_{sup} for short). The experimental results are presented in Table VIII. We can find that using the CTL-DRP can improve the performance on all the three RE datasets by a large margin.

TABLE VIII
F1-SCORES OF COMPARED MODELS ON DIFFERENT TEST SETS

Model	TACRED F1	TACREV F1	Re-TACRED F1
CTL-DRP _{sup}	76.7	85.8	91.6
RC_{sup}	68.2	76.23	82.3

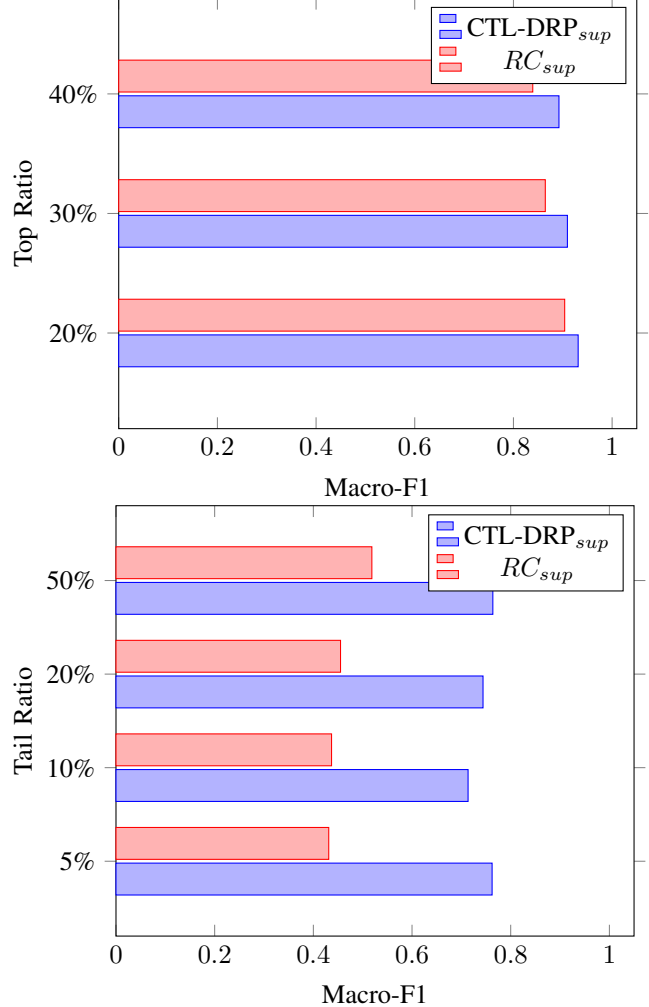


Fig. 2. Macro-F1 score on RE-TACRED of different types of relations. The above figure indicates the top relations in train dataset and the below indicates the tail relations in train dataset.

E. Analysis on Relation Types

To make clear how the CTL-DRP improves the performance on RE task, we investigate the performance of different types of relations on RE-TACRED. The macro-F1 score of different parts of relations are shown in Figure 2. We can find that relation classification model (RC_{sup}) can perform well on those relations with a high proportion in training sets, but performs poorly on the tail relations. However, CTL-DRP converts this RE classification task into a ranking task, it can improve the performance of relations with less data in the training sets.

IV. RELATED WORK

Sentence-level relation extraction. One of the main ideas on sentence-level relation extraction is: combining PLMs with external knowledge. Some methods directly inject external knowledge to models in pre-training phase, like [19], [20]. The other focus on continually pretraining PLMs via designed relation extraction related objectives, such as BERT-MTB [10]. Due to the cost of pretraining a language model, the idea of using information of relation extraction dataset rises. RECENT uses entity information to reduce the noisy candidate relation types and proves the effectiveness of using this kind information [9]. We follow this direction and take a further step. We combine both the entity information and the label information into sentence-level embeddings, which enables the embedding to be entity-label aware.

Prompts. Text classification tasks can be mapped into text entailment tasks [23]. Specifically, a sentence s is treated as the premise. Using a prompt, such as "This news is about r", to combine with each class and generate a set of hypotheses(e.g. "This news is about sports.", "This news is about arts.")). Present the entailment model with the premise s and the hypothesis set. The class whose hypothesis gets the highest score from the model is chosen as the predicted label for s . We follow this method and use a hand-designed(hard prompt) prompt in our frame. In addition to hard prompt, prompt tuning is proved to be a simple and effective way for learning soft prompts, which can be tuned to incorporate signals from any number of labelled examples [24].

Contrastive learning objective. Contrastive learning aims to pull "similar" data together while push "dissimilar" data apart [25]. For a sample x_i , x_i^+ means its positive counterpart and x_i^- means its negative counterpart. The model learns to make the representation of x_i closer to its positive counterpart and away from the negative ones [26]. We follow the idea of contrastive learning object in [27], [28], [26] and take a cross-entropy objective with in-batch negatives [29], [30]. For x_i , the batch is the hypothesis set defined in last paragraph. x_i^+ is the hypothesis with the true class label, and x_i^- are the hypotheses with the noise class label. Let h_i denotes the representation of x_i , the training objective for x_i is:

$$l_i = -\log \frac{\exp(\text{sim}(h_i, h_i^+))}{\sum_{j=1}^N \exp(\text{sim}(h_i, h_j))} \quad (3)$$

Where N is the length of the hypotheses set of x_i , h_i^+ is the representation of positive hypothesis, and h_j is the representation for both positive and negative hypotheses.

V. CONCLUSION

In this paper, we propose a novel paradigm CTL-DRP, the two key ideas are entity-relation-aware contextual embedding and contrastive learning. With improved entity marker, CTL-DRP integrates composite entity information. With relation descriptions, CTL-DRP captures semantic information of relation labels. With prompts, CTL-DRP adds connections between entities and descriptions. These features make original sentence

embeddings become entity-relation-aware. Furthermore, CTL-DRP generates candidate relations, and ranks the relations based on contrastive learning in a unified model. CTL-DRP achieves new state-of-the-art F1-scores on both TACREV and Re-TACRED, and obtains a competitive F1-score of 76.7% on TACRED which is 0.1% less than the SOTA result. For the future work, we will investigate the performance of soft prompts and reduce prompts manually construction.

REFERENCES

- [1] H. Yu, H. Li, D. Mao, and Q. Cai, "A domain knowledge graph construction method based on wikipedia," *Journal of Information Science*, vol. 47, no. 6, pp. 783–793, 2021.
- [2] L. Dong, F. Wei, M. Zhou, and K. Xu, "Question answering over freebase with multi-column convolutional neural networks," in *Proceedings of the 53rd Annual Meeting of the Association for Computational Linguistics and the 7th International Joint Conference on Natural Language Processing (Volume 1: Long Papers)*, 2015, pp. 260–269.
- [3] Z. Zhong and D. Chen, "A frustratingly easy approach for entity and relation extraction," in *Proceedings of the 2021 Conference of the North American Chapter of the Association for Computational Linguistics: Human Language Technologies*. Online: Association for Computational Linguistics, Jun. 2021, pp. 50–61. [Online]. Available: <https://aclanthology.org/2021.naacl-main.5>
- [4] D. Ye, Y. Lin, and M. Sun, "Pack together: Entity and relation extraction with levitational marker," *arXiv preprint arXiv:2109.06067*, 2021.
- [5] M. E. Peters, M. Neumann, R. L. Logan IV, R. Schwartz, V. Joshi, S. Singh, and N. A. Smith, "Knowledge enhanced contextual word representations," *arXiv preprint arXiv:1909.04164*, 2019.
- [6] N. Zhang, S. Deng, Z. Sun, G. Wang, X. Chen, W. Zhang, and H. Chen, "Long-tail relation extraction via knowledge graph embeddings and graph convolution networks," *arXiv preprint arXiv:1903.01306*, 2019.
- [7] T. N. Kipf and M. Welling, "Semi-supervised classification with graph convolutional networks," *arXiv preprint arXiv:1609.02907*, 2016.
- [8] W. Zhou and M. Chen, "An improved baseline for sentence-level relation extraction," *arXiv preprint arXiv:2102.01373*, 2021.
- [9] S. Lyu and H. Chen, "Relation classification with entity type restriction," *arXiv preprint arXiv:2105.08393*, 2021.
- [10] L. B. Soares, N. FitzGerald, J. Ling, and T. Kwiatkowski, "Matching the blanks: Distributional similarity for relation learning," *arXiv preprint arXiv:1906.03158*, 2019.
- [11] M. Joshi, D. Chen, Y. Liu, D. S. Weld, L. Zettlemoyer, and O. Levy, "Spanbert: Improving pre-training by representing and predicting spans," *Transactions of the Association for Computational Linguistics*, vol. 8, pp. 64–77, 2020.
- [12] Y. Zhang, V. Zhong, D. Chen, G. Angeli, and C. D. Manning, "Position-aware attention and supervised data improve slot filling," in *Conference on Empirical Methods in Natural Language Processing*, 2017.
- [13] C. Alt, A. Gabryszak, and L. Hennig, "TACRED revisited: A thorough evaluation of the TACRED relation extraction task," in *Proceedings of the 58th Annual Meeting of the Association for Computational Linguistics*. Online: Association for Computational Linguistics, Jul. 2020, pp. 1558–1569. [Online]. Available: <https://aclanthology.org/2020.acl-main.142>
- [14] G. Stoica, E. A. Platanios, and B. Póczos, "Re-tacred: Addressing shortcomings of the tacred dataset," in *Proceedings of the Thirty-fifth AAAI Conference on Artificial Intelligence*, 2021.
- [15] T. Wolf, L. Debut, V. Sanh, J. Chaumond, C. Delangue, A. Moi, P. Cistac, T. Rault, R. Louf, M. Funtowicz *et al.*, "Transformers: State-of-the-art natural language processing," in *Proceedings of the 2020 conference on empirical methods in natural language processing: system demonstrations*, 2020, pp. 38–45.
- [16] T. Gao, X. Yao, and D. Chen, "Simcse: Simple contrastive learning of sentence embeddings," *arXiv preprint arXiv:2104.08821*, 2021.
- [17] S. Lyu, J. Cheng, X. Wu, L. Cui, H. Chen, and C. Miao, "Auxiliary learning for relation extraction," *IEEE Transactions on Emerging Topics in Computational Intelligence*, 2020.
- [18] X. Wang, T. Gao, Z. Zhu, Z. Zhang, Z. Liu, J. Li, and J. Tang, "Kepler: A unified model for knowledge embedding and pre-trained language representation," *Transactions of the Association for Computational Linguistics*, vol. 9, pp. 176–194, 2021.

- [19] R. Wang, D. Tang, N. Duan, Z. Wei, X. Huang, G. Cao, D. Jiang, M. Zhou *et al.*, “K-adapter: Infusing knowledge into pre-trained models with adapters,” *arXiv preprint arXiv:2002.01808*, 2020.
- [20] I. Yamada, A. Asai, H. Shindo, H. Takeda, and Y. Matsumoto, “Luke: deep contextualized entity representations with entity-aware self-attention,” *arXiv preprint arXiv:2010.01057*, 2020.
- [21] S. Park and H. Kim, “Improving sentence-level relation extraction through curriculum learning,” *arXiv preprint arXiv:2107.09332*, 2021.
- [22] C. Wang, X. Liu, Z. Chen, H. Hong, J. Tang, and D. Song, “DeepStruct: Pretraining of language models for structure prediction,” in *Findings of the Association for Computational Linguistics: ACL 2022*. Dublin, Ireland: Association for Computational Linguistics, May 2022, pp. 803–823. [Online]. Available: <https://aclanthology.org/2022.findings-acl.67>
- [23] W. Yin, J. Hay, and D. Roth, “Benchmarking zero-shot text classification: Datasets, evaluation and entailment approach,” *arXiv preprint arXiv:1909.00161*, 2019.
- [24] B. Lester, R. Al-Rfou, and N. Constant, “The power of scale for parameter-efficient prompt tuning,” *arXiv preprint arXiv:2104.08691*, 2021.
- [25] R. Hadsell, S. Chopra, and Y. LeCun, “Dimensionality reduction by learning an invariant mapping,” in *2006 IEEE Computer Society Conference on Computer Vision and Pattern Recognition (CVPR’06)*, vol. 2. IEEE, 2006, pp. 1735–1742.
- [26] Y. Su, F. Liu, Z. Meng, T. Lan, L. Shu, E. Shareghi, and N. Collier, “Tacl: Improving bert pre-training with token-aware contrastive learning,” *arXiv preprint arXiv:2111.04198*, 2021.
- [27] T. Chen, S. Kornblith, M. Norouzi, and G. Hinton, “A simple framework for contrastive learning of visual representations,” in *International conference on machine learning*. PMLR, 2020, pp. 1597–1607.
- [28] V. Karpukhin, B. Oğuz, S. Min, P. Lewis, L. Wu, S. Edunov, D. Chen, and W.-t. Yih, “Dense passage retrieval for open-domain question answering,” *arXiv preprint arXiv:2004.04906*, 2020.
- [29] T. Chen, Y. Sun, Y. Shi, and L. Hong, “On sampling strategies for neural network-based collaborative filtering,” in *Proceedings of the 23rd ACM SIGKDD International Conference on Knowledge Discovery and Data Mining*, 2017, pp. 767–776.
- [30] M. Henderson, R. Al-Rfou, B. Strope, Y.-H. Sung, L. Lukács, R. Guo, S. Kumar, B. Miklos, and R. Kurzweil, “Efficient natural language response suggestion for smart reply,” *arXiv preprint arXiv:1705.00652*, 2017.

APPENDIX

Table IX presents our manually construction of relation descriptions.

TABLE IX
REALTION DESCRIPTIONS

Relation descriptions	
org:founded-by	subject organization is founded by object person
org:top-members	object person is/are the top members/employees of subject organization
per:employee-of	subject person is/are employed by object organization
per:schools-attended	object school was where subject person attended
org:alternate-names	object name is an alias of subject organization
org:member-of	subject organization is a member of object organization/country/state/province
org:members	subject organization has object organization/country/state/province as one of its members
org:parents	subject organization belongs to object organization/country/state/province
org:subsidiaries	object organization/country/state/province belongs to subject organization
org:shareholders	object organization/person is a shareholder of subject organization
per:cities-of-residence	subject person lives in object city
per:city-of-death	subject person died in object city
per:city-of-birth	subject person was born in object city
per:children	object person is a child of subject person
per:siblings	subject person and object person are siblings
per:spouse	subject person and object person are married
per:other-family	subject people come from different families
per:alternate-names	object name is an alias of subject person
per:parents	object person is parent of subject person
per:title	object designation is the job title of subject person
per:religion	object religious belief is the religion of subject person
per:age	object num is the age of subject person
org:website	object url link is the website of subject organization
per:stateorprovinces-of-residence	subject person lives in object state/province
per:stateorprovince-of-birth	subject person was born in object state/province
per:stateorprovince-of-death	subject person died in object state/province
per:countries-of-residence	subject person lives in object country
per:origin	subject person come from object country
per:country-of-birth	subject person was born in object country
per:country-of-death	subject person died in object country
org:city-of-headquarters	the head-quarter of subject organization locates in object city
org:country-of-headquarters	the head-quarter of subject organization locates in object country
org:stateorprovince-of-headquarters	the head-quarter of subject organization locates in object state/province
org:number-of-employees/members	object number is how many employees/members of subject organization
org:political/religious-affiliation	object political/religious-affiliation is political/religious orientation of subject organization
org:dissolved	object date was when subject organization was dissolved
org:founded	object date was when subject organization was founded
per:date-of-death	object date was when subject person died
per:date-of-birth	object date was when subject person was born
per:cause-of-death	object reason is what lead to subject person 's death
per:charges	object reason is why subject person was sentenced
org:city-of-branch	the branch of subject organization locates in object city
org:stateorprovince-of-branch	the branch of subject organization locates in object state/province
org:country-of-branch	the branch of subject organization locates in object country
per:identity	the subject person and the object person are the same person
no-relation	there is no relation between subject and object