About Voice: A Longitudinal Study of Speaker Recognition Dataset Dynamics

CASANDRA RUSTI^{*}, University of Southern California, United States ANNA LESCHANOWSKY^{*}, Fraunhofer IIS, Germany CAROLYN QUINLAN^{*}, University of Toronto, Canada MICHAELA PNACEK(OVA)^{*}, York University, Canada LAURIANE GORCE^{*}, Open North, Canada WIEBKE (TOUSSAINT) HUTIRI^{*}, Delft University of Technology, The Netherlands

Like face recognition, speaker recognition is widely used for voice-based biometric identification in a broad range of industries, including banking, education, recruitment, immigration, law enforcement, healthcare, and well-being. However, while dataset evaluations and audits have improved data practices in computer vision and face recognition, the data practices in speaker recognition have gone largely unquestioned. Our research aims to address this gap by exploring how dataset usage has evolved over time and what implications this has on bias and fairness in speaker recognition systems. Previous studies have demonstrated the presence of historical, representation, and measurement biases in popular speaker recognition benchmarks. In this paper, we present a longitudinal study of speaker recognition datasets used for training and evaluation from 2012 to 2021. We survey close to 700 papers to investigate community adoption of datasets and changes in usage over a crucial time period where speaker recognition approaches transitioned to the widespread adoption of deep neural networks. Our study identifies the most commonly used datasets in the field, examines their usage patterns, and assesses their attributes that affect bias, fairness, and other ethical concerns. Our findings suggest areas for further research on the ethics and fairness of speaker recognition technology.

 $\label{eq:CCS Concepts: Computing methodologies} CCS Concepts: \bullet General and reference \rightarrow Evaluation; \bullet Security and privacy \rightarrow Biometrics; \bullet Computing methodologies \rightarrow Speech recognition; Machine learning.$

Additional Key Words and Phrases: dataset audit, dataset evaluation, speaker recognition, longitudinal study, voice biometrics

1 INTRODUCTION

Automatic voice processing is pervasively used in consumer technology and widely deployed in the public sector. In recent years many concerns have been raised around the role that voice technologies play in enabling surveillance ecosystems [41, 48], perpetuating social stereotyping [6], and offering new attack surfaces for deep fakes and cybercrime [10]. At the same time, voice processing is increasingly adopting deep learning approaches to improve technology performance for tasks like automatic speech recognition (ASR) [57] and speaker recognition [3]. In 2022, the first "general purpose"¹ English ASR model trained on a massive dataset was released by OpenAI [80], paving the way for large speech models. Despite rapid progress and widespread technology adoption, bias, fairness, accountability, and transparency concerns in voice processing systems remain largely unexplored in the speech community. Consequently, voice technologies also remain on the periphery of machine learning (ML) fairness research, but can gain from the insights, practices, and tools that this community has to offer.

This paper focuses on speaker recognition, a voice processing task that is equivalent to face recognition and has the aim of identifying a person from their voice. Speaker recognition is widely used in the private and public sectors, with

^{*}This study was done while the authors collaborated on the Fair EVA project (https://faireva.org) ¹claim made by the model creators

Authors' addresses: Casandra Rusti, University of Southern California, United States; Anna Leschanowsky, Fraunhofer IIS, Germany; Carolyn Quinlan, University of Toronto, Canada; Michaela Pnacek(ova), York University, Canada; Lauriane Gorce, Open North, Canada; Wiebke (Toussaint) Hutiri, Delft University of Technology, The Netherlands.

banks using it to verify their customers' identities [4, 95], and large companies using it to verify their employees [96]. Several companies in the United States have even considered using (or are using) speaker recognition and other surveillance techniques to "monitor worker emotions to boost performance and compliance" [43].

Motivated by prior research on bias in automatic speaker recognition [40], as well as research on dataset evaluations [39, 74, 81] and development [47, 85] from ML fairness, this paper examines the usage patterns of training and evaluation datasets used in speaker recognition research over a decade from 2012 to 2021. Interrogating training and evaluation datasets is an important starting point for investigating bias in machine learning [76]. Bias in training datasets reflects in the learned models, while bias in evaluation datasets skews evaluation outcomes, channels future development efforts and makes it impossible to assess if models are biased [93]. Limited dataset studies have been published in speaker recognition [12, 92]. They focused primarily on describing available corpora and did not interrogate data practices. Moreover, the last such study was published in 2016, after which deep neural networks became the dominant technique in the domain.

We started this study with the assumption that the adoption and deprecation of datasets in a research community is dynamic and changes over time. Furthermore, we presumed that these dataset dynamics reflect not only the technical evolution of the field, but also changing cultural practices. The extent and sources of bias captured in datasets and evaluation practices will evolve as dataset attributes and cultural attitudes change. Prior to starting this research, we hypothesized that the introduction and widespread adoption of deep learning methods in speaker recognition induced a shift in dataset usage and evaluation practices. The objective of this study was then to evaluate if this hypothesis is true, and to extrapolate how data and evaluation practices may impact bias and other ethical concerns in speaker recognition technology. Our study was guided by the following questions:

- (1) Which datasets are used for training and evaluation in speaker recognition research?
- (2) How has dataset usage changed over the period from 2012 to 2021?
- (3) What are the attributes of the most used datasets?
- (4) What are the implications of the above questions for bias, fairness, and ethical challenges in speaker recognition?

Beyond providing answers to these questions, our paper contributes to the ML fairness literature by presenting the first dataset evaluation in the speaker recognition domain. We propose longitudinal studies of dataset usage dynamics as a method for surfacing cultural practices that amplify the potential of bias in ML technologies. Studies like ours compliment and extend current approaches to evaluating and auditing ML datasets.

The paper starts with a review of related literature in Section 2. We then contextualise speaker recognition technology within the broader field of speech technologies and its historical development, and highlight the impact of evaluationdriven research in Section 3. Our research approach is described in Section 4, and our results are presented and analysed in Section 5. We consolidate our findings and reflect on the study in Section 6 before concluding with final remarks in Section 7.

2 DATA AND DATASETS: THE WATERMARK OF AI CHALLENGES

"Data issues" are recognized as having a disproportionate impact on ML models [85]. Historical bias, representation bias, measurement bias, and evaluation bias are examples of sources of bias propagated through training and evaluation datasets [93]. Dataset evaluations are thus an important area of research in the ML fairness community to interrogate bias in ML systems. As Paullada et al. [76] aptly state, "datasets form the basis for training, evaluating, and benchmarking machine learning models and have played a foundational role in the advancement of the field". They survey literature

that takes a critical view on ML data practices and summarize key shortcomings in ML relating to dataset design and development, usage, and culture. They particularly criticize the overemphasis on benchmarks as an aspect of dataset culture that diminishes the quality and breadth of evaluations in favour of narrow task definitions. Amongst key issues, they identify a culture that values rapid and massive progress, exemplified by larger models, larger training datasets, and higher performance scores. These come at the cost of representation bias in datasets, inadequate dataset documentation, and inattentive data annotations. As a result, poor data quality and harmful content are missed, and the societal value and scientific merit of research erode.

Liao et al. [47] examine the influence of datasets on ML evaluations and evaluation failures in greater detail. Their meta-review categorizes evaluation failures across 107 survey papers in various ML subfields into issues of internal and external validity. Evaluation failures that lack internal validity result from implementation variations, errors in test set construction, overfitting from test set reuse, and comparison to inadequate baselines. External validity is compromised when algorithms or the learning problem are transferred inappropriately, when metrics are misaligned with the evaluation objective, when comparisons to human performance are ill-conceived, dataset curation is misaligned to the prediction task, and finally, when evaluations quantify performance on limited evaluation sets and metrics. Several of the shortcomings identified by Liao et al. [47] were pointed out in recent work that investigated bias in a prominent speaker recognition benchmark [40]. The meta-reviews on data practices and benchmarks thus motivated us to continue investigating speaker recognition development through the lens of data practices.

This study contributes to the growing field of dataset evaluations and builds on recent evaluations conducted in face recognition [81], facial affect recognition [74], and visual question answering [39]. We draw particular inspiration from Raji and Fried [81], as the development of speaker recognition technology resembles that of face recognition in many aspects. They surveyed over 100 face datasets to consider the selection of evaluation tasks, benchmark data, evaluation criteria and metrics. Their approach revealed insights into the historic evolution of face recognition, driven by evaluation challenges of the US National Institute of Standards and Technology (NIST), with funding from the US Department of Defense and associated research programs. Rather than studying the detailed make-up of dataset, we examine dataset usage in the speaker recognition research community over a period of time. Exploring dataset usage dynamics offers us a new perspective to understand community adoption of datasets and potential cultural shifts in data practices that are likely to impact the development of speaker recognition technology.

3 CONTEXTUALISING AUTOMATIC SPEAKER RECOGNITION

This section contextualizes speaker recognition technology within the broader field of automatic speech processing and within its historical development. We also show the influence of evaluation-driven research on speaker recognition technology. A note on terminology: we use the terms *speech* and *voice* interchangeably but adopt wording from the scientific literature whenever possible. While the speech research community clearly distinguishes *voice* and *speech*, people outside the field and in the public domain are less strict about the distinction.

3.1 Automatic Processing of the Human Voice

Speech technology can be broadly understood as those digital technologies that use automatic speech processing to recognize, characterize, encode or emulate the human voice. Automatic speech processing consists of a variety of domains and tasks, the most important of which are briefly introduced and shown in Figure 1. Speech recognition [87] is perhaps the best known speech processing technology, as automatic speech recognition (ASR, also known as speech-to-text or STT) is integrated into many consumer products like voice assistants and video captioning on conference calls,

to transform spoken audio to text. Its generative counterpart, speech synthesis [94] (also known as speech generation or text-to-speech (TTS)) simulates the human voice. Speech coding [91] (or speech compression) is concerned with the digital representation of voice signals for efficient transmission and storage. Where speech recognition is concerned with *what was said*, independent of who said it, speaker recognition [3, 37] does the opposite: its aim is to determine *who spoke*, independent of the words that were said. Finally, while speaker recognition aims to identify a person, speaker characterisation [86] (also called paralinguistics), is concerned with identifying attributes of a person, such as their emotional state, gender, age, accent and health.

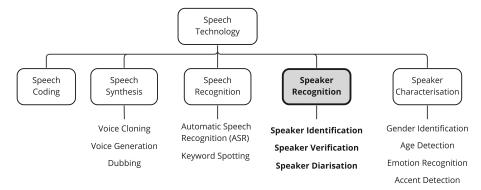


Fig. 1. Contextualising speaker recognition technology within human speech processing.

Speaker recognition, which is the application domain studied in this paper, encompasses three main tasks: speaker identification, speaker verification, and speaker diarization [3]. In speaker *identification*, a speaker's identity is determined from a set of known identities. In speaker *verification*, the identity of a speaker is validated against a claimed identity. Speaker *diarization* separates spoken conversations to detect and track who spoke when [103]. Speaker identification and verification are closely related, and systems built for one task can be modified for the other. Models for all three tasks are trained and evaluated on the same datasets. Anti-spoofing and voice privacy are two additional subfields of speaker verification that address the rising security and privacy threats that accompany the wide-scale deployment of speaker recognition technology [5].

Research on bias and fairness is scarce across all domains of speech processing. While this paper focuses on speaker recognition, datasets in speech processing are frequently reused across multiple domains and tasks [46]. The insights we share in this study can thus guide research on bias and fairness in other speech processing domains in the future.

3.2 Historic Context of Speaker Recognition Development

The development of speaker recognition technology has a rich history dating back to the 1960s and 1970s [3, 25, 77]. The first fully automated speaker recognition system was built by Texas Instruments in the early 1970s and relied on four-word recombinations of 16 trained words for speaker verification [23, 25]. In the 1980s, statistical models, including Hidden Markov Models (HMMs), replaced rule-based speech recognition systems and became the new standard in speaker verification [56]. By the early 1990s, automatic speaker verification was already widely used in security-sensitive industries such as the military and nuclear power plants, as well as for tele-monitoring individuals on probation. At this point, research in automatic speaker recognition was underway, but commercial reliability was still lacking [38].

In the mid 1990s to early 2000s, Gaussian Mixture Models (GMMs) in combination with HMMs contributed to advancements in speaker recognition technology. In 1995, Reynolds reported a 99.5% accuracy on the TIMIT database,

5

60.7% on NTIMIT, and 82.8% on the Switchboard database. Reynolds also noted differences in model performance for male and female speakers, with lower performance for female speakers (99%, 56.5%) compared to male speakers (99.8%, 62.5%) when the system was trained on a database consisting of 438 males and 192 females speakers [82]. This bias was not attributed to the gender imbalance in the training database.

By the mid 2010s deep neural networks (DNNs) replaced HMMs and GMMs as the dominant model used for speaker recognition systems due to their overall better performance, and other benefits such as their ability to learn from unlabeled training data [40]. Unlike HMMs and GMMs, the performance of DNNs improves with an increasing training set size, provided that the target speaker is well represented in the training set [14, 42, 82]. In speaker recognition, individual speaker voice can be challenging to identify due to variations caused by the channel and speaker. To address this issue, Dehak et al. (2010) introduced a technique of reducing these variabilities through factor analysis, resulting in low-dimensional i-vectors rather than the prior approach of using high-dimensional supervectors [3, 20]. This transformation helped reduce speaker and channel variations, ultimately enhancing the performance of the speaker recognition system. DNNs in speaker recognition advanced with the introduction of the d-vector embedding technique in 2014. This technique was one of the first to employ a DNN for speaker representation by using the speaker identity of a training utterance as labels for each frame of the utterance [3, 97]. The next stage in the evolution of speaker recognition models was the advent of the x-vector in 2017 [3, 89, 90]. This approach shifted the focus from frame-level speaker labels to utterance-level speaker labels, leveraging an aggregation process for improved accuracy.

3.3 Evaluation-driven Development of Speaker Recognition Technology

The advancement of speaker recognition technology has been greatly influenced by evaluation-driven research. A summary of the speaker recognition challenges and the corresponding development datasets is presented in Table 1. Only tasks related to speaker recognition have been considered. The table also indicates whether additional data was permitted during the challenge. For over two decades, the National Institute of Standards and Technology (NIST) has been conducting Speaker Recognition Evaluations (SREs) to evaluate and improve current speaker recognition technology [36]. To support these evaluations, NIST collected and split speech corpora into development and evaluation sets, an overview of which is presented in Table 4. NIST aimed to collect data from speakers with different demographics, in multiple languages, and with varying vocal effort levels.

The utilization of datasets in evaluation tasks has undergone three phases. From 1996 to 2003, the SREs relied on the various Switchboard corpora. The SRE 2004 introduced the Mixer corpus and the recruitment of bilingual speakers, allowing for the evaluation of language's influence on speaker recognition performance [30]. During NIST SRE Phase II, participants were allowed to use additional speech corpora for development, as long as they were described in the system descriptions[64]. This phase involved combining and remixing previously collected datsets, with caution advised due to the risk of bias and case duplications. NIST evaluations warned of these risks, but researchers reusing NIST datasets may not be aware of overlapping speakers. For instance, NIST allowed the usage of the original Switchboard-1 corpus in 2004, but warned that speakers from this corpus may reappear in the evaluation dataset [64].

The NIST SREs have implemented fixed and open conditions for development datasets since 2016. [36]. Fixed training conditions enable meaningful comparisons of systems, while open conditions allow for exploration of promising research with unrestricted data usage [36]. Challenges like VoxCeleb SRC and CN-Celeb SRC use both conditions, while others like Short Duration SVC rely solely on fixed conditions.

²until 2017

³as long as publicly and freely available on http://openslr.org/

SRC name	Year	Speaker Recognition Task	Development Data	Add. Dev. Data
NIST SRE Phase I [2, 51, 58–63]	1996 - 2003	Detection, Tracking, Segmentation	Switchboard, CALLHOME, FBI Voice Dataset	×
NIST SRE Phase II [64–69]	2004 - 2012	Detection, Human-Assisted SR (2012)	Switchboard, Mixer	√
SRE in Mobile Env's [42]	2013	Verification	MOBIO	√
ASVspoof [21, 44, 99, 100]	2015 - ongoing	Spoofing Countermeasures	SASCorpus, RedDots, VCTK, ASVSpoof database	$\sqrt{2}$
NIST SRE Phase III [70–73]	2016 - ongoing	Detection	Switchboard, Mixer, Fisher, Call My Net, JANUS Multimedia, VoxCeleb	~
Speakers in the Wild SRC [52]	2016	Detection	SITW Database	√
VoxCeleb SRC [53]	2019 - 2021	Verification, Diarisation	VoxCeleb	✓
Far-Field SVC [79]	2020, 2022	Far-Field Verification	DMASH, FFSVC Database, HI-MIA	$\sqrt{3}$
Short Duration SVC [102]	2020 - 2021	Verification	DeepMine, VoxCeleb, LibriSpeech	X
Speech Processing Universal Performance Benchmark (SUPERB) [101]	2021 - ongoing	Identification, Verification, Diarisation	VoxCeleb, LibriMix	×
CN-Celeb SRC [98]	2022	Verification, Retrieval	CN-Celeb	✓
	Table 1 Ours			

Table 1. Overview of Speaker Recognition Challenges (SRCs).

4 RESEARCH APPROACH

In this section, we describe our approach to studying the dynamics of speaker recognition dataset adoption and use in the research literature over the past decade. Our study focuses on peer-reviewed research published over a ten year period from 2012 - 2021 at the Interspeech conference, one of two main international conference venues where academia and industry publish speech research. We included all papers from the International Speech Communication Association (ISCA) archive⁴ that contained the search terms *speaker recognition, speaker verification, speaker identification* or *speaker authentication* in their title or abstract. This query resulted in 696 papers, which we analyzed further. We excluded 25 papers that were overview papers, that studied speaker recognition by humans, that studied applications rather than model development, or that did not explicitly mention which datasets were used to train and evaluate their models. Our final analysis thus includes 671 papers. Over the decade that we analysized, the number of papers on speaker recognition published at Interspeech has doubled, as can be seen in the histogram in Figure 6 in the Appendix.

We tagged all papers with the training and evaluation datasets that they used. As datasets were not always named consistently, we had to make some assumptions. For example, many studies used datasets from the NIST Speaker Recognition Evaluations (SREs). These datasets were released regularly (typically annually) for benchmarking purposes, and often included combinations of other datasets (see Section 3.3 where we discuss the NIST datasets in greater detail). Papers often used several of these datasets for training and referred to them as a range of datasets (e.g. NIST 2004 - 2008). In these cases we assumed that every dataset in the range was used for training or evaluation, as indicated by the authors. Overall, we encountered many naming inconsistencies. Especially evaluation datasets were sometimes only referred to on the highest level (e.g. VoxCeleb), without specifying which dataset version, subset or evaluation protocol was used. As far as possible we standardized dataset and subset names. As standardization was not always possible, we also tagged papers by their training and evaluation dataset *family*. The dataset family name. It is common in the speech domain to refer to training datasets as development data or corpora, and to evaluation datasets as test data. In this paper we use the terms training and evaluation datasets, unless we refer to the names of specific datasets.

⁴https://www.isca-speech.org/archive/

5 SPEAKER RECOGNITION DATASET DYNAMICS OVER A DECADE OF USE

We now present the results of our study. This section uncovers which datasets the speaker recognition research community has adopted over the past decade. We then consider how dataset use for training and evaluation purposes has changed over time. Finally we analyse the attributes of the most frequently used datasets. Our findings provide insights into data practices and data usage dynamics in the speaker recognition domain, and the implications that this presents for bias, fairness and ethics in speaker recognition technology.

5.1 Community Adoption of Speaker Recognition Datasets

Over the past decade a wide range of datasets has been used for training and evaluating speaker recognition systems. In total we counted 185 unique training dataset families, and 164 unique evaluation dataset families. Despite this variety, a small number of dataset families has dominated speaker recognition research. Figure 2 below and Figure 7 in the Appendix show the frequency counts of the top 30 dataset families used for training and evaluation respectively in the papers that we analyzed. As papers could use more than one dataset to train and evaluate systems, the total count of dataset families exceeds the number of papers that we analyzed.

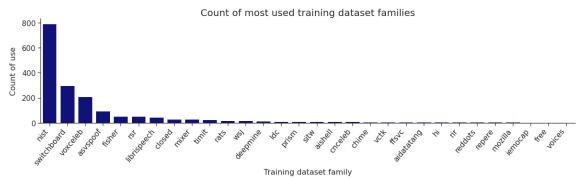


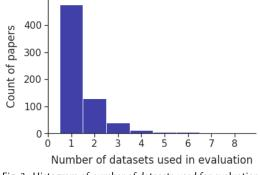
Fig. 2. Histogram showing the count of most used training dataset families between 2012 and 2021.

The NIST speaker recognition evaluation (SRE) corpora dominate both training and evaluation. These corpora were not unique datasets in their own right, but rather collections and subsets of other datasets, predominantly Switchboard and Mixer (see Table 4 in the Appendix for an overview of the training and evaluation datasets that make up the NIST SREs). We have kept the NIST SRE labels distinct from Switchboard and Mixer to stay true to the naming conventions used by researchers. Moreover, the NIST SREs typically required specific settings for training and evaluation that did not necessarily include the entire datasets. The NIST SREs were both users and drivers of these dataset collections, as annual evaluation challenges required new datasets to evaluate speaker recognition technology in ever more difficult settings [18]. As we can see from Table 2, Mixer and Switchboard datasets feature very frequently as part of the NIST SREs amongst the ten most used training datasets.

After the NIST SREs, Switchboard occurs second most frequently for training, but surprisingly is only rarely used for evaluation. We elaborate on this later in Section 5.3. After the NIST SRE corpora, VoxCeleb and ASVspoof have been popular datasets for training and evaluation. ASVspoof are datasets released by the Automatic Speaker Verification and Spoofing Countermeasures Challenge⁵, which was launched in 2015 to address growing concerns of security breeches

⁵https://www.asvspoof.org/

in speaker verification technology due to voice spoofing and deepfakes. In later sections we elaborate on VoxCeleb and its rise to popularity.



Dataset	times used
NIST SRE 04 (Switchboard, Mixer)	136
NIST SRE 05 (Mixer)	133
NIST SRE 06 (Mixer)	127
NIST SRE 08 (Mixer)	96
VoxCeleb 2	76
VoxCeleb 1	52
Switchboard (version not specified)	48
Switchboard Cellular 2	43
VoxCeleb 1 - dev	43
NIST SRE 10 (Switchboard, Mixer, etc.)	40
Table 2. Top 10 most frequently used training	g datasets. ⁶

Fig. 3. Histogram of number of datasets used for evaluation by each paper that we reviewed. Most papers use a single dataset for evaluation.

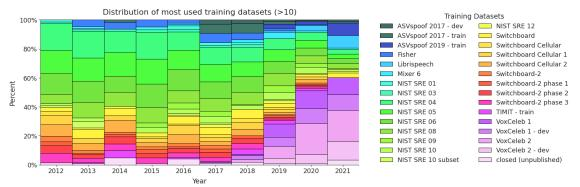
Overall, papers used a far greater number of datasets for training than for evaluation. Figure 3 shows that the majority of papers in our study used only a single dataset for evaluation. Papers that evaluated on more datasets rarely used more than three. These numbers are low, and reminiscent of evaluation failures in machine learning more broadly [47]. While focused speaker recognition development on limited corpora that target specific and evolving tasks over an extended period of time may have been justified to advance the field prior to the adoption of deep neural networks [92], the same practices today will lead to overfitting and ought to make us question the validity of claimed advances.

5.2 Dataset Dynamics over a Decade of Use

Next, we examine changes in dataset usage, and by extension community adoption of datasets over the past decade. Where the NIST SREs, Switchboard and Mixer datasets featured prominently in our previous analysis where we considered aggregate counts over the past decade, examining dataset usage year-on-year reveals that their popularity has declined dramatically. In their stead, VoxCeleb now dominates speaker recognition training and evaluation. Figures 4 and 5 illustrate these dataset dynamics by visualizing the proportional use of datasets in training and evaluation (Figures 8 and 9 in the Appendix show a higher level view of the same dynamics for dataset families). These figures show densities and should be considered together with Figure 6 in the Appendix, which shows the growth in publications and consequently also dataset usage over the decade. Thus, since 2017 more papers have been published in speaker recognition, and a greater proportion of these studies uses VoxCeleb to train and evaluate their models.

Particularly striking is the extent to which VoxCeleb1 dominates speaker recognition evaluations. The dataset is disjoint from its successor, VoxCeleb2. A popular pairing is thus to use the larger VoxCeleb2 dataset for training, and VoxCeleb1 for evaluation. In 2020 and 2021 VoxCeleb1 made up over half of all evaluation dataset usage. More so, VoxCeleb1-test, a small subset of 40 predominantly male, US speakers whose name starts with an E [40] is used in a significant proportion of evaluations. As mentioned previously, papers may use more than one dataset for evaluation. We thus investigate the number of papers relying solely on VoxCeleb, or on its even more limited subset VoxCeleb1-test for evaluation in Table 3 in the Appendix. This additional analysis reveals that VoxCeleb1 is not only popular for evaluation, but that a

⁶see Table 4 for details on the NIST SRE datasets



significant proportion of studies evaluate their approaches on a single VoxCeleb dataset only (2019: 17%, 2020: 21%, 2021: 12%), or even more restricted on VoxCeleb1-test only (2019: 12%, 2020: 13%, 2021: 8%).

Fig. 4. Distribution (%) of dataset use for speaker recognition training (VoxCeleb datasets purple, NIST SREs turquoise & green).

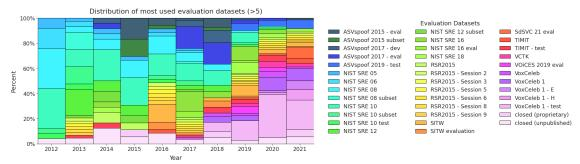


Fig. 5. Distribution (%) of dataset use for speaker recognition evaluation (VoxCeleb datasets purple, NIST SREs turquoise & green).

5.3 Dataset Attributes

The past two sections have highlighted that the Switchboard, Mixer and VoxCeleb datasets, together with the NIST Speaker Recognition Evaluations (SRE) have dominated the development of speaker recognition technologies, each in its own era. In this section, we investigate the attributes of the three dominant dataset families and consider their influence on bias, fairness and ethics of the technology today. An overview of detailed attributes of the Switchboard and Mixer corpora is provided in Tables 5 and 7 respectively in the Appendix.

Background and Motivation for Corpora Collection

The collection and release of the Switchboard corpora started in the 1990s and continued through the early 2000s. In total, seven datasets of two-sided English language telephone conversations were released. The dataset collections were funded by the US Defense Advanced Research Projects Agency (DARPA) and the US Department of Defense. The Linguistic Data Consortium (LDC) was primarily responsible for data collection and management. According to the LDC, these datasets were intended for "research, development, and evaluation of automatic systems for speech-to-text conversion, talker identification, language identification and speech signal detection purposes" [35].

The Mixer and Transcript Reading (short Mixer) corpora succeeded the Switchboard corpora, as the collection protocol of the latter became complicated, time-consuming and expensive. Moreover, telephone behaviour of people

changed as cellphones became popular [18]. The Mixer project aimed to support various speaker recognition tasks in multi-lingual and cross-channel settings. Channel refers to the medium through which the speech audio has been recorded (e.g. microphone type and placement). Mixer was created by the LDC in collaboration with the Lincoln Laboratory, the US NIST and the Speaker Identification research community.

The VoxCeleb datasets were a timely response to an increasing appetite in the speaker recognition community to test and develop their approaches in more challenging real-world (i.e. "in the wild") settings. VoxCeleb1 was released in 2017 by the Visual Geometry Group (VGG) at the University of Oxford, with the goal of creating a large scale, text-independent speaker recognition dataset that mimics unconstrained, real-world speech conditions [55]. A key driver for this was to explore the use of deep neural networks (DNNs), which had gained traction in computer vision, for speaker recognition tasks. A year later, VGG released VoxCeleb2 to expand the original data collection.

The VoxCeleb datasets were only partially driven by the needs of the speaker recognition community. With funding from the UK Engineering and Physical Sciences Research Council (EPSRC), they formed part of a project to explore "Visual Search for the Era of Big Data". The contribution of the VoxCeleb datasets was thus not only new data to advance speaker recognition research, but rather the development of an automated data collection pipeline to scrape videos from the internet and process them into research datasets. The project nonetheless captured the interests of US intelligence services and received funding from the Intelligence Advanced Research Projects Activity (IARPA).

Attributes and Usage⁷

Most of the Switchboard datasets contain more than 2 000 recordings with over 100 hours of speech. The Switchboard Credit Card dataset is an exception with only 35 recordings and 227 minutes of speech data. At the time of collection, these datasets were considered a rich data source for training speaker recognition models. Demographic metadata in Switchboard includes information on age, sex, years of completed education, country of birth, city and state where raised. The gender distribution in Switchboard is generally balanced on a speaker level, but not reported for the number of conversation samples. Switchboard Cellular Part 2 Audio reported gender demographics across recordings and has an overall balanced split in male and female representation across the dataset versions (with some years skewed 5-10% towards one gender). The recordings are annotated for channel quality (e.g. echo, crosstalk, static) and background noise. Switchboard Cellular Part 2 Audio also annotates the speaker's environment (indoors, outdoors, moving vehicle). The earlier Switchboard datasets record landline conversations with a variety of telephones, and the later datasets cellphone conversations. Including different handsets was always considered important to capture channel variability, which has a major influence on signal processing. Our analysis in Section 5.2 shows that Switchboard was predominantly used for training, with relatively limited use in evaluation. The reason for this is that speakers appear across multiple recordings in different dataset releases. However, it is not possible to connect speakers between the various releases. Using Switchboard for training and evaluation thus has potential for data leakage, which diminishes the quality of an evaluation.

Mixer recorded significantly more data than Switchboard, with individual datasets capturing between 5 000 and 20 000 calls, resulting in tens of thousands of hours of speech. The early phases of the Mixer corpora focused on multi-lingual data collection. Focus later shifted towards multi-channel set-up. Publicly available information for the Mixer corpora mostly contains details on the multi-channel setup and recording devices. Descriptions of speaker metadata ⁸ for Mixer 4, 5, and 6 give insights into the demographics that were collected. Demographic data includes

⁷We did not purchase a membership or licenses Therefore, for the analysis of attributes we relied on openly accessible information provided by the LDC and papers on these corpora. We did not have access to the Switchboard and Mixer datasets for an in-depth analysis of attributes.
⁸https://catalog.ldc.upenn.edu/docs/LDC2020S03/readme.txt and https://catalog.ldc.upenn.edu/docs/LDC2013S03/readme.txt

sex, year of birth, education, occupation, ethnicity, height and weight, smoking and information about his or her family. Given this detailed metadata, the Mixer collection has been used for age estimation [84], smoker identification [49, 50] and for predicting speaker demographics from word usage [26]. These studies have found that the number of recordings in Mixer decreases drastically with age, and that non-smokers and female speakers are overly represented. Based on these observations, an extensive dataset evaluation of the Mixer corpora would be beneficial to identify sources of bias and their influence on the development of speech-related technology.

The VoxCeleb datasets were scraped from celebrity YouTube videos to capture a large number of audio clips where people speak in unconstrained settings. VoxCeleb1 consists of 153 516 speech utterances from 1 251 speakers. VoxCeleb2 contains 1 128 246 utterances from 6 112 speakers. The creators of the dataset promote its use for speaker identification and verification, speech separation (i.e. diarization), talking face synthesis, cross-modal transfer between face and voice (i.e. making inferences about somebody's face based on their voice, and vice versa), emotion recognition and face generation. The only metadata available are gender and nationality labels. The dataset descriptions are not transparent about how gender labels were obtained, but it is likely that they came from VGGFace1 and 2 [13, 75], which provided the candidate list of speakers to include in VoxCeleb. The nationality labels were inferred from speakers' countries of citizenship, as obtained from Wikipedia. The motivation for doing this was to assign a label that is indicative of a speaker's accent [54]. The authors claim that the datasets are gender balanced, with 55% and 61% male speakers in VoxCeleb1 and 2 respectively.

Perhaps the biggest difference between VoxCeleb and the other two datasets is that it used to be freely available for download⁹. Switchboard and Mixer require a subscription to the LDC (\$3 850 for universities, \$27 500 for corporations) or must be purchased. Licensing costs for an individual dataset range between \$100 and \$300, however, not all datasets can be licensed without an LDC membership. This made the VoxCeleb datasets the first large scale, freely available datasets for speaker recognition.

Influence of Collection Method on Bias

For Switchboard and Mixer participants were recruited to meet the language requirements of the study. They received financial compensation for participating (this changed over time, with start of the Mixer collection compensation changed from a fixed compensation per call to a per-call incentive and completion bonuses [17]). While the free phone call was a strong incentive to participate when the data collection started, after the turn of the millennium it lost its appeal [18]. Between the releases of the Switchboard and Mixer datasets, the team of data collectors had continuity. This has lead to consistency in the data collection method. However, it also implies that individual biases that shaped the design of the datasets can have gone unnoticed. For example, it is unclear how categories for labels such as ethnicity or "country where raised" were chosen, and what rules were applied to ensure consistent labelling. Such labeling choices can lead to measurement bias, which affects the validity of predictions made by speaker recognition systems. The target population for the Switchboard data collection were native English speakers in the American South. Most participants were college students, resulting in a datasets with a young demographic.

English had always been a dominant language in speaker recognition. The first three phases of the Mixer project thus focused on collecting multilingual data from bilingual speakers. 16% of Mixer calls in Phases 1 and 2 are in Arabic, Mandarin, Russian or Spanish [15]. The Mixer 3 collection also aimed at supporting language recognition, and had more than 2900 participants making calls in 19 different languages [18]. The defense backing of the Mixer datasets is evident in the languages that were selected for the project, and their connection to US national security and military interests.

⁹VGG has recently removed the public download link and added a privacy note to their website

The different Mixer corpora include conversations in Arabic, Egyptian, Farsi, Bengali, Hindi, Urdu, Tamil, 4 dialects of Chinese (also Mandarin), Japanese, Korean, Tagalog, Thai, Vietnamese, German, Italian, Russian, 3 dialects of English (including American English), Spanish and Canadian French. Mixer 4, 5 and 6 featured a wider variety of channels and recording scenarios. The variety of languages and accents decreased as a consequence and the collections focused on native speakers of American English only [7]. The data collectors attempted to balance dialects by recruiting 25% of participants from Philadelphia, 25% from Berkeley, and specifically from Texas, Georgia, Illinois, and New York [7]. On-site recordings for Mixer 4 and 5 were carried out at two different locations, the LDC in Philadelphia, Pennsylvania, and at the International Computer Science Institute (ICSI) in Berkeley, California. Recruitment for Mixer 6 was done at the LDC [7, 8], thus decreasing the likelihood of collecting speech samples from speakers of various dialects and increasing the risk of representation bias.

The VoxCeleb datasets were constructed with a fully automated data processing pipeline from audio-visual media scraped from YouTube [54, 55]. Both data pipelines consist of the same processing steps: first select a list of candidate speakers, then download videos from YouTube, apply face tracking, identify active speakers, verify identities from faces, remove duplicates, and finally find associated nationality metadata on Wikipedia. The candidate speakers for the datasets were sourced from VGGFace1 [75] and VGGFace2 [13] respectively. A previous study highlighted that this automated processing pipeline reinforces popularity bias from search results in candidate selection, and directly translates bias in facial recognition systems into the speaker recognition domain [40]. Moreover, celebrities, especially actors and singers, have a high degree of control over their voice and accent, and should not be assumed to represent ordinary conversational speech.

More than Bias: Privacy Threats and Ethical Questions

The Switchboard and Mixer dataset collections passed an institutional ethical review¹⁰ and the LDC kept personal identifying information separate from the recordings [7, 16]. Nonetheless, the two corpora would today be considered as posing significant privacy risks to study participants. The privacy risks stem from two sources, firstly the content of the conversations and secondly the rich metadata, which makes it possible with today's data processing techniques to retrospectively correlate personal attributes with voice characteristics. The amount of personal information stored in the metadata is quite extensive and makes it possible to use these datasets for various tasks that include the identification of personal information from speech data in future. At the time of data collection, the ethical consequences and privacy concerns due to the extent of personal information contained in the voice may not have been clear to researchers. However, a decade of progress in speech science has changed that [88]. We are not aware that any efforts have been made to address the presence of personally identifiable information and sensitive attributes in the recordings, the potential impact on data subjects as well as the risks of re-identification. In today's data-driven society these are issues of immense concern, and measures should be taken to ensure privacy and anonymity of the data subjects.

During data collection, participants were asked to discuss a specific topic with an automated operator on a phone call, but to withhold personal information. Yet, the topics provided for discussion included political, cultural, social and religious topics¹¹. Another category of interviews took the form of informal conversations, adapted from sociolinguistic interview modules. Here subjects were encouraged to describe events of the past [8]. This form of interview creates the illusion of an informal setting, making it more likely that participants share personal information with interviewers [83]. While participants were not forced to discuss the topic provided, most of them followed the suggestion [7]. Additionally,

¹⁰Guidelines of the Institutional Review Board of the University of Pennsylvania

 $^{^{11}}$ In the European Union the General Data Protection Regulation (GDPR) considers personal data revealing ethnic origin or religious beliefs as particularly sensitive and allows processing only on certain legal bases [1]

participants might have disclosed sensitive information during phone calls or interviews increasing the risk of reidentification. For example, Mixer 5 interviews included topics about family and personal history, which increased the risk that participants would share highly personal stories with similarly sensitive information as collected in the metadata. To our knowledge calls were not redacted to exclude personal information.

The VoxCeleb datasets present very different privacy concerns. As has been the case with other web-scraped datasets, the dataset creators did not obtain consent from data subjects. Initially, they justified their approach by claiming that these datasets were "open-source" media. More recently, they have added a privacy notice to their website, calling on a data protection exemption of the University of Oxford based on Article 14(5)(b) of the UK GDPR, which allows data processing for scientific or historic purposes. Considering the highly sensitive nature of voice data, the military and security foundations of speaker recognition, and the wide-scale applications in the surveillance industry, it seems prudent to interrogate whether this exception ought to apply to voice data collected for speaker recognition purposes.

6 **DISCUSSION**

The NIST SREs, Switchboard, and Mixer datasets have shaped the development of speaker recognition research over a period of two decades. The evaluation driven research agenda coordinated by the NIST evolved alongside research progress and adapted to new task environments involving new collection devices, increased background noise, and varying room acoustics. These difficulties in audio processing have been a primary focus in speaker recognition research for a long time. Overcoming these challenges and reducing intra-speaker variability in system performance has been considered an important objective of the community to ensure robustness of the technology. By contrast, inter-speaker differences due to demographics or other speaker dependent attributes are still perceived as secondary. However, when considering the multitude of applications that use speaker recognition today, this laissez-faire attitude towards inter-speaker variability is misjudged. The better speaker recognition systems appear to perform, the more people rely on them and the more consequential technology failures become. If inter-speaker differences are not evaluated, the attributes of the datasets that we have studied lead us to believe that bias is a real concern in the technology.

As we had hypothesized, the shift towards deep neural networks in speaker recognition development led to a change in research and data practices. Our analysis in Section 5.2 clearly illustrates the take-over of the VoxCeleb datasets for training and evaluation. These datasets satisfied the desire of researchers who wanted to build speaker recognition systems with deep neural networks for unconstrained, "in-the-wild" settings. An unspoken value-shift in the community appears to be that "in-the-wild" settings are, by merit of being difficult to solve, more worthwhile to study. In a short period of time the speaker recognition community has shifted from incrementally deepening their understanding of the technology in a variety of settings, to chasing performance scores in a single, narrow "in-the-wild" task. These shifts resemble observations made by Paullada et al. [76] about data practices in the broader ML literature.

The narrowed focus of the learning task has been accompanied by a shift in evaluation practices. We observed issues of internal and external validity in the enthusiastic adoption of VoxCeleb1 as evaluation set: overfitting from test set reuse, comparison to inadequate baselines, and quantifying performance on limited evaluation sets. The VoxCeleb1-test set, in particular, is entirely inadequate for evaluation. However, comparing to a low base does not make VoxCeleb1 better. When considering the evaluation practices we feel compelled to echo the words of Liao et al. [47], "are we learning yet?". For the speaker recognition community to take inter-speaker differences and bias that results from them seriously, a change in evaluation practices will be necessary.

Speaker recognition technology affords numerous benefits, but also poses potential risks and harms depending on its deployment and use. For voice-based authentication and access control, it is essential that the technology works for all users, is based on representative datasets, and is free of bias. However, security and access control are only one side of the coin. Speaker recognition systems also form part of a hidden and pervasive surveillance infrastructure that provides governments and corporations with low-cost means of identifying citizens and extracting a wealth of sensitive, personal information from their voice. When considered from the perspective of surveillance, speaker recognition technology is a risk to citizens' privacy. Striving to make datasets more representative or to detect and mitigate bias in the technology can in itself increase harm to citizens rather than reduce it.

Alongside the role of speaker recognition technology in the surveillance industry, a deeper contemplation of biometric data is warranted. Critical data studies examine biometric datasets as venues of power struggles drawing on Michel Foucault's concept of biopolitics [24] and Judith Butler's theory of performativity [11]. The power of data lies in its ability to classify and shape physical realities through abstraction, classification, and algorithmic production. Data is never "raw" but always already shaped by human biases and perspectives [27]. The way data is conceived, measured, and utilized shapes its very nature [45]. From this lens, automatic processing of biometric data, like the human voice, can be considered as datafication, a complex process shaped by unequal social relations and involving various human- and power-centric activities, such as data collection, categorization, labeling and curation [22]. Beyond speaker recognition, a person's voice is but an external measurement of the individual, akin to a facial expression that can act as mask with culturally constructed, institutionalized meanings subject to stereotypical expectations [78]. These culturally constructed, stereotypical expectations and meanings can inadvertently be embedded into technological development if technology is not carefully reviewed for such biases.

To conclude the discussion, we briefly consider limitations of the study and our research approach. The scope of this work was limited to studying dataset dynamics. We thus did not consider evaluation protocols and metrics, which are as important in speaker recognition evaluation as the datasets. Furthermore, our approach for studying dataset usage was focused on peer-reviewed publications from a primary, but nonetheless single conference, Interspeech. We based our research on the assumption that dataset dynamics in the research domain are indicative of community adoption of and attitudes towards datasets. We also speculate that the behaviour we observe in research publications extends into industry and is thus an indicator for potential bias in deployed applications. Yet, industry practices and datasets are likely to differ from research. Further studies and technology audits are thus required to evaluate bias in speaker recognition. However, these will be difficult without accountability, transparency and auditability in speaker recognition. We did not examine these aspects in greater detail, they remain important areas of study for future work.

7 CONCLUSION

Our research provides an overview of the evolution of speaker recognition datasets used for training and evaluation over the past decade. Our examination of the adoption, dynamics, and attributes of these corpora reveals potential issues with bias, fairness, and ethical concerns in speaker recognition technology. The results emphasize the significance of ongoing studies of dataset attributes and usage and their impact on machine learning development, particularly in light of cultural practices. Our findings offer directions for further investigation into the impact of data and evaluation practices on the ethics and fairness of speaker recognition technology, and provide valuable insights into how data practices in this field may shape the future of voice technologies.

ACKNOWLEDGMENTS

This work was supported by a Mozilla Technology Fund.

REFERENCES

- [1] [n.d.]. Regulation (EU) 2016/679 of the European Parliament and of the Council of 27 April 2016 on the protection of natural persons with regard to the processing of personal data and on the free movement of such data, and repealing Directive 95/46/EC (General Data Protection Regulation) (Text with EEA relevance) BibSonomy. https://www.bibsonomy.org/bibtex/c7b667cac6031282160a9e94d5a118f8
- [2] [n.d.]. The 1998 Speaker Recognition Evaluation Plan. Technical Report.
- [3] Zhongxin Bai and Xiao Lei Zhang. 2021. Speaker recognition based on deep learning: An overview. Neural Networks 140 (2021), 65–99. https://doi.org/10.1016/j.neunet.2021.03.004
- [4] BMO. [n. d.]. Voice recognition banking: See how our voice ID works. https://www.bmo.com/main/personal/bank-accounts/voice-id/
- [5] Jean-francois Bonastre, Nicholas Evans, Tomi Kinnunen, Kong Aik Lee, Xuechen Liu, Andreas Nautsch, Paul-gauthier No, Jose Patino, Brij Mohan, Lal Srivastava, Massimiliano Todisco, Natalia Tomashenko, Emmanuel Vincent, Xin Wang, and Junichi Yamagishi. 2021. Benchmarking and challenges in security and privacy for voice biometrics. 2 (2021).
- [6] Joshua Bote. 2022. Sanas, the buzzy Bay Area startup that wants to make the world sound whiter. https://www.sfgate.com/news/article/sanasstartup-creates-american-voice-17382771.php
- [7] Linda Brandschain, Christopher Cieri, David Graff, Abby Neely, and Kevin Walker. [n.d.]. Speaker Recognition: Building the Mixer 4 and 5 Corpora.
- [8] Linda Brandschain, David Graff, Christopher Cieri, Kevin Walker, Chris Caruso, and Abby Neely. [n. d.]. The Mixer 6 Corpus: Resources for Cross-Channel and Text Independent Speaker Recognition.
- [9] Linda Brandschain, David Graff, Christopher Cieri, Kevin Walker, Chris Caruso, and Abby Neely. [n.d.]. The Mixer 6 Corpus: Resources for Cross-Channel and Text Independent Speaker Recognition. Technical Report.
- [10] Thomas Brewster. 2021. Fraudsters Cloned Company Director's Voice In \$35 Million Bank Heist, Police Find. https://www.forbes.com/sites/ thomasbrewster/2021/10/14/huge-bank-fraud-uses-deep-fake-voice-tech-to-steal-millions/
- [11] Judith Butler. 2006. Gender Trouble: Feminism and the Subversion of Identity 1st Edition (1st edition ed.). Routledge. https://www.routledge.com/ Gender-Trouble-Feminism-and-the-Subversion-of-Identity/Butler/p/book/9780415389556
- [12] Joseph P. Campbell and Douglas A. Reynolds. 1999. Corpora for the evaluation of speaker recognition systems. ICASSP, IEEE International Conference on Acoustics, Speech and Signal Processing - Proceedings 2 (1999), 829–832. https://doi.org/10.1109/icassp.1999.759799
- [13] Qiong Cao, Li Shen, Weidi Xie, Omkar M. Parkhi, and Andrew Zisserman. 2018. VGGFace2: A dataset for recognising faces across pose and age. In 13th IEEE International Conference and Workshops on Automatic Face and Gesture Recognition. 826.
- [14] Joon Son Chung, Jaesung Huh, and Seongkyu Mun. 2019. Delving into VoxCeleb: environment invariant speaker recognition. (10 2019). http://arxiv.org/abs/1910.11238
- [15] Christopher Cieri, Walt Andrews, Joseph P Campbell, George Doddington, Jack Godfrey, Shudong Huang, Mark Liberman, Alvin Martin, Hirotaka Nakasone, Mark Przybocki, and Kevin Walker. [n. d.]. The Mixer and Transcript Reading Corpora: Resources for Multilingual, Crosschannel Speaker Recognition Research *.
- [16] Christopher Cieri, Walt Andrews, Joseph P Campbell, George Doddington, Jack Godfrey, Shudong Huang, Mark Liberman, Alvin Martin, Hirotaka Nakasone, Mark Przybocki, and Kevin Walker. [n. d.]. The Mixer and Transcript Reading Corpora: Resources for Multilingual, Crosschannel Speaker Recognition Research *. Technical Report.
- [17] Christopher Cieri, Joseph P Campbell, Hirotaka Nakasone, David Miller, and Kevin Walker. [n. d.]. The Mixer Corpus of Multilingual, Multichannel Speaker Recognition Data * * * *. Technical Report. http://www.ldc.upenn.edu
- [18] Christopher Cieri, Linda Corson, David Graff, and Kevin Walker. 2007. Resources for new research directions in speaker recognition: The mixer 3, 4 and 5 corpora. International Speech Communication Association - 8th Annual Conference of the International Speech Communication Association, Interspeech 2007 4, 2864–2867. https://doi.org/10.21437/interspeech.2007-340
- [19] Christopher Cieri, Linda Corson, David Graff, and Kevin Walker. 2007. Resources for new research directions in speaker recognition: The mixer 3, 4 and 5 corpora. In International Speech Communication Association - 8th Annual Conference of the International Speech Communication Association, Interspeech 2007, Vol. 4. 2864–2867. https://doi.org/10.21437/interspeech.2007-340
- [20] Najim Dehak, Patrick J Kenny, Réda Dehak, Pierre Dumouchel, and Pierre Ouellet. 2010. Front-end factor analysis for speaker verification. IEEE Transactions on Audio, Speech, and Language Processing 19, 4 (2010), 788–798.
- [21] Héctor Delgado, Nicholas Evans, Tomi Kinnunen, Kong Aik Lee, Xuechen Liu, Andreas Nautsch, Jose Patino, Md Sahidullah, Massimiliano Todisco, Xin Wang, and Junichi Yamagishi. 2021. ASVspoof 2021: Automatic Speaker Verification Spoofing and Countermeasures Challenge Evaluation Plan *. Technical Report. http://www.asvspoof.org/
- [22] Catherine D'Ignazio and Lauren F Klein. 2020. Data feminism. The MIT Press, Cambridge, Massachusetts.
- [23] George R. Doddington. 1971. A Method or Speaker Verification. The Journal of the Acoustical Society of America 49, 1A (1 1971), 139–139. https://doi.org/10.1121/1.1975906

- [24] Michel Foucault and Colin Gordon. 1980. Power/knowledge: selected interviews and other writings, 1972-1977. Harvester Press, Brighton, Sussex.
- [25] Sadaoki Furui. 2005. 50 Years of Progress in Speech and Speaker Recognition Research. ECTI Transactions on Computer and Information Technology 1, 2 (2005).
- [26] Dan Gillick. 2010. Can conversational word usage be used to predict speaker demographics?. In Interspeech 2010. ISCA, 1381–1384. https: //doi.org/10.21437/Interspeech.2010-421
- [27] Lisa Gitelman. 2013. Raw data is an oxymoron. MIT press.
- [28] John J. Godfrey and Ed Holliman. 1993. Switchboard Credit Card LDC93S8. https://catalog.ldc.upenn.edu/LDC93S8
- [29] John J. Godfrey and Ed Holliman. 1997. Switchboard-1 Release 2. https://catalog.ldc.upenn.edu/LDC97S62
- [30] Joaquin Gonzalez-Rodriguez. 2014. Evaluating Automatic Speaker Recognition systems: An overview of the NIST Speaker Recognition Evaluations (1996-2014). Loquens 1, 1 (June 2014). https://doi.org/10.3989/loquens.2014.007
- [31] David Graff, Alexandra Canavan, and George Zipperlen. 1998. Switchboard-2 Phase I. https://catalog.ldc.upenn.edu/LDC98S75
- [32] David Graff, David Miller, and Kevin Walker. 2002. Switchboard-2 Phase III Audio. https://catalog.ldc.upenn.edu/LDC2002S06
- [33] David Graff, Kevin Walker, and Alexandra Canavan. 1999. Switchboard-2 Phase II. https://catalog.ldc.upenn.edu/LDC99S79
- [34] David Graff, Kevin Walker, and David Miller. 2001. Switchboard Cellular Part 1 Audio. https://catalog.ldc.upenn.edu/LDC2001S13
- [35] David Graff, Kevin Walker, and David Miller. 2004. Switchboard Cellular Part 2 Audio. https://catalog.ldc.upenn.edu/LDC2004S07
- [36] Craig S. Greenberg, Lisa P. Mason, Seyed Omid Sadjadi, and Douglas A. Reynolds. 2020. Two decades of speaker recognition evaluation at the national institute of standards and technology. Computer Speech & Language 60 (March 2020), 101032. https://doi.org/10.1016/j.csl.2019.101032
- [37] John H.L. Hansen and Taufiq Hasan. 2015. Speaker recognition by machines and humans: A tutorial review. IEEE Signal Processing Magazine 32, 6 (2015), 74–99. https://doi.org/10.1109/MSP.2015.2462851
- [38] Hermann J. Künzel. 1994. Current approaches to forensic speaker recognition. Technical Report. http://www.iscaaspeech.org/archive
- [39] Yusuke Hirota, Yuta Nakashima, and Noa Garcia. 2022. Gender and Racial Bias in Visual Question Answering Datasets. In ACM Fairness Accountability and Transparency (FAccT) '22. https://doi.org/10.1145/3531146.3533184
- [40] Wiebke Toussaint Hutiri and Aaron Yi Ding. 2022. Bias in Automated Speaker Recognition. In ACM International Conference Proceeding Series. Association for Computing Machinery, 230–247. https://doi.org/10.1145/3531146.3533089
- [41] Jack Gillum, Jeff Kao. 2019. Aggression Detectors: The Unproven, Invasive Surveillance Technology Schools Are Using to Monitor Students. https://features.propublica.org/aggression-detector/the-unproven-invasive-surveillance-technology-schools-are-using-to-monitor-students/
- [42] E. Khoury, B. Vesnicer, J. Franco-Pedroso, R. Violato, Z. Boulkcnafet, L. M. Mazaira Fernandez, M. Diez, J. Kosmala, H. Khemiri, T. Cipr, R. Saeidi, M. Gunther, J. Zganec-Gros, R. Z. Candil, F. Simoes, M. Bengherabi, A. Alvarez Marquina, M. Penagarikano, ... Abad, A., and S. (2013). Marcel. 2013. The 2013 speaker recognition evaluation in mobile environment. 2013 International Conference on Biometrics (ICB) (2013), 1–8. https://doi.org/10.1109/ICB.2013.6613025
- [43] Theodore Kinni. 2016. Monitoring Your Employees' Every Emotion More Like This Competing for Talent in the Platform Economy Beware the Paradox of Automation A Code of Ethics for Smart Machines Every Company Is a Tech Company and Tech Is No Longer an Industry. Technical Report.
- [44] Tomi Kinnunen, Nicholas Evans, Junichi Yamagishi, Kong Aik Lee, Massimiliano Todisco, and Héctor Delgado. 2018. ASVspoof 2017: Automatic Speaker Verification Spoofing and Countermeasures Challenge Evaluation Plan *. Technical Report. http://www.asvspoof.org/index2017.html
- [45] Rob Kitchin and Tracey Lauriault. 2014. Towards Critical Data Studies: Charting and Unpacking Data Assemblages and Their Work. Technical Report ID 2474112. Social Science Research Network, Rochester, NY. https://papers.ssrn.com/abstract=2474112
- [46] Jonathan Le Roux and Emmanuel Vincent. 2014. A categorization of robust speech processing datasets. (2014).
- [47] Thomas I Liao, Rohan Taori, Inioluwa Deborah Raji, and Ludwig Schmidt. 2021. Are We Learning Yet? A Meta-Review of Evaluation Failures Across Machine Learning. In Neural Information Processing Systems (NeurIPS 2021).
- [48] Beryl Lipton and Quintin Cooper. 2021. The Catalog of Carceral Surveillance: Voice Recognition and Surveillance. https://www.eff.org/deeplinks/ 2021/09/catalog-carceral-surveillance-voice-recognition-and-surveillance
- [49] Zhizhong Ma, Yuanhang Qiu, Feng Hou, Ruili Wang, Joanna Ting Wai Chu, and Christopher Bullen. 2022. Determining the best Acoustic Features for Smoker Identification. ICASSP 2022 - 2022 IEEE International Conference on Acoustics, Speech and Signal Processing (ICASSP), 8177–8181. https://doi.org/10.1109/ICASSP43922.2022.9747712
- [50] Zhizhong Ma, Satwinder Singh, Yuanhang Qiu, Feng Hou, Ruili Wang, Christopher Bullen, and Joanna Ting Wai Chu. 2022. Automatic Speech-Based Smoking Status Identification, Kohei Arai (Ed.). Intelligent Computing, 193–203. https://doi.org/10.1007/978-3-031-10467-1_11
- [51] Alvin F Martin and Mark A Przybocki. 2001. The NIST Speaker Recognition Evaluations: 1996-2001. Technical Report. http://www.nist.gov/speech/tests/spk/index.htm
- [52] M McLaren, L Ferrer, D Castan, and A Lawson. 2016. The Speakers in the Wild (SITW) speaker recognition database. In Interspeech. pdfs.semanticscholar.org. https://pdfs.semanticscholar.org/3fe3/58a66359ee2660ec0d13e727eb8f3f0007c2.pdf
- [53] Arsha Nagrani, Joon Son Chung, Jaesung Huh, Andrew Brown, Ernesto Coto, Weidi Xie, Mitchell McLaren, Douglas A Reynolds, and Andrew Zisserman. 2020. VoxSRC 2020: The Second VoxCeleb Speaker Recognition Challenge. (2020). http://arxiv.org/abs/2012.06867
- [54] Arsha Nagrani, Joon Son Chung, Weidi Xie, and Andrew Zisserman. 2020. Voxceleb: Large-scale speaker verification in the wild. Computer Speech and Language 60 (2020), 101027. https://doi.org/10.1016/j.csl.2019.101027
- [55] Arsha Nagrani, Joon Son Chung, and Andrew Zisserman. 2017. Voxceleb: A large-scale speaker identification dataset. arXiv (2017), 2616–2620.

16

About Voice: A Longitudinal Study of Speaker Recognition Dataset Dynamics

- [56] J. M. Naik, L. P. Netsch, and G. R. & Doddington. 1989. Speaker verification over long distance telephone lines. International Conference on Acoustics, Speech, and Signal Processing 1 (1989), 524–527. https://doi.org/10.1109/ICASSP.1989.266479
- [57] Ali Bou Nassif, Ismail Shahin, Imtinan Attili, Mohammad Azzeh, and Khaled Shaalan. 2019. Speech Recognition Using Deep Neural Networks: A Systematic Review. IEEE Access 7 (2019), 19143–19165. https://doi.org/10.1109/ACCESS.2019.2896880
- [58] NIST. [n.d.]. NIST Speaker Recognition-Eval 2000. Technical Report.
- [59] NIST. 1997. The 1997 Speaker Recognition Evaluation Plan. Technical Report.
- [60] NIST. 1999. The 1999 NIST Speaker Recognition Evaluation Plan. Technical Report.
- [61] NIST. 2001. The NIST Year 2001 Speaker Recognition Evaluation Plan. Technical Report. http://www.ldc.upenn.edu/Projects/SWB/cellular/
- [62] NIST. 2002. The NIST Year 2002 Speaker RecognitionEvaluation Plan. Technical Report.
- [63] NIST. 2003. The NIST Year 2003 Speaker Recognition Evaluation Plan. Technical Report. http://www.nist.gov/speech/tests/rt/rt2003/
- [64] NIST. 2004. The NIST Year 2004 Speaker Recognition Evaluation Plan. Technical Report. http://www.nist.gov/speech/tests/spk/2004/register.pdf
- [65] NIST. 2004. The NIST Year 2005 Speaker Recognition Evaluation Plan. Technical Report. http://www.nist.gov/speech/tests/spk/2005/register.pdf
- [66] NIST. 2006. The NIST Year 2006 Speaker Recognition Evaluation Plan. Technical Report. http://www.nist.gov/speech/tests/spk/sre-06 registration.pdf
- [67] NIST. 2008. The NIST Year 2008 Speaker Recognition Evaluation Plan. Technical Report. http://www.nist.gov/speech/tests/sre/2008/sre08_ registration.pdf
- [68] NIST. 2010. The NIST Year 2010 Speaker Recognition Evaluation Plan. Technical Report. http://www.itl.nist.gov/iad/mig/tests/sre/2010/NIST_ SRE10_agreement_v1.pdf
- [69] NIST. 2012. The NIST Year 2012 Speaker Recognition Evaluation Plan. Technical Report. http://nist.gov/itl/iad/mig/upload/registration_sre12-v0.pdf
- [70] NIST. 2016. NIST 2016 Speaker Recognition Evaluation Plan. Technical Report. http://www.nist.gov/itl/iad/mig/sre16.cfm
- [71] NIST. 2018. NIST 2018 Speaker Recognition Evaluation Plan. Technical Report. https://www.nist.gov/itl/iad/mig/nist-2018-speaker-recognition-evaluation
- [72] NIST. 2019. NIST 2019 Speaker Recognition Evaluation Plan 2 Task Description 2.1 Task Definition. Technical Report. http://www.robots.ox.ac.uk/ ~vgg/data/voxceleb/4http://www.speech.sri.com/projects/sitw/
- [73] NIST. 2021. NIST 2021 Speaker Recognition Evaluation Plan. Technical Report. https://www.nist.gov/itl/iad/mig/nist-2021-speaker-recognitionevaluation
- [74] Jaspar Pahl, Ines Rieger, Anna Möller, Thomas Wittenberg, and Ute Schmid. 2022. Female, white, 27? Bias Evaluation on Data and Algorithms for Affect Recognition in Faces. In ACM Fairness Accountability and Transparency (FAccT), Vol. 22. ACM, 15. https://doi.org/10.1145/3531146.3533159
- [75] Omkar M Parkhi, Andrea Vedaldi, and Andrew Zisserman. 2015. Deep Face Recognition. In British Machine Vision Conference.
- [76] Amandalynne Paullada, Inioluwa Deborah Raji, Emily M. Bender, Emily Denton, and Alex Hanna. 2021. Data and its (dis)contents: A survey of dataset development and use in machine learning research. https://doi.org/10.1016/j.patter.2021.100336
- [77] Sandra Pruzansky and Max V Mathews. 1964. Talker-recognition procedure based on analysis of variance. The Journal of the Acoustical Society of America 36, 11 (1964), 2041–2047.
- [78] Michaela Pňaček(ová). 2022. Affective Change Through Affective Artificial Intelligence. In AI and Society. Chapman and Hall/CRC, 71–90. https://doi.org/10.1201/9781003261247-7
- [79] Xiaoyi Qin, Ming Li, Hui Bu, Wei Rao, Rohan Kumar Das, Shrikanth Narayanan, and Haizhou Li. 2020. The INTERSPEECH 2020 far-field speaker verification challenge. In Proceedings of the Annual Conference of the International Speech Communication Association, INTERSPEECH, Vol. 2020-October. International Speech Communication Association, 3456–3460. https://doi.org/10.21437/Interspeech.2020-1249
- [80] Alec Radford, Jong Wook Kim, Tao Xu, Greg Brockman, Christine McLeavey, and Ilya Sutskever. 2022. Robust Speech Recognition via Large-Scale Weak Supervision. (12 2022). http://arxiv.org/abs/2212.04356
- [81] Inioluwa Deborah Raji and Genevieve Fried. 2021. About Face: A Survey of Facial Recognition Evaluation. Technical Report. www.aaai.org
- [82] Douglas A Reynolds. 1995. Speaker identification and verification using Gaussian mixture speaker models *. Technical Report. 91-108 pages.
- [83] Celeste Rodrigues and Deolinda Simões. 2012. How can sociolinguistic data be used? Revista Diacrítica 27 (Dec. 2012), 287-308.
- [84] Seyed Omid Sadjadi, Sriram Ganapathy, and Jason W Pelecanos. 2016. Speaker age estimation on conversational telephone speech using senone posterior based i-vectors. 2016 IEEE International Conference on Acoustics, Speech and Signal Processing (ICASSP), 5040–5044. https: //doi.org/10.1109/ICASSP.2016.7472637
- [85] Nithya Sambasivan, Shivani Kapania, and Hannah Highfll. 2021. Everyone wants to do the model work, not the data work: Data cascades in high-stakes ai. In Conference on Human Factors in Computing Systems - Proceedings. Association for Computing Machinery. https://doi.org/10. 1145/3411764.3445518
- [86] Björn Schuller, Stefan Steidl, Anton Batliner, Felix Burkhardt, Laurence Devillers, Christian Müller, and Shrikanth Narayanan. 2013. Paralinguistics in speech and language - State-of-the-art and the challenge. Computer Speech and Language 27, 1 (1 2013), 4–39. https://doi.org/10.1016/j.csl.2012.02.005
- [87] Soumya Sen, Anjan Dutta, and Nilanjan Dey. 2019. Audio Processing and Speech Recognition Concepts, Techniques and Research Overviews. In SpringerBriefs in Applied Sciences and Technology: Computational Intelligence. Springer. http://www.springer.com/series/10618
- [88] Rita Singh. 2019. Profiling Humans from their Voice. https://doi.org/10.1007/978-981-13-8403-5
- [89] David Snyder, Daniel Garcia-Romero, Daniel Povey, and Sanjeev Khudanpur. 2017. Deep neural network embeddings for text-independent speaker verification.. In *Interspeech*, Vol. 2017. 999–1003.

- [90] David Snyder, Daniel Garcia-Romero, Gregory Sell, Daniel Povey, and Sanjeev Khudanpur. 2018. X-vectors: Robust dnn embeddings for speaker recognition. In 2018 IEEE international conference on acoustics, speech and signal processing (ICASSP). IEEE, 5329–5333.
- [91] Andreas S. Spanias. 1994. Speech Coding: A Tutorial Review. Proc. IEEE 82, 10 (1994), 1541–1582. https://doi.org/10.1109/5.326413
- [92] Douglas E. Sturim, Pedro A. Torres-Carrasquillo, and Joseph P. Campbell. 2016. Corpora for the Evaluation of Robust Speaker Recognition Systems. In Interspeech 2016, Vol. 08-12-September-2016. ISCA, ISCA, 2776–2780. https://doi.org/10.21437/Interspeech.2016-1609
- [93] Harini Suresh and John Guttag. 2021. A Framework for Understanding Sources of Harm throughout the Machine Learning Life Cycle. In EAAMO '21: Equity and Access in Algorithms, Mechanisms, and Optimization. https://doi.org/10.1145/3465416.3483305
- [94] Xu Tan, Tao Qin, Frank Soong, and Tie-Yan Liu. 2021. A Survey on Neural Speech Synthesis. (6 2021). http://arxiv.org/abs/2106.15561
- [95] TD Personal Banking. [n. d.]. Voice Print System Privacy Policy. https://www.td.com/ca/products-services/investing/td-direct-investing/tradingplatforms/voice-print-system-privacy-policy.jsp
- [96] Thomas Heath. 2016. This employee ID badge monitors and listens to you at work except in the bathroom. https://www.washingtonpost.com/ news/business/wp/2016/09/07/this-employee-badge-knows-not-only-where-you-are-but-whether-you-are-talking-to-your-co-workers/
- [97] Ehsan Variani, Xin Lei, Erik McDermott, Ignacio Lopez Moreno, and Javier Gonzalez-Dominguez. 2014. Deep neural networks for small footprint text-dependent speaker verification. In 2014 IEEE international conference on acoustics, speech and signal processing (ICASSP). IEEE, 4052–4056.
- [98] Dong Wang and Yang Zhang. [n.d.]. CNSRC 2022 Evaluation Plan; CNSRC 2022 Evaluation Plan. Technical Report. http://cnceleb.org
- [99] Zhizheng Wu, Tomi Kinnunen, Nicholas Evans, and Junichi Yamagishi. 2014. ASVspoof 2015: Automatic Speaker Verification Spoofing and Countermeasures Challenge Evaluation Plan. Technical Report. http://www.spoofingchallenge.org
- [100] Junichi Yamagishi, Massimiliano Todisco, Md Sahidullah, Héctor Delgado, Xin Wang, Nicholas Evans, Tomi Kinnunen, Kong Aik Lee, Ville Vestman, and Andreas Nautsch. [n. d.]. ASVspoof 2019: Automatic Speaker Verification Spoofing and Countermeasures Challenge Evaluation Plan. ([n. d.]).
- [101] Shu-wen Yang, Po-Han Chi, Yung-Sung Chuang, Cheng-I Jeff Lai, Kushal Lakhotia, Yist Y. Lin, Andy T. Liu, Jiatong Shi, Xuankai Chang, Guan-Ting Lin, Tzu-Hsien Huang, Wei-Cheng Tseng, Ko-tik Lee, Da-Rong Liu, Zili Huang, Shuyan Dong, Shang-Wen Li, Shinji Watanabe, Abdelrahman Mohamed, and Hung-yi Lee. 2021. SUPERB: Speech processing Universal PERformance Benchmark. (2021). http://arxiv.org/abs/2105.01051
- [102] Hossein Zeinali, Kong Aik Lee, Jahangir Alam, and Lukas Burget. 2020. Short-duration Speaker Verification (SdSV) Challenge 2021: the Challenge Evaluation Plan. Technical Report. 1–13 pages. http://arxiv.org/abs/1912.06311
- [103] Thomas Fang Zheng and Lantian Li. 2017. Robustness-Related Issues in Speaker Recognition.

About Voice: A Longitudinal Study of Speaker Recognition Dataset Dynamics

A APPENDIX

A.1 Supplementary Figures for Section 4 - Research Approach

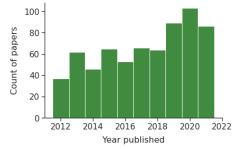


Fig. 6. Histogram of papers published at Interspeech over the past decade and analyzed in this study.

A.2 Supplementary Figures for Section 5.1 - Community Adoption of Speaker Recognition Datasets

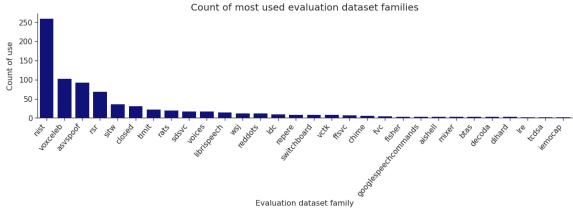
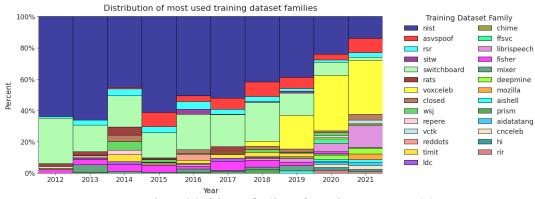
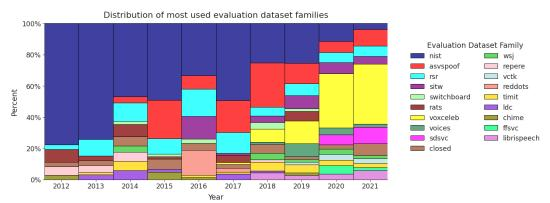


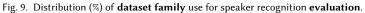
Fig. 7. Histogram showing the count of most used evaluation dataset families between 2012 and 2021.



A.3 Supplementary Figures for Section 5.3 - Dataset Attributes

Fig. 8. Distribution (%) of dataset family use for speaker recognition training.





Year	Published papers	1 evaluation dataset only	1 VoxCeleb dataset only	VoxCeleb1 - test only
2012	37	26 (70%)	-	-
2013	62	46 (74%)	-	-
2014	46	33 (72%)	-	-
2015	65	55 (85%)	-	-
2016	53	39 (74%)	-	-
2017	66	47 (71%)	1	-
2018	64	40 (63%)	4 (6%)	2 (3%)
2019	89	59 (66%)	15 (17%)	11 (12%)
2020	103	75 (73%)	22 (21%)	13 (13%)
2021	86	55 (64%)	10 (12%)	7 (8%)

Table 3. Most speaker recognition studies evaluate their models on a single dataset. A large number of studies evaluate on only one dataset from the VoxCeleb family, or even only on VoxCeleb1 - test.

20

Name and Year	Development Data	Add. Dev. Data	Test Data
1996 SR Benchmark	SWB-1	X	SWB-1
1997 SR Benchmark	1996 Development & Evaluation Data	X	SWB-2 Phase-1
1998 SR Benchmark	1997 Evaluation Data	x	SWB-2 Phase-2
1999 SR Benchmark	1998 Evaluation Data	X	SWB-2 Phase-3
2000 NIST SRE	1999 Evaluation Data & Callhome Corpus & SWB-1	x	SWB-2 Phases 1 & 2 & AHUMADA Corpus & Callhome Corpus
2001 NIST SRE	2000 Development Data & SWB-2 Phase 4 & SWB-1	x	2000 Evaluation Data & SWB-2 Phase 4 & SWB-1
2002 NIST SRE	2001 Evaluation Data & FBI Voice Dataset	×	SWB Cellular Corpus Part 2, SWB-2 Phases 2 & 3 & SWB & CallHome and CallFriend Corpora
2003 NIST SRE	2002 Evaluation Data	×	SWB Cellular Part 2, SWB-2 Phases 2 & 3
2004 NIST SRE	2003 Evaluation Data & SWB-1	\checkmark	Mixer
2005 NIST SRE	2004 Evaluation Data & SWB-1	\checkmark	Mixer
2006 NIST SRE	2004 Evaluation Data & 2005 Evaluation Data & SWB-1	\checkmark	Mixer 1, 2 & 3
2008 NIST SRE	All previous NIST SRE evaluation data & interview speech	\checkmark	Mixer 5
2010 NIST SRE	All previous NIST SRE evaluation data & high/low vocal effort speech	\checkmark	Mixer 6
2012 NIST SRE	All previous NIST SRE data	\checkmark	n.a.
	Fixed training condition: Call My Net Corpus		
2016 NIST SRE	& all previous NIST SRE data & SWB corpora	(√)	Call My Net
	& Fisher corpus Fixed training condition: 1996–2008 NIST SRE Data & 2010 NIST SRE & Follow-up Data &		
2018 NIST SRE	2012 NIST SRE Test Set & 2016 NIST SRE Development & Test Set & Comprehensive SWB & Comprehensive Fisher English & Mixer 6 & 2018 NIST SRE Development Set	(√)	Call My Net 2 & Video Annotation for Speech
2019 NIST SRE		(√)	Call My Net 2 & Video Annotation for Speech Technology
2021 NIST SRE	Fixed training condition: NIST SRE CTS Superset & 2016 NIST SRE EValuation Set & 2021 NIST SRE Development Set & JANUS Multimedia Dataset & VoxCeleb	(√)	WeCanTalk corpus

About Voice: A Longitudinal Study of Speaker Recognition Dataset Dynamics

Table 4. Overview of development and evaluation data provided by the NIST Speaker Recognition Evaluation (SRE). We display whether participating sites were allowed to use additional data for development (X: no additional data was allowed, \checkmark : additional data allowed in the open condition).

Abbreviations

LDC: Linguistic Data Consortium in consultation with Lincoln Laboratory

NIST: National Institute for Standards and Technology

SID: Speaker Identification research community

FBI: United States Federal Bureau of Investigation

DOD: United States Department of Defense

ITIC: Intelligence Technology Innovation Center

Shorthand Dataset name	- Switchboard Credit Card [28]	SWB-1 Switchboard-1 Release 2 [29]	SWB-2 Phase I Switchboard-2 Phase I [31]	SWB-2 Phase II Switchboard-2 Phase II [33]	SWB-2 Phase III Switchboard-2 Phase III Audio [32]	- Switchboard Cellular Part 1 Audio [34]	- Switchboard Cellular Part 2 Audio [35]
Authors	John J. Godfrey, Ed Holliman	John J. Godfrey, Edward Holliman	David Graff, Alexandra Canavan, George Zipperlen	David Graff, Kevin Walker, Alexandra Canavan	David Graff, David Miller, Kevin Walker	David Graff, Kevin Walker, David Miller	David Graff, Kevin Walker, David Miller
Link	https://catalog.ldc. upenn.edu/LDC93S8	https://catalog.ldc. upenn.edu/LDC97S62	https://catalog.ldc.upenn. edu/LDC98S75	https://catalog.ldc.upenn. edu/LDC99S79	https: //catalog.ldc.upenn. edu/LDC2002S06	https://catalog.ldc.upenn. edu/LDC2001S13	https://catalog.ldc.upenn. edu/LDC2004S07
Collection time frame		1991-2	1996	1997	1997-8	1999-2000	2000
Collected by Sponsored by		Texas Instruments DARPA	LDC DOD	LDC DOD	LDC -	LDC -	LDC -
Year released	1993	1992-3 (1997 re-released)	1998	1999	2002	2001	2004
Recording device		, I	phones with different (ANI) codes	phones with different (ANI) codes	a variety of telephone (land line) handsets	The Switchboard cellular collection focused primarily on GSM cellular phone technology	cellular phone technology of all service types
Project(s)	NIST SRE	EARS, GALE, Hub5-LVCSR, NIST SRE	EARS, GALE, NIST SRE, SID	EARS, GALE, NIST SRE, SID	SID, GALE, EARS, NIST SRE	SID, GALE, EARS, NIST SRE	SID, GALE, EARS, NIST SRE
Application(s)	speech recognition	speaker identification, speech recognition	speaker identification	speaker identification	speaker identification	speaker identification	speaker identification, language identification
Total speakers	69	543	657	679	640	254	419 6
Total utterances	35 two-sided conversations	2,400 two-sided telephone conversations	3,638 two-sided 5-minute telephone conversations	4,472 two-sided five-minute telephone conversations	2,728 two-sided five-six minute calls	2,728 two-sided five-six minute calls	2,020 two-sided five-six minute calls; or 4,040 sides (2,950 cellular)
Total length	227 minutes	260 hours	na	na	222 hours	109 hours	200 hours
# females	33	241	358	352	348	125	2405 (samples)
# males	36	302	299	327	262	129	1635 (samples)
Manual auditing metadata	echo, static	echo, static, background data	ecno/crosstark, background noise, distortion	ecno/crosstalk, background noise, distortion	ecno/crosstalk, background noise, distortion	channel quality, background noise	channel quality, background noise
Transcribed	Yes	Yes	No	No	No	No	No
Speaker attributes (metadata categories)	sex, year born, dialect area, education level	sex, year born, dialect area, education level	age, sex, years of completed education, country of birth, city and state where raised	age, sex, years of completed education, country of birth, city and state where raised	age, sex, years of completed education, country of birth, city and state where raised	age, sex, years of completed education, country of birth, city and state where raised	age, sex, years of completed education, country of birth, city and state where raised

Table 6. Overview of relevant attributes of the Switchboard datasets.

Dataset name Mixer 1 [17]	Mixer 1 [17]	Mixer 2 [16]	Mixer 3 [19]	Mixer 4 and 5 ¹² [19]	Mixer 6 ¹³ [9]
Authors	Christopher Cieri, Joseph P. Campbell, Hirotaka Nakasone, David Miller, Kevin Walker	Christopher Cieri, Walt Andrews, Joseph P. Campbell, George Doddington, Jack Godiry, Shudong Huang, Mark Liberman, Alvin Martin, Hinatka Nakasone, Mark Przybocki, Kevin Walker	Christopher Cieri, Linda Corson, David Graff, Kevin Walker	Linda Brandschain, Kevin Walker, David Graff, Christopher Cieri, Abby Neely, Nikol Mirghaford, Barbara Peskin, Jack Godfrey, Stephanie Strassel, Fred Goodman, George R, Doddington, Mike King	Linda Brandschain, David Graff, Kevin Walker, Christopher Cieri
Link				https: //catalog.ldc.upenn.edu/LDC2020S03	https: //catalog.ldc.upenn.edu/LDC2013S03
Collection time frame	2003 - 2004	overlapping with Mixer 2	collected for NIST SRE 2006	2007	2009 - 2010
Collected by	LDC	LDC, Lincoln Laboratory, NIST, SID	LDC	LDC, International Computer Science Institute (ICSI)	LDC
Sponsored by Year released	FBI -	FBI, DOD, ITIC after 2006	1 1	- 2020	2013
Recording device	a variety of phone handsets and multichannel sensors	a variety of phone handsets and 8 different microphones	a variety of phone handsets	variety of phone handsets and 14 different microphones	a variety of phone handsets, 15 different microphones, two different cell phones
Data source	conversational telephone speech	conversational telephone speech	conversational telephone speech	conversational telephone speech and interviews	conversational telephone speech and interviews
Project(s) Application(s)	MIXER, NIST SRE speaker recognition	MIXER, NIST SRE speaker recognition	speaker recognition	MIXER, NIST SRE speaker identification	MIXER, NIST SRE speaker identification
Languages	Arabic, Mandarin, Russian, Spanish, English	Arabic, Mandarin, Russian, Spanish, English	Bengali, 4 dialects of Chinese, 3 dialects of English, Farsi, Hindi, Italian, Japanese, Korean, Russian, Spanish,	English	English
Total speakers	1402	-	tagatog, 111at, Uruu, and Victuaniese 3918	616	594
Total utterances	15,254 total conversational sides (7627 calls)		19,951 calls	2,568 recordings made via the public telephone network and 2,152 sessions of multiple microphone recordings in office-room settines	4,410 recordings made via the public telephone network and 1,425 sessions of multiple microphone recordings in office-room settings
Total length # females	- 58% female speakers			14,185 hours	15,863 hours
# males Manual	42% male speakers		1		
auditing metadata	Yes	Yes	1	Yes	1
Transcribed	Transcript Reading	Transcript Reading		Yes	Transcript Reading
Speaker attributes (metadata categories)		general demographics of speakers		sex, year on bruth, years of tormal education, highest education degree earned, year in which highest degree was seared, educational continuity, age when English was learned, native language, other languages, occupation, place of birth, country where raised, state where raised, right, where raised, ethnicity, smoker status, height, weight, mother's place of birth, mother's place of raising, mother's motive 's place of raising, ather's nutive language, outher's place of birth, father's place of birth, father's place of birth father's place of birth father's vears of formal education formal education	education, highest education degree earned, year in which highest education degree earned, year in which highest degree was eamed, educational continuity, age when English was learned, native language, other languages, occupation, place of birth, country where raised, ethnicity, smoker status, height, weight, mother's place of birth, weight, nucher's place of faiting, mother's native language, mother's vears of formal education, father's place of birth, father's place of native language, father's vears of formal education and education

Table 8. Overview of relevant attributes of the Mixer Phases. Information on Phase 2 is limited as it was overlapping with Phase 1.