

Lightweight Hybrid Video Compression Framework Using Reference-Guided Restoration Network

Hochang Rhee¹, Seyun Kim², Nam Ik Cho¹

¹Seoul National University, Seoul, Korea

¹Dept. of Electrical and Computer Engineering, INMC

²Gauss Labs Inc.

hochangispl@gmail.com, seyun.kim@gausslabs.ai, nicho@snu.ac.kr

Abstract

Recent deep-learning-based video compression methods brought coding gains over conventional codecs such as AVC and HEVC. However, learning-based codecs generally require considerable computation time and model complexity. In this paper, we propose a new lightweight hybrid video codec consisting of a conventional video codec (HEVC or VVC), a lossless image codec, and our new restoration network. Precisely, our encoder consists of a conventional video encoder and a lossless image encoder, transmitting a lossy-compressed video bitstream along with a losslessly-compressed reference frame. The decoder is constructed with corresponding video/image decoders and a new restoration network, which enhances the compressed video in two-step processes. In the first step, a network trained with a video dataset restores the details lost by the conventional encoder. Then, we further boost the video quality with the guidance of a reference image, which is a losslessly compressed video frame. The reference image provides video-specific information, which can be utilized to better restore the details of a compressed video. Experimental results show that when the HEVC is employed as a baseline in our framework, the overall coding gain is comparable to recent top-tier neural codecs while requiring much less encoding time and lower complexity. When combined with the VVC, our method brings significant gain over the VVC, thus achieving state-of-the-art coding performance.

1. Introduction

Despite the development of efficient communication hardware and protocols, it is still hard to meet the bandwidths for transmitting the ever-increasing number of videos. Hence, better and better video compression is required to transmit the increasing number of videos, along

with the growing frame sizes and rates. For efficient use of limited bandwidth, finding a balance between video quality and transmission rate is important. In the mathematical term, this is expressed as a rate-distortion trade-off $R + \lambda D$, where R and D denote bitrate and distortion, respectively, and λ represents a balancing parameter.

Deep learning has been adopted to enhance the performances of computer vision and image processing tasks, including video compression. Some recent video compression methods [1, 13, 17–20, 25, 31, 33, 38] maintain the predict-transform architecture of the conventional methods, where they replace the hand-crafted modules with powerful deep neural networks (DNNs). The generalizability and expressive abilities of DNNs are utilized to generate precise motion vectors and compact transforms. These methods are optimized to directly minimize $R + \lambda D$ and achieve superior performance compared to conventional codecs. Although they show impressive performance in terms of the RD curve, they usually require large networks and considerably long computation times for encoding and decoding. For instance, the state-of-the-art method C2F [19] requires about 20 times more decoding time on a GPU than the HECV on a CPU. Also, existing deep-learning methods [20, 25, 33] use complex components such as optical flow and non-local attention, impeding efficient implementation and practical use.

Therefore, in this work, we propose a novel hybrid framework illustrated in Fig. 1, where the encoder is a joint of a conventional video encoder and a lossless image encoder, and the decoder consists of corresponding decoders and a deep restoration network. As shown, the encoder transmits two bitstreams of 1) HEVC or VVC-compressed video and 2) losslessly compressed reference image, which is usually the first frame of a given video shot or selected frame(s). The decoder reconstructs the compressed video and the reference image using the corresponding decoders. Then, the restoration network is applied to enhance the

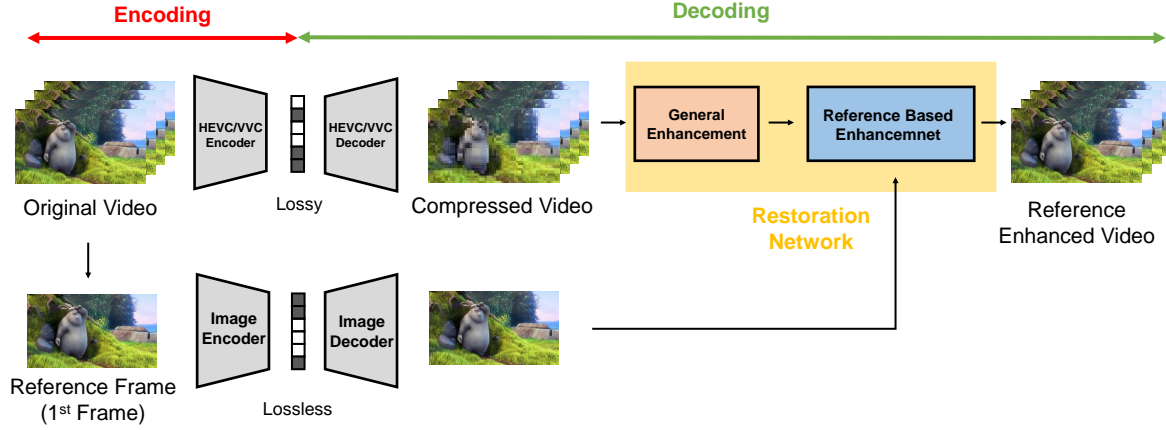


Figure 1. The framework of the proposed method. In the encoding step, the original video is initially compressed using HEVC or VVC. In addition, we losslessly encode a reference frame, which is the first frame or other selected frames of the original video. The decoder receives the conventional compressed video and passes it to the restoration network, which performs a two-step enhancement. The first step restores the video based on the learning from training data, while the second step utilizes the reference frame for video-wise enhancement.

quality of the compressed video. In the enhancement process, the reference image provides video-specific information for better restoring the details.

The restoration network enhances the video in two steps. In the first step, we train a network to learn and restore the details lost by the video encoder. Relying on the generalization power of a DNN trained by a video dataset, we recover the details lost by the conventional codec. This step can be considered a compression artifact reduction network like [21, 39, 48, 49, 54]. However, the first step has the limitation that the restoration is based on general datasets and does not utilize any video-specific information. Hence, we further enhance the video with the guidance of a reference image. The reference image is an uncompressed frame, which drives the enhancement process to be video-specific, leading to improved restoration for both background and textures. To better utilize the reference image, we let the network derive a confidence map indicating which pixels to use for the enhancement. Through the confidence map, we can efficiently exclude parts of the reference image that are uncorrelated to the current frame, *i.e.*, components that may rather increase the distortion due to the misguided information.

In contrast to prior works that require complex structures, the proposed method requires only simple convolutional neural networks (CNNs) for restoration and a single deformable convolution [9] to align the features of the current and reference frame. Experiments show that the proposed method achieves comparable performance for high-resolution benchmarks while requiring practical decoding times when the HEVC is employed in Fig. 1. For the case of using the VVC, we still obtain significant coding gains over the VVC, leading to higher performance compared to

other neural codecs. In summary, the main contributions are as follows:

- We propose a novel hybrid video compression method, consisting of a conventional video codec, a lossless image codec, and a reference-guided restoration network.
- The compressed video is enhanced in a two-step procedure, where the first step restores the details lost by conventional video encoding, and the second step uses video-specific information from the reference image for further enhancement.
- Our method requires only 38 ms for decoding a 2K frame on NVIDIA 1080 Ti while achieving comparable or better performance than top-tier methods. Hence, we expect our decoder can be performed in real-time on mediocre GPUs. Encoding is also conducted fast on a CPU because we use a hybrid of a conventional video encoder and a lossless image encoder.

2. Related Works

2.1. Learning-based Video Compression

Early learning-based video compression methods [7, 28, 40] proposed to use DNNs in the places of the conventional codec elements, such as intra-prediction, entropy coding, and mode decision. Some recent methods [1, 8, 13, 15, 17–20, 25, 26, 29, 31–33, 35, 36, 38, 47, 51] focused on reducing the temporal redundancy by improving the elements such as motion estimation, motion compensation, and transform. For example, DVC [33] computes the motion vectors and

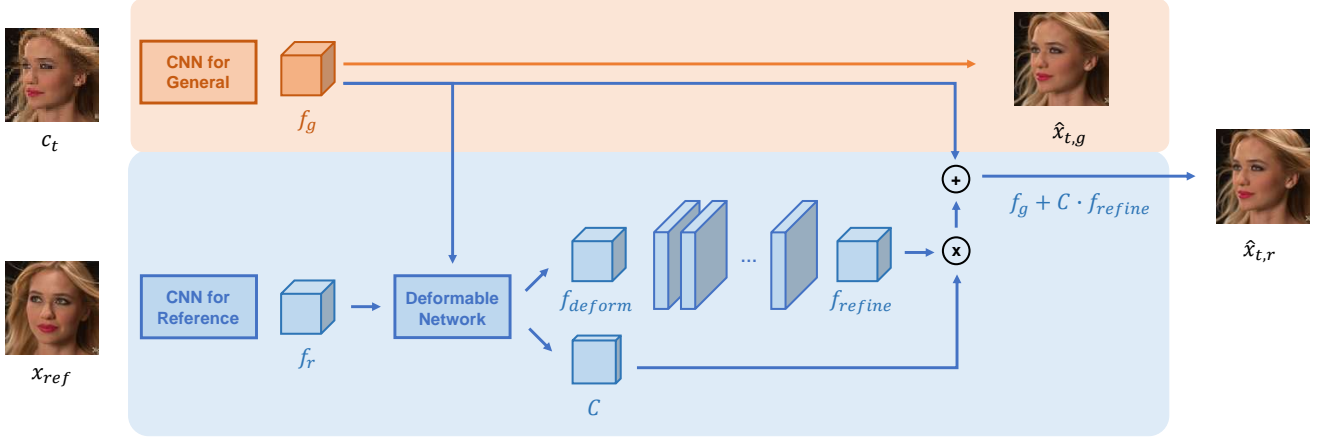


Figure 2. Architecture of the proposed restoration network. The enhancement is progressed in two steps, where the red-colored components indicate the general enhancement (first step) and the blue ones indicate the reference-based enhancement (second step). We receive a compressed frame c_t and use the reference frame x_{ref} to generate an enhanced frame $\hat{x}_{t,r}$.

residuals using DNNs in the image space. It adopts existing optical flow networks to obtain precise optical flows, leading to accurate motion vectors. FVC [20] is an improved work of DVC, where the intermediate components are computed in the feature space rather than the image space. It utilizes stacks of deformable convolution and non-local attention to align the frames. C2F [19] enhances the motion compensation by processing in a coarse to fine manner. It introduces hyperprior-guided mode prediction schemes that can predict the optimal coding modes. Although these works achieve improved performance compared to conventional codecs, they need significantly large encoding/decoding times on GPUs since they require expensive components and large network models.

2.2. Video Compression Artifact Reduction

Video compression artifact reduction aims to recover high-quality videos from low-quality compressed videos. They are usually post-processing methods on the decoder side, without modifying the codecs. Existing methods can be categorized into three groups based on the number of input frames and their domain knowledge: image-based, single-frame, and multi-frame approaches. Image-based approaches [6, 14, 55] improve the quality of each frame without utilizing prior knowledge of video compression algorithms. Single-frame approaches [10, 24, 27, 52] utilize spatial information from a single input frame. Multi-frame methods [11, 12, 16, 34, 48, 49, 53] utilize temporal information by incorporating adjacent frames. Our method is similar to video compression artifact reduction in that we do not modify the conventional codec and only process on the decoder side. However, while artifact reduction methods enhance quality without additional bitrate, our method utilizes external information at an additional cost for better

quality enhancement. Therefore, we compare our method with video compression methods instead of artifact reduction methods.

3. Method

3.1. Overview

Let $\mathbf{x} = \{x_t\}_{t=1, \dots, T}$ denotes an uncompressed video sequence of length T , where x_t indicates the t -th frame. We initially use conventional video codec (HEVC or VVC) to compress the video \mathbf{x} . Then, we add a losslessly compressed reference frame, denoted as x_{ref} . The first frame is typically used as the reference for simplicity, but it can be replaced by others when there is a significant scene change or when the shot is very long. At the decoder, we first use HEVC or VVC decoder to obtain the compressed video sequence $\mathbf{c} = \{c_t\}_{t=1, \dots, T}$. Then we feed the c_t and x_{ref} to the restoration network to generate a visually enhanced frame \hat{x}_t . The overall architecture of the restoration network is illustrated in Fig. 2, which performs the two-step enhancement.

3.2. General Enhancement

The first step of our method, which we refer to as *general enhancement*, corresponds to the red-colored components in Fig. 2. This step enhances the visual quality of the compressed frames by learning the general behavior of HEVC or VVC. We first receive a compressed frame c_t and feed it to a CNN to generate an intermediate feature f_g . The intermediate feature is fed to the decoding CNN to produce an enhanced frame $\hat{x}_{t,g}$. The networks are trained with the L2 loss between the ground truth (uncompressed) frame and the enhanced frame:

$$L_{general} = \|x_t - \hat{x}_{t,g}\|_2. \quad (1)$$

For the training, we compress videos in a dataset using HEVC or VVC and prepare pairs of uncompressed and compressed frames. Through this process, the network learns to restore the details that conventional codecs generally lose.

Most video encoding and restoration method use a set of consecutive frames as input for exploiting temporal correlation. Hence, it would be natural to use several consecutive compressed frames to obtain an enhanced frame. For example, we may design a framework to obtain an enhanced frame $\hat{x}_{t,g}$ from c_{t-1} , c_t , and c_{t+1} as input frames. However, it is necessary to have precise motion information or accurately align the input frames for a successful result, which requires expensive components such as optical flow or non-local attention. Employing these elements requires too much memory and computation cost, and the errors in motion estimation and alignment would rather deteriorate the performance. Hence, we use only a single corresponding compressed frame c_t for obtaining $\hat{x}_{t,g}$, which obviates complex motion compensation systems and error propagation and also adds practicality in computation time.

3.3. Reference based Enhancement

In this section, we give details of the *reference-based enhancement* step, which corresponds to the blue-colored components in Fig. 2. This step aims to enhance the visual quality of a frame based on the provided video-specific information. In general, we utilize the losslessly-compressed first frame of the video as the reference frame x_{ref} . For special cases such as dynamic videos with scene changes, we supply additional reference frames, which will be explained later.

Using the reference image can be both beneficial and problematic. The distortion can be enlarged if irrelevant components from the reference image are used. In this sense, finding the appropriate match between the reference and the current image is essential. For example, previous reference-based super-resolution methods adopted optical flow or non-local attention to derive an explicit dense correspondence map between the images [22, 23]. However, deriving the map is too expensive to be practical for video applications.

Since obtaining a dense correspondence map needs excessive computation, we adopt the deformable convolution, which we believe is suitable for our framework for two reasons. First, there is no burden on the memory capacity since correspondence with only a fixed number of components (e.g., 9 components in the case of 3×3 filters) is found. In addition, whereas explicit matching finds components based on similarity, deformable convolution obtains correspondence based on the contribution to the enhancement. In

other words, deformable convolution finds the best matches that effectively minimize the loss, *i.e.*, compression distortion in our case.

We perform alignment between c_t and x_{ref} with deformable convolution in the feature space. Initially, c_t and x_{ref} are fed to the corresponding CNNs, which generate f_g and f_r , respectively. Then, the deformable network receives f_g and f_r and generates two outputs: enhanced feature f_{deform} and a confidence map C . The confidence map C is introduced to allow the network to exclude uncorrelated components of the reference. Formally, the process of the deformable network is expressed as:

$$o, m = \mathbf{F}(f_g, f_r), \quad (2)$$

$$f_{deform}, C = D(f_g, o, m), \quad (3)$$

where o , m , \mathbf{F} , and D denote offset, modulation mask, stacks of convolution layers, and deformable convolution, respectively. A large receptive field is necessary to find the correspondence between the current and reference frames. Although stacking deformable convolution can be a straightforward solution, this leads to long and unstable training. Hence, instead, we stack the convolution layers to derive the offset and modulation mask to enlarge the receptive field.

After aligning through the deformable network, we refine f_{deform} through a stack of convolution layers to obtain f_{refine} . Then, we use the confidence map derived from Eq. 3 to suppress the weight of the misaligned regions and obtain the final feature as:

$$f_{out} = f_g + C \cdot f_{refine}. \quad (4)$$

Since f_g contains information for restoring details that HEVC or VVC generally removes, f_{refine} only needs to concentrate on utilizing the video-specific information provided from the reference frame. The final feature is fed to the decoding CNN to generate the final prediction $\hat{x}_{t,r}$. The networks are trained with the L2 loss between the ground truth and the enhanced frame:

$$L_{ref} = \|x_t - \hat{x}_{t,r}\|_2. \quad (5)$$

We freeze the networks of the first step when training the reference-based enhancement. This further constrains the networks of the second step to focus on using video-specific information and not consider the behavior of HEVC or VVC. It will be shown that proceeding in this two-step procedure shows superior performance compared to training all the networks together.

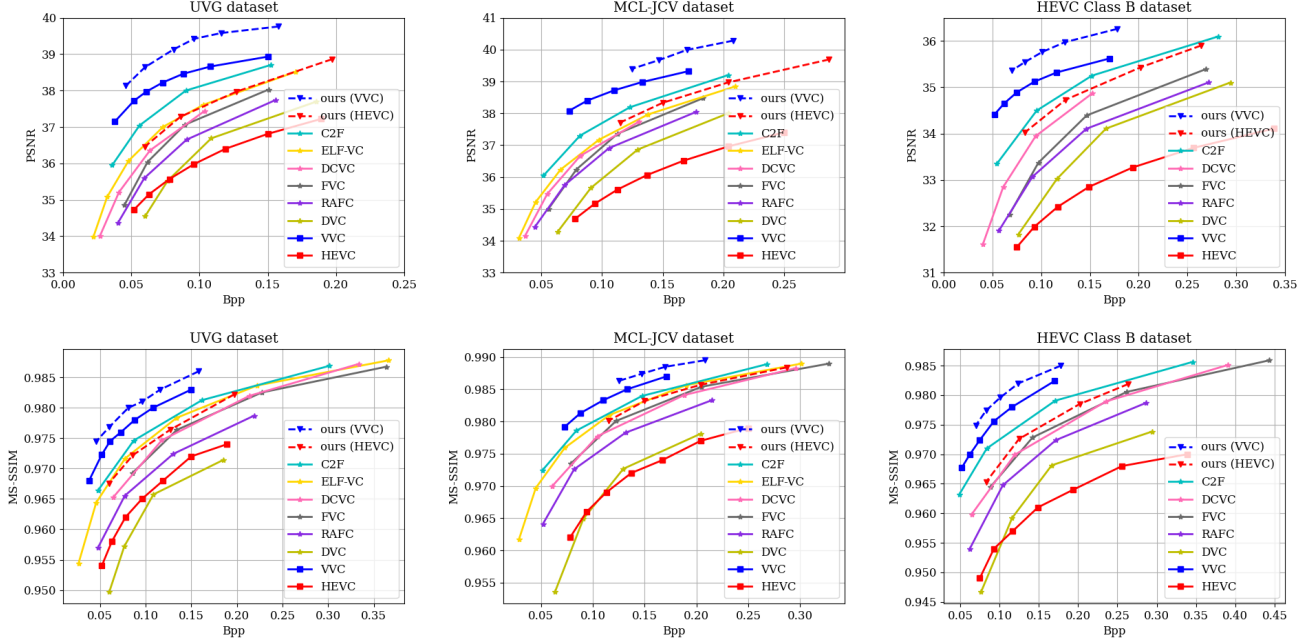


Figure 3. RD curves of PSNR and MS-SSIM on UVG, MCL-JCV, and HEVC Class B datasets.

3.4. Multiple Reference Frame

In our framework, we typically use the uncompressed first frame as the reference. This method shows great strength for static videos, as the reference frame contributes significantly to the enhancement throughout the entire video. However, the impact of the reference frame is less significant in the case of dynamic videos, particularly in the later parts of the video. In this case, using an additional reference frame at the cost of extra bits is worthwhile from the perspective of RD curve. However, to determine when to supply a new reference frame, we need to answer two questions: 1) which videos benefit from additional reference frames, and 2) at which frame should the new reference frame be supplied? We resolve the aforementioned questions by applying a video scene cut detection tool, PySceneDetect [5]. We use PySceneDetect to identify dynamic videos with a scene change and supply a new reference frame at the point of the scene change. In this case, reference frames can contribute throughout the whole video.

4. Experiments

4.1. Experimental Setup

Evaluation Dataset We validate our method on three 2K resolution benchmark datasets, UVG [37], MCL-JCV [43], and HEVC Class B [41]. The UVG (Ultra Video Group) dataset consists of 7 videos, each containing 600 frames except for the one having 300 frames. The MCL-JCV con-

sists of 30 videos, where each consists of approximately 150 frames. Note that a large portion of videos in UVG is static, whereas MCL-JCV contains a portion of dynamic scenes. HEVC Class B contains 5 videos consisting of 240 to 600 frames.

Evaluation Metric We adopt PSNR and MS-SSIM [44] for evaluating video quality, which are commonly used metrics in image/video compression. For evaluating the rate, we use *bits per pixel* (bpp).

Training We train our network with Vimeo-90K dataset [50], which provides 89,800 video clips, each containing seven frames. In addition, we use MCL-JCV and HEVC Class B as additional training sets when evaluating for UVG. In the same context, we use UVG and HEVC Class B as extra data for MCL-JCV and so on. We randomly extract a patch of size 256×256 and apply data augmentation during training. We apply rotation and flipping as augmentation. AdamW optimizer [30] is used for the training with a learning rate of 1×10^{-4} . We set the batch size as four and train over five epochs, each for the first and second steps. The training takes 48 hours and 72 hours respectively for the first and second steps when trained on a GeForce RTX 2080 Ti.

Implementation Detail Since our method is a restoration task, maintaining the image resolution is favorable. Hence, we use only fully convolutional layers and exclude components that downscale the resolution, such as pooling and strided convolution. For the HEVC, we use *ffmpeg* under

Table 1. BDBR(%) results when compared with HEVC *medium* setting. Negative values indicate the bit-rate saving compared to HEVC.

Method	FVC	DCVC	ELF-VC	C2F	Ours (HEVC / VVC)
UVG	-36.72	-42.72	-51.54	-64.78	-54.27 / -90.06
MCL-JCV	-46.22	-51.03	-54.61	-64.29	-58.54 / -98.98
HEVC Class B	-50.67	-59.78	-	-75.38	-74.27 / -95.60

the *medium* setting. For the VVC [4], we use VVenC [45] and VVdeC [46] which are fast and efficient H.266/VVC software implementations. We use VVC under the *medium* setting. For the compression of the reference image, we adopt a fast and efficient image codec JPEG-XL [2]. Further details of the network architecture, *ffmpeg* command line, VVenC/VVdeC command line, and PySceneDetect [5] parameters are provided in the Supplementary Material.

4.2. Compression Result

In this section, we compare our method with the state-of-the-art methods including, C2F [19], ELF-VC [38], DCVC [25], RAFC [17], FVC [20], and DVC [33]. Conventional codecs include HEVC [41] and VVC [4], where the preset is set as *medium*. Regarding side information for sending a losslessly compressed reference, it needs an average of 5.30 bpp for an image, which is 0.0088 bpp for a 600-frame video.

Fig. 3 presents the RD curves for the benchmark datasets. When applied to VVC, our method shows the best performance on all datasets in terms of PSNR/MS-SSIM. When applied to HEVC, our method improves the coding performance to be comparable to the second-best neural codec ELF-VC. For the RD curves regarding MS-SSIM, we fine-tune our networks with the MS-SSIM loss. The MS-SSIM results show a similar trend to that of PSNR, demonstrating that our method performs the best when applied to VVC and is comparable to other neural codecs when applied to HEVC. Table 1 provides the results of BDBR [3] compared to HEVC. We can observe that our method is comparable to others when applied to the HEVC and also brings large performance gains when applied to the VVC. In the case of HEVC, although our method is the second-best, it offers advantages regarding running time and model size, which will be explained in the next section.

4.3. Running Time and Model Complexity

In Table 2, we report the encoding/decoding times, model parameters, and GPU settings for various video compression methods. The times are measured for a 2K video with the bpp around 0.2. We measure the time of our method on NVIDIA 1080 Ti to demonstrate that our fast speed does not come from strong GPU powers. As can be seen, our method requires only 38 / 54 ms for decoding, which includes the time for the HEVC / VVC decoder (13 / 29 ms), reference frame decoding (2 ms), and

Table 2. Comparison of encoding/decoding time, model parameter, and GPU for video codecs. * indicates that the time was measured in CPU. The model parameter is left blank if it was not stated in the corresponding paper.

Method	Encoding Time (ms)	Decoding Time (ms)	Parameter (M)	GPU
HEVC [41]	71*	13*	-	-
VVC [4]	2629*	29*	-	-
DVC [33]	667	460	11	1080 Ti
FVC [20]	-	548	26	2080 Ti
DCVC [25]	-	857	-	P40
ELF-VC [38]	200	83	11	Titan V
C2F [19]	-	293	-	2080 Ti
Ours (HEVC)	86*	38	3.7	1080 Ti
Ours (VVC)	2644*	54	3.7	1080 Ti

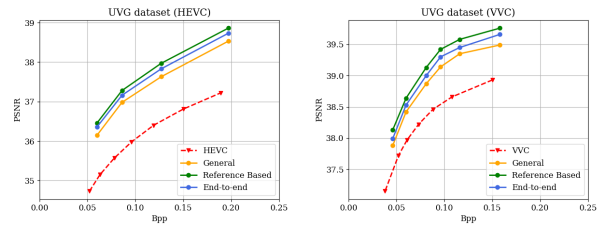


Figure 4. Result of each step in our method applied to HEVC and VVC. The results are evaluated for the UVG dataset. *End-to-end* refers to a one-step enhancement method, where all the networks are trained simultaneously.

the restoration network (23 ms). Decoding the reference frame using JPEG-XL actually requires 0.64 s, but since its decoding needs to be performed only once for a given video shot, the running time becomes negligible as the shot length gets longer. In this case, we assume a 300-frame video and measure the reference frame decoding time.

Our method is the fastest among the learning-based methods while requiring the least model parameter. Regarding the decoding time, our method is 7.7 / 5.4 times faster than the state-of-the-art method C2F and achieves 26 / 18 FPS, which is near real-time. Nevertheless, our method only requires a model size of 3.7 M, which is 3 times smaller than the ELF-VC (11 M). Whereas previous methods introduce heavy models to reduce the temporal redundancy, we leave this complex procedure to conventional codecs. Our method can solely focus on restoration, which can be designed without heavy and complicated components.

4.4. Step Analysis

In this section, we analyze the contribution of each step in our method as summarized in Fig. 4. Our analysis shows that the general enhancement of our method provides an average gain of 1.27 dB and 0.50 dB compared to HEVC and VVC for UVG. Compared to HEVC, the impact of general enhancement is reduced in the case of VVC, likely due to

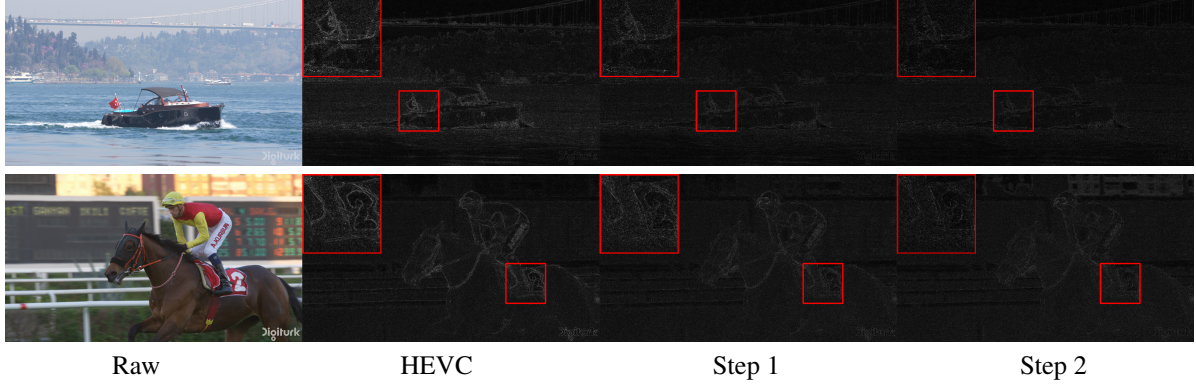


Figure 5. Each row shows the results in the following order: raw, residuals of HEVC compressed, general-enhanced, and reference-based enhanced frames. In the case of compressed frames, the residual from the raw frame is presented for better understanding. The difference is scaled for better visualization. Best viewed in PDF version.




Figure 6. Visualization of the reference frame, one of the input frames, and confidence map. The first and second rows show the cases when a relevant reference frame is provided. The third row shows when an irrelevant reference is given. Best viewed in PDF version.

VVC’s already strong baseline performance. Compared to general enhancement, we observe that reference-based enhancement shows an average gain of 0.32 dB and 0.25 dB. It can be inferred that the contribution of the reference frame to the enhancement is similar regardless of the strength of the base conventional codec. In conclusion, we can observe that each step has a valid contribution, where the first step restores most of the details and the second step uses video-specific information for further improvement.

In addition, we demonstrate that our two-step enhancement strategy is effective compared to the end-to-end trained method. The end-to-end training means that no network is frozen, and all the networks are trained with the loss of $L = L_{general} + L_{ref}$. Considering the result of the end-to-end training in Fig. 4, we observe a 0.12 dB and 0.13 dB performance drop compared to our full model. We interpret that freezing networks allow each step to focus on their function, *i.e.*, the general enhancement enhances a frame based on the property of HEVC / VVC, and the reference-

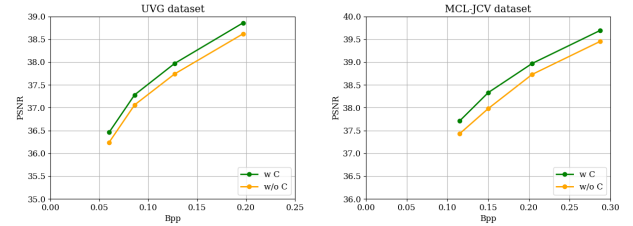


Figure 7. Ablation study on the confidence map. Results are reported for UVG and MCL-JCV datasets when our method is applied to HEVC.

based enhancement does on the video-specific information.

Fig. 5 presents the visualization result of each step. It can be seen that HEVC usually removes information near edges and textures. Learning the behavior of HEVC from a video dataset, the first step of our method significantly reduces the overall distortion, especially in the texture areas. Finally, the distortion is further decreased when the network is supplied with a reference frame in the second step.

4.5. Confidence Map

Fig. 6 visualizes the confidence map given the reference and input frame. The first and second rows exhibit the cases when the reference and input frame have relevant features. It should be noted that the confidence map is not a similarity map, *i.e.*, the purpose of the confidence map is not to find and indicate relevant contents. Instead, its role is to specify components that can benefit from video-specific information. We can observe that the confidence map generally has high values near edges and low values in smooth regions. Hence, the video-specific information highly contributes to enhancing edges instead of smooth regions. This is reasonable since the information of smooth regions is not much lost during compression; therefore, not much is left for the reference frame to restore. The third row of Fig. 6 shows the case when the reference and input frame have irrelevant fea-

Table 3. Comparison of the alignment methods. PSNR is evaluated for the UVG dataset on 0.2 bpp, and the decoding time is measured for a 2K video.

Method	PSNR (dB)	Parameters (M)	Decoding Time (ms)
Optical Flow [42]	38.59	10.6	55
Non-local Attention [23]	38.78	10.7	98
Deformable Convolution	38.86	3.7	38

tures. In this case, the confidence map suppresses almost all the components since they may provide misguided information. Fig. 7 demonstrates the contribution of the confidence map. It can be easily noticed that employing the confidence map boosts the performance, where an average of 0.23 dB and 0.22 dB is increased.

4.6. Alignment Comparison

In this section, we demonstrate the contribution of deformable convolution by replacing it with non-local attention and optical flow. For the non-local attention, we use C^2 -matching [23], which is designed to alleviate the transformation and resolution gap during the alignment process. For the optical flow, we use the widely used PWC-Net [42], which is fast and efficient. Pretrained models are adopted and fine-tuned for our task. Since non-local attention and optical flow only perform matching and no enhancement is done, we stack additional convolution layers after the matching to perform the enhancement.

The above-mentioned methods are compared in Table 3. PSNR is evaluated for the UVG dataset when the rate is 0.2 bpp. As can be seen, deformable convolution shows superiority in many aspects, specifically the highest PSNR, most minor parameter usage, and the least time consumption. Optical flow shows the lowest performance since matching is operated in the image space, not the feature space. Non-local attention exhibits a slight performance drop despite the computation cost it requires. We conjecture that the performance drop is introduced since the matching is based on similarity. Similar components do not necessarily lead to better enhancement, *i.e.*, it can be rather sub-optimal in terms of distortion minimization.

4.7. Reference Frame Analysis

In Fig. 8, we present the results for two dynamic videos, one with drastic motion and the other with a scene change. We observe that when there is a high correlation between the reference and the current frame, the reference contributes up to 0.4 dB gain. As the correlation decreases, such as in the later parts of the video or after a scene change, the contribution of the reference frame reduces to 0.1 dB. Although minor, the reference frame still contributes to the enhancement of distant frames. We conjecture that although the reference and distant frames have small correlations in contents, the reference still provides information such as

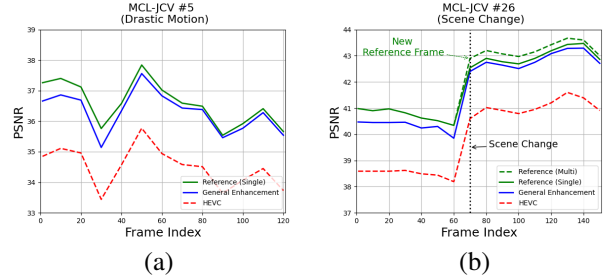


Figure 8. (a) and (b) illustrates the performance for MCL-JCV #5 (video with drastic motion) and MCL-JCV #26 (video with scene change at the 70th frame) respectively.

Table 4. PSNR results when a different reference frame is given. *None* is equivalent to using only general enhancement. *Irrelevant* denotes that a frame from other videos is used as the reference. *Relevant* uses the first frame of the video as the reference.

Reference Frame	UVG	MCL-JCV
None	38.53	39.35
Irrelevant	38.58	39.44
Relevant	38.86	39.69

image characteristics. Fig. 8(b) shows the result for dynamic video with a scene change, where we use additional reference frames in our method. We observe that frames after the scene change significantly benefit from the new reference frame.

In addition, we report the performance when an irrelevant frame is used as the reference frame. Specifically, frames from different videos are used as references. The result is reported in Table 4, where we compare 1) no reference frame (only general enhancement), 2) irrelevant frame, and 3) relevant frame. It can be noticed that using an irrelevant frame is almost equivalent to using no reference frame. Note that the worst possible case of using an irrelevant frame is that the network uses misguided information and rather degrades the visual quality. However, the performance does not drop below *None*, implying that misguided information is not used. This is due to the confidence map, which suppresses the contribution of irrelevant features.

5. Conclusion

We have proposed a novel hybrid video compression framework, which consists of a conventional video codec, a lossless image codec, and a restoration network. The encoding procedure includes the lossy compression of the video and lossless compression of the reference image. During decoding, the restoration network enhances the visual quality of the compressed video in a two-step process. The first step restores the details lost by the conventional codec in general, and the second step utilizes the reference frame for video-specific enhancement. Comprehensive experiments demonstrate that our method achieves comparable or better

performances than top-tier learning-based methods while requiring the shortest decoding time and model complexity.

References

- [1] Eirikur Agustsson, David Minnen, Nick Johnston, Johannes Balle, Sung Jin Hwang, and George Toderici. Scale-space flow for end-to-end optimized video compression. In *Proceedings of the IEEE/CVF Conference on Computer Vision and Pattern Recognition*, pages 8503–8512, 2020. 1, 2
- [2] Jyrki Alakuijala, Ruud van Asseldonk, Sami Boukortt, Martin Bruse, Iulia-Maria Comşa, Moritz Firsching, Thomas Fischbacher, Evgenii Kliuchnikov, Sebastian Gomez, Robert Obryk, et al. Jpeg xl next-generation image compression architecture and coding tools. In *Applications of Digital Image Processing XLII*, volume 11137, page 111370K. International Society for Optics and Photonics, 2019. 6
- [3] Gisle Bjontegaard. Calculation of average psnr differences between rd-curves. *VCEG-M33*, 2001. 6
- [4] Benjamin Bross, Ye-Kui Wang, Yan Ye, Shan Liu, Jianle Chen, Gary J Sullivan, and Jens-Rainer Ohm. Overview of the versatile video coding (vvc) standard and its applications. *IEEE Transactions on Circuits and Systems for Video Technology*, 31(10):3736–3764, 2021. 6
- [5] Brandon Castellano. Pyscenedetect. *Last accessed*, 2022. 5, 6
- [6] Honggang Chen, Xiaohai He, Linbo Qing, Shuhua Xiong, and Truong Q Nguyen. Dpw-sdnet: Dual pixel-wavelet domain deep cnns for soft decoding of jpeg-compressed images. In *Proceedings of the IEEE Conference on Computer Vision and Pattern Recognition Workshops*, pages 711–720, 2018. 3
- [7] Tong Chen, Haojie Liu, Qiu Shen, Tao Yue, Xun Cao, and Zhan Ma. Deepcoder: A deep neural network based video compression. In *2017 IEEE Visual Communications and Image Processing (VCIP)*, pages 1–4. IEEE, 2017. 2
- [8] Zhenghao Chen, Guo Lu, Zhihao Hu, Shan Liu, Wei Jiang, and Dong Xu. Lsvc: A learning-based stereo video compression framework. In *Proceedings of the IEEE/CVF Conference on Computer Vision and Pattern Recognition*, pages 6073–6082, 2022. 2
- [9] Jifeng Dai, Haozhi Qi, Yuwen Xiong, Yi Li, Guodong Zhang, Han Hu, and Yichen Wei. Deformable convolutional networks. In *Proceedings of the IEEE international conference on computer vision*, pages 764–773, 2017. 2
- [10] Yuanying Dai, Dong Liu, and Feng Wu. A convolutional neural network approach for post-processing in hevc intra coding. In *MultiMedia Modeling: 23rd International Conference, MMM 2017, Reykjavik, Iceland, January 4-6, 2017, Proceedings, Part I 23*, pages 28–39. Springer, 2017. 3
- [11] Jianing Deng, Li Wang, Shiliang Pu, and Cheng Zhuo. Spatio-temporal deformable convolution for compressed video quality enhancement. In *Proceedings of the AAAI conference on artificial intelligence*, volume 34, pages 10696–10703, 2020. 3
- [12] Qing Ding, Liquan Shen, Liangwei Yu, Hao Yang, and Mai Xu. Patch-wise spatial-temporal quality enhancement for hevc compressed video. *IEEE Transactions on Image Processing*, 30:6459–6472, 2021. 3
- [13] Abdelaziz Djelouah, Joaquim Campos, Simone Schaub-Meyer, and Christopher Schroers. Neural inter-frame compression for video coding. In *Proceedings of the IEEE/CVF International Conference on Computer Vision*, pages 6421–6429, 2019. 1, 2
- [14] Chao Dong, Yubin Deng, Chen Change Loy, and Xiaoou Tang. Compression artifacts reduction by a deep convolutional network. In *Proceedings of the IEEE international conference on computer vision*, pages 576–584, 2015. 3
- [15] Runsen Feng, Yaojun Wu, Zongyu Guo, Zhizheng Zhang, and Zhibo Chen. Learned video compression with feature-level residuals. In *Proceedings of the IEEE/CVF Conference on Computer Vision and Pattern Recognition Workshops*, pages 120–121, 2020. 2
- [16] Zhenyu Guan, Qunliang Xing, Mai Xu, Ren Yang, Tie Liu, and Zulin Wang. Mfqc 2.0: A new approach for multi-frame quality enhancement on compressed video. *IEEE transactions on pattern analysis and machine intelligence*, 43(3):949–963, 2019. 3
- [17] Zhihao Hu, Zhenghao Chen, Dong Xu, Guo Lu, Wanli Ouyang, and Shuhang Gu. Improving deep video compression by resolution-adaptive flow coding. In *European Conference on Computer Vision*, pages 193–209. Springer, 2020. 1, 2, 6
- [18] Zhihao Hu, Zhenghao Chen, Dong Xu, Guo Lu, Wanli Ouyang, and Shuhang Gu. Improving deep video compression by resolution-adaptive flow coding. In *European Conference on Computer Vision*, pages 193–209. Springer, 2020. 1, 2
- [19] Zhihao Hu, Guo Lu, Jinyang Guo, Shan Liu, Wei Jiang, and Dong Xu. Coarse-to-fine deep video coding with hyperprior-guided mode prediction. In *Proceedings of the IEEE/CVF Conference on Computer Vision and Pattern Recognition*, pages 5921–5930, 2022. 1, 2, 3, 6
- [20] Zhihao Hu, Guo Lu, and Dong Xu. Fvc: A new framework towards deep video compression in feature space. In *Proceedings of the IEEE/CVF Conference on Computer Vision and Pattern Recognition*, pages 1502–1511, 2021. 1, 2, 3, 6
- [21] Hongyue Huang, Ionut Schiopu, and Adrian Munteanu. Frame-wise cnn-based filtering for intra-frame quality enhancement of hevc videos. *IEEE Transactions on Circuits and Systems for Video Technology*, 31(6):2100–2113, 2020. 2
- [22] Yixuan Huang, Xiaoyun Zhang, Yu Fu, Siheng Chen, Ya Zhang, Yan-Feng Wang, and Dazhi He. Task decoupled framework for reference-based super-resolution. In *Proceedings of the IEEE/CVF Conference on Computer Vision and Pattern Recognition*, pages 5931–5940, 2022. 4
- [23] Yuming Jiang, Kelvin CK Chan, Xintao Wang, Chen Change Loy, and Ziwei Liu. Robust reference-based super-resolution via c2-matching. In *Proceedings of the IEEE/CVF Conference on Computer Vision and Pattern Recognition*, pages 2103–2112, 2021. 4, 8
- [24] Yoonsik Kim, Jae Woong Soh, Jaewoo Park, Byeongyong Ahn, Hyun-Seung Lee, Young-Su Moon, and Nam Ik Cho. A

- pseudo-blind convolutional neural network for the reduction of compression artifacts. *IEEE Transactions on circuits and systems for video technology*, 30:1121–1135, 2019. 3
- [25] Jiahao Li, Bin Li, and Yan Lu. Deep contextual video compression. *Advances in Neural Information Processing Systems*, 34:18114–18125, 2021. 1, 2, 6
- [26] Jianping Lin, Dong Liu, Houqiang Li, and Feng Wu. M-lvc: Multiple frames prediction for learned video compression. In *Proceedings of the IEEE/CVF Conference on Computer Vision and Pattern Recognition*, pages 3546–3554, 2020. 2
- [27] Weiyao Lin, Xiaoyi He, Xintong Han, Dong Liu, John See, Junni Zou, Hongkai Xiong, and Feng Wu. Partition-aware adaptive switching neural networks for post-processing in hevcc. *IEEE Transactions on Multimedia*, 22(11):2749–2763, 2019. 3
- [28] Zhenyu Liu, Xianyu Yu, Yuan Gao, Shaolin Chen, Xiangyang Ji, and Dongsheng Wang. Cu partition mode decision for hevcc hardwired intra encoder using convolution neural network. *IEEE Transactions on Image Processing*, 25(11):5088–5103, 2016. 2
- [29] Salvator Lombardo, Jun Han, Christopher Schroers, and Stephan Mandt. Deep generative video compression. *Advances in Neural Information Processing Systems*, 32, 2019. 2
- [30] Ilya Loshchilov and Frank Hutter. Decoupled weight decay regularization. *arXiv preprint arXiv:1711.05101*, 2017. 5
- [31] Guo Lu, Chunlei Cai, Xiaoyun Zhang, Li Chen, Wanli Ouyang, Dong Xu, and Zhiyong Gao. Content adaptive and error propagation aware deep video compression. In *European Conference on Computer Vision*, pages 456–472. Springer, 2020. 1, 2
- [32] Guo Lu, Chunlei Cai, Xiaoyun Zhang, Li Chen, Wanli Ouyang, Dong Xu, and Zhiyong Gao. Content adaptive and error propagation aware deep video compression. In *European Conference on Computer Vision*, pages 456–472. Springer, 2020. 2
- [33] Guo Lu, Wanli Ouyang, Dong Xu, Xiaoyun Zhang, Chunlei Cai, and Zhiyong Gao. Dvc: An end-to-end deep video compression framework. In *Proceedings of the IEEE/CVF Conference on Computer Vision and Pattern Recognition*, pages 11006–11015, 2019. 1, 2, 6
- [34] Guo Lu, Wanli Ouyang, Dong Xu, Xiaoyun Zhang, Zhiyong Gao, and Ming-Ting Sun. Deep kalman filtering network for video compression artifact reduction. In *Proceedings of the European Conference on Computer Vision (ECCV)*, pages 568–584, 2018. 3
- [35] Guo Lu, Tianxiong Zhong, Jing Geng, Qiang Hu, and Dong Xu. Learning based multi-modality image and video compression. In *Proceedings of the IEEE/CVF Conference on Computer Vision and Pattern Recognition*, pages 6083–6092, 2022. 2
- [36] Fabian Mentzer, Eirikur Agustsson, Johannes Ballé, David Minnen, Nick Johnston, and George Toderici. Towards generative video compression. *arXiv preprint arXiv:2107.12038*, 2021. 2
- [37] Alexandre Mercat, Marko Viitanen, and Jarno Vanne. Uvg dataset: 50/120fps 4k sequences for video codec analysis and development. In *Proceedings of the 11th ACM Multimedia Systems Conference*, pages 297–302, 2020. 5
- [38] Oren Rippel, Alexander G Anderson, Kedar Tatwawadi, Sanjay Nair, Craig Lytle, and Lubomir Bourdev. Elf-vc: Efficient learned flexible-rate video coding. In *Proceedings of the IEEE/CVF International Conference on Computer Vision*, pages 14479–14488, 2021. 1, 2, 6
- [39] Jae Woong Soh, Jaewoo Park, Yoonsik Kim, Byeongyong Ahn, Hyun-Seung Lee, Young-Su Moon, and Nam Ik Cho. Reduction of video compression artifacts based on deep temporal networks. *IEEE Access*, 6:63094–63106, 2018. 2
- [40] Rui Song, Dong Liu, Houqiang Li, and Feng Wu. Neural network-based arithmetic coding of intra prediction modes in hevcc. In *2017 IEEE Visual Communications and Image Processing (VCIP)*, pages 1–4. IEEE, 2017. 2
- [41] Gary J Sullivan, Jens-Rainer Ohm, Woo-Jin Han, and Thomas Wiegand. Overview of the high efficiency video coding (hevcc) standard. *IEEE Transactions on circuits and systems for video technology*, 22(12):1649–1668, 2012. 5, 6
- [42] Deqing Sun, Xiaodong Yang, Ming-Yu Liu, and Jan Kautz. Pwc-net: Cnns for optical flow using pyramid, warping, and cost volume. In *Proceedings of the IEEE conference on computer vision and pattern recognition*, pages 8934–8943, 2018. 8
- [43] Haiqiang Wang, Weihao Gan, Sudeng Hu, Joe Yuchieh Lin, Lina Jin, Longguang Song, Ping Wang, Ioannis Katsavounidis, Anne Aaron, and C-C Jay Kuo. Mcl-jcv: a jnd-based h. 264/avc video quality assessment dataset. In *2016 IEEE international conference on image processing (ICIP)*, pages 1509–1513. IEEE, 2016. 5
- [44] Zhou Wang, Eero P Simoncelli, and Alan C Bovik. Multi-scale structural similarity for image quality assessment. In *The Thirty-Seventh Asilomar Conference on Signals, Systems & Computers, 2003*, volume 2, pages 1398–1402. Ieee, 2003. 5
- [45] Adam Wierckowski, Jens Brandenburg, Tobias Hinz, Christian Bartnik, Valeri George, Gabriel Hege, Christian Helmrich, Anastasia Henkel, Christian Lehmann, Christian Stoffers, et al. Vvenc: An open and optimized vvc encoder implementation. In *2021 IEEE International Conference on Multimedia & Expo Workshops (ICMEW)*, pages 1–2. IEEE, 2021. 6
- [46] Adam Wierckowski, Gabriel Hege, Christian Bartnik, Christian Lehmann, Christian Stoffers, Benjamin Bross, and Detlev Marpe. Towards a live software decoder implementation for the upcoming versatile video coding (vvc) codec. In *2020 IEEE International Conference on Image Processing (ICIP)*, pages 3124–3128. IEEE, 2020. 6
- [47] Chao-Yuan Wu, Nayan Singhal, and Philipp Krahenbuhl. Video compression through image interpolation. In *Proceedings of the European conference on computer vision (ECCV)*, pages 416–431, 2018. 2
- [48] Yi Xu, Longwen Gao, Kai Tian, Shuigeng Zhou, and Huyang Sun. Non-local convlstm for video compression artifact reduction. In *Proceedings of the IEEE/CVF international conference on computer vision*, pages 7043–7052, 2019. 2, 3
- [49] Yi Xu, Minyi Zhao, Jing Liu, Xinjian Zhang, Longwen Gao, Shuigeng Zhou, and Huyang Sun. Boosting the performance

of video compression artifact reduction with reference frame proposals and frequency domain information. In *Proceedings of the IEEE/CVF conference on computer vision and pattern recognition*, pages 213–222, 2021. 2, 3

- [50] Tianfan Xue, Baian Chen, Jiajun Wu, Donglai Wei, and William T Freeman. Video enhancement with task-oriented flow. *International Journal of Computer Vision*, 127(8):1106–1125, 2019. 5
- [51] Ren Yang, Fabian Mentzer, Luc Van Gool, and Radu Timofte. Learning for video compression with hierarchical quality and recurrent enhancement. In *Proceedings of the IEEE/CVF Conference on Computer Vision and Pattern Recognition*, pages 6628–6637, 2020. 2
- [52] Ren Yang, Mai Xu, Tie Liu, Zulin Wang, and Zhenyu Guan. Enhancing quality for hevc compressed videos. *IEEE Transactions on Circuits and Systems for Video Technology*, 29(7):2039–2054, 2018. 3
- [53] Ren Yang, Mai Xu, Zulin Wang, and Tianyi Li. Multi-frame quality enhancement for compressed video. In *Proceedings of the IEEE conference on computer vision and pattern recognition*, pages 6664–6673, 2018. 3
- [54] Li Yu, Wenshuai Chang, Qingshan Liu, and Moncef Gabbouj. High-frequency guided cnn for video compression artifacts reduction. In *2022 IEEE International Conference on Visual Communications and Image Processing (VCIP)*, pages 1–5. IEEE, 2022. 2
- [55] Kai Zhang, Wangmeng Zuo, Yunjin Chen, Deyu Meng, and Lei Zhang. Beyond a gaussian denoiser: Residual learning of deep cnn for image denoising. *IEEE transactions on image processing*, 26(7):3142–3155, 2017. 3