Sensing Wellbeing in the Workplace, Why and For Whom? Envisioning Impacts with Organizational Stakeholders

ANNA KAWAKAMI*, Carnegie Mellon University, USA SHREYA CHOWDHARY, Microsoft Research, Canada SHAMSI T. IQBAL, Microsoft Research, USA Q. VERA LIAO, Microsoft Research, Canada ALEXANDRA OLTEANU, Microsoft Research, Canada JINA SUH, Microsoft Research, USA KOUSTUV SAHA, Microsoft Research, Canada

With the heightened digitization of the workplace, alongside the rise of remote and hybrid work prompted by the pandemic, there is growing corporate interest in using passive sensing technologies for workplace wellbeing. Existing research on these technologies often focus on understanding or improving interactions between an individual user and the technology. Workplace settings can, however, introduce a range of complexities that challenge the potential impact and in-practice desirability of wellbeing sensing technologies. Today, there is an inadequate empirical understanding of how everyday workers—including those who are impacted by, and impact the deployment of workplace technologies—envision its broader socio-ecological impacts. In this study, we conduct storyboard-driven interviews with 33 participants across three stakeholder groups: organizational governors, AI builders, and worker data subjects. Overall, our findings describe how workers envisioned wellbeing sensing technologies may lead to cascading impacts on their broader organizational culture, interpersonal relationships with colleagues, and individual day-to-day lives. Participants anticipated harms arising from ambiguity and misalignment around scaled notions of "worker wellbeing", underlying technical limitations to workplace-situated sensing, and assumptions regarding how social structures and relationships may shape the impacts and use of these technologies. Based on our findings, we discuss implications for designing worker-centered data-driven wellbeing technologies.

Additional Key Words and Phrases: workplace wellbeing, sensing technologies, impacts, harms, stakeholders

ACM Reference Format:

Anna Kawakami, Shreya Chowdhary, Shamsi T. Iqbal, Q. Vera Liao, Alexandra Olteanu, Jina Suh, and Koustuv Saha. 2023. Sensing Wellbeing in the Workplace, Why and For Whom? Envisioning Impacts with Organizational Stakeholders. 1, 1 (March 2023), 28 pages.

1 INTRODUCTION

With rapid transitions into a digital workplace, data-driven worker tracking technologies are increasingly considered "commonplace" across companies [120, 171]. Further motivated by the rise of remote and hybrid work prompted by the COVID-19 pandemic, organizations are beginning to explore the use of new data-driven technologies that aim to measure workers' wellbeing [11, 57, 175]. One form of worker wellbeing technologies growing in prominence includes the use of passive sensing methods [19, 46, 138, 170]. Passive sensing methods are designed for unobtrusive collection

Authors' addresses: Anna Kawakami, Carnegie Mellon University, Pittsburgh, PA, USA, akawakam@andrew.cmu.edu; Shreya Chowdhary, Microsoft Research, Montreal, QC, Canada, chowdhary.shreya@gmail.com; Shamsi T. Iqbal, Microsoft Research, Redmond, WA, USA, shamsi@microsoft.com; Q. Vera Liao, Microsoft Research, Montreal, QC, Canada, veraliao@microsoft.com; Alexandra Olteanu, Microsoft Research, Montreal, QC, Canada, alexandra.olteanu@microsoft.com; Jina Suh, Microsoft Research, Redmond, WA, USA, jinsuh@microsoft.com; Koustuv Saha, Microsoft Research, Montreal, QC, Canada, koustuv.saha@gmail.com.

2023. XXXX-XXXX/2023/3-ART \$15.00

https://doi.org/

^{*}This author was affiliated with Microsoft Research while this work was conducted.

and analysis of behavioral and contextual data from individuals in situ, for example, through mobile devices such as smartphones, wearables, and online and digital interactions [36, 114, 128, 150]. Recent research has leveraged these technologies to infer a variety of physiological, psychological, and social wellbeing constructs [18, 129, 164, 165], including workplace-specific measures [86, 106, 111]. Such approaches aim to address the limitations of traditional survey-based wellbeing measurements, which are comparatively harder to scale, may overlook temporal dynamics, and are susceptible to recall biases [59, 61, 160].

Much empirical research and development efforts of workplace wellbeing technologies have been dedicated to understanding or improving interactions between an individual user and the technology. Workplace settings, however, introduce a range of complexities that may challenge the potential impact and desirability of such technologies. Indeed, a growing body of academic literature and industry reports have raised concerns around how profit-maximizing incentives and power dynamics could impact workers' use of workplace-governed technologies [4, 31, 34, 126]. When deployed in a workplace setting, data-driven wellbeing technologies, in particular, may also risk lending themselves to heightened surveillance and privacy concerns from increasing workers' digital visibility, issues about social desirability [66], amplified worker burdens around power asymmetries [78], coercive control [149], marginalization and biases [137] and lack of explicit consent [72]—factors that also contribute to an ongoing problematic cultural shift towards commodified workers [96].

However, in the human-computer interaction (HCI), ubiquitous computing (UbiComp), and computer-supported cooperative work (CSCW) literature, where much of these sensing innovations are blossoming on the technical front [17, 18, 104, 111, 145], there is an inadequate empirical understanding of how everyday workers envision passive sensing-based wellbeing technologies may live within a broader socio-ecological context. Like most other technologies, workplace wellbeing sensing technologies are often designed top-down (e.g., the notion of "worker wellbeing" is conceptualized and operationalized primarily through the decisions made by researchers and product teams [115, 116]). With growing corporate interest in adopting these technologies into the real-world, it becomes critical to center worker perceptions around the in-practice desirability and anticipated (mis)use of these technologies [1, 84, 124]. Without centering the voices of workers, the majority of whom typically have little to no decision latitude for deploying these technologies, the technologies might eventually fail post-deployment, producing individual and societal harms along the way [68].

Progressing a more holistic understanding of the broader socio-ecological impacts that workers envision—including perceptions around *why* certain harms may be more likely to arise in workplace settings, and how could they be addressed and mitigated, if at all—could help more proactively inform growing trends in the corporate adoption of data-driven worker wellbeing technologies. Workers who are subject to these technologies, and who often do not have a say in informing their design or deployment, are at the highest risk of being impacted in undesirable ways. At the same time, it is just as critical to understand the potential motivations and envisioned impacts of technology builders and organizational governors who may drive decisions surrounding their deployment. Workplace technologies implicate a broad range of stakeholders, each varying in the position and power they hold within an organization. Such differences among stakeholders may give rise to differing incentives, and therefore, diverse perceptions of the benefits and harms of these technologies.

In this study, our goal is to develop a systematic understanding of multiple stakeholder perspectives on the envisioned beneficial and harmful impacts of wellbeing sensing technologies deployed in the workplace. We specifically focus on how the stakeholders perceive wellbeing technologies may interface with the complex organizational structures, interpersonal

dynamics, and individual preferences and needs surrounding the workplace setting. Towards meeting this goal, we conducted semi-structured interviews with 33 participants from three broad stakeholder groups, 1) organizational governors—those who may impact decisions to deploy these technologies, 2) AI builders—those who are involved with the design, research, and development of these technologies, and 3) worker data subjects—those who would primarily be impacted by these technologies. Through the lens of how power might operate within an organization, we *studied up* [10] the organizational governors, alongside the AI builders and worker data subjects on the ground. To guide our interviews, we sketched and used four storyboards inspired by prior work (e.g., [45, 77, 106, 142, 168]) to depict different worker wellbeing sensing innovations and settings and to elicit participants' reactions towards different ways wellbeing sensing technologies may be used in the workplace.

Participants' concerns surface ambiguity and misalignment around the definition of worker wellbeing, technical limitations, and assumptions about how social structures and relationships may shape the impacts and use of these technologies. We highlight the cascading impacts that participants envisioned in their broader organizational culture, relationships with colleagues, and individual day-to-day lives. Moreover, we discuss participants' desires for potential technical, organizational, and policy interventions for improving the design and deployment of these technologies. We end by discussing the implications for designing worker-centered data-driven wellbeing technologies within complex, socio-organizational settings.

2 BACKGROUND AND RELATED WORK

2.1 Measuring Workplace Wellbeing

Research notes that the wellbeing of individuals at the workplace also translates to individual, collective, and organizational success [85]. A rich body of literature in organizational psychology and organizational behaviors has extensively studied the causes and correlates of improving wellbeing and performance at workplaces [16, 25]. Research postulates that workplace wellbeing is associated with the interaction between individual characteristics and those of the working and organizational environment [16]. A body of research has emphasized and studied the challenges of workplace stress — stress that arises if the demands of an individual's role and responsibilities exceed their capacity and capability to cope [35]. To understand workplace stress better, De Neve et al. proposed the importance of considering subjective wellbeing in the workplace as a coarse construct that leads to objective benefits across the major life domains of 1) health and longevity, 2) income, productivity, and organizational benefits, and 3) individual and social behaviors [50].

While wellbeing measurements are most validated and are conducted through survey methods, research also cautions that survey questions may be responded to "carelessly" [81], and—because of their underlying parsimonious design—survey questions may not be interpreted the same way across individuals, and the responses are often reliant on an individual's retrospective recall; which may bias survey results [59, 61, 161]. Surveys are also challenging to do at the population-level scale and are often not able to capture high-granular temporal phenomena like wellbeing [6]. Further, Pew survey estimates that survey response rates tend to be very low (9% in the U.S.) [8, 15]. To mitigate some of the confounds of static long-form surveys, research has proposed ecological momentary assessments (EMAs) (also dubbed experience sampling) [146, 156], where participants are prompted to respond to short survey items in-the-moment [156]. HCI and UbiComp research has extensively studied and used EMAs (or active sensing, when integrated with mobile-sensing technologies), including in the workplace settings [18, 75, 86, 108]. However, these methods do require active engagement and induce a response bias on participants through disruptions [157]. This entails the requirement to balance between the construct validity of distributing short survey items with

participant compliance [29], and excessive use of EMAs can be challenging in longitudinal and robust data collection [62].

Consequently, more passive and unobtrusive sensing have been emerging to collect and infer wellbeing constructs [36, 128]. The ubiquity and widespread use of smartphones and wearables have enabled the collection of longitudinal and dense human behavioral cues at scale [164, 165]. Within the context of workplace settings, prior work has studied the use of wearables in understanding aspects of job satisfaction [122]. Mark et al. studied how email interactions associate with workplace stress and productivity [106]. Another work [105] leveraged digital activities of information workers to understand work patterns and attentional states [105]. In addition, prior research has used multimodal sensing through smartphone, wearable, bluetooth, and wireless sensors to try to infer job performance [111], mood and cognition [17, 18, 104, 133, 145], social interactions [24, 107], organizational personas [42], organizational fit [45]. Further, with the widespread use of online and social media technologies, prior research has argued that such data can serve as longitudinal, historical, and verbal passive sensors [140]. A series of research with IBM's Beehive platforms have studied how people's social interactions associate with various workplace dynamics [51, 52, 56, 64]. Other prior research has used such online and social media data in studying various dimensions and correlates of workplace wellbeing, such as engagement [114, 150], mood and affect [49, 151], organizational relationships [26, 67, 113], organizational culture [47, 169], and job satisfaction [88, 144]. Together, this body of research has highlighted the promise of passive sensing technologies in measuring and understanding the workplace wellbeing dynamics of individuals.

Despite the promise, these measurements have primarily been evaluated in research and observational settings, where subjects are removed from the multiplex, incentive structures, and dynamics in real-world workplace settings. There is a lack of understanding of the in-practice utility and ecological validity of these approaches. Research has revealed other limitations of these sensing-based data-driven wellbeing measurements, including how poor proxies could lead to fairness and bias issues [79, 123, 125]. There are possible mismatches in people's self-perceived versus passively sensed and automatically inferred wellbeing [43, 134]. Kaur et al. found that the misalignments were associated with the lack of workplace activity and context data that the sensing technology might not comprehensively include, and the authors questioned the construct validity of the measurements [84]. Veale and Borgesius noted that "those claiming to detect emotion use oversimplified, questionable taxonomies; incorrectly assume universality across cultures and contexts." The research critically questions the applicability of digital technologies to automatically infer wellbeing [37, 53, 76]. In parallel, the multiple transitions of workplaces in recent years, including the growth of remote work and hybrid work settings [172], also amplified by the pandemic, have seen passive sensing technologies be increasingly embedded in the workplace [19, 46, 138, 170]. There is growing excitement among organizations about adopting these passive technologies to support wellbeing [95]. But, are we there yet? Our work draws motivation from Mohr et al. in contributing empirical insights about filling the gap between translating research to practice with respect to worker wellbeing sensing technologies. Drawing on the social-ecological model [27], that an individual worker is situated within their social ecology, we study the impacts of worker wellbeing technologies at individual, interpersonal, and organizational levels. We conduct our study through storyboard-design-based interviews, where our storyboards are theoretically driven from the literature [45, 77, 106, 142, 168], and we examine the participants' perceptions of such hypothetical technologies in the workplace.

2.2 Data-Driven Worker Activity Technologies in Organizational Settings

The deployment and use of workplace technologies are situated amidst the complexities introduced by the very nature of workplace settings and socio-organizational factors. Individual workers often

have limited power within organizations, and rely on organizations for not only their livelihoods but also for health insurance and other essential benefits. Several scholars have raised concerns about the harms workers can face due to their powerlessness, especially when AI-based technologies are introduced in the workplace [31, 34, 41, 55]. A major area of concern with AI- and sensing-based technologies is workplace surveillance and intrusions into workers' privacy [9, 87, 97, 117, 121, 136, 166]. Prior work highlights that electronic surveillance in the workplace can have multiple justifications including surveillance as coercive control and surveillance as caring [149, 166]. Watkins Allen et al. found that workers expected explicit boundaries that employers should not cross with respect to surveillance [166]. Further, with the rise of new web and social media technologies, Ghoshray noted that employer surveillance shares a competing relationship with a worker's subjective expectation of privacy, and can influence a worker's use of these platforms [65]. Critical legal and computing scholars have situated these technologies within the history of workplace surveillance as advances that enable "limitless worker surveillance" [4]. These technologies have facilitated easier and more extensive means of workplace surveillance and lower costs [4]. Surveillance-related concerns are further exacerbated by the "black box" nature of workplace technologies — the lack of transparency further encroaches on workers' autonomy and personhood and stymies their agency and ability to resist [2]. This lack of transparency and the resulting effects are especially concerning given the invasive and intimate nature of the data that is often collected by sensing technologies [20].

The intimate nature of the collected data, as facilitated by sensing technologies, introduces another concern with these technologies: the potential for punishment or discrimination. Critical scholars argue that the primary focus of these technologies is to "capture and control attention" [158] and, by conflating health with productivity, these could be another mechanism for organizations to exert what has been dubbed as bio-power over workers [103]. In an early work, Foucault conceptualized "disciplinary" power, as the power "watchers" have to observe, scrutinize, and control the behavior of individuals within the institutions they control. Bio-power is an extension of "disciplinary" power where the omnipresence of the "watchers" leads the "watched" to begin to internalize and self-enforce the existing rules and norms (in this case, ideals of productivity that became codified into these technologies), and start behaving in the required manner without coercion [60]. Recent research has emphasized that the design of these technologies, especially the passive and constantly-present nature, and individualistic focus, can further amplify bio-power [28, 102, 118]. Such power could cause disproportionate impacts on workers from disadvantaged populations [20, 103, 155].

In the area of supporting worker wellbeing, a recent interview study with workers across diverse, purposely sampled, progressive corporations, revealed that companies "often viewed keeping employees healthy primarily as a means to profitability rather than an end in itself and rationalized stressful workplaces as necessary and non-changeable" [126]. These profit-motivated incentives are also seen in the motivations behind corporate wellness programs [3, 4], which may also include passive sensing technologies [32]. The imbalance in whose interests are often served by these technologies reflects what Maltseva describes as one of the key challenges with implementing passive sensors in the workplace: the colonization of the private domain by the professional domain, by turning employees into resources to be extracted [101].

Given the complexities surrounding power imbalances and resulting harms, research has discussed the ethics of designing and deploying workplace technologies [119, 127, 135]. Prior work proposed participatory, value-sensitive, and worker-centered design methodologies to mitigate the resulting harms by these technologies [71, 90, 94, 173]. Madaio et al. adopted a participatory approach to co-design checklists of organizational challenges in AI ethics [99], and Zhu et al. proposed Value Sensitive Algorithm Design [174] in early stages of algorithm creation to avoid compromising stakeholder values [174]. Given the socio-organizational situatedness of these technologies, research recognizes the detrimental effect of a techno-centric view on AI technologies [139, 153].

If individuals do not realize the values or use of these systems, there is a lower likelihood about their acceptability into the individual and organizational workflows [100, 167]. Building on this body of research, our work aims at shedding light into the perceived needs, concerns, and desires of workers about wellbeing sensing technologies in the workplace. Adopting a worker-centered research design, our work helps to uncover previously understudied aspects of how different system actors, including more powerful system actors who have the ability to shape the systems and whose interests drive the development of these systems. Our work is inspired by the anthropological concept of "studying up" [10], or the process of examining the most powerful in order to understand how a system truly works and all of the ways it disadvantages the less powerful. Our work contributes to and bears implications in accounting for multi-stakeholder voices in designing, deploying, and decision-making with respect to worker wellbeing technologies in the workplace.

2.3 Foreseeing Harms of AI and Sensing-Based Technologies

While AI and computing has proliferated significantly in the last few decades, and been more and more embedded in our lives they have also caused harms at both individual and societal levels [163], boyd and Crawford noted that data-driven technologies that leverage the vividly available digital data of individuals can reinforce the troubling perception of these technologies as "Big Brother, enabling invasions of privacy, decreased civil freedoms, and increased state and corporate control" [22]. Recently, Raji et al. highlighted how AI systems that are being deployed often do not work as intended [130]. Although anticipating all unintended uses and consequences of AI has proven difficult [21, 38, 131], there have been growing efforts to map and taxonomize possible failures, risks, and harms, often in an attempt to gain a more comprehensive understanding of the issues that could arise within and across different AI deployment and use settings [5, 14, 30, 40, 54, 74, 130]. These include, taxonomy of AI failures [131], guidelines for designing human-AI interaction technologies [5], taxonomy of ethical tensions between AI and practitioners [30], taxonomies of roles of AI consumers [7, 159], question-bank of explainable AI [93], and guidelines for minimizing risks with automated emotion recognition technologies [69]. Relatedly, recent research has seen datasheets for datasets [63], explainability fact sheets [154], and model cards [112] towards building responsible and ethical AI technologies. Further, there is a growing recognition that the priorities of different stakeholders are shaped by their backgrounds and personal experiences [80], and that more participatory approaches are required to understand the range of needs and concerns of different stakeholders and practitioners [38, 98, 163].

Relatedly, research has investigated algorithmic impacts in different workplace settings and worker populations, including ridesharing [39, 89]. Lee et al. adopted participatory design to study how worker wellbeing can be incorporated into algorithmic management so that the workplace can be better optimized for workers [90]. Hickok et al. proposed a framework for worker wellbeing in an AI-integrated workplace, including six pillars of worker wellbeing across 1) human rights, 2) physical safety and health, 3) financial wellbeing, 4) intellectual wellbeing, 5) emotional wellbeing, and 6) purpose and meaning [71]. Recently, [124] studied designing fair worker-centered AI for Human Resource Management [124], and Adler et al. studied the tensions between how to better measure workplace wellbeing and how these technologies remake the boundaries of information flows between worker and workplace [1].

Our work draws inspiration from and contributes to the literature on investigating the ethical challenges and concerns about possible adverse impacts that the use of AI technologies can give rise to [14, 40, 130]. Our problem is situated in this space of deploying sensing technologies for worker wellbeing, which is envisioned and believed to be theoretically backed, however, there are currently only a few recent attempts at large-scale real-world deployments. Therefore, we consider time-critical to empirically study and surface the potential concerns and needs of workers. Our

work motivates us to revisit and re-imagine the very existence and design of these technologies, and what factors and mitigation strategies to consider with respect to these technologies.

3 STUDY DESIGN AND METHODS

To examine different organizational stakeholders' concerns and desires of using sensing-based wellbeing technologies in the workplace, we conducted semi-structured interviews with 33 participants across three stakeholder groups, broadly construed as: organizational governors, AI builders, and workers (i.e. data subjects and/or target users of wellbeing sensing technologies). Participants were recruited to represent a broad range of stakeholders who would impact or be impacted by the design and deployment of workplace wellbeing technologies. Before conducting the interviews, we sketched four storyboards, each depicting different ways in which a hypothetical wellbeing sensing technology can be used in a workplace setting. During the interviews, we used the storyboards as a provocative tool to elicit participants' reactions toward integrating wellbeing sensing technologies into a workplace context. In the following, we describe the recruitment process and participant groupings, the design of the study protocol and storyboards, and our analysis method.

3.1 Participants and Recruitment

We aimed to recruit participants across a range of roles with varying positions and power around implementing and using wellbeing sensing technologies in the workplace. Our study is scoped to focus on information workers [105, 108]. Information workers process and work with information rather than physical objects and do so typically using computing technologies nowadays. We recruited participants from 12 organizations of varying sizes, types (technology, consulting, research-based, non-profit, etc.), and four global locations (U.S., U.K., Canada, and India).

Our recruitment was carried out in three weeks in June and July 2022. We adopted a snowballing strategy by posting on organizational email lists and directly contacting information workers in different roles through LinkedIn direct messaging and emails. Interested respondents were asked to complete an interest form that asked for information on their role, workplace tenure, organizational size, familiarity with AI, ML, or data science, and if they have served in a leadership or managerial position. Out of the 198 responses that we received, we invited a subset of participants to maximize diversity and balance across answers to the above questions. This led to a final subset of 33 participants that consented to participate in the study, and we interviewed. Each participant was compensated with Amazon gift vouchers of \$50 USD (or equivalent amounts in local currencies).

We group these participants into three stakeholder groups, 1) Organizational Governors (G): individuals in leadership, human resources, policy-making, and corporate legal and governance roles, who are primarily responsible for decision-making surrounding the development, deployment, and use of worker technologies, 2) Builders (A): individuals associated with building AI and sensing technologies, in the roles of design, engineering, research, and product management, 3) Worker Data Subjects (W): workers who would be subjected to the use of workplace wellbeing technologies, including people serving both management (people, product, general, etc.) and rank-and-file roles. Our participant pool included an equal number (11) of participants from each group of stakeholders. Table 1 and Table 2 provide descriptive summaries about our participant pool. We note that individuals in the first two groups would likely serve multiple roles in an organization (e.g., a builder is also a worker data subject). We accounted for this in our study protocol by clarifying that participants can switch hats anytime when discussing the storyboards.

3.2 Study Design

With the rise of media coverage on workplace tracking technologies [12, 58, 70, 82, 83, 92], the idea of collecting worker data to measure wellbeing may prompt participants to imagine very

Table 1. Aggregated demographics of participants in the study.

Demography/Information	Descriptive Statistics			
Gender	Woman (16), Man (15), Non-binary/gender diverse (1), Prefer not to answer (1)			
Race	White/Caucasian (17), Asian (11), Prefer not to answer (5)			
Age	18-24 (9), 25-34 (7), 35-44 (6), 45-54 (9), 55-64 (0), 65+ (1), Prefer not to answer (1)			
Country	U.S. (21), Canada (5), United Kingdom (3), India (4)			
Tenure at current company (years)	<1 Y (11), 1-3 Ys (5), 3-5 Ys (3), 5-7 Ys (5), >7 Ys (6)			
Organization Employee Size	<50 (2), 50-1000 (1), 1K-10K (1), >10K (29)			
What best describes your profession?	Human Resources (4), Design & Creative (1), Engineering & Software Development (3), Management (8), Research (8), Sales and Marketing (4), Legal (3), Business Operations (1), Business Development (1)			
Do you work on topics related to AI, ML or data science?	Yes (16), No (13), Other (2)			
Do you currently or in the past served in a leadership or managerial position?	Yes (15), No (17), Blank (1)			

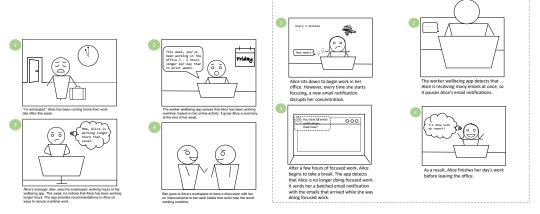
Table 2. Distribution of participants in the study across various stakeholder groups.

Organizational Governors		Builders		Worker Data Subjects	
ID	Role / Discipline	ID	Role / Discipline	ID	Role / Discipline
G1	HR - Talent Sourcing	A1	Research	W1	General Management
G2	HR	A2	Engineering	W2	Compliance Management
G3	HR Legal	A3	Engineering & Development	W3	Project Management
G4	Legal	A4	Design	W4	Project Management
G5	Chief Business Officer	A5	Research	W5	Business Development
G6	AI Policy-Maker	A6	Research	W6	Marketing Consultancy
G7	Al Ethics Director	A7	Research	W7	Sales
G8	HR	A8	Design and Research	W8	Sales
G9	HR Director	A9	Research and Engineering	W9	Business Operations
G10	Program Manager	A10	Research	W10	Financial Relationship Management
G11	Privacy Architect	A11	Product Management	W11	Strategy Consultancy

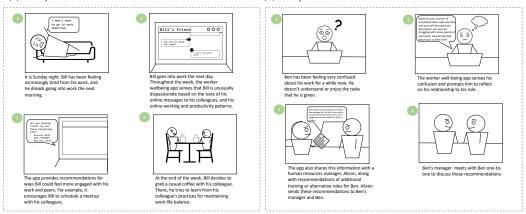
different technologies. Additionally, passive sensing may be an unfamiliar method to a participant. Therefore, asking participants about their concerns or desires towards envisioned wellbeing sensing technologies may lead to responses that are not grounded in realistic scenarios. To establish common ground across participants, we leveraged pre-defined storyboards to elicit stakeholder perspectives.

Storyboards are used to solicit people's immediate reactions and underlying needs towards a wide range of hypothetical scenarios depicted in storyboard sketches [48, 73]. We leverage storyboards to surface participants' boundaries and latent needs towards different forms of wellbeing sensing technologies. Using storyboards also allows the introduction of other organizational stakeholders into the storyboard images. This creates an opportunity for stakeholders to react honestly to how they would feel about their colleagues or managers using these technologies on or with them. Such an honest reaction would be challenging to elicit in an actual workplace involving multiple stakeholders amidst possible power dynamics influencing participant responses.

We designed and incorporated four storyboards in our study that cover a range of wellbeing sensing technologies proposed in the research literature. For each storyboard, we aimed to go more in-depth into understanding the underlying *why* behind participants' immediate reactions. We first describe how we incorporate storyboards in our interview protocol, followed by how we constructed the storyboards.



(a) Storyboard WPS: Work Patterns and Schedules (b) Storyboard NFW: Email Notifications & Focus Work



- (c) Storyboard ESI: Emotions and Social Interactions
- (d) Storyboard PJF: Productivity and Job Fit

Fig. 1. Storyboards used to elicit stakeholder attitudes towards worker wellbeing sensing technologies. These storyboards are theoretically-driven by a range of prior works [44, 45, 77, 106, 142, 150, 152, 168].

3.2.1 Storyboard-driven semi-structured interview protocol. For each interview, we first gave participants an overview of the study goals and structure. We then sent them a copy of a slide deck that included images of the four storyboards. We conducted 60-minute video interviews over Microsoft Teams which included a screen-sharing session with the same slide deck and was audio/video recorded with the participant's consent.

Participants were informed that the study's goal was to understand how their unique position within their company shapes their attitudes toward these technologies. For each storyboard, we asked if the storyboard was relatable to them and what were their immediate reactions. Then, we asked if they had any concerns about the technology and its use depicted in the storyboard. Since our goal was to build a holistic understanding of different stakeholders' concerns, if participants could not think about any concerns, we showed them a list of potential harms from the storyboard. The harms were used as a way to help scaffold thinking around potential concerns, and we clarified that the harms may or may not actually happen in practice. For participants who were Organizational governors or AI builders, we additionally asked them to "switch hats" to a worker role during parts

of the interview protocol to uncover a broader range of potential concerns. After understanding their reasons for the concerns that they raised, we prompted participants to think about potential mitigation strategies or solutions that could address these concerns.

For worker data subjects, we asked what they would like to change in the storyboard to help them feel less concerned. For AI builders, we asked them to imagine a scenario in which they were assigned the role of designing this technology, to engage them in thinking about choosing now to build it or how they would change it. For organizational governors, we asked them to imagine that a product team pitched the idea to them, and they were asked to provide feedback. We additionally asked about what improvements or mitigation they might recommend that cannot be addressed by a product team (e.g., policy-related mitigation). We randomized the order in which we showed the four storyboards to avoid ordering effects. After showing all four storyboards, we asked questions to help debrief on the storyboard-driven section of the protocol. This included questions about whether participants were interested in seeing the technology in their workplace, their broader reflections of the depicted storyboards, and if they had prior experiences using data-driven wellbeing technologies. We prioritized using the interview time to go through all four storyboards and only asked the post-storyboard questions if there was remaining time. We kept the overall structure and nature of questions consistent for all participants. The study protocol and materials were refined through a pilot study with three participants (1 HR and 2 builders).

Storyboard construction. We designed the storyboards using an iterative process that involved collecting and reading research papers across UbiComp, HCI, and CSCW that propose or study wellbeing sensing technologies and sketching use case scenarios inspired by those papers. In total, we reviewed 31 research papers and selected 19 papers that represented a diverse set of wellbeing problems and methodologies (Section 2). We outlined and organized the use case scenarios from these 19 papers into four topical categories in a bottom-up manner: 1) Work Patterns and Scheduling (WPS) [77, 168], 2) Notifications and Focus Work (NFW) [44, 106, 141], 3) Emotions and Social Interactions (ESI) [49, 150, 152], and 4) Productivity and Job Fit (PJF) [45, 142]. Fig. 1 shows images of all four storyboards. Each storyboard follows the general pattern of having four panels—the first panel shows the wellbeing problem that the technology attempts to address, the second panel shows the data collection and sensing, the third panel shows the intervention the sensing technology provides, and the fourth panel shows a positive, real-world downstream course of action that resulted from that sensing technology. For participants who were data subjects, we changed the name of the worker in the storyboard to their actual name prior to the interview. The scenarios depicted in the storyboards all led to a positive outcome for the storyboard character because the stories are inspired by prior literature innovating on the technology. Our storyboards were also intentionally designed to omit certain details (e.g., the accuracy of sensing overtime work), and these ambiguities gave participants an opportunity to question or respond to these gaps.

3.3 Analysis

Drawing on practices in reflexive thematic analyses (e.g., in [23, 33]), we qualitatively analyzed over 33 hours of transcribed interview recordings. All the interview transcripts were first open-coded by at least one of the researchers, while referring to the research questions and protocol topics. For most interviews, we ensured that the coder was the researcher who conducted the interview. Otherwise, the researcher who conducted the interview looked over the coding to reconcile any misconceptions. During the process, the research team met frequently to discuss the codebook and resolved disagreements such as the granularity of codes. After the open-coding step, we iteratively refined and grouped all the codes into successively higher-level themes. In the end, this resulted

in four levels of themes. The highest level of themes is organized into the three subsections of findings presented in the Section 4.

Our initial coding and grouping were agnostic of participants' roles and specific storyboards to avoid interpretation biases, while the codes were tagged with such information. Using these tags, after the first round of analysis, we looked for differences across the following two dimensions: 1) Stakeholder group and 2) Storyboard topic. We adopted inductive thematic analysis with the researchers in the team to identify themes of different stakeholders' needs, concerns, and desires with respect to these technologies. We noted which themes and sub-themes were unique to specific stakeholder groups and included that in the findings whenever applicable. We did not find any notable difference across storyboards, so the sub-themes presented in the Results (Section 4) pertain to all four storyboards.

3.4 Privacy, Ethics, and Positionality

Our study concerns the desirability and functionality of technologies that would be situated in workplaces by soliciting perspectives from participants employed at those workplaces. Therefore, our participants may not be comfortable fully expressing concerns or critiques during the study. Throughout the recruitment and the interviews, we assured the participants that their participation was completely voluntary, all questions were optional, their responses would be anonymous, and they may ask us to remove any recorded content from the study data after the interview session (no participants asked us to remove recorded content). To avoid identifiability and traceability of our participants, we analyzed the data in a de-identified fashion, and in this paper, we paraphrase their individual quotes and present demographics at an aggregated level, without disclosing organizations and specific roles of individuals. Our research team comprises researchers holding diverse gender, racial, and cultural backgrounds, including people of color and immigrants, and hold interdisciplinary research expertise in the areas of HCI, UbiComp, CSCW, and critical computing. This study was approved by the Institutional Review Board (IRB) at our research institution.

4 RESULTS

Our findings surface the harms and benefits that organizational governors, developers, and end-user workers envisioned from the potential uses of data-driven workplace wellbeing technologies. We organize our findings into three sections, split into three layers cross-cutting the workplace context (Fig. 2). At a high level, we first describe how participants envisioned how these technologies may be mediated by their existing organizational culture and workplace incentives (Section 4.1). Next, we discuss participants' perceptions around how their relationships with their managers and colleagues may be enhanced or harmed, depending on their interpersonal relationships and team culture (Section 4.2). Finally, we discuss how participants perceived they, as individuals, may feel supported by or at conflict with wellbeing technologies deployed in their workplace (Section 4.3). We note that these layers are all intertwined (e.g., concerns at the organization-level cascade down to impact individual-level behaviors and needs, while individual and interpersonal interactions with wellbeing technologies also shape broader organizational uses and culture). Table 3 includes an overview of our findings.

4.1 Organization-Level Impacts

4.1.1 Enabling Improved Company-Wide Wellbeing Practices and Policies through Wellbeing Data. Some participants envisioned that the data from wellbeing technologies, even when intended for individual employees, could additionally be used by leadership to understand how the organization can support its employees' wellbeing through other resources. For example, some organizational governors described how anonymized wellbeing data aggregated across all employees could inform

Table 3. Summary of envisioned beneficial impacts (resulting benefits as imagined by the participants) and envisioned harmful impacts (resulting harms as imagined by the participants).

Envisioned Benefits

Organizational Impacts

Envisioned Harms

- · Understand root causes of poor worker wellbeing
- Inform organization-wide practices and policies that and public image) better support workers' wellbeing
- Equip managers with evidence to advocate for more wellbeing resources
- · Monitor managerial practices and potential biases
- · Misuse to increase corporate benefit (e.g., increase profit
 - · Justify and over-rely on technology "band-aids" over systemic solutions
 - · Motivate creation of harmfully restrictive regulations
 - · Support biased inferences about reasons for (poor) wellbeing
 - · Make employment decisions unfairly target workers whose working patterns deviate from the norm
 - Create culture that constrains open workplace communication

Interpersonal Impacts

- worker about strategies to improve wellbeing
- Lower hesitations towards seeking wellbeing support from manager
- Support proactive discussions between manager and Enable unfair treatment from managers with conflicting responsibilities to their organization and their workers
 - Promote evaluation of worker wellbeing as a proxy for productivity
 - · Set team practices that misalign with individual workers' wellbeing desires or needs
 - · Collect data that propagates unhealthy workplace competition and comparison
 - · Risk data leakage that harms workers' professional image
 - · Misunderstand worker activity by overlooking circumstantial or contextual factors

Individual Impacts

- individual wellbeing
- based on personalized notions of wellbeing
- Help identify and prevent work patterns that detriment Create unhelpful or offensive recommendations that fit an over-simplified notion of workplace wellbeing
- Support workers in enforcing individual work practices Overlook workplace incentives or over-attribute problem sources to the workplace
 - · Gaslight or patronize from suggesting a sensed wellbeing state that misaligns with workers' perceived wellbeing

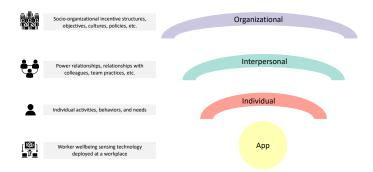


Fig. 2. Workplace-specific layers overviewing where a worker wellbeing app is situated.

the design of organizational policies that target structural challenges impacting their employees' wellness. As one organizational governor (G11) put it, "[Human Resources] can take all of this information from all of the people in the company and see if there's a pathology in the organization that can be fixed because of some patterns they're seeing across multiple peoples, and that is going to be applied to improve the life of everybody."

Other participants envisioned that wellbeing apps could support managers in communicating to leadership any need for additional resources to support their employees' wellbeing. For example, one participant described that collecting data on wellbeing proxies in the workplace (e.g., amount of overtime work) to identify and mitigate sources of team-level challenges: "if everyone's doing a lot of overtime work, that probably means that you might need to ask for another spot on your team to allow more collaboration or [understand if] it's saying, 'why is everyone working so hard?" (W07). Another participant (A7) envisioned that the wellbeing app's data could also be used by the organization to monitor managerial practices, for example, to ensure that individual employees are treated fairly by their managers. This participant described how organizational leaders could track whether managers were distributing employee rewards that were commensurate with different workers' productivity, as inferred by data collected in the wellbeing app.

4.1.2 Concerns of Organizational Incentives for Misusing Wellbeing Technologies. Some participants expressed skepticism towards the wellbeing sensing scenarios described in the storyboards, believing that the implementation would benefit the employer more than the individual worker themselves. Participants felt that organizations are incentivized to "maximize profit [..] to get more out of workers" (A7, G6), making it likely that wellbeing apps—even when deployed with a stated intention to improve individual wellbeing—may be another workplace tool to increase the organizations' profits.

Participants also perceived irony in having profit-maximizing organizations collect their employees' data and claim "for employees' welfare" (A12). One organizational governor (G7) perceived the wellbeing apps as "palliative care to make people feel better about the situation, [..] putting band-aids instead of looking at the systemic issues that might be the root cause of many of these." Other participants expressed skepticism that organizations may collect employees' wellbeing data to boost their public image (A5) by providing data that allows them to publicly claim their employees were benefiting from positive mental health (A9).

Participants envisioned a range of ways the organization may re-purpose employees' wellbeing data for reasons beyond supporting their wellbeing, like enabling new forms of corporate regulation. For example, one AI builder was concerned that organizations might use data from employees' working hours (Storyboard WPS) to identify those who are using their work devices for personal reasons, risking individual workers' employment.

Other participants noted the sensitive nature of wellbeing data, making it susceptible to misinterpretation that is harmfully biased towards different groups of workers, even when seen in aggregate. For example, one organizational governor cautioned that wellbeing data could be used to make biased causal inferences:

"women might feel particularly dispassionate or unproductive. Let's say, if they're experiencing their periods [..] And so then you'll see these patterns where ohh, women are less productive than men and women are less passionate about their jobs than men. Yeah, because women have a few days a month where, you know, they're feeling like dying, but they're working anyway." (G7, Storyboard PJF).

Further, participants envisioned that workers might begin altering their workplace behavior to protect themselves against unwanted data collection. For example, one participant described that workers may feel an increased "level of consciousness [.. because] they know their messages are being analyzed, or you know, peeped in." (W4). Another participant similarly described how undesirable data sharing, even for the intended purpose of improving one's wellbeing, could "constrain someone's communication pathways" (G4), introducing new barriers to supporting

open communication with managers. This aligns with the paradoxes of behavioral visibility in organizations as identified in Leonardi and Treem [91].

4.1.3 Reliance on Organizational Culture as a Regulatory Force. Without effective regulations in place, organizational governors and AI builders described how the organization's culture — for example, its "ethics and code of values" (A10, Storyboard NFW) — could serve as a compass to signal what forms of wellbeing apps may be appropriate. For example, one organizational governor described that deciding whether to deploy a given wellbeing technology should consider a "creepiness factor" — where creepiness arises at the point in which "we cross the threshold from being someone's employer to being more than that" (G4).

Importantly, organizational governors noted that companies might be more likely to rely on culture alignment-based assessments (e.g., like the "creepiness factor") when there are no existing regulations. For example, when discussing the factors that determine whether a given wellbeing technology could get deployed or not, one organizational governor described how considerations might differ across countries. Comparing the U.S. to Europe, where there is stricter legislation, the participant described: "In Europe, this should probably be a no-go. In the U.S., I think for some employers, it would probably depend on the corporate culture and tone that they want to set."

While some organizational governors described assessing for "creepiness" (e.g., as in [65, 148, 166]) to understand what forms of data-driven wellbeing technology may be appropriate given the existing culture within their organization, worker data subjects similarly centered their own understanding of their organization's values to inform their judgments of wellbeing technology: "I am not a supporter of this technology [...] My company has a great value of privacy, and this would be a complete breach of its values" (W4).

However, other participants described the risks of relying solely on organizational culture as a compass for understanding what forms of technology may or may not be appropriate to deploy. For example, organizational governors described the fluid and often volatile nature of organizational culture, given workplace norms can shift quickly with leadership changes. Another organizational governor (G5) described that existing norms in the workplace might not be favorable towards workers, with practices differing based on how "traditional" a company is:

"The more modern enterprises, I would keep [Human Resources] out [of employees' wellbeing data]. The more traditional enterprises are more structured. There's a processed way of doing everything: [... Human Resources] is instrumenting everything. They are pretty much in the loop and [in] the know-how on every career decision that is being made about the employee, employer, and manager" (G5).

Another AI builder (A7) also expressed concerns that, without appropriate regulations, harms to the workplace culture and workers themselves may be less visible: "There are power structures in the company that could lead to this being used to the detriment of the employees, fairly easily without anyone even noticing." As an example, they told us how individual employees currently have no effective ways to raise concerns about their managers to higher-ups, creating risks of managers misusing these apps without others knowing. While participants generally acknowledged the importance of having company-wide policies to govern the use of wellbeing technologies, they also warned that company-level policies may still unfairly disadvantage workers. For example, one organizational governor (G7) admitted, "It's very difficult to have an employee-employer policy that is fair to both parties. [It's] most likely to be unfair to the employee and fairer to the employer, because they have the power they have – they'll be the ones or making the policies for the company itself." Instead, one organizational governor with a legal background voiced a need for new legislative policies, specifically for the worker wellbeing domain:

"[There are] differences between a labor question or a data protection question [..] should definitely be combined into something that is for employee wellbeing and employee data. [Labor laws and data protection laws] are two different areas of law and policy. [..] And it's challenging to enforce it to have some rights for the worker." (G6)

4.2 Interpersonal-Level Impacts

4.2.1 Enhancing Manager-Worker Relations. Many worker data subjects expressed excitement about using the wellbeing sensing app to enhance their communications with their manager because they resonated with the challenges faced by the character in the storyboard. A participant approached the storyboard with light-hearted curiosity or humor, saying that they would find it "cute and hilarious" if their manager discussed their work patterns with them based on the wellbeing app (W7). Looking past the light-heartedness, participants imagined ways the portrayed sensing app could improve day-to-day work, especially in equipping managers to support them in being more reflective and proactive about their wellbeing.

For example, participants envisioned that having an app share their work hours with their manager could open opportunities to discuss strategies to improve their wellbeing. In some cases, participants imagined that the wellbeing app could help them share concerns with their manager around sensitive topics that are currently challenging to express by themselves. For example, one participant described that their cultural background imbibes shame in bringing up wellbeing-related challenges with their manager. This participant envisioned that a wellbeing app that documents and shares working hours could help nudge her towards having this conversation: "I think half the battle is bringing up the issue. This app that actually has the data and brings it up to your manager, prompting you to talk to you [...] So it's helpful in that sense." (W10, storyboard WPS).

4.2.2 Concerns Around Using Wellbeing Data for Team Management. Participants in our study imagined ways workplace actors of the same position could leverage the same wellbeing app to either harm or help workers' wellbeing. Participants particularly viewed managers as holding a dual responsibility: bearing services towards their organization to evaluate their reportees' performance and—in tension with it–service towards their reportees to support their wellbeing. Moreover, with the workplace context ambiguating what it means to have "positive wellbeing" versus "good productivity", workers were concerned that efforts towards improving their wellbeing could easily be misguided into evaluating their wellbeing as a proxy for productivity. Because of this, they feared that wellbeing data would lead to undesirable or unfair treatment from their managers.

Worker data subjects described how even well-intended managers might unknowingly use the wellbeing app against employees' best interests. As one worker data subject (W10) described: "it doesn't matter how great your relationship with your manager is, it's very difficult to overcome your own perception of what is what constitutes a good worker." Another worker data subject also described that managers and employees may have misaligned notions of what preferable levels of "work-life balance" should look like:

"it's good that the manager has this information, but if there was, say, a new project, I really wanted to work on. The manager might be like, 'Oh, well you've got too much on your plate, and I don't wanna give it to you." (W8)

Other participants were concerned that tracking work hours, even for wellbeing-related purposes, could trickle into setting potentially harmful blanket standards for working hours amongst their team members. For example, worker data subject (W3) described how the wellbeing app might amplify existing tensions amongst colleagues who may feel pitted against each other at their workplace: "[collecting working hours] may not pan well, in places where there's pressure to work more hours and compare against other employees" (W3, Storyboard WP). Moreover, participants

expressed concerns that wellbeing apps used to manage their team could pose risks to setting boundaries with their colleagues. Given that the wellbeing app may sense more personal attributes related to their emotional wellness (e.g., in Storyboard ESI), one worker described that any data sharing or data leakage could undermine the professional image workers may want to uphold in front of their colleagues: "[I would be] very concerned if this gets shared with others since in the workplace [..] if [a worker] wants to convey a certain image of how she feels about her work. This could impact whether she gets promoted" (W10).

Participants additionally felt concerned that managers might misunderstand workers' wellbeing or productivity, by overlooking critical factors not captured by the wellbeing app. For example, one participant described that a wellbeing app that uses the number of hours worked by an employee would shift the manager's attention towards the quantity of work hours, rather than the quality of the work or circumstances influencing the working hours. As one worker described:

"when a manager doesn't get to see their folks directly, and now has to differentiate three employees who are all great, but then thinks: 'Because I have this [wellbeing app] and it tells me [this worker] is working lot harder – longer hours than if he needs to, so he deserves a better bonus.' [The manager could make this decision] without taking into consideration, 'why is he working longer hours? Is he being productive those hours or is he just connected and chatting with his friends on Facebook?" (W6)

Participants stressed that the wellbeing app should collect a worker's unique circumstances and richer contextual data. For example, a participant mentioned the importance of supplementing any data with more context:

"If somebody's not engaging in a particular task, it could be for a number of reasons, right? [..] There [could be] some personality personnel issues or it could be, something in their life that's intruding on that particular thing. Or maybe there's something [with] different time zones. [..] It's just you never see any of that context with this technology. So I think context needs to be provided somewhere." (W2, Storyboard PJF)

To collect contextual data, participants suggested data collection through active means, not just passive sensing, could serve as a complementary source of information. For example, one data subject (W2) was open to inputting their wellbeing data manually in conjunction with the passive data collection: "It could ask what is your current feeling right now, it could use [that with passive sensing] to say maybe something is up. I think that kind of makes good sense" (W2).

Overall, participants from all three stakeholder groups also stressed the importance of having policies that required managers to undergo training processes to support them in appropriately using the wellbeing app. For example, participants described that managers should learn what data is and isn't captured by the sensing inferences, so they could more accurately interpret the data insights before making decisions aided by them.

4.3 Individual-Level Impacts

4.3.1 Enabling Positive Workplace Behaviors. Some participants described that the wellbeing app could help identify and prevent working patterns that might detriment their wellbeing. For example, reflecting on their earlier months of employment, one worker envisioned having a similar wellbeing app could have helped them mitigate over-work and burnout:

"I was a computer engineer by degree, but I joined management, so I had to prove to people that I could do it, as a lot of questions were being raised by people around me. So I took up projects that weren't normal. I took on so many projects that I gradually started burning out to the extent that I was ill with typhoid, but was still working. I got some escalations through senior leadership, and then I had to deal with them [..] I think if technology could have helped me [..], wouldn't have been in that worst place in the 1st place" (W04, Storyboard WPS).

To support such positive behaviors, one participant advocated for designing wellbeing technologies that empower individual workers to enforce their own desired workplace norms: "It's like humans are adapting to the norms of the systems versus the other way around. And so, how do we help the users build those boundaries? And the technology adapts to that versus the other way around." (A11).

4.3.2 Concerns about the Prescriptive Nature of Recommendations. Participants were concerned that their individual needs could be overlooked by the recommendations provided by the wellbeing app. They pointed out that wellbeing recommendations may fit an overly simplified notion of wellbeing in a workplace context, causing discomfort to the worker who receives the recommendation. In particular, they described how their "workplace wellbeing" may be impacted by personal challenges unrelated to their work and workplace-specific incentives. Yet, wellbeing recommendations may not disambiguate these factors, causing discomfort or other harms to the individual worker.

Some workers were concerned that wellbeing-related recommendations might provide suggestions that overlook, or cause tensions with, career-related incentives that may not help with their work performance. For example, A6 described that a recommendation to take a break might be harmful to an employee if their goal is to get promoted; however, it could be valuable if they want to receive help forming a more sustainable working pattern. Without understanding the worker's preference in a given moment, the recommendation in the wellbeing app appeared to assume a preferred tradeoff between their goals for wellbeing versus career progression.

Moreover, participants were worried that recommendations might be superficial or ineffective because the wellbeing app cannot delineate whether their problems are caused by workplace-specific versus personal factors. A10 was concerned that in Storyboard WPS, the app might recommend an individual to go back home after work hours when they purposely work overtime as they do not have a happy domestic life at home, exacerbating their domestic life further. This participant contextualized this case with women in India, "women are 35% of our workforce, [..] one of the primary reasons women work in the workplace is to avoid their family issues at home." Relatedly, workers described feelings of discomfort with a wellbeing app that suggests workplace-specific tips for improvement because sensed patterns of lower wellbeing may also be signs of broader or more personal challenges the worker is facing:

"So you're jumping to a solution without knowing the root cause. I might be tired because I'm physically sick, or because my work bores me, or because I have a small baby that's teething, right? It's just could be so many things so. Energizing tips are unlikely to meet the root cause of the problem." (W6, Storyboard NFW).

4.3.3 Harm from Misalignment between Workers' Perceived Wellbeing and Sensed Wellbeing. Participants across all the stakeholder groups expressed concerns about seeing wellbeing recommendations that infer an emotional state that misaligns with their own understanding of their wellbeing. For example, participants imagined workers may feel emotional distress from receiving a recommendation similar to that described in Storyboard PJF. Because the wellbeing recommendation pertained to employment-related concerns, W8 described this could cause "panic." An AI builder similarly described how it might lead to feelings of "gaslighting" from the app:

"[..] If I'm doing well in my job, I would not want an AI to tell me: 'Hey, based on your number of completed tasks, [..] you may be struggling with some aspects of your work.' Excuse me, I know I'm doing a good job, and it feels like I'm being gaslit by this technology." (A2, Storyboard PJF).

Similarly, another participant described that receiving wellbeing recommendations in a workplace context risks feeling "patronizing" (A5, Storyboard ESI), given they or other workers may feel capable of identifying their own needs for wellbeing. To mitigate these concerns around providing inappropriate wellbeing recommendations, some participants in all three stakeholder groups

suggested that the wellbeing app instead connect them to human-based support so the worker may receive help more collaboratively improving their wellbeing, rather than attempting to give a recommendation itself.

5 DISCUSSION

Amidst multiple transitions in the workplace, including remote and hybrid work, organizations are increasingly implementing data-driven technologies that track workers' behaviors and actions. In parallel, this is growing corporate interest in adopting technologies that target the improvement of employees' wellbeing. A recent survey estimates worker wellbeing in the US costs to be ~20.4 Billion USD in 2021, which is forecasted to grow four-fold in the next five years [109]. Existing research and development on wellbeing technologies that use passive sensing have often focused on interactions between the individual user and the technology. However, growing corporate interest in adopting sensing-based wellbeing technologies for the workplace raises new questions about how such technologies may interface with complex organizational structures, interpersonal dynamics, and individual preferences. While there is an emerging line of work shedding light on data subjects' concerns and desires towards various forms of wellbeing-related workplace technologies (e.g., on Emotion AI [37]), we lack an in-depth understanding of how various organizational stakeholders envision these technologies may harm or benefit their workplace and selves.

In this study, we form a systematic understanding of the beneficial and harmful impacts that stakeholders envision at the organizational, interpersonal, and individual levels. To do so, we include participants across multiple roles—from organizational governors who benefit from a higher-level perspective on the governance needs and organizational goals of such technologies to worker data subjects who are often most directly impacted by the deployment of such technologies (yet have the least say in influencing the introduction of emergent technologies). Overall, our findings surface multiple concerns targeting ambiguities and misalignments around 1) the core definition of workplace wellbeing, 2) underlying technical limitations in how well sensing-based technologies can scale to meet individual workplace wellbeing preferences, and 3) inadequate policies and reliance on organizational culture for governing the appropriate use of such technologies.

Across all three layers of organizational, interpersonal, and individual impacts, our findings provide empirical evidence that what constitutes a "workplace wellbeing problem" is not easily definable within an organization, between workers with interpersonal relations, and across individual workers. In our work, participants had varying perspectives on whether certain behaviors and goals (e.g., feeling higher levels of satisfaction while working) were related to what they would define as "workplace wellbeing." These perspectives may not necessarily be moderated by their role in the workplace; rather, they may be more manifested by individual differences in underlying traits, life experiences, and perceptions. Prior work noted how these data-driven algorithms may not be sensitive to people's life events and may cause harms [110, 143], and Docherty and Biega [53] discussed in the context of digital wellbeing measurement, notions of wellbeing are not easily generalizable and scalable. Likewise, our study suggests assuming certain notions or factors contributing to "workplace wellbeing" through the design of the technology may be undesirable or, worse, harmful to workers who use them. Defining organizational wellbeing targets that do not align with workers' wellbeing goals may also produce misleading outcomes and decisions on how to better support workers. Yet, many existing workplace wellbeing technologies justify their reliance on passive-sensing and algorithmic inference approaches due to their perceived "objectiveness" and scalability, along with their convenience and unobtrusiveness [46, 111]. As such, workplace wellbeing sensing technology research has often focused narrowly on a specific wellbeing problem (e.g., sedentary behavior at work, working overtime). However, our findings strongly suggest that the effectiveness of sensing wellbeing is subjective upon an individual's context-specific needs and desires for supporting their wellbeing. Therefore, proxy measures for wellbeing (e.g., relating productivity-related measures) may be socially contestable, failing to meet all individual wellbeing targets if deployed at scale.

Relatedly, participants in this study also surfaced the importance of understanding the *context* surrounding their workplace behaviors and wellbeing needs. This was especially pertinent when considering how their managers may use this information to inform team decisions. Moreover, rather than relying solely on passive sensing technologies for identifying patterns in workers' wellbeing, participants expressed a desire to explore how active participation can support the design of improved wellbeing technologies. On the one hand, there is an opportunity to explore how workers may be empowered through self-reported, qualitative wellbeing documentation. These methods can simultaneously be unobtrusive and relevant while providing workers with additional agency and control over algorithmic inferences. At the same time, however, such technologies should be governed with considerations around how they may increase risks of privacy and anonymity breaches in the workplace. Moreover, prior literature on the privacy paradox [13] and empowering resignation [147] suggest that enabling greater customizability and control over data collection may in fact lead to increased resignation over data sharing decisions. Future research should explore whether and how personalized wellbeing technologies, combining active and passive mechanisms, could, if at all, help mitigate some worker burdens without exacerbating others.

Participants' concerns in our study surfaced a critical lack of—and need for—regulations that help govern the responsible implementation and use of workplace wellbeing technologies. Even if wellbeing technologies are designed to meet the individual needs and desires of workers, they may be irresponsibly used by those in higher positions of power (e.g., leaders, managers), after deployment. In our study, participants described concerns about how organization-level policies could further disadvantage workers and prioritize organizational needs (e.g., ensuring workers cannot begin lawsuits against the company). Participants also described that workers subjected to these technologies may not always have the leverage within their organization to meaningfully communicate and report when they believe their data is being used unfairly. Our findings suggest that to design truly worker-centered wellbeing technologies, it is not enough to understand workers' needs and concerns towards wellbeing technologies. Rather, it is critical to understand how these technologies may live within a broader socio-ecological context over time. Beyond exploring how worker-centered wellbeing technology could be co-designed with workers, future work should also explore how to engage workers in ideating, designing, and advocating for worker-centered policies and regulations that help ensure deployed technologies are responsibly used and maintained.

5.1 Design Implications

We provide design implications based on our findings, for organizations interested in developing wellbeing technologies and researchers designing or studying these technologies. However, we note that our findings suggest designing truly worker-centered workplace wellbeing technologies governed by organizations may be a *wicked problem* [124, 132]—a goal that is difficult or impossible to solve, in this setting, due to organizational incentive structures and power differentials that may vary widely from workplace-to-workplace. Therefore, we caution that these implications are only appropriate to understand *whether* and *when* there is good reason to believe data-driven wellbeing technologies may bring more benefit than harm to workers, in practice. We additionally include implications for how non-technical worker wellbeing support may complement or replace workplace wellbeing technologies.

• Deliberate with impacted stakeholders what notions of "workplace wellbeing" they feel are appropriate and desirable to target through the use of technology, before deciding to move

forward with designing. Begin by understanding their workplace boundaries and needs, to form a design space for collaboratively ideating on both potential technical and non-technical solutions. Avoid design ideation driven by the availability of technical capabilities alone.

- Consider carefully how the design of workplace wellbeing technology may shift responsibility for wellbeing challenges across individuals and the organization. Certain design decisions (e.g., about the types of wellbeing inferences or recommendations) may risk placing unwarranted blame and responsibility on individual workers, as voiced by participants in Sections 4.3.2, 4.3.3, 4.1.2.
- Ensure that wellbeing technologies are not deployed as a ploy to promote "workplace problem washing," by considering carefully whether the root problems of workplace wellbeing challenges may be addressable through technology, or should be complemented or replaced by other forms of non-technical, care-based human support.
- Provide individual workers with the power to decide whether, when, and with whom they would like to share any collected wellbeing data. Given that social relations with colleagues, managers, and the organization differ for each individual, workers may have different desires for (not) sharing certain data. Also find ways to ensure that workers have an opportunity to consent and take back consent, using methods that minimize the influences of potential external incentives and pressures (e.g., placed by workers' managers or leadership, as described in Section 4.1.2).
- Rather than relying solely on quantitative and passive data collection, consider how qualitative
 and actively collected data could provide complementary insights to workers while being less
 prone to causing harms. Qualitative documentation of their wellbeing and related practices
 may help workers better understand the context surrounding trends in their overall wellbeing,
 as well as aid the interpretation of data-driven wellbeing inferences.
- Involve impacted stakeholders, not just in the design of the wellbeing technology, but in informing the policies and regulations that govern the use of the technology. Even if wellbeing technologies are designed to support workers, once deployed in practice, they could still be used in harmful ways if governance mechanisms disadvantage workers (as described in Section 4.1.3). Ensure there are infrastructural mechanisms in place that provide workers with opportunities for recourse to potential inappropriate corporate or managerial uses of the technology (e.g., by developing worker unions).

5.2 Limitations and Future Directions

Our work has limitations, which also suggest interesting future directions. Our work studies and gathers perspectives from information workers, and we cannot make generalized claims about the impact of and perceptions towards sensing technologies for other kinds of work and workplaces. In addition, the design of our study protocol included explaining to participants the objectives of the study, including being transparent about our motives to understand their perspectives on hypothetical and envisioned technologies in the workplace. It is possible that some participants may have had an unconscious bias about implicitly interpreting that the study was about a "product-testing." This may have led to responses that were over-optimistic about the use of the depicted technologies. Furthermore, the ordering in which the storyboards were shown may have played a role in influencing participants' perceptions (e.g., participants sometimes gave relative responses such as "This storyboard is better than the previous one"). While we shuffled the order of storyboards shown to each participant to help mitigate this risk, that does not eliminate potential problems with relative perception bias.

6 CONCLUSION

Workplace settings surface new complexities that may complicate the in-practice desirability and responsible use of these technologies. Moreover, these technologies implicate a broad range of stakeholders—including those who are impacted by and impact the deployment of, these technologies. In our study, we conducted storyboard-driven interviews with 33 stakeholders across three participant groups: organizational governors, AI builders, and worker data subjects. Grounded by storyboards inspired by prior research literature proposing various wellbeing sensing technologies, we elicited stakeholders' envisioned harmful and beneficial impacts of wellbeing support in the workplace. We focused our study on understanding *why* the workplace settings—with their complex organizational and social structures—surface unique concerns for workers, and *how* the design of wellbeing technologies may interface with these challenges. Further, we engaged stakeholders in envisioning organizational, social, and technical mitigation strategies to address these concerns.

REFERENCES

- [1] Daniel A Adler, Emily Tseng, Khatiya C Moon, John Q Young, John M Kane, Emanuel Moss, David C Mohr, and Tanzeem Choudhury. 2022. Burnout and the Quantified Workplace: Tensions around Personal Sensing Interventions for Stress in Resident Physicians. (2022).
- [2] Ifeoma Ajunwa. 2020. The "black box" at work. Big Data & Society 7, 2 (2020), 2053951720966181.
- [3] Ifeoma Ajunwa, Kate Crawford, and Joel S Ford. 2016. Health and big data: An ethical framework for health information collection by corporate wellness programs. *Journal of Law, Medicine & Ethics* 44, 3 (2016), 474–480.
- [4] Ifeoma Ajunwa, Kate Crawford, and Jason Schultz. 2017. Limitless worker surveillance. California Law Review (2017).
- [5] Saleema Amershi, Dan Weld, Mihaela Vorvoreanu, Adam Fourney, Besmira Nushi, Penny Collisson, Jina Suh, Shamsi Iqbal, Paul N Bennett, Kori Inkpen, et al. 2019. Guidelines for human-AI interaction. In *Proceedings of the 2019 chi conference on human factors in computing systems.* 1–13.
- [6] Chittaranjan Andrade. 2020. The limitations of online surveys. Indian journal of psychological medicine 42, 6 (2020).
- [7] Alejandro Barredo Arrieta, Natalia Díaz-Rodríguez, Javier Del Ser, Adrien Bennetot, Siham Tabik, Alberto Barbado, Salvador García, Sergio Gil-López, Daniel Molina, Richard Benjamins, et al. 2020. Explainable Artificial Intelligence (XAI): Concepts, taxonomies, opportunities and challenges toward responsible AI. Information fusion 58 (2020).
- [8] Artur Baldauf, Heribert Reisinger, and William C Moncrief. 1999. Examining motivations to refuse in industrial mail surveys. Journal of the Market Research Society 41, 3 (1999), 345–354.
- [9] Kirstie Ball. 2010. Workplace surveillance: An overview. Labor History 51, 1 (2010), 87–106.
- [10] Chelsea Barabas, Colin Doyle, JB Rubinovitz, and Karthik Dinakar. 2020. Studying up: reorienting the study of algorithmic fairness around issues of power. In *Proc. 2020 Conference on Fairness, Accountability, and Transparency.*
- [11] Michael Barbaro. 2022. The Rise of Workplace Surveillance: Is your productivity being electronically monitored by your bosses? https://www.nytimes.com/2022/08/24/podcasts/the-daily/workplace-surveillance-productivitytracking.html?. Accessed: 2022-09-07.
- [12] Michael Barbaro and Sabrina Tavernise. 2022. The Rise of Workplace Surveillance. https://open.spotify.com/episode/5nsZm0lAW0AopfmegSjeEd?si=SISifePrQOGJHLEXCGF2wg&nd=1
- [13] Susan B Barnes. 2006. A privacy paradox: Social networking in the United States. First Monday 11, 9 (2006).
- [14] Solon Barocas, Kate Crawford, Aaron Shapiro, and Hanna Wallach. 2017. The problem with bias: Allocative versus representational harms in machine learning. In 9th Annual conference of the special interest group for computing, information and society.
- [15] Yehuda Baruch and Brooks C Holtom. 2008. Survey response rate levels and trends in organizational research. *Human relations* (2008).
- [16] Gianluca Biggio and ClaudioG Cortese. 2013. Well-being in the workplace through interaction between individual characteristics and organizational context. *International journal of qualitative studies on health and well-being* 8, 1 (2013), 19823.
- [17] Mehrab Bin Morshed, Javier Hernandez, Daniel McDuff, Jina Suh, Esther Howe, et al. 2022. Advancing the Understanding and Measurement of Workplace Stress in Remote Information Workers from Passive Sensors and Behavioral Data. In 2022 10th International Conference on Affective Computing and Intelligent Interaction (ACII). IEEE.
- [18] Mehrab Bin Morshed, Koustuv Saha, Richard Li, Sidney K. D'Mello, Munmun De Choudhury, Gregory D. Abowd, and Thomas Plötz. 2019. Prediction of Mood Instability with Passive Sensing. PACM IMWUT (2019).
- [19] Anna Bleakley, Daniel Rough, Justin Edwards, Philip Doyle, Odile Dumbleton, Leigh Clark, Sean Rintel, Vincent Wade, and Benjamin R Cowan. 2022. Bridging social distance during social distancing: exploring social talk and

- remote collegiality in video conferencing. Human-Computer Interaction 37, 5 (2022), 404-432.
- [20] Matthew T Bodie, Miriam A Cherry, Marcia L McCormick, and Jintong Tang. 2017. The law and policy of people analytics. U. Colo. L. Rev. 88 (2017), 961.
- [21] Margarita Boyarskaya, Alexandra Olteanu, and Kate Crawford. 2020. Overcoming failures of imagination in AI infused system development and deployment. Navigating the Broader Impacts of AI Research Workshop at NeurIPS 2020 (2020).
- [22] danah boyd and Kate Crawford. 2012. Critical questions for big data: Provocations for a cultural, technological, and scholarly phenomenon. *Information, communication & society* 15, 5 (2012), 662–679.
- [23] Virginia Braun and Victoria Clarke. 2006. Using Thematic Analysis in Psychology. *Qualitative Research in Psychology* 3, 2 (2006), 77–101. https://doi.org/10.1191/1478088706qp063oa
- [24] Chloë Brown, Christos Efstratiou, Ilias Leontiadis, Daniele Quercia, Cecilia Mascolo, James Scott, and Peter Key. 2014.
 The architecture of innovation: Tracking face-to-face interactions with ubicomp technologies. In Proceedings of the 2014 ACM International Joint Conference on Pervasive and Ubiquitous Computing. ACM, 811–822.
- [25] Alex Bryson, John Forth, and Lucy Stokes. 2014. Does worker wellbeing affect workplace performance. *Department for Business Innovation & Skills* (2014).
- [26] Michael J Brzozowski. 2009. WaterCooler: exploring an organization through enterprise social media. In Proceedings of the ACM 2009 international conference on Supporting group work. ACM, 219–228.
- [27] Ralph Catalano. 1979. Health, behavior and the community: An ecological perspective. Pergamon Press New York.
- [28] M Cecchinato, S Gould, and F.H. Pitts. [n.d.]. Self-Tracking & Sousveillence at Work: Insights from Human-Computer Interaction & Social Science. In *Augmented Exploitation: Artificial Intelligence, Automation, and Work.* Pluto Press.
- [29] Larry Chan, Vedant Das Swain, Christina Kelley, Kaya de Barbaro, Gregory D Abowd, and Lauren Wilcox. 2018. Students' Experiences with Ecological Momentary Assessment Tools to Report on Emotional Well-being. IMWUT (2018).
- [30] Stevie Chancellor, Michael L Birnbaum, Eric D Caine, Vincent MB Silenzio, and Munmun De Choudhury. 2019. A taxonomy of ethical tensions in inferring mental health states from social media. In *Proceedings of the conference on fairness, accountability, and transparency*. 79–88.
- [31] EunJeong Cheon, Cristina Zaga, Hee Rin Lee, Maria Luce Lupetti, Lynn Dombrowski, and Malte F Jung. 2021. Human-Machine Partnerships in the Future of Work: Exploring the Role of Emerging Technologies in Future Workplaces. In Companion Publication of the 2021 Conference on Computer Supported Cooperative Work and Social Computing. 323–326.
- [32] Chia-Fang Chung, Nanna Gorm, Irina A Shklovski, and Sean Munson. 2017. Finding the right fit: understanding health tracking in workplace wellness programs. In Proceedings of the 2017 CHI conference on human factors in computing systems. ACM, 4875–4886.
- [33] Victoria Clarke, Virginia Braun, and Nikki Hayfield. 2015. Thematic analysis. Qualitative psychology: A practical guide to research methods 222, 2015 (2015), 248.
- [34] CHIWORK Collective, Naveena Karusala, Nabil Al Nahin Ch, Diana Tosca, Alberta A Ansah, Emeline Brulé, Nadia Fereydooni, Le-En Huang, Azra Ismail, Pranjal Jain, et al. 2022. Human-Computer Interaction and the Future of Work. In CHI Conference on Human Factors in Computing Systems Extended Abstracts. 1–3.
- [35] Thomas W Colligan and Eileen M Higgins. 2006. Workplace stress: Etiology and consequences. *Journal of workplace behavioral health* (2006).
- [36] Victor P Cornet and Richard J Holden. 2018. Systematic review of smartphone-based passive sensing for health and wellbeing. Journal of biomedical informatics 77 (2018), 120–132.
- [37] Shanley Corvite, Kat Roemmich, Tillie Rosenberg, and Nazanin Andalibi. 2022. Data Subjects' Perspectives on Emotion Artificial Intelligence Use in the Workplace: A Relational Ethics Lens. Proceedings of the ACM on Human-Computer Interaction (2022).
- [38] Amanda Coston, Anna Kawakami, Haiyi Zhu, Ken Holstein, and Hoda Heidari. 2022. A Validity Perspective on Evaluating the Justified Use of Data-driven Decision-making Algorithms. arXiv preprint arXiv:2206.14983 (2022).
- [39] W Alec Cram, Martin Wiener, Monideepa Tarafdar, Alexander Benlian, et al. 2020. Algorithmic Controls and their Implications for Gig Worker Well-being and Behavior.. In ICIS.
- [40] Kate Crawford. 2017. The trouble with bias. In Conference on Neural Information Processing Systems, invited speaker.
- [41] Kate Crawford, Meredith Whittaker, Madeleine Clare Elish, Solon Barocas, Aaron Plasek, and Kadija Ferryman. 2016. The AI now report. The Social and Economic Implications of Artificial Intelligence Technologies in the Near-Term (2016).
- [42] Vedant Das Swain et al. 2019. A Multisensor Person-Centered Approach to Understand the Role of Daily Activities in Job Performance with Organizational Personas. *PACM IMWUT* (2019).
- [43] Vedant Das Swain, Victor Chen, Shrija Mishra, Stephen M Mattingly, Gregory D Abowd, and Munmun De Choudhury. 2022. Semantic Gap in Predicting Mental Wellbeing through Passive Sensing. In *CHI Conference on Human Factors in Computing Systems.* 1–16.

- [44] Vedant Das Swain, Javier Hernandez, Brian Houck, Koustuv Saha, Jina Suh, Ahad Chaudhry, Tenny Cho, Wendy Guo, Shamsi Iqbal, and Mary Czerwinski. 2023. Focused Time Saves Nine: Evaluating Computer-Assisted Protected Time for Hybrid Information Work. In Proceedings of the 2023 CHI Conference on Human Factors in Computing Systems.
- [45] Vedant Das Swain, Manikanta D. Reddy, Kari Anne Nies, Louis Tay, Munmun De Choudhury, and Gregory D. Abowd. 2019. Birds of a Feather Clock Together: A Study of Person-Organization Fit Through Latent Activity Routines. Proc. ACM Hum.-Comput. Interact CSCW (2019).
- [46] Vedant Das Swain, Koustuv Saha, Gregory D Abowd, and Munmun De Choudhury. 2020. Social media and ubiquitous technologies for remote worker wellbeing and productivity in a post-pandemic world. In 2020 IEEE Second International Conference on Cognitive Machine Intelligence (CogMI). IEEE, 121–130.
- [47] Vedant Das Swain, Koustuv Saha, Manikanta D Reddy, Hemang Rajvanshy, Gregory D Abowd, and Munmun De Choudhury. 2020. Modeling Organizational Culture with Workplace Experiences Shared on Glassdoor. In CHI.
- [48] Scott Davidoff, Min Kyung Lee, Anind K Dey, and John Zimmerman. 2007. Rapidly exploring application design through speed dating. In *International conference on ubiquitous computing*. Springer, 429–446.
- [49] Munmun De Choudhury and Scott Counts. 2013. Understanding affect in the workplace via social media. In *Proceedings* of the 2013 conference on Computer supported cooperative work. ACM, 303–316.
- [50] Jan-Emmanuel De Neve, Ed Diener, Louis Tay, and Cody Xuereb. 2013. The objective benefits of subjective well-being. World happiness report (2013).
- [51] Joan DiMicco, David R Millen, Werner Geyer, Casey Dugan, Beth Brownholtz, and Michael Muller. 2008. Motivations for social networking at work. In *Proc. ACM conference on Computer supported cooperative work*. ACM.
- [52] Joan Morris DiMicco, Werner Geyer, David R Millen, Casey Dugan, and Beth Brownholtz. 2009. People sensemaking and relationship building on an enterprise social network site. In 2009 42nd Hawaii International Conference on System Sciences. IEEE, 1–10.
- [53] Niall Docherty and Asia J Biega. 2022. (Re) Politicizing Digital Well-Being: Beyond User Engagements. In CHI Conference on Human Factors in Computing Systems. 1–13.
- [54] Upol Ehsan, Q Vera Liao, Michael Muller, Mark O Riedl, and Justin D Weisz. 2021. Expanding explainability: Towards social transparency in ai systems. In *Proceedings of the 2021 CHI Conference on Human Factors in Computing Systems*.
- [55] Virginia Eubanks. 2018. Automating inequality: How high-tech tools profile, police, and punish the poor. St. Martin's Press.
- [56] Rosta Farzan, Joan M DiMicco, David R Millen, Casey Dugan, Werner Geyer, and Elizabeth A Brownholtz. 2008. Results from deploying a participation incentive mechanism within the enterprise. In Proceedings of the SIGCHI conference on Human factors in computing systems.
- [57] Matthew Finnegan. 2020. The New Normal: When work-from-home means the boss is watching. https://www.computerworld.com/article/3586616/the-new-normal-when-work-from-home-means-the-boss-is-watching.html. Accessed: 2022-09-07.
- [58] Matthew Finnegan. 2022. Q&A: How employee monitoring can sometimes do more harm than good. https://www.computerworld.com/article/3669235/qa-how-employee-monitoring-can-sometimes-do-more-harm-than-good.html
- [59] Robert J Fisher. 1993. Social desirability bias and the validity of indirect questioning. *Journal of consumer research* 20, 2 (1993), 303–315.
- [60] Michel Foucault. 1979. Discipline and Punish: The birth of the prison. Vintage Books.
- [61] Barbara L Fredrickson. 2000. Extracting meaning from past affective experiences: The importance of peaks, ends, and specific emotions. Cognition & Emotion 14, 4 (2000), 577–606.
- [62] Jon Froehlich, Mike Y Chen, Sunny Consolvo, Beverly Harrison, and James A Landay. 2007. MyExperience: a system for in situ tracing and capturing of user feedback on mobile phones. In Proceedings of the 5th international conference on Mobile systems, applications and services.
- [63] Timnit Gebru, Jamie Morgenstern, Briana Vecchione, Jennifer Wortman Vaughan, Hanna Wallach, Hal Daumé Iii, and Kate Crawford. 2021. Datasheets for datasets. Commun. ACM 64, 12 (2021), 86–92.
- [64] Werner Geyer, Casey Dugan, Joan DiMicco, David R Millen, Beth Brownholtz, and Michael Muller. 2008. Use and reuse of shared lists as a social content type. In Proceedings of the SIGCHI Conference on Human Factors in Computing Systems. ACM, 1545–1554.
- [65] Saby Ghoshray. 2013. Employer surveillance versus employee privacy: The new reality of social media and workplace privacy. N. Ky. L. Rev. 40 (2013), 593.
- [66] Irene Gianakos. 2002. Predictors of coping with work stress: The influences of sex, gender role, social desirability, and locus of control. *Sex Roles* 46, 5 (2002), 149–158.
- [67] Eric Gilbert. 2012. Phrases that signal workplace hierarchy. In Proceedings of the ACM 2012 conference on Computer Supported Cooperative Work. ACM, 1037–1046.

[68] Jonathan Grudin. 1988. Why CSCW applications fail: problems in the design and evaluation of organizational interfaces. In *Proceedings of the 1988 ACM conference on Computer-supported cooperative work.* 85–93.

- [69] Javier Hernandez, Josh Lovejoy, Daniel McDuff, Jina Suh, Tim O'Brien, Arathi Sethumadhavan, Gretchen Greene, Rosalind Picard, and Mary Czerwinski. 2021. Guidelines for assessing and minimizing risks of emotion recognition applications. In 2021 9th International Conference on Affective Computing and Intelligent Interaction (ACII). IEEE, 1–8.
- [70] Karina Hernandez. 2020. Even if you're working from home, your employer is still keeping track of your productivity—here's what you need to know. https://www.cnbc.com/2020/03/19/when-working-from-home-employers-are-watching---heres-what-to-know.html
- [71] Eloanni Hickok, Ann Skeet, Christina Colclough, Jonnie Penn, and Richard Zuroff. 2022. Framework for Promoting Workforce Well-being in the AI-Integrated Workplace. (2022).
- [72] Randy Hodson, Sean Creighton, Cheryl Sorenson Jamison, Sabine Rieble, and Sandy Welsh. 1994. Loyalty to whom? Workplace participation and the development of consent. *Human Relations* 47, 8 (1994), 895–909.
- [73] Kenneth Holstein, Bruce M McLaren, and Vincent Aleven. 2019. Designing for complementarity: Teacher and student needs for orchestration support in AI-enhanced classrooms. In *International conference on artificial intelligence in education*. Springer, 157–171.
- [74] Kenneth Holstein, Jennifer Wortman Vaughan, Hal Daumé III, Miro Dudik, and Hanna Wallach. 2019. Improving fairness in machine learning systems: What do industry practitioners need?. In Proceedings of the 2019 CHI conference on human factors in computing systems. 1–16.
- [75] Esther Howe, Jina Suh, Mehrab Bin Morshed, Daniel McDuff, Kael Rowan, Javier Hernandez, Marah Ihab Abdin, Gonzalo Ramos, Tracy Tran, and Mary P Czerwinski. 2022. Design of Digital Workplace Stress-Reduction Intervention Systems: Effects of Intervention Type and Timing. In CHI Conference on Human Factors in Computing Systems. 1–16.
- [76] Noura Howell, John Chuang, Abigail De Kosnik, Greg Niemeyer, and Kimiko Ryokai. 2018. Emotional biosensing: Exploring critical alternatives. Proceedings of the ACM on Human-Computer Interaction 2, CSCW (2018), 1–25.
- [77] Yitong Huang, Steve Benford, Holly Blake, et al. 2019. Digital interventions to reduce sedentary behaviors of office workers: scoping review. *Journal of medical Internet research* 21, 2 (2019), e11079.
- [78] Lucas D Introna. 2000. Workplace surveillance, privacy and distributive justice. Acm Sigcas Computers and Society 30, 4 (2000), 33–39.
- [79] Abigail Z Jacobs and Hanna Wallach. 2021. Measurement and fairness. In Proceedings of the 2021 ACM conference on fairness, accountability, and transparency. 375–385.
- [80] Maurice Jakesch, Zana Buçinca, Saleema Amershi, and Alexandra Olteanu. 2022. How Different Groups Prioritize Ethical Values for Responsible AI. In 2022 ACM Conference on Fairness, Accountability, and Transparency (Seoul, Republic of Korea) (FAccT '22). Association for Computing Machinery, New York, NY, USA, 14 pages.
- [81] Chester Chun Seng Kam and John P Meyer. 2015. How careless responding and acquiescence response bias can influence construct dimensionality: The case of job satisfaction. *Organizational Research Methods* (2015).
- [82] Jodi Kantor. 2022. Don't Worry, We're Not Actually Monitoring Your Productivity. https://www.nytimes.com/2022/ 08/19/insider/productivity-tracker.html
- [83] Jodi Kantor and Arya Sundaram. 2022. The Rise of Worker Productivity Score. https://www.nytimes.com/interactive/ 2022/08/14/business/worker-productivity-tracking.html
- [84] Harmanpreet Kaur, Daniel McDuff, Alex C Williams, Jaime Teevan, and Shamsi T Iqbal. 2022. "I Didn't Know I Looked Angry": Characterizing Observed Emotion and Reported Affect at Work. In CHI Conference on Human Factors in Computing Systems. 1–18.
- [85] Dee K Knight, Christy Crutsinger, and HaeJung Kim. 2006. The impact of retail work experience, career expectation, and job satisfaction on retail career intention. Clothing and Textiles Research Journal 24, 1 (2006), 1–14.
- [86] Seyma Kucukozer-Cavdar, Tugba Taskaya-Temizel, Abhinav Mehrotra, Mirco Musolesi, and Peter Tino. 2021. Designing Robust Models for Behaviour Prediction Using Sparse Data from Mobile Sensing: A Case Study of Office Workers' Availability for Well-being Interventions. ACM Transactions on Computing for Healthcare 2, 4 (2021), 1–33.
- [87] Frederick S Lane. 2003. The naked employee: How technology is compromising workplace privacy. AMACOM Div American Mgmt Assn.
- [88] Jongseo Lee and Juyoung Kang. 2017. A Study on Job Satisfaction Factors in Retention and Turnover Groups using Dominance Analysis and LDA Topic Modeling with Employee Reviews on Glassdoor. com. (2017).
- [89] Min Kyung Lee, Daniel Kusbit, Evan Metsky, and Laura Dabbish. 2015. Working with machines: The impact of algorithmic and data-driven management on human workers. In *Proceedings of the 33rd annual ACM conference on human factors in computing systems*. 1603–1612.
- [90] Min Kyung Lee, Ishan Nigam, Angie Zhang, Joel Afriyie, Zhizhen Qin, and Sicun Gao. 2021. Participatory algorithmic management: Elicitation methods for worker well-being models. In Proceedings of the 2021 AAAI/ACM Conference on AI, Ethics, and Society. 715–726.

- [91] Paul M Leonardi and Jeffrey W Treem. 2020. Behavioral visibility: A new paradigm for organization studies in the age of digitization, digitalization, and datafication. *Organization Studies* 41, 12 (2020), 1601–1625.
- [92] David Leonhardt. 2022. You're Being Watched. https://www.nytimes.com/2022/08/15/briefing/workers-tracking-productivity-employers.html
- [93] Q Vera Liao, Daniel Gruen, and Sarah Miller. 2020. Questioning the AI: informing design practices for explainable AI user experiences. In *Proceedings of the 2020 CHI Conference on Human Factors in Computing Systems*. 1–15.
- [94] Q Vera Liao and Michael Muller. 2019. Enabling value sensitive AI systems through participatory design fictions. arXiv preprint arXiv:1912.07381 (2019).
- [95] P Litchfield. 2021. Workplace wellbeing. Perspectives in Public Health 141, 1 (2021), 11-12.
- [96] Craig R Littler. 1978. Understanding taylorism. British Journal of Sociology (1978), 185-202.
- [97] David Lyon. 2003. Surveillance as social sorting: Privacy, risk, and digital discrimination. Psychology Press.
- [98] Michael Madaio, Lisa Egede, Hariharan Subramonyam, Jennifer Wortman Vaughan, and Hanna Wallach. 2022. Assessing the Fairness of AI Systems: AI Practitioners' Processes, Challenges, and Needs for Support. Proceedings of the ACM on Human-Computer Interaction 6, CSCW1 (2022), 1–26.
- [99] Michael A Madaio, Luke Stark, Jennifer Wortman Vaughan, and Hanna Wallach. 2020. Co-designing checklists to understand organizational challenges and opportunities around fairness in AI. In Proceedings of the 2020 CHI Conference on Human Factors in Computing Systems. 1–14.
- [100] Erin E Makarius, Debmalya Mukherjee, Joseph D Fox, and Alexa K Fox. 2020. Rising with the machines: A sociotechnical framework for bringing artificial intelligence into the organization. *Journal of Business Research* 120 (2020)
- [101] Kateryna Maltseva. 2020. Wearables in the workplace: The brave new world of employee engagement. *Business Horizons* 63, 4 (2020), 493–505.
- [102] Ivan Manokha. 2020. The implications of digital employee monitoring and people analytics for power relations in the workplace. Surveillance and Society 18, 4 (2020).
- [103] Peter Mantello, Manh-Tung Ho, Minh-Hoang Nguyen, and Quan-Hoang Vuong. 2021. Bosses without a heart: socio-demographic and cross-cultural determinants of attitude toward Emotional AI in the workplace. AI & society (2021), 1–23.
- [104] Gloria Mark, Shamsi Iqbal, Mary Czerwinski, and Paul Johns. 2014. Capturing the mood: facebook and face-to-face encounters in the workplace. In Proceedings of the 17th ACM conference on Computer supported cooperative work & social computing. ACM, 1082–1094.
- [105] Gloria Mark, Shamsi T Iqbal, Mary Czerwinski, and Paul Johns. 2014. Bored mondays and focused afternoons: The rhythm of attention and online activity in the workplace. In *Proceedings of the SIGCHI Conference on Human Factors* in Computing Systems. ACM, 3025–3034.
- [106] Gloria Mark, Shamsi T Iqbal, Mary Czerwinski, Paul Johns, Akane Sano, and Yuliya Lutchyn. 2016. Email duration, batching and self-interruption: Patterns of email use on productivity and stress. In *Proceedings of the 2016 CHI Conference on Human Factors in Computing Systems*. ACM, 1717–1728.
- [107] Aleksandar Matic, Venet Osmani, and Oscar Mayora-Ibarra. 2014. Mobile monitoring of formal and informal social interactions at workplace. In ACM International Joint Conference on Pervasive and Ubiquitous Computing.
- [108] Stephen M Mattingly et al. 2019. The Tesserae Project: Large-Scale, Longitudinal, In Situ, Multimodal Sensing of Information Workers. In CHI Ext. Abstracts.
- [109] Jeanne Meister. 2021. The Future Of Work Is Employee Well-Being. https://www.forbes.com/sites/jeannemeister/2021/08/04/the-future-of-work-is-worker-well-being/?sh=22cafb9f4aed. Accessed: 2022-08-31.
- [110] Eric Meyer. 2014. Inadvertent Algorithmic Cruelty. https://meyerweb.com/eric/thoughts/2014/12/24/inadvertent-algorithmic-cruelty/. Accessed: 2020-09-08.
- [111] Shayan Mirjafari, Kizito Masaba, Ted Grover, Weichen Wang, Pino Audia, Andrew T. Campbell, Nitesh V. Chawla, Vedant Das Swain, Munmun De Choudhury, Anind K. Dey, and et al. 2019. Differentiating Higher and Lower Job Performers in the Workplace Using Mobile Sensing. Proc. ACM IMWUT (2019).
- [112] Margaret Mitchell, Simone Wu, Andrew Zaldivar, Parker Barnes, Lucy Vasserman, Ben Hutchinson, Elena Spitzer, Inioluwa Deborah Raji, and Timnit Gebru. 2019. Model cards for model reporting. In *Proceedings of the conference on fairness, accountability, and transparency.* 220–229.
- [113] Tanushree Mitra and Eric Gilbert. 2012. Have you heard?: How gossip flows through workplace email. In ICWSM.
- [114] Tanushree Mitra, Michael Muller, N Sadat Shami, Abbas Golestani, and Mikhil Masli. 2017. Spread of Employee Engagement in a Large Organizational Network: A Longitudinal Analysis. Proceedings of the ACM on Human-Computer Interaction 1, CSCW (2017), 81.
- [115] David C Mohr, Aaron R Lyon, Emily G Lattie, Madhu Reddy, and Stephen M Schueller. 2017. Accelerating digital mental health research from early design and creation to successful implementation and sustainment. *Journal of*

- medical Internet research 19, 5 (2017), e7725.
- [116] David C Mohr, Ken R Weingardt, Madhu Reddy, and Stephen M Schueller. 2017. Three problems with current digital mental health research... and three things we can do about them. *Psychiatric services* 68, 5 (2017), 427–429.
- [117] Phoebe Moore and Lukasz Piwek. 2017. Regulating wellbeing in the brave new quantified workplace. *Employee Relations* (2017).
- [118] Phoebe Moore and Andrew Robinson. 2016. The quantified self: What counts in the neoliberal workplace. *new media & society* (2016).
- [119] Pegah Moradi and Karen Levy. 2020. The Future of Work in the Age of AI. In The Oxford handbook of ethics of AI.
- [120] Jonathan Muckell, Yuchi Young, and Mitch Leventhal. 2017. A wearable motion tracking system to reduce direct care worker injuries: An exploratory study. In Proceedings of the 2017 International Conference on Digital Health. 202–206.
- [121] Dennis R Nolan. 2003. Privacy and profitability in the technological workplace. Journal of Labor Research 24, 2 (2003), 207–232.
- [122] Daniel Olguín Olguín. 2011. Sensor-based organizational design and engineering. Ph.D. Dissertation. Massachusetts Institute of Technology.
- [123] Alexandra Olteanu, Carlos Castillo, Fernando Diaz, and Emre Kiciman. 2019. Social data: Biases, methodological pitfalls, and ethical boundaries. *Frontiers in Big Data* 2 (2019), 13.
- [124] Hyanghee Park, Daehwan Ahn, Kartik Hosanagar, and Joonhwan Lee. 2022. Designing Fair AI in Human Resource Management: Understanding Tensions Surrounding Algorithmic Evaluation and Envisioning Stakeholder-Centered Solutions. In CHI Conference on Human Factors in Computing Systems. 1–22.
- [125] Samir Passi and Solon Barocas. 2019. Problem formulation and fairness. In *Proceedings of the conference on fairness, accountability, and transparency.*
- [126] Jeffrey Pfeffer, Stacie Vilendrer, Grace Joseph, Jason Kim, and Sara J Singer. 2020. Employers' Role in Employee Health: Why They Do What They Do. *Journal of Occupational and Environmental Medicine* 62, 11 (2020), e601–e610.
- [127] Julian Posada. 2020. The Future of Work Is Here: Toward a Comprehensive Approach to Artificial Intelligence and Labour. arXiv preprint arXiv:2007.05843 (2020).
- [128] Mashfiqui Rabbi, Shahid Ali, Tanzeem Choudhury, and Ethan Berke. 2011. Passive and in-situ assessment of mental and physical well-being using mobile sensors. In Proceedings of the 13th international conference on Ubiquitous computing. 385–394.
- [129] Mashfiqui Rabbi, Min Hane Aung, Mi Zhang, and Tanzeem Choudhury. 2015. MyBehavior: automatic personalized health feedback from user behaviors and preferences using smartphones. In *Proc. Ubicomp*.
- [130] Inioluwa Deborah Raji, I Elizabeth Kumar, Aaron Horowitz, and Andrew Selbst. 2022. The Fallacy of AI Functionality. In ACM FAccT.
- [131] Inioluwa Deborah Raji, Andrew Smart, Rebecca N White, Margaret Mitchell, Timnit Gebru, Ben Hutchinson, Jamila Smith-Loud, Daniel Theron, and Parker Barnes. 2020. Closing the AI accountability gap: Defining an end-to-end framework for internal algorithmic auditing. In *Proceedings of the 2020 conference on fairness, accountability, and transparency*. 33–44.
- [132] Nancy Roberts. 2000. Wicked problems and network approaches to resolution. *International public management review* 1, 1 (2000), 1–19.
- [133] Pablo Robles-Granda, Suwen Lin, Xian Wu, Gonzalo J Martinez, Stephen M Mattingly, Edward Moskal, Aaron Striegel, Nitesh V Chawla, Sidney D'Mello, Julie Gregg, et al. 2021. Jointly predicting job performance, personality, cognitive ability, affect, and well-being. *IEEE Computational Intelligence Magazine* 16, 2 (2021), 46–61.
- [134] Kat Roemmich and Nazanin Andalibi. 2021. Data subjects' conceptualizations of and attitudes toward automatic emotion recognition-enabled wellbeing interventions on social media. *Proceedings of the ACM on Human-Computer Interaction* 5, CSCW2 (2021), 1–34.
- [135] Charlotte Christina Roossien, Marlon de Jong, Anne Maria Bonvanie, and Els Lisette Maria Maeckelberghe. 2021. Ethics in Design and Implementation of Technologies for Workplace Health Promotion: A Call for Discussion. Frontiers in Digital Health 3 (2021).
- [136] Alex Rosenblat, Tamara Kneese, and Danah Boyd. 2014. Workplace surveillance. *Open Society Foundations' Future of Work Commissioned Research Papers* (2014).
- [137] Enrica N Ruggs, Michelle R Hebl, Charlie Law, Cody B Cox, Mark V Roehling, and Richard L Wiener. 2013. Gone fishing: I-O psychologists' missed opportunities to understand marginalized employees' experiences with discrimination. Industrial and organizational psychology 6, 1 (2013), 39-60.
- [138] Daniel Russell, Carman Neustaedter, John Tang, Tejinder Judge, and Gary Olson. 2021. Videoconferencing in the Age of COVID: How Well Has It Worked Out?. In Extended Abstracts of the 2021 CHI Conference on Human Factors in Computing Systems. 1–2.
- [139] Selma Šabanović. 2010. Robots in society, society in robots. International Journal of Social Robotics 2 (2010).

- [140] Koustuv Saha et al. 2019. Social Media as a Passive Sensor in Longitudinal Studies of Human Behavior and Wellbeing. In CHI Ext. Abstracts. ACM.
- [141] Koustuv Saha and Shamsi Iqbal. 2023. Focus Time for Wellbeing and Work Engagement of Information Workers. In Proceedings of the 2023 CHI Conference on Human Factors in Computing Systems Extended Abstracts.
- [142] Koustuv Saha, Manikanta D Reddy, Stephen Mattingly, Edward Moskal, Anusha Sirigiri, and Munmun De Choudhury. 2019. Libra: On linkedin based role ambiguity and its relationship with wellbeing and job performance. *Proceedings of the ACM on Human-Computer Interaction* 3, CSCW (2019), 1–30.
- [143] Koustuv Saha, Jordyn Seybolt, Stephen M Mattingly, Talayeh Aledavood, Chaitanya Konjeti, Gonzalo J Martinez, Ted Grover, Gloria Mark, and Munmun De Choudhury. 2021. What life events are disclosed on social media, how, when, and by whom? In *Proceedings of the 2021 CHI conference on human factors in computing systems*. 1–22.
- [144] Koustuv Saha, Asra Yousuf, Louis Hickman, Pranshu Gupta, Louis Tay, and Munmun De Choudhury. 2021. A Social Media Study on Demographic Differences in Perceived Job Satisfaction. *Proceedings of the ACM on Human-Computer Ineraction (CSCW)* (2021).
- [145] Florian Schaule, Jan Ole Johanssen, Bernd Bruegge, and Vivian Loftness. 2018. Employing consumer wearables to detect office workers' cognitive load for interruption management. *Proceedings of the ACM on Interactive, Mobile, Wearable and Ubiquitous Technologies* 2, 1 (2018), 1–20.
- [146] Christie Napa Scollon, Chu-Kim Prieto, and Ed Diener. 2009. Experience sampling: promises and pitfalls, strength and weaknesses. In *Assessing well-being*. Springer, 157–180.
- [147] John S Seberger, Marissel Llavore, Nicholas Nye Wyant, Irina Shklovski, and Sameer Patil. 2021. Empowering resignation: There's an app for that. In *Proc. CHI Conference on Human Factors in Computing Systems*.
- [148] John S Seberger, Irina Shklovski, Emily Swiatek, and Sameer Patil. 2022. Still Creepy After All These Years: The Normalization of Affective Discomfort in App Use. In CHI Conference on Human Factors in Computing Systems.
- [149] Graham Sewell and James R Barker. 2006. Coercion versus care: Using irony to make sense of organizational surveillance. *Academy of Management review* 31, 4 (2006), 934–961.
- [150] N Sadat Shami, Michael Muller, Aditya Pal, Mikhil Masli, and Werner Geyer. 2015. Inferring employee engagement from social media. In *Proceedings of the 33rd Annual ACM Conference on Human Factors in Computing Systems*.
- [151] N Sadat Shami, Jeffrey Nichols, and Jilin Chen. 2014. Social media participation and performance at work: a longitudinal study. In *Proceedings of the SIGCHI Conference on Human Factors in Computing Systems*. ACM, 115–118.
- [152] N Sadat Shami, Jiang Yang, Laura Panc, Casey Dugan, Tristan Ratchford, Jamie C Rasmussen, Yannick M Assogba, Tal Steier, Todd Soule, Stela Lupushor, et al. 2014. Understanding employee social media chatter with enterprise social pulse. In *Proceedings of the 17th ACM conference on Computer supported cooperative work & social computing*.
- [153] Ben Shneiderman. 2020. Human-centered artificial intelligence: Reliable, safe & trustworthy. *International Journal of Human-Computer Interaction* (2020).
- [154] Kacper Sokol and Peter Flach. 2020. Explainability fact sheets: a framework for systematic assessment of explainable approaches. In Proceedings of the 2020 Conference on Fairness, Accountability, and Transparency. 56–67.
- [155] Luke Stark, Amanda Stanhaus, and Denise L Anthony. 2020. "i don't want someone to watch me while i'm working": Gendered views of facial recognition technology in workplace surveillance. Journal of the Association for Information Science and Technology 71, 9 (2020), 1074–1088.
- [156] Arthur A Stone, Joseph E Schwartz, John M Neale, Saul Shiffman, Christine A Marco, Mary Hickcox, Jean Paty, Laura S Porter, and Laura J Cruise. 1998. A comparison of coping assessed by ecological momentary assessment and retrospective recall. *Journal of personality and social psychology* (1998).
- [157] Hyewon Suh, Nina Shahriaree, Eric B Hekler, and Julie A Kientz. 2016. Developing and Validating the User Burden Scale: A Tool for Assessing User Burden in Computing Systems. In *Proceedings of the 2016 CHI Conference on Human Factors in Computing Systems*.
- [158] Christopher Till. 2019. Creating 'automatic subjects': Corporate wellness and self-tracking. Health (2019).
- [159] Richard Tomsett, Dave Braines, Dan Harborne, Alun Preece, and Supriyo Chakraborty. 2018. Interpretable to whom? A role-based model for analyzing interpretable machine learning systems. arXiv preprint arXiv:1806.07552 (2018).
- [160] Roger Tourangeau, Lance J Rips, and Kenneth Rasinski. 2000. *The psychology of survey response*. Cambridge University Press.
- [161] Thea F Van de Mortel et al. 2008. Faking it: social desirability response bias in self-report research. *Australian Journal of Advanced Nursing, The* 25, 4 (2008), 40.
- [162] Michael Veale and Frederik Zuiderveen Borgesius. 2021. Demystifying the Draft EU Artificial Intelligence Act—Analysing the good, the bad, and the unclear elements of the proposed approach. *Computer Law Review International* 22, 4 (2021), 97–112.
- [163] Claudia Wagner, Markus Strohmaier, Alexandra Olteanu, Emre Kıcıman, Noshir Contractor, and Tina Eliassi-Rad. 2021. Measuring algorithmically infused societies. *Nature* 595, 7866 (2021), 197–204.

[164] Rui Wang, Fanglin Chen, Zhenyu Chen, Tianxing Li, Gabriella Harari, Stefanie Tignor, Xia Zhou, Dror Ben-Zeev, and Andrew T Campbell. 2014. StudentLife: assessing mental health, academic performance and behavioral trends of college students using smartphones. In Proceedings of the 2014 ACM international joint conference on pervasive and ubiquitous computing. 3–14.

- [165] Weichen Wang, Gabriella M Harari, Rui Wang, Sandrine R Müller, Shayan Mirjafari, Kizito Masaba, and Andrew T Campbell. 2018. Sensing Behavioral Change over Time: Using Within-Person Variability Features from Mobile Sensing to Predict Personality Traits. PACM IMWUT (2018).
- [166] Myria Watkins Allen, Stephanie J Coopman, Joy L Hart, and Kasey L Walker. 2007. Workplace surveillance and managing privacy boundaries. Management Communication Quarterly 21, 2 (2007), 172–200.
- [167] Christine Wolf and Jeanette Blomberg. 2019. Evaluating the promise of human-algorithm collaborations in everyday work practices. Proceedings of the ACM on Human-Computer Interaction 3, CSCW (2019), 1–23.
- [168] Julan Xie, Hongyu Ma, Zhiqing E Zhou, and Hanying Tang. 2018. Work-related use of information and communication technologies after hours (W_ICTs) and emotional exhaustion: A mediated moderation model. *Computers in Human Behavior* 79 (2018), 94–104.
- [169] Anbang Xu, Haibin Liu, Liang Gou, Rama Akkiraju, Jalal Mahmud, Vibha Sinha, Yuheng Hu, and Mu Qiao. 2016. Predicting perceived brand personality with social media. In ICWSM.
- [170] Chi-Lan Yang, Naomi Yamashita, Hideaki Kuzuoka, Hao-Chuan Wang, and Eureka Foong. 2022. Distance Matters to Weak Ties: Exploring How Workers Perceive Their Strongly-and Weakly-Connected Collaborators in Remote Workplaces. Proceedings of the ACM on Human-Computer Interaction 6, GROUP (2022), 1–26.
- [171] Jun Yang, Omar Arif, Patricio A Vela, Jochen Teizer, and Zhongke Shi. 2010. Tracking multiple workers on construction sites using video cameras. *Advanced Engineering Informatics* 24, 4 (2010), 428–434.
- [172] Longqi Yang, David Holtz, Sonia Jaffe, Siddharth Suri, Shilpi Sinha, Jeffrey Weston, Connor Joyce, Neha Shah, Kevin Sherman, Brent Hecht, et al. 2022. The effects of remote work on collaboration among information workers. *Nature human behaviour* 6, 1 (2022), 43–54.
- [173] Angie Zhang, Alexander Boltz, Chun Wei Wang, and Min Kyung Lee. 2022. Algorithmic management reimagined for workers and by workers: Centering worker well-being in gig work. In CHI Conference on Human Factors in Computing Systems. 1–20.
- [174] Haiyi Zhu, Bowen Yu, Aaron Halfaker, and Loren Terveen. 2018. Value-sensitive algorithm design: Method, case study, and lessons. *Proceedings of the ACM on Human-Computer Interaction* 2, CSCW (2018), 1–23.
- [175] Kathryn Zickuhr. 2021. Workplace Surveillance Is Becoming the New Normal for US Workers. Washington Center for Equitable Growth. https://equitablegrowth. org/research-paper/workplace-surveillance-is-becomingthe-new-normal-forus-workers/. Institute for Research on Labor and Employment University of California, Berkeley 2521 (2021), 94720-5555.