arXiv:2211.13639v1 [quant-ph] 24 Nov 2022

Multipartite entanglement generation in coupled microcavity arrays

Marc Bostelmann, Steffen Wilksen, Frederik Lohof, and Christopher Gies

Institute for Theoretical Physics and Bremen Center for Computational

Material Science, University of Bremen, Bremen, Germany

(Dated: November 28, 2022)

We consider photonic arrays made from quantum emitters in optically coupled microcavities as a platform for entanglement generation. These offer a large degree of tunability with the possibility of site-selective optical excitation. Coherent pumping is considered to drive transitions between vacuum and entangled target states both in a time-dependent manner, and in a quantum bath engineering approach to create entanglement in the steady-state. We demonstrate a numerical scheme that allows to generalize the determination of excitation parameters to larger array sizes and different classes of entangled states. This study is a step towards using coupled cavity arrays as a hardware platform in novel quantum-photonic applications in quantum computing and quantum machine learning.

I. INTRODUCTION

Solid-state systems operating in the regime of cavity quantum electrodynamics (cQED) are being considered for many applications in optoelectronics, ranging from nanolasers [1] to quantum-light sources [2] and sensors [3] up to applications in quantum reservoir computing [4]. The modification of the optical density of states due to the presence of a cavity allows for tailoring and enhance spontaneous emission, which can be used to increase brightness and efficiency in a wide range of material systems [1, 5, 6]. Amongst these, quantum dots (QDs) are particularly interesting for applications in the quantum technologies, as their properties can be precisely tuned to match the embedding resonator structure [7–9]. They can function as a platform for entanglement generation [10]: By adding photonic connections between the cavities, e.g. by a network of waveguides [11] or external mirrors [12], fully or partially connected coupled cavity arrays (CCAs) can be realized [13–15]. In the spatially homogeneous case, CCAs foster collective modes that are delocalized over the whole array [16]. In these collective modes, photons can induce correlations in the electronic degrees of freedom of the quantum emitters that are located in distant cavities, perfectly combining an electronic system that is capable of hosting both classical and quantum correlations [17] with convenient accessibility of each individual cavity by optical excitation. For this reason, CCAs are of particular interest for several emerging technologies, such as the deterministic generation of multipartite entanglement (MPE) [18] and quantum reservoir computing [19]. CCAs have previously been considered for the generation of cluster states [18], Bell states [20], and GHZ states [21]. Another important class of MPE states are W states, which stand out due to their robustness against particle loss and their application in quantum communication protocols [22]. In general, MPE (as exhibited by GHZ and W states) is of great interest because of its superiority over bipartite entanglement from the viewpoint of state convertibility by local operations and classical communication (LOCC) [23]. Experimentally, W states (and other MPE states)

have been generated by entangling photons [24], superconducting qubits [25], or trapped ions [26]. Important platforms for experimental generation of spatially distributed quantum systems are atomic qubits [27, 28], superconducting qubits [29], spins in diamonds [30], spins in semiconductor quantum dots [31], and trapped ions [32]. Furthermore, different theoretical schemes for generating W states have been put forward [22, 33–37].

The purpose of this work is to analyze in detail how entanglement can be generated in CCAs using optical techniques. We provide a detailed analysis of the eigenspectrum and identify transitions into entangled target states, taking into account pump-induced energy renormalizations and symmetry considerations.

In Section II we introduce the system of CCAs and provide intuitive insight to its eigenstates in the presence of dissipative processes and coherent excitation, which is the foundation for the targeted excitation of entangled states using coherent excitation pulses in Section III. The generation scheme we introduce in this section is generalized to different classes of MPE target states in Section IV, where we demonstrate the scalability of our approach to target states of three and four qubits. The influence of symmetry and the possibility of generating antisymmetric states, such as phased W states, is the topic of Section V. Steady-state entanglement is a particularly relevant concept for novel quantum machine learning approaches, such as quantum reservoir computing, and is currently being investigated in the context of quantum bath engineering [38–40]. Therefore, we provide additional insight both into steady-state MPE generation, and the bath engineering concept in the framework of a Bloch-Redfield approach in Section VI [41].

II. THE CCA MODEL AND ITS EIGENSPECTRUM

We consider systems consisting of N single-mode cavities each containing a two-level emitter (qubit) as shown in Fig. 1. Adjacent cavities are coupled due to the overlap of their photonic modes [14, 42]. The qubits are driven

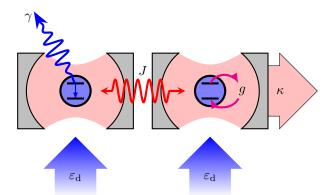


FIG. 1. Two cavities coupled with interaction strength J. Each cavity contains a qubit that is driven by an external laser with amplitude ε_d . The interaction between the cavities and the qubits is described by the Jaynes-Cummings model with the light-matter interaction strength g. Qubits and cavities lose energy through dissipative processes at the rates γ and κ , respectively.

coherently by external lasers whose respective frequencies can be detuned from those of the qubits. The Hamiltonian of the system is that of a driven Jaynes-Cummings-Hubbard system [43] and reads

$$H = H_{\rm q} + H_{\rm c} + H_{\rm c,q},\tag{1}$$

where $H_{\rm q}$, $H_{\rm c}$, and $H_{\rm c,q}$ are the qubit, cavity, and cavityqubit coupling Hamiltonian, respectively. These are given by (we set $\hbar = 1$)

$$H_{\rm q} = \sum_{i=1}^{N} \left[\omega_{\rm q} \sigma_i^+ \sigma_i^- + 2\varepsilon_{\rm q} \cos\left(\omega_{\rm d} t\right) \left(\sigma_i^+ + \sigma_i^-\right) \right], \quad (2)$$

$$H_{\rm c} = \sum_{i=1}^{N} \omega_{\rm c} a_i^{\dagger} a_i - \sum_{i,j} J_{ij} a_i^{\dagger} a_j, \qquad (3)$$

$$H_{\rm c,q} = \sum_{i=1}^{N} g\left(a_i^{\dagger}\sigma_i^{-} + a_i\sigma_i^{+}\right). \tag{4}$$

The intercavity hopping parameters J_{ij} between cavities i and j determine the network topology, and we use the convention $J_{ii} \equiv 0$ and $J_{ij} = J_{ji}$ for $J_{ij} \in \mathbb{R}$. We consider dissipative processes in terms of the Lindblad master equation,

$$\frac{\mathrm{d}}{\mathrm{d}t}\rho = \mathcal{L}\rho \equiv -\mathrm{i}[H,\rho] + \sum_{n} \mathcal{D}[C_{n}]\rho, \qquad (5)$$

with the (non-unitary) Liouvillian superoperator \mathcal{L} and the Lindblad dissipators

$$\mathcal{D}[C_n]\rho \equiv \frac{1}{2} \left(C_n \rho C_n^{\dagger} - C_n^{\dagger} C_n \rho + \text{h.c.} \right), \qquad (6)$$

where $C_n = \sqrt{\gamma_n} A_n$ are the collapse operators with an operator A_n that couples the system to an environment

at rate γ_n . The relevant processes considered in this work are cavity decay $(C_{\kappa} = \sqrt{\kappa}a_i)$, qubit decay $(C_{\gamma} = \sqrt{\gamma}\sigma_i^-)$ and pure dephasing $(C_{\gamma\varphi} = \sqrt{\gamma\varphi}\sigma_i^z)$.

It is convenient to move into the rotating frame $H \mapsto U (H - i\partial_t) U^{\dagger}$, by applying

$$U = \prod_{i=1}^{N} \exp\left[\mathrm{i}\omega_{\mathrm{d}}t \left(\sigma_{i}^{+}\sigma_{i}^{-} + a_{i}^{\dagger}a_{i}\right)\right], \qquad (7)$$

allowing us to neglect the fast-rotating terms of the form $e^{2i\omega_d t}a_i^{\dagger}$. As a consequence, the bare energies ω_q and ω_c are renormalized by the drive frequency ω_d . Let $\{|e\rangle, |g\rangle\}$ be the orthogonal basis of one qubit, where $|g\rangle$ is the ground state, and $|e\rangle$ is the excited state. We use the computational basis given by $\{|q_1\rangle \otimes |q_2\rangle \otimes \cdots \equiv |q_1q_2\ldots\rangle\}$ with $q_i \in \{e, g\}$.

For a two-qubit system, the set of basis states with the corresponding energies of H_q with $\varepsilon_q = 0$ is given by:

$$|T_{+}\rangle = |ee\rangle, \qquad E_{T_{+}} = 2\omega_{q},$$

$$|S\rangle = \frac{1}{\sqrt{2}} (|eg\rangle - |ge\rangle), \qquad E_{S} = \omega_{q},$$

$$|T_{0}\rangle = \frac{1}{\sqrt{2}} (|eg\rangle + |ge\rangle), \qquad E_{T_{0}} = \omega_{q},$$

$$|T_{-}\rangle = |gg\rangle, \qquad E_{T_{-}} = 0.$$

(8)

The singlet state $|S\rangle$ and the triplet state $|T_0\rangle$ are of special interest as target states, because they correspond to two of the maximally entangled Bell states. Analogously to the qubit states, we define the photonic basis states by $\{|n_1\rangle \otimes |n_2\rangle \otimes \cdots \equiv |n_1n_2\dots\rangle\}$, where n_i is the number of photonic excitations in cavity mode i. For the joint system of cavities and qubits we use the basis $\{|q_1q_2\ldots\rangle\otimes|n_1n_2\ldots\rangle\equiv|q_1q_2\ldots,n_1,n_2\ldots\rangle\}.$ We also use the notation $|S\rangle$ and $|T_0\rangle$ for photonic states in analogy to the qubit states. In order to formulate the Hamiltonian in matrix representation, we use a reduced state space, in which we divide the basis states of the joint cavity-qubit system into groups distinguished by their total number of excitations. Furthermore, we divide the groups into subgroups with symmetric or antisymmetric basis states with respect to cavity or qubit permutations, respectively. This is helpful for using the number of excitations as a cutoff. To give an example, the matrix representation of the Hamiltonian restricted to the subspace with zero and one excitation reads $(J_{1,2} = J_{2,1} \equiv J)$

$$H = \begin{bmatrix} 0 & \sqrt{2}\varepsilon_{\mathbf{q}} & 0 & 0 & 0 \\ \sqrt{2}\varepsilon_{\mathbf{q}} & \omega_{\mathbf{q}} - \omega_{\mathbf{d}} & g & 0 & 0 \\ 0 & g & \omega_{\mathbf{c}}^{-} - \omega_{\mathbf{d}} & 0 & 0 \\ 0 & 0 & 0 & \omega_{\mathbf{q}} - \omega_{\mathbf{d}} & g \\ 0 & 0 & 0 & g & \omega_{\mathbf{c}}^{+} - \omega_{\mathbf{d}} \end{bmatrix},$$
(9)

with $\omega_{\rm c}^{\pm} \equiv \omega_{\rm c} \pm J$ being the symmetric $(\omega_{\rm c}^{-})$ and antisymmetric mode $(\omega_{\rm c}^{+})$ of the coupled-cavity system, respectively. The rows and columns of the matrix are ordered according to $|gg,00\rangle$, $|T_0,00\rangle$, $|gg,T_0\rangle$, $|S,00\rangle$, and $|00, S\rangle$ in the combined qubit and photon state space. The state $|gg, 00\rangle$ is the cavity-qubit vacuum state (VS). The other basis states are states with one excitation each. The coupling of the excitation blocks is controlled by the coherent pump amplitude ε_{q} , while there is no coupling between symmetric and antisymmetric states. For example, it is not possible to drive the qubits directly from the symmetric vacuum state $|gg\rangle$ to the antisymmetric state $|S\rangle$ without generating an additional photonic excitation, so that the total system ends up in the symmetric state $|S, S\rangle$. From these symmetry considerations, it becomes clear that the generation of entanglement in the qubit (photonic) subspace must take into consideration the symmetry of the state in that of the photons (qubits). For more details see also Section V.

The eigenvalues of the matrix representation of the Hamiltonian H in Eq. (9) for a two cavity-qubit system without an external drive are given by the vacuum state energy $E_0 = 0$ and

$$E_{1,2} = \frac{1}{2} \left(\omega_{\rm q} + \omega_{\rm c}^{-} \right) \pm \frac{1}{2} \tilde{\Omega}^{-},$$

$$E_{3,4} = \frac{1}{2} \left(\omega_{\rm q} + \omega_{\rm c}^{+} \right) \pm \frac{1}{2} \tilde{\Omega}^{+}.$$
(10)

The gap between the eigenenergy pairs (E_1, E_2) , and (E_3, E_4) is given by the generalized Rabi frequency $\tilde{\Omega}^{\pm} \equiv \sqrt{(\omega_{\rm q} - \omega_{\rm c}^{\pm})^2 + 4g^2}$.

In order to understand the CCA energy structure and possible excitation pathways of the full system, we introduce a graphical representation of the CCA eigenspectrum as shown in Fig. 2. In the absence of a coherent driving process ($\varepsilon_{\rm q} = 0$), the eigenenergies of the system's low-excitation states are shown as a function of cavity-qubit detuning. Each colored disk represents one eigenstate where the size of the colored segments indicates its squared overlap with the basis states introduced in Section II. The insets show a magnification of the anticrossing regions. There, the symmetric (green, yellow) and the antisymmetric (red, blue) cavity-qubit states mix in analogy to the well know Jaynes-Cummings splitting, given by 2g. However, the anticrossings of symmetric and antisymmetric state pairs occur at different cavity-qubit detunings $\Delta \equiv \omega_{\rm q} - \omega_{\rm c}$, allows for individually addressability of these subspaces.

For $\Delta = J$, the one-excitation subspace features two eigenstates that possess equal overlap of 0.5 with the states $|S,00\rangle$ (red) and $|gg,S\rangle$ (blue). These eigenstates are given by $|\psi_+\rangle = (|S,00\rangle + e^{i\varphi}|gg,S\rangle)/\sqrt{2}$, and $|\psi_-\rangle = (|S,00\rangle - e^{i\varphi}|gg,S\rangle)/\sqrt{2}$, where φ is a phase that is not contained in the visual representation in Fig. 2. A similar situation is given for $\Delta = -J$, where the one-excitation sector features two eigenstates possessing equal overlap of 0.5 with the states $|T_0,00\rangle$ (green) and $|gg,T_0\rangle$ (yellow). The vacuum state $|gg,00\rangle$ (orange) is not coupled to any other state as expected from Eq. (9) for $\varepsilon_q = 0$.

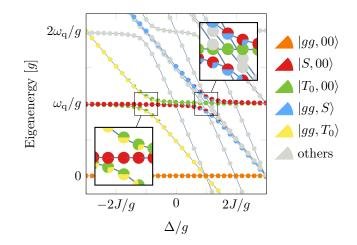


FIG. 2. Eigenspectrum representing the eigenenergies and eigenstates of the two cavity-qubit model in dependence of the cavity-qubit detuning Δ . The insets are magnifications of the anticrossing regions, at which the splitting is given by $\tilde{\Omega}^{\pm} = 2g$ at $\Delta = \pm J$.

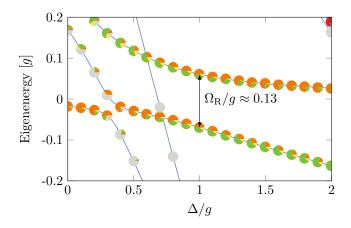


FIG. 3. Eigenspectrum for a system with two cavity-qubit systems as a function of their detuning Δ . The parameters used here are J = g, $\omega_{\rm q} = 7g$, $\varepsilon_{\rm q} = 0.05g$. At $\Delta = g$ (i.e. $\omega_{\rm c} = 6g$) and $\omega_{\rm d} = 7.43g$ we expect Rabi oscillation of frequency $\Omega_{\rm R} \approx 0.13g$ with a maximum amplitude.

III. ENTANGLEMENT GENERATION IN THE BIPARTITE SYSTEM

In this section, we present a numerical method for exciting target states without further transformations or approximations of the Hamiltonian that was introduced in the previous section. We begin by identifying possible transitions between the vacuum state and an entangled target state from the eigenenergy spectrum shown in Fig. 3. The idea is to determine transitions between eigenstates that ideally have equal and maximal overlap with the vacuum and the target state. In this case, coherent excitation can be used to drive this transition without generating additional state-admixtures in the state of the system. As an example, in Fig. 3, such a transition can be

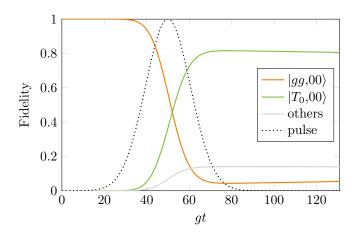


FIG. 4. Fidelities of the vacuum state $|gg,00\rangle$, the entangled target state $|T_0,00\rangle$, the sum of the fidelities of all other states, and the normalized Gaussian pulse. Initially, the system is in the vacuum state. After driving the system with the Gaussian pulse, the fidelity of the target state reaches a value of about 0.84. The included dissipation effects have the rates $\kappa = 10^{-3}g$, $\gamma = 10^{-4}g$, $\gamma_{\varphi} = 10^{-5}g$.

identified between the vacuum state $|gg,00\rangle$ and the target state $|T_0, 00\rangle$ at a detuning of $\Delta = q$. This targeted transition can be reached with a π -pulse, for which the area under the curve describing the pulse function must be the product of the driving strength $\varepsilon_{\rm d}$ and half the duration $T_{\rm R} = 2\pi/\Omega_{\rm R}$ of a Rabi cycle. In the following, we use the fidelity as a measure of how close the system is to the target state. For two pure states $|\phi\rangle$ and $|\psi\rangle$ it is given by their squared overlap, i.e. $F \equiv |\langle \psi | \phi \rangle|^2$. Fig. 4 shows the fidelities of the vacuum state (orange line), which is the initial state, the target state (green line), and the sum of the fidelities of the other states of the system (gray line) for an excitation with a Gaussian π -pulse (dotted black line) at the identified driving frequency $\omega_{\rm d} = 7.43g$. For tailoring the Gaussian pulse, the Rabi frequency $\Omega_{\rm R} \approx 0.13g$ that is shown in Fig. 3 was used. For the entangled target state $|T_0, 00\rangle$, we obtain a maximum fidelity of $F_{\rm TS} \approx 0.84$. The deviation from the optimal value of 1 is caused by the admixture of residual states, here mainly the state $|qq, T_0\rangle$, which can also be inferred from the small contribution (vellow) to the eigenstate in Fig. 3.

The approach detailed in the previous example can be broken down to the following steps: First, we obtain the eigenstates $|\psi_i\rangle$ of the system for a given set of parameters. Next, we calculate the fidelities of these eigenstates with the vacuum and target state, respectively, i.e. $F_{\text{VS},i} = |\langle\psi_i|gg,00\rangle|^2$ and $F_{\text{TS},i} = |\langle\psi_i|T_0,00\rangle|^2$. Since we are ideally looking for an eigenstate with equal contribution of the vacuum and the target state only, the optimum value of their squared overlap with this eigenstate is 0.5. The absolute differences between the fidelities $F_{\text{VS},i}$ or $F_{\text{TS},i}$, and the value of 0.5 are used to introduce the overlap quality Q_i of the eigenstate $|\psi_i\rangle$ as

$$Q_i \equiv 1 - |0.5 - F_{\text{VS},i}| - |0.5 - F_{\text{TS},i}|, \qquad (11)$$

which is a value between 0 and 1 with 1 being the optimal case. For the present example, $Q_i = 1$ means that the eigenstate is of the form

$$|\psi_i\rangle = (|gg,00\rangle + e^{i\varphi} |T_0,00\rangle)/\sqrt{2}, \qquad (12)$$

where φ is an undetermined phase. We compute the Q_i for each eigenstate and select the one which gives the highest value, i.e.

$$Q_{\max} \equiv \max_{i}(Q_i). \tag{13}$$

In Fig. 5 we determine Q_{max} by varying the cavity-qubit detuning Δ and the driving frequency ω_{d} while the other parameters are kept fixed. The resulting parameter map reveals at which pump frequency and detuning between qubit and cavity mode the quality factor Q_{max} becomes optimal. In addition to the numerical results, it is possible to derive an analytic formula to find the ideal pump frequency to a given cavity-qubit detuning. The derivation is given in Appendix B and leads to the following expression:

$$\omega_{\rm d}^{\pm}(\Delta) = \frac{1}{2} \left(2\omega_{\rm q} - \Delta - J \pm \sqrt{\left(\Delta + J\right)^2 + 4g^2} \right), \quad (14)$$

which is shown as the blue line in Fig. 5. The white areas in Fig. 5 belong to the overlap quality $Q_{\rm max} = 0.5$ and indicate parameters, for which one eigenstate of the system is composed of either 50% of the vacuum state, the target state, or the mixture of both. The other 50% of the eigenstate consist of contributions of other basis states with one or more excitations. Many of the white areas lie off the blue line and belong to transitions to other states. Optimal parameters for driving the target state can be found in the green regions, where $Q_{\rm max}$ is close or equal to 1. Fig. 5 reveals two of the areas, which are correctly predicted by the analytic approach Eq. (14).

In addition to the coherent dynamics we have addressed so far, irreversible dissipation arises from the non-unitary Liouvillian superoperator in Eq. (5). The dephasing that is associated with dissipative processes is a well known limitation for entanglement in quantum systems. We evaluate the impact of pure dephasing, radiative, and cavity losses on the attainable target-state fidelity. In Fig. 6 the maximum attainable fidelity of the target state $|T_0, 00\rangle$ is shown as a function of the dissipation rate for three different dissipation mechanisms. It can be seen that the physical dissipation mechanism described by the collapse operator C_n significantly impacts the attainable fidelity. In particular, cavity losses, which can be the predominant loss mechanism in coupled micropillar cavities, have a much weaker impact on the target fidelity than qubit dephasing or radiative losses

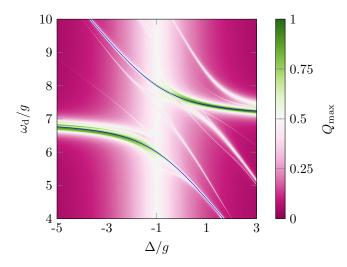


FIG. 5. Maximum overlap quality Q_{max} for generating the bipartite target state $|T_0, 00\rangle$ as a function of cavity-qubit detuning Δ and the driving frequency ω_{d} . The blue line represents the analytic result in Eq. (14).

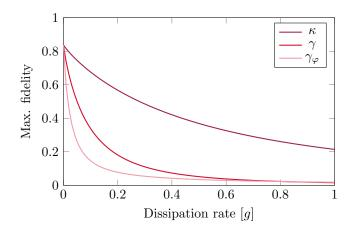


FIG. 6. Maximum fidelity with the state $|T_0,00\rangle$ reached after excitation with Gaussian pulse as a function of different dissipation rates κ , γ , and γ_{φ} . Qubit dissipation (γ) and pure dephasing (γ_{φ}) act directly on the qubit state and thus have a stronger deteriorating effect than cavity decay (κ).

that directly act on the emitter degrees of freedom. In Fig. 7, we augment the parameter map of Fig. 5 by directly showing the attainable maximum fidelity for the target state $|T_0,00\rangle$ for the cases without (left) and with small cavity dissipation rate (right). It can be seen that for values of experimentally attainable dissipation rates, the size of the areas of suitable parameters for entanglement generation are only slightly reduced.

IV. MULTIPARTITE ENTANGLEMENT

Quantum networks based on qubits in coupled microcavities are a tangible platform for novel quantum com-

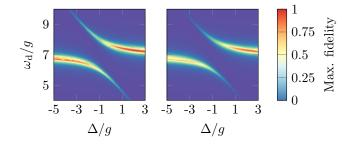


FIG. 7. Attainable fidelities for the target state $|T_0,00\rangle$ without (left) and with (right) cavity dissipation ($\kappa = 10^{-1}g$) as a function of the cavity-qubit detuning Δ and the driving frequency $\omega_{\rm d}$. The red areas indicate parameters for which the fidelity is close to the maximum value of 1. The presence of dissipation slightly decreases the size of the red areas and thus the parameter space for entanglement generation.

puting and processing concepts [18, 44]. Using the properties enabled by quantum mechanics to the full extent requires control over non-classical correlations and entanglement. We therefore aim to explore the potential of the approach introduced in the previous section for the generation of multipartite entanglement in systems with more than two coupled cavities. A relevant multipartite entangled qubit state is the lowest excited Dicke state, or W state,

$$|W_N\rangle = \frac{1}{\sqrt{N}} \left(|eg\dots g\rangle + |geg\dots g\rangle + \dots + |g\dots ge\rangle\right).$$
(15)

W states are a representative of a class of multipartite entangled states that are particularly robust to loss of particles and global dephasing [45] and represent a vital resource for different quantum communication protocols [46]. Furthermore, for 3 qubit entangled states, the W states are prototypical for one of two classes of maximally entangled states [47]. We consider the generation of the W states for N = 3 and N = 4. For this purpose we use the numerical scheme of the previous section to generate the parameter maps in Fig. 8 to reveal the excitation space in which the $|W_3,000\rangle$ (left panel) and $|W_4,000\rangle$ states (right panel) can be driven directly from the corresponding vacuum states $|ggg,000\rangle$ and $|gggg,0000\rangle$. Again, the blue lines represent the analytical approach given by

$$\omega_{\rm d}^{\pm}(\Delta) = \frac{1}{2} \left(2\omega_{\rm q} - \Delta - (N-1)J + \sqrt{\left(\Delta + (N-1)J\right)^2 + 4g^2} \right)$$
(16)

for N = 3 and N = 4, respectively. A detailed discussion of this function and its graphical representation is given in Appendix B. The parameter maps in Fig. 8 showing numerical results for the attainable Q_{max} for N = 3 (N = 4) are shifted by J(2J) to the left along the Δ axis compared to the regions found for N = 2. This is confirmed by the analytical approach which shows that the

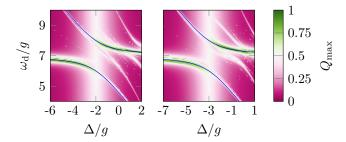


FIG. 8. Left: Parameter map as a function of the cavity-qubit detuning Δ and the driving frequency $\omega_{\rm d}$ for generating the tripartite target state $|W_3,000\rangle$. We determine $\Delta = 1.873g$ (i.e. $\omega_c = 5.127g$) and $\omega_{\rm d} = 7.238g$ to be optimal parameters. Right: Parameter map for generating the quadripartite target state $|W_4,0000\rangle$. We determine $\Delta = -0.5g$ (i.e. $\omega_c = 7.5g$) and $\omega_{\rm d} = 7.35g$ to be optimal parameters. The blue lines represent the analytic result from Eq. 16.

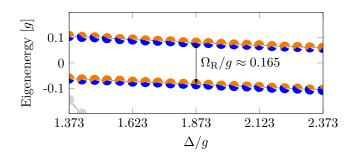


FIG. 9. Eigenspectrum of the Hamiltonian with colored charts representing the eigenstates and their squared overlap with the vacuum state $|ggg,000\rangle$, and the target state $|W_3,000\rangle$. At $\Delta = 1.62g$ contributions of the vacuum state (orange) and the target state (blue) are maximal at almost 50%, respectively. Gray contributions represent the sum of fidelities of other states. The energy gap between the two eigenenergies at the chosen detuning determines the Rabi frequency $\Omega_{\rm R} \approx 0.165g$.

map for a system with N cavities is shifted by (N-2)Jcompared to the map for N = 2 cavities. From the eigenspectrum with the eigenvector representation in Fig. 9 we find the Rabi frequency $\Omega_{\rm R} \approx 0.165g$ ($\Omega_{\rm R} \approx 0.2g$) for N = 3 (N = 4) cavities in good agreement with the analytical prediction

$$\Omega_{\rm R} = 2\sqrt{N}\varepsilon_{\rm q},\tag{17}$$

as detailed in Appendix B. By using a Gaussian pulse that is tailored to the correct Rabi frequency, we obtain W state fidelities of 0.94 for N = 3 and 0.88 for N = 4 cavities.

The results in this section demonstrate that the generalized numerical scheme is suitable to specify precise excitation parameters to drive a multipartite system from the vacuum state directly into a W state.

V. SYMMETRY STEERING VIA LOCAL EXCITATION

CCAs offer the unique possibility to individually address each lattice site by optical or electrical excitation [18]. While, in principle, this offers a plethora of tuning knobs by locally tailoring the temporal and spectral behavior of the pump at each cavity, here we restrict our analysis to the possibility of applying local phase factors to access MPE target states that could not be generated from a homogeneous excitation scheme for the whole array. A simple example is the generation of the singlet qubit-Bell state $|S, 00\rangle$. As mentioned in Section II, this is not directly possible with the previously used excitation scheme. However, the generation of an antisymmetric target state from the symmetric vacuum state may be realized by applying a local phase factor to the excitation of a single qubit, or, respectively, a phase difference between the excitation of both qubits. In case of the state $|S,00\rangle$, the phase difference is π and the matrix given in Eq. (9) becomes

$$H = \begin{bmatrix} 0 & 0 & 0 & \sqrt{2}\varepsilon_{\mathbf{q}} & 0 \\ 0 & \omega_{\mathbf{q}} - \omega_{\mathbf{d}} & g & 0 & 0 \\ 0 & g & \omega_{\mathbf{c}}^{-} - \omega_{\mathbf{d}} & 0 & 0 \\ \sqrt{2}\varepsilon_{\mathbf{q}} & 0 & 0 & \omega_{\mathbf{q}} - \omega_{\mathbf{d}} & g \\ 0 & 0 & 0 & g & \omega_{\mathbf{c}}^{+} - \omega_{\mathbf{d}} \end{bmatrix}.$$
(18)

In comparison to Eq. (9), here the vacuum state $|gg, 00\rangle$ is coupled to the antisymmetric states including the target state $|S, 00\rangle$. Based on this insight, we can apply the entanglement generation scheme to a more general class of MPE states, which is the subspace spanned by states of the form

$$|W_N^{\rm ph}\rangle = \frac{1}{\sqrt{N}} \left(e^{i\phi_1} |eg \dots g\rangle + \dots + e^{i\phi_N} |g \dots ge\rangle \right).$$
(19)

Arbitrary phases ϕ_i that are not 0 or π lead to additional couplings between the basis states. This makes the theoretical prediction of where to find areas with suitable parameters for the targeted generation of phased entangled states more sophisticated. The fact that this is possible at all is a unique feature of the CCA platform with individually addressable sites. By allowing for different phases of the lasers exciting single cavities, these states can indeed be generated, opening the door for accessing larger parts of the Hilbert space and to go beyond the more conventional entangled states. We demonstrate this by generating a phased W state for three coupled cavities ($\phi_1 = \phi_2 = 0, \phi_3 = \pi$), for which a fidelity of about 76 % can be obtained (see Appendix C).

We have restricted the discussion of our scheme to excitations of multipartite entangled qubit states that have at most one excitation. In principle also multi-excitation states can be targeted but the corresponding Rabi frequencies are reduced on the order in Δ/g [48] which significantly reduces the attainable fidelities due to the competition with the discussed dephasing mechanisms.

VI. STEADY-STATE ENTANGLEMENT GENERATION VIA BATH ENGINEERING

In this last part, we depart from the time-dependent excitation scheme and consider how steady-state entanglement can be obtained from a continuous excitation. For a steady-state to exist, dissipation must be present to provide a non-unitary contribution to the system dynamics. The steady-state is then formed by the balance between the continuous coherent drive on the one hand, and dissipation and dephasing on the other hand. We begin by formulating a Bloch-Redfield approach to show that the steady-state density operator can be expressed in terms of a set of rate equations for its diagonal elements when expressed in the Hamiltonian's eigenbasis. Consequently, an entangled steady-state can only form if the Hamiltonian possesses at least one entangled eigenstate, and if the transition rates between the eigenstates favor the occupation of one of these as the stationary state.

Up to now, we have considered an excitation process that acts on the emitters, which is an appropriate description e.g. for optical excitation of micropillar laser arrays [4]. To enable a direct comparison to previous work later in this section, we now consider pumping of cavity photons instead. We stress that both excitation methods are unitarily equivalent up to a scaling factor, as we show in Appendix A. In this scenario, the qubit part of the Hamiltonian reads

$$H_{\rm q} = \sum_{i=1}^{2} \omega_{\rm q} \sigma_i^+ \sigma_i^-, \qquad (20)$$

whereas the cavity part is augmented by the direct cavity pump

$$H_{\rm c} = \sum_{i=1}^{2} \left[\omega_{\rm c} a_i^{\dagger} a_i + 2\varepsilon_{\rm c} \cos\left(\omega_{\rm d} t\right) \left(a_i^{\dagger} + a_i\right) \right] - J(a_1^{\dagger} a_2 + a_2^{\dagger} a_1), \qquad (21)$$

where $\varepsilon_{\rm c} = \sqrt{(J - \omega_{\rm c} + \omega_{\rm d})^2 + (\kappa/2)^2} \varepsilon_{\rm q}/g}$ is the cavity driving amplitude. The cavity-qubit interaction Hamiltonian $H_{\rm c,q}$ remains unchanged. We consider a parameter regime, in which the detuning is large, and the dissipation is small compared to the light-matter coupling. Furthermore, the dissipative parameters obey $\kappa \gg \gamma \gg \gamma_{\varphi}$. For small enough systems, it is feasible to directly compute the steady-state $\rho_{\rm ss}$ for different sets of parameters and choose those that are entangled.

The requirement for a steady-state is that the time derivative

$$\frac{\mathrm{d}}{\mathrm{d}t}\rho_{\rm ss} = \mathcal{L}\rho_{\rm ss} = 0 \tag{22}$$

vanishes. The Liouvillian superoperator \mathcal{L} describes the time evolution as given by the Lindblad master equation. In Fig. 10, we varied the drive frequency $\omega_{\rm d}$ and determined the steady-state for different sets of parameters

by finding the eigenvector of \mathcal{L} with eigenvalue 0. At $\omega_{\rm d} - \omega_{\rm c} \approx 10g$, the drive is in resonance with the qubit energies. As a result, the steady-state is the maximally mixed state, where the coherence of the qubit state is lowest and the purity tr $\rho_{\rm q}^2 = 0.25$ takes on its minimal value. At lower driving frequencies we find a large number of resonances at which the stationary state diverges from the qubit ground state and exhibits high fidelity of either the $|T_0\rangle$ or $|S\rangle$ state (see inset for magnification). Being interested in generating steady-state entanglement, we take a closer look at the underlying processes that determine the position of the observed resonances, which show that steady-state entanglement can be found for a wide range of system parameters.

In the literature, obtaining entanglement in the steadystate has been discussed in the context of quantum bath engineering [49] and for coupled cavity arrays specifically [41]. We provide insight in how it is related to the method we have described above and highlight the underlying principles as well as differences to other approaches. Although it is possible to find the steady-state by exact diagonalization of the Liouvillian, this approach does not provide insight into the mechanisms that distinguish the different observed resonances.

With the aim to find a more general description for the generation of steady-state entanglement in open quantum systems, we now consider the general form of a systembath interaction Hamiltonian

$$H_{\rm int} = \sum_{\alpha} A_{\alpha} \otimes B_{\alpha}, \qquad (23)$$

where A_{α} and B_{α} are operators solely acting on the system or bath, respectively. In the Born-Markov approximation, the time evolution of the system is described by the Bloch-Redfield master equation

$$\frac{\mathrm{d}}{\mathrm{d}t}\rho = -\mathrm{i}[H,\rho] + \sum_{\alpha,\omega} \gamma_{\alpha}(\omega)\mathcal{D}[A_{\alpha}(\omega)]\rho \qquad (24)$$

with Lindblad-type dissipators \mathcal{D} . The jump operators $A_{\alpha}(\omega_{ij}) = |j\rangle \langle j| A_{\alpha} |i\rangle \langle i|$ are the eigenoperators for each transition frequency $\omega_{ij} = E_i - E_j$ and describe transitions between the energy eigenstates $|i\rangle$ and $|j\rangle$, while $\gamma_{\alpha}(\omega) = \int_{-\infty}^{\infty} dt \, e^{i\omega t} \langle B_{\alpha}^{\dagger}(t) B_{\alpha}(0) \rangle$ is the spectral function of the bath operators [50].

Assuming a non-degenerate Hamiltonian and denoting the matrix elements by $\langle j | A_{\alpha} | i \rangle \equiv A_{ji}^{\alpha}$, we can find a set of linear equations for the matrix elements of the density operator in the eigenbasis of the Hamiltonian:

$$\dot{\rho}_{kk} = \sum_{\alpha,i} \left[\gamma_{\alpha}(\omega_{ik}) |A_{ik}^{\alpha}|^2 \rho_{ii} - \gamma_{\alpha}(\omega_{ki}) |A_{ki}^{\alpha}|^2 \rho_{kk} \right], \quad (25)$$

$$\dot{\rho}_{kl} = -\left[\sum_{\alpha} \lambda_{kl}^{\alpha} + i\omega_{kl}\right] \rho_{kl} \quad \text{for} \quad k \neq l.$$
(26)

The complete derivation and the exact form of the constant λ_{kl}^{α} can be found in Appendix D. Eq. (26) shows

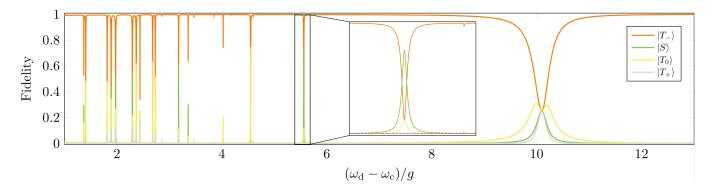


FIG. 10. Fidelity of the steady-state for two qubits with the basis states in Eq. (8) as a function of the driving frequency ω_d . The parameters we used are similar to those used [41] and read $\omega_c = 60g$, $\omega_c = 70g$, J = g, $\varepsilon_c = g$, $\kappa = 10^{-3}g$, $\gamma = 10^{-4}g$, $\gamma_{\varphi} = 10^{-5}g$. Fidelities represent the direct overlap of the basis states with the reduced density matrix ρ_q of the qubits.

that the equations for off-diagonal elements decouple from each other, and that they decay exponentially. This leads to a steady-state density matrix that is diagonal in the eigenbasis of the Hamiltonian. From this follows the important result that in order to achieve steady-state entanglement, we need the Hamiltonian to have entangled eigenstates, since a classical mixture of non-entangled states cannot produce entanglement. The other relevant factor for entanglement of the steady-state is the occupation ρ_{kk} of an entangled state $|k\rangle$, which can be calculated from Eq. (25). These coupled, linear differential equations can be interpreted as a set of rate equations, with the rate from state $|k\rangle$ to $|l\rangle$ being $\Gamma_{k\to l} = \sum_{\alpha} \gamma(\omega_{kl}) |A_{kl}^{\alpha}|^2$. In this context, one may interpret the influence of the driven cavities on the same footing as the dissipative rates, which has previously led to the formulation of the term "quantum bath engineering" to tailor the rates in Eq. (25) [41].

In the following, we discuss how to connect the approach in Ref. [41] to the general formalism we have detailed above. We begin by introducing a set of approximations that allow us to simplify our system in order to describe it by using a Bloch-Redfield master equation. This will enable us to understand the mechanism that leads to steady-state entanglement. We first switch to the rotating frame and perform the rotating wave approximation to eliminate the explicit time dependence. Furthermore, we apply the Schrieffer-Wolff transformation to separate qubits and cavities up to second order in g/Δ and use the mean-field approximation to eliminate all non-linearities in the light matter coupling [41]. A detailed discussion can be found in Appendix E. The resulting qubit Hamiltonian has the form

$$\tilde{H}_{q} = \sum_{i=1}^{2} \left[\Omega_{R} \sigma_{i}^{x} + \tilde{\Delta} \sigma_{i}^{z} \right] - \frac{1}{2} J \left(\frac{g}{\Delta} \right)^{2} \left(\sigma_{1}^{+} \sigma_{2}^{-} + \sigma_{2}^{+} \sigma_{1}^{-} \right)$$

$$\tag{27}$$

with the Rabi frequency $\Omega_{\rm R} = 2\varepsilon_{\rm c}g/(\Delta + J)$ and the renormalized qubit energies $\tilde{\Delta}$ given by Eq. (E19). Importantly, $H_{\rm q}$ now includes an *effective qubit-qubit interaction*, leading to eigenstates and energies that are different from those of the pure (untransformed) qubit Hamiltonian:

$$\begin{split} |\tilde{T}_{+}\rangle &\approx |T_{+}\rangle + \frac{\Omega_{\mathrm{R}}}{\sqrt{2}\tilde{\Delta}} |T_{0}\rangle, \qquad E_{\tilde{T}_{+}} \approx \tilde{\Delta} + \frac{\Omega_{\mathrm{R}}^{2}}{2\tilde{\Delta}}, \\ |\tilde{S}\rangle &= |S\rangle, \qquad E_{\tilde{S}} = J\left(\frac{g}{\Delta}\right)^{2}, \\ |\tilde{T}_{0}\rangle &\approx |T_{0}\rangle + \frac{\Omega_{\mathrm{R}}}{\sqrt{2}\tilde{\Delta}} (|T_{-}\rangle - |T_{+}\rangle), \qquad E_{\tilde{T}_{0}} \approx -J\left(\frac{g}{\Delta}\right)^{2}, \\ |\tilde{T}_{+}\rangle &\approx |T_{-}\rangle - \frac{\Omega_{\mathrm{R}}}{\sqrt{2}\tilde{\Delta}} |T_{0}\rangle, \qquad E_{\tilde{T}_{+}} \approx -\tilde{\Delta} - \frac{\Omega_{\mathrm{R}}^{2}}{2\tilde{\Delta}}. \end{split}$$
(28)

In the parameter regime we use (see caption to Fig. 10), $\Omega_{\rm R}/(\sqrt{2}\tilde{\Delta}) \ll 1$ and therefore the eigenstate $|\tilde{T}_0\rangle$ is close to the maximally entangled state $|T_0\rangle$. More importantly, the previously degenerate states $|T_0\rangle$ and $|S\rangle$ are now exhibiting an energy splitting given by $2J(g/\Delta)^2$, making them distinguishable in the system dynamics and individually addressable

The goal is now to reach a steady-state that has a high fidelity of either the $|\tilde{T}_0\rangle$ state (and thus of $|T_0\rangle$), or of the $|S\rangle$ state, both of which are entangled. The advantage of this approach is that the Bloch-Redfield equation provides rates between these states without any coherent mixing between them. These rates follow from the residual qubit-photon interaction, which is not included in the effective qubit-qubit interaction and is described by the Hamiltonian

$$\tilde{H}_{c,q} = (cD^{\dagger} + c^*D)(\sigma_1^z + \sigma_2^z) + (cd^{\dagger} + c^*d)(\sigma_1^z - \sigma_2^z).$$
(29)

Here, the operators $D^{(\dagger)}$ and $d^{(\dagger)}$ are annihilation (creation) operators for symmetric and antisymmetric photon fluctuation modes, respectively, with the mode frequencies $\omega_c^{\mp} = \omega_c \mp J$. They obey the bosonic commutator relations, in particular $[D, D^{\dagger}] = 1$ and $[d, D^{\dagger}] = 0$. The parameter c describes the strength of the residual qubit-photon interaction and is given in Appendix E. We identify the operators in Eq. (29) with the operators in Eq. (23) as $A_1 = \sigma_1^z + \sigma_2^z$ and $A_2 = \sigma_1^z - \sigma_2^z$, $B_1 = cD^{\dagger} + c^*D$ and $B_2 = cd^{\dagger} + c^*d$.

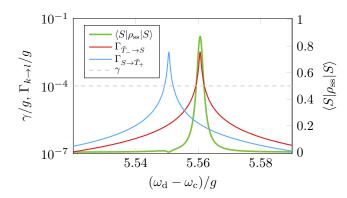


FIG. 11. Transition rates $\Gamma_{\tilde{T}_{-}\to S}$ (red) and $\Gamma_{S\to\tilde{T}_{+}}$ (blue) around the resonance $\omega_{\tilde{T}_{-}S} = \omega_{c}^{+} - \omega_{d}$ and the resulting steady-state singlet fidelity $\langle S | \rho_{ss} | S \rangle$ (green) as a function of the driving frequency ω_{d} .

In the following, we focus on the influence of the spectral function on the transition rates. An in-depth analysis including the matrix elements can be found in Ref. [41]. The spectral functions are proportional to the density of states of the photonic modes

$$\gamma_{d/D}(\omega) = 2\pi |c|^2 \rho_{\pm}(\omega), \qquad (30)$$

with

$$\rho_{\pm}(\omega) = \frac{\kappa/(2\pi)}{(\omega - (\omega_{\rm c}^{\pm} - \omega_{\rm d}))^2 + (\kappa/2)^2}.$$
 (31)

This means that the transition rate between two states $|k\rangle$ and $|l\rangle$ is at its maximum if the transition frequency is resonant with the mode frequency, i.e. $\omega_{kl} = \omega_{c}^{\pm} - \omega_{d}$. We take the steady-state generation of the $|S\rangle$ state as an example. To get a strong transition from the ground state $|\tilde{T}_{-}\rangle$ to $|S\rangle$, the resonance condition $\omega_{\tilde{T}-S} = \omega_{\rm c}^{+} - \omega_{\rm d}$ has to be fulfilled. In Fig. 11 we can see how the singlet fidelity increases up to a maximum of $\langle S | \rho_{ss} | S \rangle = 0.82$ as the rate $\Gamma_{\tilde{T}_{-}\to S}$ rises above the qubit decay rate γ indicated by the gray dashed line. Next to it, we see the rate $\Gamma_{S \to \tilde{T}_{\perp}}$ whose maximum is shifted by $J(g/\Delta)^2$ from the maximum of $\Gamma_{\tilde{T}_{-}\to S}$. If ω_{d} is chosen such that the transition $|S\rangle \to |\tilde{T}_+\rangle$ is resonant with the cavity mode, the realization probability of the $|S\rangle$ state reduces rapidly, leading to a dip in steady-state fidelity (green curve in Fig 11). We point out the importance of the secondorder energy corrections following from the Schrieffer-Wolff transformation. Without it, the transitions $\omega_{\tilde{T}}$ and $\omega_{S\tilde{T}_{\perp}}$ would be degenerate, and we would not be able to distinguish them in this analytic approach based on the Bloch-Redfield equation.

Finally, we investigate the impact of the approximations that were involved in introducing the effective quantum bath engineering picture. By performing the Schrieffer-Wolff transformation, the remaining lightmatter interaction has a reduced strength that is only of

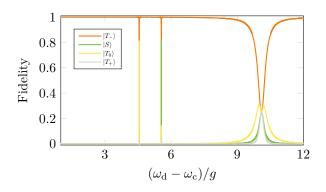


FIG. 12. Fidelities of singlet and triplet states in the steadystate for two qubits as a function of the driving frequency ω_d for the system after applying the Schrieffer-Wolff transformation. The parameters used are the same as in Fig. 10

second order in q/Δ . This allows one to make use of the Bloch-Redfield rate formalism to reduce the problem of steady-state entanglement generation to the optimization of transition rates between eigenstates. These approximations naturally reduce the number of possible entangled eigenstates contained in the full Hamiltonian by separating the qubits from the photonic degrees of freedom. To assess the impact of the involved approximations, we compare the results involving the Schrieffer-Wolff approximation with those obtained from the full numerical solution. To do so, we investigate the Schrieffer-Wolff Hamiltonian for entangled steady-states in the same fashion that led to Fig. 10 with the results shown in Fig. 12. Surprisingly, we see that most peaks that are visible in Fig. 10 are missing. Only two peaks remain, the right one is the one explained beforehand as means to generate the $|S\rangle$ state (compare Fig. 11) and the left corresponds to an excitation frequency that results in a high fidelity of $|\tilde{T}_0\rangle$ that can be explained along the same lines, using the resonance condition $\omega_{\tilde{T}-\tilde{T}_0} = \omega_c^- - \omega_d$.

By comparing Fig. 10 and 12, we conclude that the additional peaks that are present in Fig. 10 must correspond to higher order resonances in g/Δ that possess a lower fidelity of the entangled target states. Even though the Schrieffer-Wolff transformation neglects these higher order processes, the resonances that lead to the highest fidelities of the entangled states $|S\rangle$ and $|T_0\rangle$ are contained already in second order with the additional benefit of providing an understanding on how the steady-state is formed. However, one should keep in mind that the actual physical system contains a richer physics that is lost in the approximation procedure, and steady-state entanglement can in principal be achieved in a much wider parameter range.

VII. CONCLUSION

Coupled cavity arrays have been recognized as a promising platform for hosting entangled states. Tunability of the light-matter interaction and the inter-cavity couplings enable a large degree of control over system properties. At the same time, each cavity can be individually addressed to realize excitation schemes with locally tuned phases. In this context, we analyze the direct driving of multipartite entangled target states from the vacuum state by means of detuned optical excitation pulses as well as continuous optical excitation into an entangled steady-state. For homogeneous few-cavity-qubit systems. we lay out paths for the generation of Bell and W states, as well as phased W states by combining analytical and full numerical methods. From the insight we obtain, a generalized numerical scheme is derived to identify suitable driving parameters for different classes of entangled target states. Moreover, we connect our approach to the concept of quantum bath engineering, which is an intriguing concept especially to drive complex multipartite systems adiabatically into entangled eigenstates. While analytical approaches to quantum bath engineering provide a deep understanding of the underlying mechanism, namely by introducing an effective qubit-qubit coupling that leads to entangled eigenstates of the Hamiltonian, our analysis also reveals that the involved approximations sacrifice higher-order processes that lead to additional means for entanglement generation.

This work constitutes a first step towards more complex network topologies based on CCAs with individually tailored inter-cavity couplings. The developed scheme allows for inducing quantum correlations related to entanglement in a controlled way, which is a key resource for applications in photonic quantum technologies, such as quantum reservoir computing.

ACKNOWLEDGMENTS

We are thankful to Paul Gartner for useful discussions. This work has been supported by the Deutsche Forschungsgemeinschaft (DFG) via the graduate school 2247 "Quantum Mechanical Materials Modelling", and project Gi1121/6-1 "Photonic Quantum Reservoir Computing". We further acknowledge funding from the Bundesministerium für Bildung und Forschung (BMBF) via the QuanterERA II European Union's Horizon 2020 research and innovation programme under the EQUAISE project, Grant Agreement No. 101017733. F.L. is grateful for funding from the Central Research Developing Funds of the University of Bremen.

Appendix A: Equivalence of coherent qubit- and cavity driving schemes

We begin by applying a unitary transformation which shifts the photon operators: $a_i \mapsto b_i = a_i + \mu$, where $\mu = \varepsilon_q/g$. The shifting does not change the bosonic commutation relations. The transformed cavity and the interaction Hamiltonian have the form

$$H'_{\mathbf{q}} = \sum_{i=1}^{N} (\omega_{\mathbf{q}} - \omega_{\mathbf{d}}) \sigma_{i}^{\dagger} \sigma_{i}, \qquad (A1)$$
$$H'_{\mathbf{c}} = \sum_{i=1}^{N} (\omega_{\mathbf{c}} - \omega_{\mathbf{d}}) b_{i}^{\dagger} b_{i} - \sum_{i=1}^{N} J_{ii} b_{i}^{\dagger} b_{i}$$

$$H_{c,q}' = \sum_{i=1}^{N} \mu \left(\sum_{j=1}^{N} J_{ij} - \omega_c + \omega_d \right) \left(b_i^{\dagger} + b_i \right),$$
(A2)
(A2)
(A2)
(A3)

where we used $J_{ij} = J_{ji}$ and neglected constant terms. The transformation eliminates the qubit-pump term and introduces a term containing $(b_i^{\dagger} + b_i)$. The latter describes coherent excitation of photons in the cavity modes. The Lindblad dissipator describing cavity decay with the collapse operators $\mathcal{D}[\sqrt{\kappa a_i}]\rho$ is transformed accordingly

$$\mathcal{D}[\sqrt{\kappa}a_i]\rho \mapsto \mathcal{D}[\sqrt{\kappa}b_i]\rho + \mu \frac{\kappa}{2} \left[b_i^{\dagger} - b_i, \rho\right].$$
(A4)

The second term contributes to the von unitary part $-i[H', \rho]$ of the dynamics, and has the form of coherent cavity pumping with amplitude $i\kappa\mu/2$. The transformed cavity Hamiltonian with the additional terms reads

$$H_{\rm c}' = \sum_{i=1}^{N} (\omega_{\rm c} - \omega_{\rm d}) b_i^{\dagger} b_i - \sum_{i,j=1}^{N} J_{ij} b_i^{\dagger} b_j + \sum_{i=1}^{N} \left(\varepsilon_{\rm c}^i b_i^{\dagger} + \varepsilon_{\rm c}^{i*} b_i \right),$$
(A5)

where $\varepsilon_{\rm c}^i = \mu(\sum_j J_{ij} - \omega_{\rm c} + \omega_{\rm d}) + i\mu\kappa/2$. We obtain real excitation amplitude by applying the unitary transformation $H \mapsto UHU^{\dagger}$ with $U = \prod_i \exp(i\varphi a_i^{\dagger}a_i)$. As a result $\varepsilon_{\rm c}^i \mapsto \varepsilon_{\rm c}^i \exp(i\varphi)$, where the phase φ is chosen such that $\varepsilon_{\rm c}^i$ becomes real. We find for the cavity driving strength

$$\varepsilon_{\rm c}^{i} = \frac{\varepsilon_{\rm q}}{g} \sqrt{\left(\sum_{j=1}^{N} J_{ij} - \omega_{\rm c} + \omega_{\rm d}\right)^{2} + \left(\frac{\kappa}{2}\right)^{2}}.$$
 (A6)

Coherently exciting the qubits is equivalent to individual excitation of the cavities, although at modified amplitudes $\varepsilon_{\rm c}^i$. In the case where all cavity couplings are equal, i.e. $J_{ij} \equiv J$, the cavity driving amplitudes in Eq. (A6) simplify to

$$\varepsilon_{\rm c}^{i} \equiv \varepsilon_{\rm c} = \frac{\varepsilon_{\rm q}}{g} \sqrt{\left[\left(N - 1 \right) J - \omega_{\rm c} + \omega_{\rm d} \right]^2 + \left(\frac{\kappa}{2} \right)^2}.$$
 (A7)

Appendix B: Analytic approximations for optimal driving frequencies

To facilitate an analytic approach, we limit the state space of the two-cavity system to the vacuum state and the two symmetric states with one excitation, the target state and the entangled state $|gg, T_0\rangle$. Assume the vector $|\psi\rangle = (C_{gg,00}, C_{T_0,00}, C_{gg,T_0})$ being the quantum state of the system, where the C_i are time-dependent coefficients corresponding to the three basis states we are considering. Then, the Schrödinger equation can be written in the form

$$\begin{split} & \mathrm{i}\dot{C}_{gg,00} = \sqrt{2}\varepsilon_{\mathrm{q}}C_{T_{0},00}, \\ & \mathrm{i}\dot{C}_{T_{0},00} = \sqrt{2}\varepsilon_{\mathrm{q}}C_{gg,00} + \Delta_{\mathrm{qd}}C_{T_{0},00} + gC_{gg,T_{0}}, \\ & \mathrm{i}\dot{C}_{gg,T_{0}} = gC_{T_{0},00} + \Delta_{\mathrm{cd}}^{-}C_{gg,T_{0}}, \end{split}$$
(B1)

with $\Delta_{\rm qd} \equiv \omega_{\rm q} - \omega_{\rm d}$ and $\Delta_{\rm cd}^- \equiv \omega_{\rm c} - \omega_{\rm d} - J$. We assume that $|\Delta_{\rm cd}^-| \gg |\Delta_{\rm qd}|, |\varepsilon_{\rm q}|, |g|$ to ensure that the system essentially remains in the subsystem of the vacuum and the target state. In this case $\dot{C}_{00,T_0} \approx 0$ and we eliminate this coefficient from the first two equations, which then form the desired effective Hamiltonian for the vacuum state and the target state:

$$H_{\rm eff} = \begin{bmatrix} 0 & \frac{1}{2} \Omega_{\rm R}^{\rm eff} \\ \frac{1}{2} \Omega_{\rm R}^{\rm eff} & \Delta_{\rm qd} - \frac{g^2}{\Delta_{\rm cd}^-} \end{bmatrix}.$$
 (B2)

The maximum amplitude of the Rabi oscillation with the effective Rabi frequency $\Omega_{\rm R}^{\rm eff} = 2\sqrt{2}\varepsilon_{\rm q}$ is achieved at resonance, i.e. for $\Delta_{\rm qd} - g^2/\Delta_{\rm cd}^- = 0$. That condition implies the analytic expression for the pumping frequency that is used in the main text

$$\omega_{\rm d}^{\pm} = \frac{1}{2} \left(2\omega_{\rm q} - \Delta - J \pm \sqrt{\left(\Delta + J\right)^2 + 4g^2} \right). \quad (B3)$$

Note that ω_{d}^{\pm} does not depend on the pumping strength ε_{d} . However, the Rabi frequency depends on it, and with it the pump pulse that drives the system into the target state.

The derivation above can be extended to N coupled cavity-qubit systems. To do so, one has to consider the subsystem of the vacuum state $|g..., 0...\rangle$, the targeted qubit W state $|W_N, 0...\rangle$, and the analogous cavity state $|g..., W_N\rangle$. In doing so, we obtain

$$\Omega_{\rm R}^{\rm eff} = 2\sqrt{N}\varepsilon_{\rm q} \tag{B4}$$

and

$$\omega_{\rm d}^{\pm} = \frac{1}{2} \left(2\omega_{\rm q} - \Delta - (N-1)J \right)$$
$$\pm \sqrt{\left(\Delta + (N-1)J\right)^2 + 4g^2}, \tag{B5}$$

which are used in Section IV in the main text. Figure 13 shows the plot of Eq. (B5) for N = 2, 3, 4. The two asymptotes of $\omega_{\rm d}^{\pm}$ are given by $\omega_{\rm d}^{+} = \omega_{\rm q}$ and $\omega_{\rm d}^{-} = \omega_{\rm q} - \Delta - (N-1) J$.

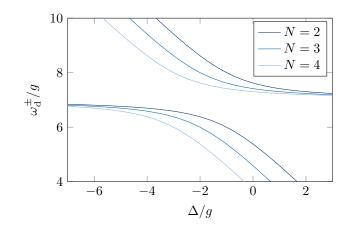


FIG. 13. Plot of the driving frequency $\omega_{\rm d}^{\pm}$ given by Eq. (B5) in dependence of the detuning Δ for $N = 2, 3, 4, \omega_{\rm q} = 7g$, and J = g.

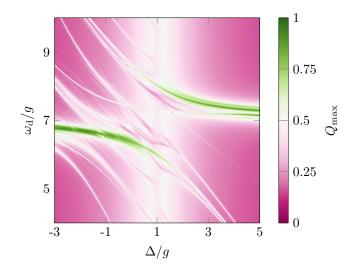


FIG. 14. Parameter map as a function of the cavity-qubit detuning Δ and the driving frequency $\omega_{\rm d}$ for generating the phased W state $|W_3^{\rm ph},000\rangle$. We determine as optimal parameters $\Delta = -3g$ and $\omega_{\rm d} = 6.787g$.

Appendix C: Parameter maps for phased W states

In Section V, we explore the possibility of generating phased W states using local coherent excitation with individually tunable phases at each lattice site. In Fig. 14, parameter maps are shown for the state

$$|W_3^{\rm ph},000\rangle = \frac{1}{\sqrt{3}} \left(|egg\rangle + |geg\rangle - |gge\rangle\right) \otimes |000\rangle .$$
(C1)

Choosing optimal parameters for the targeted generation yields a fidelity of about 76%. The order of the three phases is reflected in phases of the pump terms, where only the relative phases between the pumps eventually determine the excited state.

Appendix D: Derivation of rate equations from the Bloch-Redfield equation

We divide the Bloch-Redfield equation

$$\frac{\mathrm{d}}{\mathrm{d}t}\rho(t) = \underbrace{-\mathrm{i}[H,\rho(t)]}_{\mathrm{I}} + \underbrace{\sum_{\alpha,\omega} \gamma_{\alpha}(\omega)A_{\alpha}(\omega)\rho(t)A_{\alpha}^{\dagger}(\omega)}_{\mathrm{II}} - \underbrace{\frac{1}{2}\sum_{\alpha,\omega} \gamma_{\alpha}(\omega)\{A_{\alpha}^{\dagger}(\omega)A_{\alpha}(\omega),\rho(t)\}}_{\mathrm{III}}$$
(D1)

into three different parts and switch into the Hamiltonian eigenbasis

$$H\left|k\right\rangle = E_{k}\left|k\right\rangle,\tag{D2}$$

where the operators have the form

$$\rho = \sum_{kl} \rho_{kl} \left| k \right\rangle \left\langle l \right|, \tag{D3}$$

$$H = \sum_{k} E_k \left| k \right\rangle \left\langle k \right|, \tag{D4}$$

$$A_{\alpha}(\omega_{kl}) = A_{lk}^{\alpha} \left| l \right\rangle \left\langle k \right|. \tag{D5}$$

With this, the first part simplifies to

$$\mathbf{I} = -\mathbf{i} \sum_{kl} (E_k - E_l) \rho_{kl} \left| k \right\rangle \left\langle l \right|, \qquad (D6)$$

representing a coupling of each off-diagonal element to itself and resulting in an oscillation with frequency $\omega_{kl} = E_k - E_l$. Thus, part I does not influence the diagonal elements, since the energy difference is zero. For the second and third part we note that the sum over all transition frequencies ω is equal to the sum over all k and l by replacing ω with ω_{kl} . The second part then simplifies to

$$II = \sum_{\alpha,kl} \gamma_{\alpha}(\omega_{kl})\rho_{kk} |A_{kl}^{\alpha}|^{2} |l\rangle \langle l|, \qquad (D7)$$

coupling the diagonal elements with each other, but all terms containing off-diagonal elements vanish. The third term simplifies to

$$III = -\frac{1}{2} \sum_{\alpha,kli} \left(\gamma_{\alpha}(\omega_{ki}) |A_{ki}^{\alpha}|^{2} + \gamma_{\alpha}(\omega_{li}) |A_{lm}^{\alpha}|^{2} \right) \rho_{kl} |k\rangle \langle l|$$
$$\equiv -\sum_{\alpha,kl} \lambda_{kl}^{\alpha} \rho_{kl} |k\rangle \langle l|.$$
(D8)

Here, the matrix elements also only couple to themselves. The parameter

$$\lambda_{kl}^{\alpha} = \frac{1}{2} \sum_{i} \left(\gamma_{\alpha}(\omega_{ki}) |A_{ki}^{\alpha}|^2 + \gamma_{\alpha}(\omega_{li}) |A_{li}^{\alpha}|^2 \right)$$
(D9)

is positive, so that Eq. (D8) describes a decay of the matrix elements. For k = l, it simplifies to

$$\lambda_{kk}^{\alpha} = \sum_{i} \gamma_{\alpha}(\omega_{ki}) |A_{ki}^{\alpha}|^{2}.$$
 (D10)

We can combine these results to obtain a set of linear differential equations

$$\dot{\rho}_{kl} = -\left[\sum_{\alpha} \lambda_{kl}^{\alpha} + i\omega_{kl}\right] \rho_{kl} \quad \text{for} \quad k \neq l$$

$$\dot{\rho}_{kk} = \sum_{\alpha,i} \left[\gamma_{\alpha}(\omega_{ik}) |A_{ik}^{\alpha}|^{2} \rho_{ii} - \gamma_{\alpha}(\omega_{ki}) |A_{ki}^{\alpha}|^{2} \rho_{kk}\right].$$
(D12)

The off-diagonal elements only couple to themselves, and the solution is an exponential decay at rate λ combined with an oscillation with the respective frequency. The steady-state $\rho_{\rm ss} = \rho(t \to \infty)$ will thus be diagonal in the Hamiltonian's eigenbasis. The equation for the diagonal elements can be written as a set of rate equations

$$\dot{\rho}_{kk} = \sum_{i} \left[\Gamma_{i \to k} \, \rho_{ii} - \Gamma_{k \to i} \, \rho_{kk} \right] \tag{D13}$$

with the transition rates

$$\Gamma_{i \to k} = \sum_{\alpha} \gamma_{\alpha}(\omega_{ik}) |A_{ik}^{\alpha}|^2.$$
 (D14)

Appendix E: Derivation of effective Hamiltonian using the Schrieffer-Wolff transformation

The following derivation follows the concepts introduced in Ref. [41]. We apply the Schrieffer-Wolff transformation to the Hamiltonian in Eq. (1) to achieve a decoupling of the qubit and cavity sector of the Hilbert space up to second order in g/Δ . For this, we use a slightly different partition for the Hamiltonian

$$H = H_{\rm q} + H_{\rm c} + H_{\rm c,q} + H_{\varepsilon},\tag{E1}$$

where H_{ε} does describe the cavity drive, which is **not** included in $H_{\rm c}$. In the rotating wave approximation, the Hamiltonians read:

$$H_{\rm q} = \sum_{i=1}^{2} (\omega_{\rm q} - \omega_{\rm d}) \sigma_i^+ \sigma_i^-, \qquad (E2)$$

$$H_{\rm c} = \sum_{i=1}^{2} (\omega_{\rm c} - \omega_{\rm d}) a_i^{\dagger} a_i - \sum_{i,j=1}^{2} J_{ij} a_i^{\dagger} a_j, \qquad (E3)$$

$$H_{\rm c,q} = \sum_{i=1}^{2} g\left(a_i^{\dagger} \sigma_i^{-} + a_i \sigma_i^{+}\right), \qquad (E4)$$

$$H_{\varepsilon} = \sum_{i=1}^{2} \varepsilon_{\rm c} \left(a_i^{\dagger} + a_i \right). \tag{E5}$$

To further simplify the system, we introduce symmetric

$$A = (a_1 + a_2)/\sqrt{2}$$
 (E6)

$$\Sigma^{\pm} = (\sigma_1^{\pm} + \sigma_2^{\pm})/\sqrt{2} \tag{E7}$$

and antisymmetric operators

$$a = (a_1 - a_2)/\sqrt{2}$$
 (E8)

$$\sigma^{\pm} = (\sigma_1^{\pm} - \sigma_2^{\pm})/\sqrt{2}.$$
 (E9)

The photonic modes A and a diagonalize H_c with eigenenergies ω_c^{\mp} . In this basis, the Hamiltonians read

$$H_{\rm q} = (\omega_{\rm q} - \omega_{\rm d}) \left[\Sigma^+ \Sigma^- + \sigma^+ \sigma^- \right], \qquad (E10)$$

$$H_{\rm c} = (\omega_{\rm c} - J - \omega_{\rm d})A^{\dagger}A + (\omega_{\rm c} + J - \omega_{\rm d})a^{\dagger}a, \quad (E11)$$

$$H_{\rm c,q} = g \left(A^{\dagger} \Sigma^{-} + A \Sigma^{+} + a^{\dagger} \sigma^{-} + a \sigma^{+} \right), \qquad (E12)$$

$$H_{\varepsilon} = \varepsilon_{\rm c} (A^{\dagger} + A) / \sqrt{2}. \tag{E13}$$

We can eliminate the qubit-cavity-coupling in first order in g/Δ by applying the Schrieffer-Wolff transformation, $H \mapsto e^X H e^{-X}$, with the generator

$$X = g \left[\frac{A\Sigma^+ - A^{\dagger}\Sigma^-}{\omega_{\rm q} - \omega_{\rm c}^-} + \frac{a\sigma^+ + a^{\dagger}\sigma^-}{\omega_{\rm q} - \omega_{\rm c}^+} \right].$$
(E14)

It fulfills the condition $[X, H_q + H_c] = H_{c,q}$, implying that we do a Schrieffer-Wolff in terms of the undriven Hamiltonian. This is possible since the term $[X, H_{\varepsilon}]$, which is first order in g/Δ , does not couple the qubitand cavity subspaces, and we do not acquire a first order coupling through this additional term. Truncating third and higher orders in g/Δ and applying the mean-field approximation by decomposing the photon fields into mean field plus fluctuations

$$A \equiv \bar{A} + D,$$
 $a \equiv \bar{a} + d$ (E15)

$$\bar{A} = \frac{\sqrt{2\varepsilon_{\rm c}}}{\omega_{\rm d} - \omega_{\rm c}^- + \mathrm{i}\kappa/2}, \qquad \bar{a} = 0 \qquad (E16)$$

- H. Deng, G. L. Lippi, J. Mørk, J. Wiersig, and S. Reitzenstein, Physics and Applications of High-β Microand Nanolasers, Advanced Optical Materials 9, 2100415 (2021).
- [2] P. Senellart, G. Solomon, and A. White, Highperformance semiconductor quantum-dot single-photon sources, Nature Nanotechnology 12, 1026 (2017).
- [3] T. Yoshie, L. Tang, and S.-Y. Su, Correction: Yoshie, T. et al. Optical Microcavity: Sensing downto Single Molecules and Atoms. Sensors 2011, 11, 1972-1991, Sensors 11, 6493 (2011).
- [4] T. Heuser, M. Pflüger, I. Fischer, J. A. Lott, D. Brunner, and S. Reitzenstein, Developing a photonic hardware platform for brain-inspired computing based on 5×5 VCSEL arrays, Journal of Physics: Photonics **2**, 044002 (2020).
- [5] L. Reeves, Y. Wang, and T. F. Krauss, 2D Material Microcavity Light Emitters: To Lase or Not to Lase?, Advanced Optical Materials 6, 1800272 (2018).

and neglecting quadratic terms of the form $g^2 D^{\dagger} D$, we arrive at the transformed Hamiltonian

$$\tilde{H} = \tilde{H}_{\rm q} + \tilde{H}_{\rm c} + \tilde{H}_{\rm c,q}.$$
 (E17)

The qubit-Hamiltonian

$$\tilde{H}_{q} = \sum_{i=1}^{2} \left(\frac{\Omega_{R}}{2} \sigma_{i}^{x} + \frac{\tilde{\Delta}}{2} \sigma_{i}^{z} \right) - \frac{1}{2} J \frac{g^{2}}{\Delta^{2}} [\sigma_{1}^{x} \sigma_{2}^{x} + \sigma_{1}^{y} \sigma_{2}^{y}]$$
(E18)

now has renormalized energies

$$\tilde{\Delta} = \omega_{\rm q} - \omega_{\rm d} + \left(\frac{g}{\Delta + J}\right)^2 \left((\Delta + J)|\bar{A}|^2 + \frac{(\Delta + J)^2}{\Delta} + \sqrt{2}\varepsilon_{\rm c} {\rm Re}\bar{A}\right),$$
(E19)

a single-qubit σ^x term $\Omega_{\rm R} = 2g\varepsilon_{\rm c}/(\Delta + J)$ caused by the drive, and an effective qubit-qubit interaction that is second order in g/Δ . The photonic part is still described by the two independent modes

 $\tilde{H}_{\rm c} = (\omega_{\rm c} - \omega_{\rm d} - J)D^{\dagger}D + (\omega_{\rm c} - \omega_{\rm d} + J)d^{\dagger}d.$ (E20) The interaction between the two parts is now given by

$$\begin{split} \tilde{H}_{\rm c,q} &= \frac{1}{2} \left(\frac{g}{\Delta} \right)^2 \left[\left(\bar{A}\Delta + \frac{\varepsilon_{\rm c}}{\sqrt{2}} \right) D^{\dagger}(\sigma_1^z + \sigma_2^z) \\ &+ \left(\bar{A}\Delta + \frac{\varepsilon_{\rm c}}{\sqrt{2}} \right) d^{\dagger}(\sigma_1^z - \sigma_2^z) \right] + \text{h.c.} \end{split}$$
(E21)

and is also second order in g/Δ , meaning this effective interaction is weaker than before the Schrieffer-Wolff transformation. It is of the form used in Eq. (29), where

$$c = \frac{1}{2} \left(\frac{g}{\Delta}\right)^2 \left(\bar{A}\Delta + \frac{\varepsilon_{\rm c}}{\sqrt{2}}\right). \tag{E22}$$

- [6] B. Romeira and A. Fiore, Purcell Effect in the Stimulated and Spontaneous Emission Rates of Nanoscale Semiconductor Lasers, IEEE Journal of Quantum Electronics 54, 1 (2018).
- [7] M. Moczała-Dusanowska, L. Dusanowski, S. Gerhardt, Y. M. He, M. Reindl, A. Rastelli, R. Trotta, N. Gregersen, S. Höfling, and C. Schneider, Strain-Tunable Single-Photon Source Based on a Quantum Dot-Micropillar System, ACS Photonics 6, 2025 (2019).
- [8] A. K. Nowak, S. L. Portalupi, V. Giesz, O. Gazzano, C. Dal Savio, P.-F. Braun, K. Karrai, C. Arnold, L. Lanco, I. Sagnes, A. Lemaître, and P. Senellart, Deterministic and electrically tunable bright single-photon source, Nature Communications 5, 3240 (2014).
- [9] M. Schmidt, M. V. Helversen, S. Fischbach, A. Kaganskiy, R. Schmidt, A. Schliwa, T. Heindel, S. Rodt, and S. Reitzenstein, Deterministically fabricated spectrallytunable quantum dot based single-photon source, Optical Materials Express 10, 76 (2020).

- [10] Y. L. Delley, M. Kroner, S. Faelt, W. Wegscheider, and A. İmamoğlu, Deterministic entanglement between a propagating photon and a singlet-triplet qubit in an optically active quantum dot molecule, Physical Review B 96, 241410 (2017).
- [11] G. Van der Sande, D. Brunner, and M. C. Soriano, Advances in photonic reservoir computing, Nanophotonics 6, 561 (2017).
- [12] T. Heuser, J. Große, A. Kaganskiy, D. Brunner, and S. Reitzenstein, Fabrication of dense diameter-tuned quantum dot micropillar arrays for applications in photonic information processing, APL Photonics 3, 116103 (2018).
- [13] T. Grujic, S. R. Clark, D. Jaksch, and D. G. Angelakis, Non-equilibrium many-body effects in driven nonlinear resonator arrays, New Journal of Physics 14, 103025 (2012).
- [14] M. J. Hartmann, F. G. S. L. Brandão, and M. B. Plenio, Quantum many-body phenomena in coupled cavity arrays, Laser & Photonics Reviews 2, 527–556 (2008).
- [15] M. J. Hartmann and M. B. Plenio, Strong photon nonlinearities and photonic mott insulators, Physical Review Letters 99, 103601 (2007).
- [16] J. Ruiz-Rivas, E. del Valle, C. Gies, P. Gartner, and M. J. Hartmann, Spontaneous collective coherence in driven dissipative cavity arrays, Physical Review A 90 (2014).
- [17] E. Mascarenhas, D. Gerace, H. Flayac, M. F. Santos, A. Auffèves, and V. Savona, Laser from a many-body correlated medium, Physical Review B 93, 205148 (2016).
- [18] L.-h. Sun, S. Wei, W. Gu, and G.-x. Li, Generation of six-mode cluster states in a coupled cavity array, Journal of the Optical Society of America B 33, 1865 (2016).
- [19] K. Mitarai, M. Negoro, M. Kitagawa, and K. Fujii, Quantum circuit learning, Physical Review A 98, 032309 (2018).
- [20] S. M. Hein, C. Aron, and H. E. Türeci, Purification and switching protocols for dissipatively stabilized entangled qubit states, Physical Review A 93, 062331 (2016).
- [21] C. Aron, M. Kulkarni, and H. E. Türeci, Photon-Mediated Interactions: A Scalable Tool to Create and Sustain Entangled States of N Atoms, Physical Review X 6, 011032 (2016).
- [22] B. Bellomo, R. Lo Franco, and G. Compagno, n identical particles and one particle to entangle them all, Physical Review A 96, 022319 (2017).
- [23] H. Yamasaki, A. Pirker, M. Murao, W. Dür, and B. Kraus, Multipartite entanglement outperforming bipartite entanglement under limited quantum system sizes, Physical Review A 98, 052313 (2018).
- [24] M. Eibl, N. Kiesel, M. Bourennane, C. Kurtsiefer, and H. Weinfurter, Experimental Realization of a Three-Qubit Entangled W State, Physical Review Letters 92, 077901 (2004).
- [25] M. Gong, M.-C. Chen, Y. Zheng, S. Wang, C. Zha, H. Deng, Z. Yan, H. Rong, Y. Wu, S. Li, F. Chen, Y. Zhao, F. Liang, J. Lin, Y. Xu, C. Guo, L. Sun, A. D. Castellano, H. Wang, C. Peng, C.-Y. Lu, X. Zhu, and J.-W. Pan, Genuine 12-Qubit Entanglement on a Superconducting Quantum Processor, Physical Review Letters 122, 110501 (2019).
- [26] H. Häffner, W. Hänsel, C. F. Roos, J. Benhelm, D. Chekal-kar, M. Chwalla, T. Körber, U. D. Rapol, M. Riebe, P. O. Schmidt, C. Becher, O. Gühne, W. Dür, and

R. Blatt, Scalable multiparticle entanglement of trapped ions, Nature **438**, 643 (2005).

- [27] D. Hucul, I. V. Inlek, G. Vittorini, C. Crocker, S. Debnath, S. M. Clark, and C. Monroe, Modular entanglement of atomic qubits using photons and phonons, Nature Physics 11, 37 (2015).
- [28] S. Ritter, C. Nölleke, C. Hahn, A. Reiserer, A. Neuzner, M. Uphoff, M. Mücke, E. Figueroa, J. Bochmann, and G. Rempe, An elementary quantum network of single atoms in optical cavities, Nature 484, 195 (2012).
- [29] S. Daiss, S. Langenfeld, S. Welte, E. Distante, P. Thomas, L. Hartung, O. Morin, and G. Rempe, A quantum-logic gate between distant quantum-network modules, Science **371**, 614 (2021).
- [30] P. C. Humphreys, N. Kalb, J. P. J. Morits, R. N. Schouten, R. F. L. Vermeulen, D. J. Twitchen, M. Markham, and R. Hanson, Deterministic delivery of remote entanglement on a quantum network, Nature 558, 268 (2018).
- [31] R. Stockill, M. J. Stanley, L. Huthmacher, E. Clarke, M. Hugues, A. J. Miller, C. Matthiesen, C. Le Gall, and M. Atatüre, Phase-Tuned Entangled State Generation between Distant Spin Qubits, Physical Review Letters 119, 010503 (2017).
- [32] L. J. Stephenson, D. P. Nadlinger, B. C. Nichol, S. An, P. Drmota, T. G. Ballance, K. Thirumalai, J. F. Goodwin, D. M. Lucas, and C. J. Ballance, High-Rate, High-Fidelity Entanglement of Qubits Across an Elementary Quantum Network, Physical Review Letters **124** (2020).
- [33] D. Bruß, N. Datta, A. Ekert, L. C. Kwek, and C. Macchiavello, Multipartite entanglement in quantum spin chains, Physical Review A 72, 014301 (2005).
- [34] Y.-S. Kim, Y.-W. Cho, H.-T. Lim, and S.-W. Han, Efficient linear optical generation of a multipartite W state via a quantum eraser, Physical Review A 101, 022337 (2020).
- [35] G.-Z. Song, M.-J. Tao, J. Qiu, and H.-R. Wei, Quantum entanglement creation based on quantum scattering in one-dimensional waveguides, Physical Review A 106, 032416 (2022).
- [36] D. Wang, Y.-D. Hu, Z.-Q. Wang, and L. Ye, Efficient and faithful remote preparation of arbitrary three- and fourparticle W-class entangled states, Quantum Information Processing 14, 2135 (2015).
- [37] N.-N. Wu and M. Jiang, A highly efficient scheme for joint remote preparation of multi-qubit W state with minimum quantum resource, Quantum Information Processing 17, 340 (2018).
- [38] A. L. Gramajo, D. Domínguez, and M. J. Sánchez, Efficient steady-state-entanglement generation in strongly driven coupled qubits, Physical Review A 104, 032410 (2021).
- [39] K. Ullah, E. Köse, R. Yagan, M. C. Onbaşlı, and O. E. Müstecaphoğlu, Steady state entanglement of distant nitrogen-vacancy centers in a coherent thermal magnon bath, Physical Review Research 4 (2022).
- [40] M. H. Oliveira, G. Higgins, C. Zhang, A. Predojević, M. Hennrich, R. Bachelard, and C. J. Villas-Boas, Steady-state entanglement generation for non-degenerate qubits (2022), arXiv:2205.10590 [quant-ph].
- [41] C. Aron, M. Kulkarni, and H. E. Türeci, Steady-state entanglement of spatially separated qubits via quantum bath engineering, Physical Review A 90, 062305 (2014).

- [42] J. Moughames, X. Porte, M. Thiel, G. Ulliac, L. Larger, M. Jacquot, M. Kadic, and D. Brunner, Threedimensional waveguide interconnects for scalable integration of photonic neural networks, Optica 7, 640 (2020).
- [43] A. D. Greentree, C. Tahan, J. H. Cole, and L. C. L. Hollenberg, Quantum phase transitions of light, Nature Physics 2, 856 (2006).
- [44] A. Blais, S. M. Girvin, and W. D. Oliver, Quantum information processing and quantum optics with circuit quantum electrodynamics, Nature Physics 16, 247 (2020).
- [45] H. J. Briegel and R. Raussendorf, Persistent Entanglement in Arrays of Interacting Particles, Physical Review Letters 86, 910 (2001).
- [46] H. Buhrman, W. van Dam, P. Høyer, and A. Tapp, Multiparty quantum communication complexity, Physical Review A 60, 2737 (1999).

- [47] W. Dür, G. Vidal, and J. I. Cirac, Three qubits can be entangled in two inequivalent ways, Physical Review A 62 (2000).
- [48] C. S. Muñoz, E. del Valle, A. G. Tudela, K. Müller, S. Lichtmannecker, M. Kaniber, C. Tejedor, J. J. Finley, and F. P. Laussy, Emitters of N-photon bundles, Nature Photonics 8, 550 (2014).
- [49] C. K. Lee, M. S. Najafabadi, D. Schumayer, L. C. Kwek, and D. A. W. Hutchinson, Environment mediated multipartite and multidimensional entanglement, Scientific Reports 9 (2019).
- [50] H.-P. Breuer and F. Petruccione, *The theory of open quantum systems* (Oxford University Press, Oxford; New York, 2002).