# This is not the End: Rethinking Serverless Function Termination

KALEV ALPERNAS, Tel Aviv University, Israel AUROJIT PANDA, NYU, USA MOOLY SAGIV, Tel Aviv University, Israel

Elastic scaling is one of the central benefits provided by serverless platforms, and requires that they scale resource up and down in response to changing workloads. Serverless platforms scale-down resources by terminating previously launched instances (which are containers or processes). The serverless programming model ensures that terminating instances is safe *assuming* all application code running on the instance has either completed or timed out. Safety thus depends on the serverless platform's correctly determining that application processing is complete.

In this paper, we start with the observation that current serverless platforms do not account for pending asynchronous I/O operations when determining whether application processing is complete. These platforms are thus unsafe when executing programs that use asynchronous I/O, and incorrectly deciding that application processing has terminated can result in data inconsistency when these platforms are used. We show that the reason for this problem is that current serverless semantics couple termination and response generation in serverless applications. We address this problem by proposing an extension to current semantics that decouples response generation and termination, and demonstrate the efficacy and benefits of our proposal by extending OpenWhisk, an open source serverless platform.

## **1 INTRODUCTION**

Serverless computing (also referred to as Functions-as-a-service FaaS) is a recently proposed execution model that has been widely adopted by cloud providers, and operators of large compute cluster. The serverless execution model is designed to ensure that *correct applications* can be safely auto-scaled, i.e. to ensure that in the absence of application bugs the runtime can add or remove resources from the application without impacting application semantics. The execution model provides safe auto-scaling by requiring that applications be structured as collections of *function* which are only executed in response to external events such as web requests, or file system write; by limiting the semantics of individual functions so that any state accessible across requests must be explicitly stored in a remote cloud-provider service (e.g. a database); and by requiring that functions process any external events within a finite time-bound. Given these constraints, it is easy to see that additional resources can be safely added for an application whenever a new event occurs, and assigned resources can be safely removed once an event has been processed. The requirement that all events are processed within a finite time-bound ensures that application bugs cannot result in resource leaks. The ability to easily build and deploy elastically-scalable applications, which only use as many resources as required to serve the current workload, has been a significant driver for the wider adoption of serverless computing.

Serverless runtimes, including ones implemented by cloud providers such as AWS [AWS 2021a] and open source projects such as OpenWhisk [The Apache Software Foundation 2021], rely on these application semantics for allocating and freeing up application resources: these runtimes assume that application resources can be safely allocated whenever a *new event occurs*, and safely freed whenever *event processing is completed*. However, to implement this policy serverless runtimes need to determine when a function has completed processing an event. Making such a determination is challenging when using languages such as JavaScript and Python that support *asynchronous operations* (*e.g.* asynchronous I/O) which run concurrently with the function and can complete *after the function returns*. In existing serverless runtimes, events are modeled as REST calls (*i.e.* as

web requests), and a function is considered to have completed processing an event either when it produces a response for this REST call, or when event processing times out. As we show in §4, when using asynchronous operations, application developers need to be careful to ensure that all asynchronous operations have completed before responding to a REST call, and if they are not then applications can exhibit erroneous behaviour. Furthermore, the need to wait for all asynchronous operations to complete also adds to the latency of the REST call, which in many applications translates to a worse user experience.

A majority of serverless applications are written in languages such as Python and JavaScript that support asynchronous I/O operations [Loring et al. 2017], and make use of libraries that use asynchronous I/O to interact with cloud services [AWS 2021b]. Most of these libraries were originally designed for use in programs running on traditional servers, rather than for serverless applications. As we discuss later in §4, the widespread use of asynchronous I/O operations in libraries used by a majority of serverless applications has been a frequent source of bugs when writing serverless application. In this paper we take the position that the mechanism currently used by serverless runtimes in order to determine when event processing is completer needlessly complicates serverless applications, and reduces the utility of serverless applications.

In §5 we propose an alternate set of semantics where we decouple when a function responds to an event, and when event processing is completed. We argue that these new semantics simplify the task of writing new serverless applications, and improve the performance of serverless applications. Then in §6, we demonstrate the practical viability of our semantics by modifying OpenWhisk to implement these semantics, and porting serverless applications to run on top of OpenWhisk.

#### 2 BACKGROUND

#### 2.1 Serverless Computing

Serverless computing (sometimes referred to as functions-as-a-service) is an emerging execution model for cloud computing applications. Serverless applications are comprised of a set of self-contained functions, and a set of event triggers which specify what function should be executed in response to a real world event. For example, a serverless web application might be comprised of a function *W* that is triggered by web requests, and another *S* that is triggered by changes to storage. When a web-request arrives the cloud platform executes (invokes) function *W* in an isolated container. The serverless execution model requires developers to assume that each function invocation processes exactly one event, that each invocation runs for a bounded amount of time after which it is terminated, and that local state is not shared between function invocations. Functions can however access cloud services, including databases and filesystems, and serverless applications use these services to share state between functions.

As has been discussed in prior work [Jangda et al. 2019], serverless platforms introduce new execution semantics. These new semantics simplify resource management, scaling, and reduce the cost of deploying applications on the cloud, and have thus been a major impetus for the adoption of serverless computation. However, these new execution semantics pose significant challenges when writing serverless applications. This is because most applications rely on external libraries, *e.g.* to interact with cloud services and perform operations such as serialization. However, most of these libraries are not designed for serverless environments, and instead target application running on traditional servers. As a result using these libraries in serverless environments can violate safety requirements for these libraries, and result in application bugs.

## 2.2 Asynchronous Programming in JavaScript

In the rest of this paper we focus on Serverless applications written in JavaScript. These applications form a significant majority [Daly 2020] of all deployed Serverless applications. However, the issues we outline also impact applications written in other languages and out approach can thus be generalized to Serverless applications written in other languages.

JavaScript serverless applications are executed using the Node.js [Dahl 2009] runtime, and must use asynchronous, non-blocking I/O when accessing temporary local storage or communicating over the network (*e.g.* to use other cloud services) [Tilkov and Vinoski 2010]. Applications can rely on either callbacks or *promises* [Liskov and Shrira 1988] to wait for the completion of asynchronous events.

Promises are objects that represent an ongoing asynchronous computation. A promise may be in one of three states—*pending, fulfilled*, or *rejected*. Fulfilled promises represent successful completion of the asynchronous computation; rejected promises represent a failed asynchronous computation; pending promises are promises that are neither fulfilled nor rejected, i.e., they have not yet completed. *Resolved* promises are promises that are no longer pending, that is, they have completed execution either by fulfillment or rejection. Resolved promises hold a resolved value, which is the result of the asynchronous operation. In the case of fulfilled resolved promises they the value is the result of the successful asynchronous computation; in the case of rejected promises the value is an error object, representing the error that occurred in the execution.

Promise objects are a useful mechanism for working with asynchronous operation, especially compared with the traditional mechanism available in JavaScript—callbacks, and the resulting aptly-named callback-hell [Gallaba et al. 2015]. Promises can be chained using then, catch, and finally methods. The chain methods are used to register event handlers, function that run when the promise is resolved. The then methods accepts two parameters: a resolved handler and fulfilled handler, which run when the promise is resolved or fulfilled, respectively. The catch method accepts a handler which runs when the promise is resolved with rejection, and the finally method accepts a handler which will run when the promise is resolved, regardless of whether the promise is fulfilled or rejected.

All three chain methods return a promise, allowing further promises to be chained and so on. Calling a chain method on a resolved promise will cause the handler to run according to the chaining rules—calling then or finally on a fulfilled promise will cause the handler to run immediately, whereas calling catch on a fulfilled promise will not run the handle, but calling catch on a rejected promise will cause the handler to run immediately, etc.

To create more complex control flows, promises can be combined using several *promise combinator* functions. The combinators accept a list of promises and return another promise whose resolution depends on the state of the constituent promise. These combinators include, Promise.all(), which returns a promise that fulfills when all input promises fulfill and rejects when any of them rejects, Promise.allSettled() which fulfills when all input promises resolve, Promise.any(), which fulfills when any of the constituent promises fulfills or rejects when all of them reject (the opposite of Promise.all()), and Promise.race() which fulfills when the first input fulfills and rejects when the first input rejects.

*Promise graphs.* In this work we rely on the formalism of *promise graphs*, introduced by Madsen et al. [2017] to describe asynchronous executions in JavaScript programs. Promise graphs describe the causal relation between different promises in a JavaScript program, providing a convenient visual representation of the control flow of a JavaScript program and the asynchronous operations started by the program. Promise graphs can be used to detect and analyze a variety of problems, such as race conditions and starvation ([Alimadadi et al. 2018]).

Nodes in the promise graph represent promises created by the program, and edges in the graph represent causal relation, e.g., fulfillment of promises and execution of a then handler. In this work we use a simplified version of promise graphs to illustrate the control flow of code example, and demonstrate race conditions as well as issues resulting from those race conditions and our proposed solutions for these issues.

#### **3 PROBLEM STATEMENT**

#### 3.1 The termination problem

Serverless functions have a request-response pattern. A requestor, typically a remote user, sends a request to the system. The request event is sent to a serverless function. The serverless function processes the event, and replies to the requestor with a response. The response contains the function output, and potentially additional information, such as execution metadata (run time, memory usage, etc.).

Modern language runtimes consist of a myriad of components, many of which are running in separate threads in parallel to the main execution. These may include, for example, garbage collector threads [Steele Jr 1975]. One of the guarantees of serverless systems is that they do not bill users for idle time, i.e., time in which no events are processed. Additionally, serverless system need to be able to downscale resources when those resources are no longer needed. For both these reasons, the function needs to determine the moment event processing is finished. Since other threads may be present, waiting for true idle is not applicable.

Instead, serverless platforms chose the moment a response to the event request is produced as the marker for the end of event processing. However, in the presence of asynchronous I/O, or more broadly, general multithreading, stopping the running container the moment a response is produced may cause some parts of the program not to run or run inconsistently. The resulting system may exhibit anything from hard to debug inconsistent behaviour to data corruption. We call this problem *the termination problem of serverless function execution*.

### 3.2 A Running Example

In this section, we present an example program used to illustrate the ideas presented in this paper.

Figure 1 shows a program implementing a simple serverless function that computes and stores user-provided inputs in a cloud database service, and then reads a second value from the database and returns it to the user. To ensure value integrity, the application computes a hash and stores it with the value when writing to the database, and also includes the hash in user responses.

The function defines two global variables hash, and val. When invoked the function first reads the input value (Line 9), and computes its hash (Line 10).

Next, the function begins an asynchronous operation to write to the database (Line 12–Line 14). This begins by first asynchronously creating a database connection (Line 12); and then asynchronously writing to the database (Line 13). The function also registers an error handler to handle any errors that occur when writing to the database (Line 14). The entire write operation (starting with db.connect(...) (Line 12)) occurs asynchronously, and the main function continues to execute concurrently.

Concurrently with the database write, the main function also begins an asynchronous operation to read from the database (Line 16–Line 18). This proceeds similarly, except the promise that will eventually resolve to the value read from the database is returned as the result of the function (Line 18). The serverless platform waits for this promise to be resolved and then sends the resulting value back to the user.

```
const cloudProvider = require('...')
1
   const db = cloudProvider.DB()
2
3
4
   let val, hash
5
    function computeHash(val) {...}
6
7
   function main (event) => {
8
     val = event.val
9
     hash = computeHash(val)
10
11
      db.connect(...) // returns a promise
12
13
        .then((con) => con.write({val, hash})
14
        .catch((err) => ...)
15
     return db.connect(...)
16
             .then((con) => con.read(...))
17
             .then((stored) => ({stored, hash}))
18
19
20
   }
```

Fig. 1. A serverless function that computes some hash of the input. The function stores the original and the hash in a database. The function reads a value from a database, and returns the stored value and the hash to the user. Both database operations are simultaneous asynchronous I/O operations.

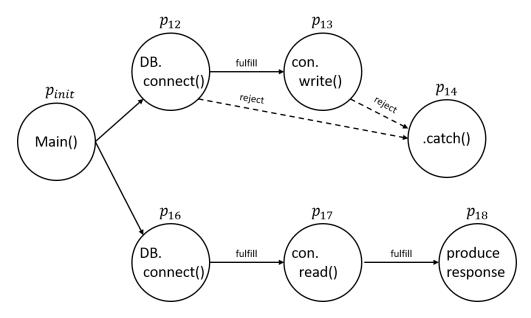


Fig. 2. The promise graph of the main function. Note that there is no path in the graph from the db-write promise to the function return. The two promise chains create a race condition.

Figure 2 shows the promise graph ([Madsen et al. 2017]) of the main serverless function. Nodes in the promise graph represent promise objects created in the program, and edges represent causal relation. The labels above the nodes denote the line in the code in which the promise is produced (e.g.,  $p_{12}$  is a promise created in line 12 of the program), and the labels inside nodes represent the operation that the promise performs (e.g., con.write() is the asynchronous I/O operation of writing to the database). Labels above edges describe which resolution caused this transition, i.e., was the promise fulfilled or rejected. We omit from the promise graph intermediate promises created by . then() calls.

There is a node in the graph for the start of the execution  $(p_{init})$ , followed by a fork, with a path for each of the asynchronous tasks in the program. The first path consists of a database connection  $(p_{12})$ , the database write operation  $(p_{13})$ , and the error handling catch() call  $(p_{14})$ . The second path consists of another database connection  $(p_{16})$ , the database read operation  $(p_{17})$  and finally the production of the response that will be sent back to the user  $(p_{18})$ .

The promise graph describes immediate causality between asynchronous operations created during the execution of the system. In the graph in Figure 2 there is no path from the database write operation and the function return (or vice-versa). The function returns an unresolved promise; when the promise resolves, the resolved value will be sent back to the user as a response. Because there is no causal path between the database write and the return we can conclude that in this function there is no guarantee that the database write operation will terminate before the response value is produced. In other words, we have a race condition between the database write operation and the response being produced.

The serverless function terminates when the response is produced, i.e., when promise  $p_{18}$  is resolved. Consequently, we have a race condition between the write operation and serverless function termination. This raises the question: *Will the database be updated?* As we show in section 4, the answer to this question is that the behaviour is undefined.

#### 3.3 The real-world impact of the termination problem

We know from other domains that undefined semantics, similar to the ones caused by the serverless termination problem, can make it challenging to produce correct code. However, does this extend to serverless, *i.e.* does the termination problem actually impact real world serverless developers? To address this question we looked at two months of Stack Overflow questions about JavaScript applications deployed on AWS Lambda and found 7 different questions which seem to stem from the termination problem [Stack Overflow 2020a,b,c,d,e,f,g].

In all of these questions asynchronous operations do not seem to complete as expected, and the questions cover a range of services that operate asynchronously (S3, AWS IoT, Nodemailer, Axios), and the initial questions often try to understand *why the library does not behave correctly*.

The core challenge these questions reveal is the following: modern applications, especially those that use cloud services, depend on a large number of external libraries. At present most of these libraries are designed to work with applications running on normal servers, and tested on these normal servers. Additional care is thus necessary when using these libraries in serverless applications specifically to ensure that a function does not respond *before* all asynchronous operations have completed. This is however impossible in general (libraries may not return a promise that captures all outstanding asynchronous operation) and suboptimal when possible since it increases response latencies. Additionally, as the forum posts we cited show it adds to program complexity, thus motivating an alternate approach where we change serverless execution semantics to eliminate the termination problem.

In the next section we formalize serverless semantics to better explain the cause of the termination problem, and then in §5 we propose a modified set of semantics that provides a more intuitive

 $\Sigma : (Var \to Val) \times (\mathcal{E}_{id} \cup \{f, d\}) \times 2^{\mathcal{PR}})$  $\sigma = (M, E, Pr)$  $\sigma_{init} = (\emptyset, f, \emptyset)$ 

Fig. 3. The local state of a single serverless function.

execution and termination model for serverless functions *without* impacting the performance or scalability of serverless functions.

## 4 THE CURRENT SEMANTICS OF SERVERLESS FUNCTION TERMINATION

In this section we provide a formal model describing serverless function executions. We present two model variants—the *single-execution model*, and the *function-reuse model*—and provide formal semantics for both variants. Finally, we use the models to demonstrate several important consequences of the termination problem. In the next section (§5), we propose a modification to the semantics that fixes these problems, and in §6 we describe an implementation of the fixed semantics in a cloud platform.

#### 4.1 Formal semantics of the single-execution model

We start with the *single-execution model*, a simplified model of serverless function execution. In this model a new serverless function is created whenever a new request arrives. A function only processes a single event, and is never run again. Local state at one serverless function is not accessible by any other function.

In practice serverless platforms use a model that allows function reuse. However, because each invocations of a serverless function may start in a new environment, developers are expected to write applications that work correctly in the single-execution model.

Figure 3 describes the local state of a single serverless function. A state  $\sigma$  is composed of three components: (i) *M*, a mapping from memory location to values, (ii) *E* the unique id of event currently being processed, and (iii) *Pr*, a set of *promises* representing asynchronous operations running in the function.

The memory mapping is defined in the regular way.

The set  $Pr \subseteq \mathcal{PR}$  of promises represents the currently unresolved parallel/asynchronous tasks in the function with  $\mathcal{PR}$  being the (infinite) set of all possible promises that can run in the system. The set Pr is initially empty.

The currently processed event *E* represents the processing state of the serverless function. It can either store an event identifier  $e \in \mathcal{E}_{id}$ , unique to each executing run, or one of two special values, *f* (as in free) representing a free serverless function that can potentially process an event, and *d* (as in done) representing a terminal state of the serverless function.

The initial state of each function consists of an empty memory mapping, the event state f representing a 'free' function, and an empty set of promises.

Figure 4 describes the small-step operational semantics rules for serverless functions running under the single-execution model.

The Start Event rule represents the start of a new serverless function execution. The cause for this event is a start message sent to the function. The event payload, v—the input to the serverless function—is stored in the *input* memory location. The function *newEid()* produces a new unique event id  $e \in \mathcal{E}_{id}$ . The id e is then stored in the *E* component of the post-state.

Start Event:  

$$< receive(v), (M, f, Pr) > \implies (M[v/input], newEid(), Pr)$$

End Event:
$M(response) = v \qquad e \in \mathcal{E}_{id}$
$< respond(v), (M, e, Pr) > \Longrightarrow (M, d, Pr)$
Local Transition:
$e \in \mathcal{E}_{id}$
$\langle C, (M, e, Pr) \rangle \Longrightarrow (M', e, Pr)$
Start Asynchronous Task:

 $< startAsync(p), (M, E, Pr) > \Longrightarrow (M, E, Pr \cup \{p\})$ 

End Asynchronous Task:

 $\frac{p \in Pr}{\langle resolve(p), (M, E, Pr) \rangle \Longrightarrow (M, E, Pr \setminus \{p\})}$ 

Fig. 4. Small-step operational semantics of the single-execution model of serverless function execution. f and d are event processing states representing free and done respectively. The value v sent as part of the End Event is read from the reserved memory location *response*. In the Local Transition rule, the memory state M' is obtained by running the command C with the memory state M according to the semantics of the code running in the serverless function. The detailed semantics of the language that the serverless function is running are defined in the standard way.

The premise for the rule requires that the event component of the state be f.

The following lemma guarantees that in the single-execution model a single function does not process multiple events simultaneously:

LEMMA 4.1 (SINGLE EVENT PROCESSING). A serverless function only processes a single event at any one time

The End Event rule represents the termination of the serverless function. The end event sends a response value v back to the originator of the event. The value v is read from the memory location *response*. The currently processed event component of the state is changed to d, representing a terminal state of the execution.

LEMMA 4.2 (NO FUNCTION REVIVAL). Once a function has terminated it will never process an event again

The following theorem guarantees the single-execution property of the model:

THEOREM 4.3 (NO FUNCTION REUSE). Every serverless function processes at most one event

The theorem follows directly from lemmas 4.1 and 4.2

The Start Asynchronous Task rule represents the start of a new asynchronous task represented by the promise object p. The promise p is added to the set of promises Pr.

The End Asynchronous Task rule represents the resolution of promise p. We require that the promise p be a part of the set of promises Pr.

The Local Transition rule represents a step in the execution of the program. M' is the memory state obtained from the memory state M after performing the command C. The details of the execution are defined in the standard way. For a function to perform a step it is necessary that the function process some event at the time of execution, hence, the premise of the rule requires that e be an execution id.

The following lemma guarantees that in the single-execution model the serverless function does not perform any processing when idle:

LEMMA 4.4 (NO IDLE RUN). A function only performs computation when it is processing an event

We call any asynchronous code that has not finished running by the time the function terminates according to the termination condition *residual execution*. We define as residual execution the set *Pr* of promises in the post-state of the End rule (i.e., the promises available immediately after the application of the End rule). These represent asynchronous computation that has not been concluded by the time event processing has ended.

The following lemma shows that residual executions may occur in serverless function under the single execution model:

LEMMA 4.5 (RESIDUAL EXECUTIONS EXIST). The simple model of the current semantics admits function executions that result in termination with a non empty set of promises as residual execution

We call the phenomenon of asynchronous operation not executing *broken promises*. The following theorem shows that broken promises may occur in serverless functions running under the single execution model:

THEOREM 4.6 (BROKEN PROMISES). A promise p which is part of the residual execution of a function will never be resolved

4.1.1 The impacts of broken promises. The broken promises problem presents several challenges to developers writing serverless applications. The main problem with broken promises is *correctness*, or lack thereof. If some parts of the application that the developer expected to run do not run, the resulting program state is incorrect w.r.t the developer's expectation. However, the correctness problem caused by broken promises has several nuances that are important to observe. Broken promises present a significant challenge to developers for two main reasons: (i) their mere existence is a departure from the traditional semantics of program execution—this occurrence is unique to serverless platforms, and (ii) the behaviour of asynchronous tasks is timing dependent and prone to race conditions, which results in potentially inconsistent recurrence of the problem. We elaborate on broken promises and nondeterminism in section 4.2.1.

Unexpected semantics. Typically, language runtimes will wait for all asynchronous and parallel tasks to finish before terminating the process. Developers have an expectation that whatever code was started will run, barring any errors in the execution. A model in which in an error-free execution asynchronous tasks are stopped at some arbitrary point, and never complete their run is not natural to most developers. When developing serverless applications developers reason about and test serverless functions against the standard semantics.

*Limited portability of traditional applications.* In traditional applications based on the requestresponse model, i.e., applications running on a server where the server is constantly available, it is a common design pattern to send the response back to the user as soon as the response is available, and finish in the background the rest of the computation that was started by the request. The main reason for choosing this design pattern is optimizing for user-perceived latency-delay in sending a response to the user has impacts on the user experience.

This difference in programming models means that any attempt to port traditional applications to a serverless setting will need to take into account and mitigate the possibility of broken promises occurring in the execution. Mitigating broken promises in the current model will necessitate delaying the response to the user until all processing is done, which may result in significant impact on the user experience. Under these circumstances, we see the broken promises problem as a major hurdle holding back serverless application adoption.

## 4.2 Example run of the single-execution model

We demonstrate an execution of a request of the serverless function in the running example (§3.2).

Table 1. An execution of the serverless function in the running example under the single-execution model. The example run consists of an invocation of the serverless function with the input value 42. We omit from the execution intermediate promises created by the then calls. We denote the computed hash value of x by  $\mathcal{H}(x)$  and the stored value that the program reads from the database by  $\mathcal{S}$ .

#	loc	command	state	unresolved promises	comment
0	18	main(event)	val -> undefined hash -> undefined event -> {val: 42}		
1	19	val = event.val	val -> 42 hash -> undefined event -> {val: 42}		
2	110	hash = computeHash(val)	val -> 42 hash -> $\mathcal{H}(42)$ event -> {val: 42}		
3	l12	db.connect()		$\{p_{12} (db.connect)\}$	
4	l16	db.connect()		{ <i>p</i> <sub>12</sub> (db.connect), <i>p</i> <sub>16</sub> (db.connect)}	connection started
5	l16	db.connect()		$\{p_{12} (db.connect)\}$	connection established
6	l17	conn.read()		${p_{12} (db.connect), p_{17} (con.read)}$	read started
7	l17	conn.read()		${p_{12} (db.connect)}$	read finished
8	l18	() => ({stored, hash})		{ <i>p</i> <sub>12</sub> (db.connect)} <i>p</i> <sub>18</sub> (produce response)}	response started
9	l18	$(\{\mathcal{S}, \mathcal{H}(42)\})$		${p_{12} (db.connect)}$	response produced

Table 1 describes the execution of a serverless function call under the single-execution model. We denote the computed hash value of x by  $\mathcal{H}(x)$  and the stored value that the program reads from the database by S.

The input value for the invocation is 42. The run starts from the initial state of the function—the global variables val and hash, are initially undefined. The global variable val is updated in step #1, and the hash is computed in step #2.

In #3 the application starts a new asynchronous operation. The db.connect call starts a connection with the database service. The call returns a promise object that resolves to a connection object once the connection has been established. The connection object can then be used to perform database operations. The db.connect call sends a message to the database service, and awaits a reply. Since this call is asynchronous (i.e., non blocking), the mainline code of the function continues executing while the reply is pending. Once the reply arrives, the promise is resolved and the asynchronous code can continue executing.

However, as we will see next, this does not happen in the single-execution model.

When the mainline code reaches Line 16 in step #4, the application starts a second asynchronous operation. In step #4 a connection is started, and in #5 a connection is successfully created. Next, the read operation starts in step #6. In step #7 the read operation successfully returns. In steps #8-#9 the response value—the object ({stored, hash})—is evaluated to the value {S, H(42)}, where S is the value that returned from the read operation.

The value evaluated in step #9 is the value resolved by the promise that is returned from the function, and so this is the response sent back to the caller. Recall that this is also the termination condition of the function. The function is now considered done, and no further processing will occur.

At the moment the main function returns, the response from the database server has not yet arrived. As a consequence, any operation that were slated to occur once the database connection was established had not yet had a chance to run. Since the environment does not perform any further processing, this means that the con.write operation (l13) will never be performed.

*4.2.1* Broken promises and nondeterminism. Whenever parallel execution or asynchronous I/O are involved, there is a risk of race conditions making reasoning and debugging harder, and this case is no different. The race condition between the read and write operations may result in some cases where the write successfully concludes, and others where it does not.

We demonstrate an alternative execution of the same request as in table 1 in which the write is successful.

Table 2. An alternative execution of the running example on the input 42. This execution differs from the one in table 1 in the order in which the race condition is resolved. Here, the write terminates first, and only then does the read occur. Note that in this execution there is no residual execution, and hence no broken promises.

#	loc	command	state	unresolved promises	comment
	100	command	state	unresorveu promises	comment
0	18	main(event)			
			val -> undefined		
			hash -> undefined		
			event -> {val: 42}		
1	19	val = event.val			
			val -> 42		
			hash -> undefined		
			event -> {val: 42}		
2	l10	hash = computeHash(val)			
			val -> 42		
			hash -> $\mathcal{H}(42)$		
			event -> {val: 42}		

3	l12	db.connect()	$\{p_{12} (db.connect)\}$	connection started
4	l12	db.connect()		connection established
5	l13	conn.write({val, hash})	$\{p_{13} \text{ (conn.write)}\}$	write started
6	l13	conn.write( $\{42, H(42)\}$ )		write finished
7	l16	db.connect()	${p_{16} (db.connect)}$	connection started
8	l16	db.connect()		connection established
9	l17	conn.read()	${p_{17} (con.read)}$	read started
10	l17	conn.read()		read finished
11	l18	() => ({stored, hash})	$\{p_{18} \ (produce \ response)\}$	response started
12	l18	$(\{S, \mathcal{H}(42)\})$		response produced

In the execution described in table 2 the write operation starts and concludes (steps #3–#6) before the read operation starts. After the write finishes the read operation runs the same way as before (steps #7–#12). In this case, at the end of the execution there are no promises still unresolved, and so no residual execution remains. Consequently, there are no broken promises in this case.

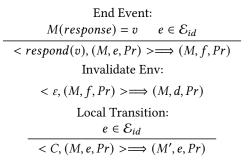
Race conditions can lead to different execution outcomes—some of the runs are correct and others are faulty—which makes them hard to diagnose and debug. The need to rely on external conditions (timing, network congestion, etc.) to reproduce the bugs makes the process of fixing the underlying problem much harder. Bugs resulting from broken promises in serverless applications suffer from the same complexity, and might in fact be harder to debug since serverless applications run in ephemeral cloud environments that are supported by few debugging tools.

## 4.3 Formal semantics of the function reuse model

In practice, serverless platforms do not create a new execution environment for every function invocation. Doing so would involve needless compute resources being expanded on repeatedly performing the same tasks (creating, starting, and destroying VMs and containers), and lead to unnecessarily increased latencies for function calls (known as the *cold-start problem* [Baldini et al. 2017]). Instead, platforms reuse execution environments across events, only disposing of them in order to reclaim resources, for example when the load decreases such that the total number of available execution environments can be reduced.

We now extend the formal semantics presented above to obtain the *function reuse model* of serverless function execution. In this model, execution environments are reused, and events can be started in an environment that previously processed another event. All runs admitted by the single execution model are also legal runs under the function reuse model. However, the function reuse model admits runs that are not possible under the single execution model.

$$\begin{aligned} \text{Start Event:} \\ < \textit{receive}(v), (M, f, Pr) > \implies (M[v/\textit{input}], \textit{newEid}(), Pr) \end{aligned}$$



Start Asynchronous Task:  $< startAsync(p), (M, E, Pr) > \implies (M, E, Pr \cup \{p\})$ 

End Asynchronous Task:  

$$p \in Pr$$
  
 $< resolve(p), (M, E, Pr) > \Longrightarrow (M, E, Pr \setminus \{p\})$ 

Fig. 5. Extending the small-step operational semantics to the function reuse model of serverless function execution. The End Event rule was modified from the one found in fig. 4 and an Invalidate Env rule was added.

In this section we describe the modification made to the formal semantics of the single execution model in order to produce the formal semantics of the function reuse model.

Figure 5 shows the modified semantics. The Start Event, Local Transition, Start Asynchronous Task, and End Asynchronous Task rules are carried over without modification from the semantics of the single execution model (Figure 4) The changes made include a modified End Event rule, and a new Invalidate Env rule.

The only change made to the End Event rule is that now instead of changing the event component of the state (E) to d, we change it to f. This allows future start events to occur in the same function.

The new Invalidate Env rule is an  $\varepsilon$ -transition (i.e., a nondeterministic step) that changes the state of the function from 'ready' (represented by *f*) to 'done'/'terminated' (represented by *d*).

The following lemma shows that under the function reuse model event processing cannot be considered isolated, as residual execution of a past event may impact a currently running execution:

LEMMA 4.7 (CROSS-EVENT INTERFERENCE). During the processing of event e, there might be some promise  $p' \in Pr$  which was started during the processing of a past event e'

#### 4.4 Example run of the function reuse model

We now demonstrate a run of the serverless function in the running example (§3.2) under the function reuse model.

Table 3 describes a run of the function on two consecutive events. The inputs for the first and second events are 42 and 112 respectively. Once the first event processing is done, the second

event begins immediately in the same function runtime as the first event. As a result, the state from the first execution, including values stored in global variables, and promises of unresolved asynchronous tasks, are carried over.

Table 3. An execution of the serverless function in the running example under the function-reuse model. The example run consists of two consecutive invocations of the serverless function with the input values 42 and 112. Note that the local state of the function, including pending asynchronous I/O, carries over from one execution to the next.

#	loc	command	state	unresolved promises	comment
0	18	main(event)	val -> undefined hash -> undefined event -> {val: 42}		
1	19	val = event.val	val -> 42 hash -> undefined event -> {val: 42}		
2	110	hash = computeHash(val)	val -> 42 hash -> $\mathcal{H}(42)$ event -> {val: 42}		
3	l12	db.connect()		${p_{12} (db.connect)}$	connection started
4	l16	db.connect()		{ <i>p</i> <sub>12</sub> (db.connect), <i>p</i> <sub>16</sub> (db.connect)}	connection started
5	l16	db.connect()		$\{p_{12} (db.connect)\}$	connection established
6	l17	conn.read()		$\{p_{12} (db.connect), p_{17} (con.read)\}$	read started
7	l17	conn.read()		$\{p_{12} (db.connect)\}$	read finished
8	l18	() => ({stored, hash})		{p <sub>12</sub> (db.connect), p <sub>18</sub> (produce response)}	response started
9	l18	$(\{\mathcal{S}, \mathcal{H}(42)\})$		$\{p_{12} (db.connect)\}$	response produced
10	18	main(event)	val -> 42 hash -> $\mathcal{H}(42)$ event -> {val: 112}	{ <b>p</b> <sub>12</sub> (db.connect)}	promise <i>p</i> <sub>12</sub> carried over from previous run
11	19	val = event.val	val -> 112 hash -> $\mathcal{H}(42)$ event -> {val: 112}	$\{p_{12} (db.connect)\}$	
12	l12	db.connect()			connection established
13	l13	conn.write(112, $\mathcal{H}(42)$ )		${p_{13} \text{ (con.write)}}$	write started

14	l13	conn.write()			write finished
15	110	hash = computeHash(val)	val -> 112 hash -> $\mathcal{H}(112)$ event -> {val: 112}		
16	l12	db.connect()		$\{p_{12} (db.connect)\}$	connection started
17	l16	db.connect()		{ <i>p</i> <sub>12</sub> (db.connect), <i>p</i> <sub>16</sub> (db.connect)}	connection started
18	l16	db.connect()		$\{p_{12} (db.connect)\}$	connection established
19	l17	conn.read()		$\{p_{12} (db.connect), p_{17} (con.read)\}$	read started
20	l17	conn.read()		$\{p_{12} (db.connect)\}$	read finished
21	l18	() => ({stored, hash})		$\{p_{12} (db.connect), p_{18} (produce response)\}$	response started
22	l18	$(\{S, H(112)\})$		$\{p_{12} (db.connect)\}$	response produced

The first event execution, steps #0-#9 are the same as in single-execution model (Table 1). In step #10 the second event processing starts, with the input 112. Since the execution environment is reused the global state at the start of the second invocation is the same as it was when the first one ended. The values stored in the global variables are the ones that were written in the first invocation, and the asynchronous I/O operations that started in the first invocation and had not finished are still not resolved.

In step #11 the global variable val is updated to hold the value 112.

In this example we consider a run in which after the variable val is updated, the connection request carried over from the first invocation successfully resolves and the rest of the promise chain is processed. Once the connection is established, the promise is resolved (step #12).

Before starting the database write operation, the execution evaluates the object that needs to be stored (Line 13). The stored value consists of the input, stored in the val global variable, and the hash value, stored in the hash global variable. In step #13, the value stored in the global variable value is the up-to-date value 112, but the value stored in the global variable hash is  $\mathcal{H}(42)$ , a stale value carried over from the first invocation. In steps #13–#14 the execution writes the object {112,  $\mathcal{H}(42)$ } to the database. The value stored in the database is now incorrect.

The rest of the example execution, namely steps #15–#22, are similar to the single-execution model (Table 1).

This example shows three problems that occur in the function reuse model. (i) There is residual execution at the end of the second run; if a third run does not start, this will result in a broken promise. (ii) During the second function execution, we saw processing of code that started in the first execution, namely steps #12–#14; violating isolation. (iii) The data written to the database was inconsistent, partly reading stale data, and partly reading updated data, violating correctness.

### 4.5 Additional considerations

*Timeout-sensitive APIs.* Since serverless platform do not perform processing when idle, the execution environment is stopped once the function terminates. Any residual execution will only run when the next event arrives and the execution environment is allowed to run again. This creates periods of time in which, to external observers, the process appears to be dead.

Consider for example the db.connect operation in the example. This call starts a connection with the database service. In order to establish a connection, the process and the database communicate via some protocol. However, if in the middle of this communication the process stops responding to messages from the server, after a certain period of time the server might conclude that the process it is communicating with is no longer available, and terminate the protocol without establishing a connection.

Once the process resumes execution, the asynchronous task will result in an error.

Other multi-threading models. In this work we use the terminology of promises and asynchronous operations, out of convenience and for clarity of presentation. The same model and the same rules apply to regular multi-threading, with the Start Asynchronous Task and End Asynchronous Task rules representing the creation and elimination of a program thread.

*Security considerations.* Finally, while it is outside of the scope of this work, it is worth noting that when residual execution is carried over across invocation, this may pose privacy and security problems. For example, if the hash value computed in the code in fig. 1 depends on secret information, then the residual execution of the previous event might leak that information by writing it to the database with the wrong access permissions, allowing the originator of a request to access private data they should not be able to view.

Indeed, works focusing on information security in serverless applications ([Alpernas et al. 2018]) restrict function reuse to ensure that no state or residual execution are carried over across function invocations.

## 5 THE CORRECT SEMANTICS OF SERVERLESS FUNCTION TERMINATION

In this section, we present two approaches to addressing the problems presented in section 4. The first approach (§5.1) does not require changes to serverless platforms, but instead changes the correctness requirements imposed on applications. However, this approach adds to the response latency of serverless applications and thus reduces their utility. We address this in our second approach (§5.2), which requires changing the serverless platform—to introduce a new mechanism that applications use to signal that event processing is complete—and applications, but addresses the problem without adding to response latency.

#### 5.1 Approach 1: Waiting for all promises to resolve

The problems presented in section 4 are caused by the existence of residual execution once the serverless function terminates. This residual execution may end up a broken promise, or may interfere with future executions of the serverless function, depending on things such as the load on the serverless system.

A straightforward approach to ensuring that no residual execution exists once the serverless function terminates is requiring that termination steps may only occur when no unresolved promises exist. Figure 6 describes the modification made to the formal semantics of the function reuse model in order to guarantee freedom from residual execution.

End Event:  

$$M(response) = v \quad e \in \mathcal{E}_{id}$$
  
 $< respond(v), (M, e, \emptyset) > \Longrightarrow (M, f, \emptyset)$ 

Fig. 6. Modified formal semantics for serverless function executions that only terminate once all asynchronous operations have been resolved.

The only change made to the semantics in fig. 6 is to the End Event rule. In the modified semantics, the premise of the End Event rule requires that the set of unresolved promises Pr be empty. This guarantees that termination only occurs once all promises have been resolved.

In the case of the example in fig. 1, this means that termination will now always wait for the entire promise chain of the write operation (lines 12 to 14) before terminating the function. For example, the run described in table 1 is not legal under these semantics, while the run described in table 2 is still legal.

Under this solution, sending a response to the caller will always depend on the resolution of all asynchronous operations started during the execution. However, in many cases the choice to perform some operation in the background and not wait for the operation to finish before sending a response is *intentional*. When working in an interactive application, the response latency has significant impact on user experience [Arapakis et al. 2014; Attig et al. 2017; Tolia et al. 2006], and sending the response back to the user as soon as possible has a high priority. For that reason, developers often choose to perform parts of the computation (including bookkeeping and other operation not directly related to the response data) after the response has been sent, so as to not delay the response more than is strictly necessary.

In the example in fig. 1, the developer intentionally choses to write the value and hash to the database (lines 12 to 13) without waiting for the operation to resolve before sending the response back to the user (line 18).

### 5.2 Approach 2: Separating response from termination

The approach described in the previous subsection adds to the serverless application's response latency. Here we describe an alternate approach that avoids this additional latency by decoupling response events and termination events. Response events send a message back to the originator of the event, while termination events signal that processing is complete.

The addition of an explicit termination action requires a change in semantics but also a change in syntax. We add a new kind of command to the program, end() and require that developers explicitly use the new command to denote function termination.

Figure 7 describes our proposal for a small-step operational semantics of the full model of serverless function execution. This semantics modifies the End Event rule, and adds a new Respond rule.

The changed End Event rule now requires that the set of promises pr be empty when ending the function run. Additionally, the End Event no longer sends a response to the requestor.

The new Respond event sends a message with the value v to the originator of the event.

The following theorems prove that the proposed semantics fix the broken promises and interference problems:

THEOREM 5.1 (NO BROKEN PROMISES). Every promise started during the execution of a serverless function is either guaranteed to be resolved, or the function will not end

$$\begin{aligned} \text{Start Event:} \\ < \textit{receive}(v), (M, f, \emptyset) > \implies (M[v/\textit{input}], \textit{newEid}(), \emptyset) \end{aligned}$$

Respond:	
M(response) = v	$e \in \mathcal{E}_{id}$
< respond(v), (M, e, Pr)	$> \Longrightarrow (M, e, Pr)$

End Event:  

$$e \in \mathcal{E}_{id}$$
  
 $\langle end(), (M, e, \emptyset) \rangle \Longrightarrow (M, f, \emptyset)$ 

Invalidate Env:

 $< \varepsilon, (M, f, Pr) > \Longrightarrow (M, d, Pr)$ 

Local Transition:  $e \in \mathcal{E}_{id}$  $\langle C, (M, e, Pr) \rangle \Longrightarrow (M', e, Pr)$ 

Start Asynchronous Task:  $< startAsync(p), (M, E, Pr) > \implies (M, E, Pr \cup \{p\})$ 

End Asynchronous Task:  $p \in Pr$  $< resolve(p), (M, E, Pr) > \implies (M, E, Pr \setminus \{p\})$ 

Fig. 7. The proposed semantics for correct serverless function execution.

THEOREM 5.2 (NO CROSS-EVENT INTERFERENCE). Every promise  $p \in Pr$  running during the processing of some event e was also created during the processing of event e

#### 5.3 Modified program

Figure 8 shows a variant of the example in fig. 1, modified to run under the semantics defined in fig. 7.

The modified program now stores the promises created by the write and read asynchronous operations in local variables (lines 12 and 16). The program then combines these two promises using a Promise.allSettled() combinator (line 20). The Promise.allSettled() combinator returns a promise that resolves when all the constituent promises resolve (either fulfilled or rejected). In line 21 a .finally() call ensures that after the combined promise resolves, regardless of whether there is an exception or it resolves correctly with a value, the end() call is made, representing the end of all asynchronous operations started by this function execution. The call to end() represents the termination of the program. While the asynchronous operations are executing, the function

```
const cloudProvider = require('...')
 1
 2
   const db = cloudProvider.DB()
3
4
   let val, hash
 5
6
    function computeHash(val) {...}
 7
   function main (event) => {
8
 9
      val = event.val
10
      hash = computeHash(val)
11
      pr_write = db.connect(...) // returns a promise
12
        .then((con) => con.write({val, hash})
13
14
        .catch((err) => ...)
15
      pr_read = db.connect(...)
16
        .then((con) => con.read(...))
17
        .then((stored) => ({stored, hash}))
18
19
20
      Promise.allSettled([pr_write, pr_read])
        .finally(() => end())
21
22
23
      return pr_read
24
   }
```

Fig. 8. A variant of the serverless function from the example in fig. 1 modified to work under the correct semantics. In this variant, the response, sent to the user via the return statement, is kept the same as in the original. However, the two promise chains created by the execution are combined (line 20), and after they are resolved the end() command is called (line 21).

responds to the caller with the correct value—the resolution of the read asynchronous operation—via the returned value of the program (line 23).

Figure 9 shows the promise graph of the modified serverless function from fig. 8. Whereas previously we had a single node representing both response and termination ( $p_{18}$ ), in this promise graph, we now have two separate nodes for response and for termination,  $p_{18}$  and  $p_{21}$  respectively.

We can see that in the current promise graph both chains of asynchronous operations lead, via the Promise.allSettled() combinator (node  $p_{20}$ ) to termination node  $p_{21}$ , guaranteeing that all asynchronous operations are resolved before the function terminates. There is still a race condition between the database write operation ( $p_{13}$ ) and the production of the response sent to the caller ( $p_{18}$ ). However, since the response to the user is no longer the marker for termination, this race condition is no longer a problem, indeed it is the intended program behaviour.

#### **6** IMPLEMENTATION

We have implemented our proposed semantics in a modified version of the OpenWhisk([The Apache Software Foundation 2021]) serverless platform for serverless functions running on the Node.js runtime.

In OpenWhisk, function runtimes are implemented in docker containers, and are orchestrated and managed by a component called OpenWhisk Invoker. The Invoker manages the lifecycle of the

#### Kalev Alpernas, Aurojit Panda, and Mooly Sagiv

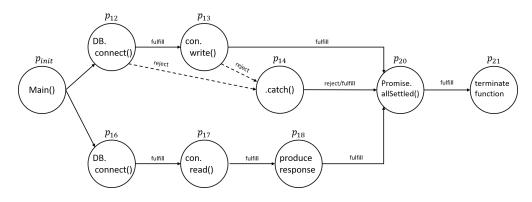


Fig. 9. The promise graph of the main function variant described in fig. 8. Note that  $p_{18}$  now only produces the response, and  $p_{21}$  is now the explicit end call.

container instances, creating and destroying containers as necessary; it communicates with the instances via an http API. The http API consists of two messages—init and run.

Modifications to the OpenWhisk Invoker. Upon the arrival of an event, the Invoker makes an init call to one of the available container instances (it creates a new one if none is available). The init call is *blocking*, and the Invoker waits for a response from the container to notify it that whatever initialization code needs to run has finished running. The init call is made regardless of whether the container image is new (cold-start) or existing (warm-start).

Once the init call is done, the Invoker makes a run call, passing the event as a parameter of the call. The run call is also a *blocking* call. The run call starts the function execution in the container, and once a response is produced (i.e., the serverless function returns a value) the response is sent as a response to the run call and is received by the Invoker.

We implemented our proposed semantics by adding an additional, third, http API—await. The await call is also a *blocking* call. Once a response returns from the run call, that response is forwarded back to the caller of the serverless function. After the response is sent back, we make an await call. The await call returns once an end statement was processed in the function run, marking the end of all asynchronous processing started by the function.

After the await call ends the Invoker proceeds to perform the regular bookkeeping performed by OpenWhisk (e.g., collecting logs), and either stop the container image, or process the next event if one is available.

*Modifications to the function runtime.* In order to support the additional http API, the language runtime needs to implement an await http endpoint. We have modified the container images of the Node.js runtimes currently supported by OpenWhisk–Node.js versions 10, 12, and 14.

We added an end() function to the JavaScript global object. Calling the end() function resolves a promise object that is unique to the current execution of the function. The await http call waits for the promise object to resolve before sending a response back to the Invoker. If the promise object is resolved before the await call is made, for example in case the end() function is called during the function execution when all asynchronous operation end, then the wait for the promise to resolve is instantaneous, and the http call returns immediately. This mechanism takes advantage of the fact that a promise is resolved once, and any future accesses to the resolved data occur immediately.

*Evaluation.* We have measured the runtime overhead of running the modified semantics on functions that did not have residual execution in the original semantics. We measured the time between the await http call start and the time a response was received by the OpenWhisk invoker. The average time of the await http call in cold-start function executions was 25ms, and the average time in warm-start function executions was 8ms.

We do not measure overheads for cases where there was residual execution in the original semantics, since in these cases the execution itself changes rendering the comparison moot.

All measurements were performed on a Lenovo X1-Carbon (6th Generation) machine, with an Intel® Core<sup>™</sup> i7-8550U CPU, 16GB of RAM and an NVMe SSD, running Ubuntu 20.04.2 LTS.

### 6.1 Design considerations

We now discuss several design consideration that needed to be addressed during the implementation of the proposed semantics.

*Timeouts and billing.* Serverless platform bill for processing time only, taking care not to bill for idle time between events. Additionally, every function execution has a mandatory time limit for processing, after which it is terminated. Since the asynchronous processing performed by a function execution is essentially part of the execution, the time after the run call ends and until the await call ends, essentially the residual execution of the function, needs to count both towards billing and towards the function timeout.

*Error handling.* In the current semantics, because the response to the user marks the end of the function execution, there is a guarantee that if any errors occur during the execution, they occur before the function termination. As a result, if an error occurs during the execution, it can be sent back to the caller, and the caller can implement error handling. However, this also poses problems as in some cases the error sent back to the caller may be caused by asynchronous execution started by another caller in another event (this may also pose a security risk).

In the proposed semantics, we may have cases where a response was sent to the caller, indicating a seemingly successful execution, only to be followed by an error occurring during the await phase of the function execution. These errors are not reported back to the caller. Instead, it becomes critical that developers implement error handling mechanisms at the serverless function level.

JavaScript vs. other language runtimes. In our implementation we chose to focus on JavaScript runtimes. Asynchronous execution is the main tool in JavaScript for performing any kind of I/O, and the asynchronous model and promises in general pose a challenges to novice and experienced developers alike. In conjunction with the popularity of Node.js as a serverless function runtime, we expect the problems presented in this paper to be most prevalent in serverless function written in JavaScript.

However, the problems presented here are by no means unique to JavaScript. Most popular runtimes have asynchronous I/O facilities, and support for promises or promise-like mechanisms (e.g., futures). Furthermore, the problems presented here are not limited to asynchronous I/O, and can occur even when working with 'vanilla' threads.

Adding support for other language runtimes will require implementing the await http API in the relevant container image. This will typically require adding a way to make a global function call from the executing code, and a marking mechanism for setting the processing status of the function to finished. The details will depend on the specifics of the language runtime.

*Other serverless platforms.* Since all other major serverless platform, apart from OpenWhisk, are proprietary, it is impossible for us to determine the exact mechanism by which function executions are managed. Of course, making any changes to the platforms is also outside the scope

of our reach. However, based on the observed behaviour of these platforms, as well as published documentation, for example AWS instructions for defining custom language runtimes [AWS 2020], we strongly suspect that they employ similar mechanisms to the ones in OpenWhisk, and that similar modifications can be made to other platforms to support our proposed semantics.

Unfortunately, due to the inherent coupling of response and termination in the existing semantics of serverless platforms, it is impossible to design a language- or library-based implementation for the semantics proposed in Approach 2 (section 5.2). However, the semantics proposed in Approach 1 (section 5.1) can be implemented using a strictly language based approach, without requiring modifications to the serverless platform, making them applicable for deployment in proprietary serverless platforms.

## 7 RELATED WORK

Serverless semantics. Several formal models have been proposed for describing serverless computing [Gabbrielli et al. 2019; Jangda et al. 2019; Obetz et al. 2020], addressing the communication mechanisms, load balancing, cold- and warm-starts of serverless functions, error handling, function composition, direct function invocation, and other aspects of serverless computing platforms. However, none of these works explicitly address the termination condition of function and the local state of function execution. Indeed, the properties described in our works are not expressible in the semantics presented in previous work. In this work we explicitly focus on the local state and termination conditions of serverless functions. Our model abstracts away many of the details present in previous work, such as load-balancing and handling of function execution errors.

Analysis of serverless functions. Past work on analysis of serverless functions identified multiple potential correctness and security problems presented by serverless platforms. [Winzinger and Wirtz 2019] propose a model based approach to analyzing behaviour of concurrent serverless function execution. [Obetz et al. 2019] construct call graphs to reason about serverless applications. [Alpernas et al. 2018] and [Datta et al. 2020] propose a language-based and serverless platform-based runtime system for enforcing information flow control in serverless applications. To the best of our knowledge, ours is the first work to detect and provide a solution for the termination problem in serverless applications.

Analysis of asynchronous executions. Both static and dynamic analysis tools have been proposed for reasoning about and detecting problems with asynchronous executions in JavaScript programs. [Madsen et al. 2017] proposes a formalism for describing the causal relations of promises in JavaScript programs and describes several classes of correctness violations that can be detected by analyzing the promise graph of a program. [Alimadadi et al. 2018] extends this work with an runtime analysis tool that produces promise graphs for programs. We see these works as complementary to this work, as similar approaches can be used to automate the placement of the end calls in serverless functions.

## 8 CONCLUSION

The way serverless platforms determine when a function terminates has deep impacts on application execution. When functions perform asynchronous I/O, as is almost always the case in JavaScript functions, the existing semantics that tie termination to function response lead to inconsistent runs, developer confusion, and corrupted data. The naïve approach to fixing these problems involves delaying the response until after all asynchronous operations are done, and leads to significantly increased function latency.

In this work we showed a new approach to function termination, that fixes the issues caused by the existing way platforms decide on termination, without impacting function latency. Our

proposal separates function response from function termination, allowing functions to continue execution after sending a response, and terminate the execution explicitly when all asynchronous processing is finished. In addition to fixing existing problems, our model gives developers the ability to intentionally and correctly perform processing 'in the background' allowing for application with improved perceived latency and usability in interactive applications.

Finally, we showed an implementation of our proposed semantics in a modified version of the OpenWhisk serverless platform and Node.js v10,v12, and v14 runtimes. Our implementation adds an overhead of just 8ms to serverless function runs that do not have residual execution (25ms for cold-start executions).

#### REFERENCES

- Saba Alimadadi, Di Zhong, Magnus Madsen, and Frank Tip. 2018. Finding broken promises in asynchronous JavaScript programs. *Proceedings of the ACM on Programming Languages* 2, OOPSLA (2018), 1–26.
- Kalev Alpernas, Cormac Flanagan, Sadjad Fouladi, Leonid Ryzhyk, Mooly Sagiv, Thomas Schmitz, and Keith Winstein. 2018. Secure serverless computing using dynamic information flow control. *Proceedings of the ACM on Programming Languages* 2, OOPSLA (2018), 1–26.
- Ioannis Arapakis, Xiao Bai, and B Barla Cambazoglu. 2014. Impact of response latency on user behavior in web search. In Proceedings of the 37th international ACM SIGIR conference on Research & development in information retrieval. 103–112.
- Christiane Attig, Nadine Rauh, Thomas Franke, and Josef F Krems. 2017. System latency guidelines then and now-is zero latency really considered necessary?. In *International Conference on Engineering Psychology and Cognitive Ergonomics*. Springer, 3–14.
- AWS 2020. AWS Lambda now supports custom runtimes on Amazon Linux 2. Retrieved 2021-04-16 from https://aws.amazon. com/about-aws/whats-new/2020/08/aws-lambda-supports-custom-runtimes-amazon-linux-2/
- AWS 2021a. AWS Lambda. Retrieved 2021-04-16 from https://aws.amazon.com/lambda/
- AWS 2021b. AWS SDK for JavaScript. Retrieved 2021-04-16 from https://aws.amazon.com/sdk-for-javascript/
- Ioana Baldini, Paul Castro, Kerry Chang, Perry Cheng, Stephen Fink, Vatche Ishakian, Nick Mitchell, Vinod Muthusamy, Rodric Rabbah, Aleksander Slominski, et al. 2017. Serverless computing: Current trends and open problems. In *Research Advances in Cloud Computing*. Springer, 1–20.
- Ryan Dahl. 2009. Node. js: evented I/O for v8 javascript. Retrieved 2021-04-16 from https://www.nodejs.org
- Jeremy Daly. 2020. Serverless Community Survey 2020. Retrieved 2021-04-16 from https://github.com/jeremydaly/serverlesscommunity-survey-2020
- Pubali Datta, Prabuddha Kumar, Tristan Morris, Michael Grace, Amir Rahmati, and Adam Bates. 2020. Valve: Securing Function Workflows on Serverless Computing Platforms. In *Proceedings of The Web Conference 2020*. 939–950.
- Maurizio Gabbrielli, Saverio Giallorenzo, Ivan Lanese, Fabrizio Montesi, Marco Peressotti, and Stefano Pio Zingaro. 2019. No more, no less. In *International Conference on Coordination Languages and Models*. Springer, 148–157.
- Keheliya Gallaba, Ali Mesbah, and Ivan Beschastnikh. 2015. Don't call us, we'll call you: Characterizing callbacks in JavaScript. In 2015 ACM/IEEE International Symposium on Empirical Software Engineering and Measurement (ESEM). IEEE, 1–10.
- Abhinav Jangda, Donald Pinckney, Yuriy Brun, and Arjun Guha. 2019. Formal foundations of serverless computing. *Proceedings of the ACM on Programming Languages* 3, OOPSLA (2019), 1–26.
- B Liskov and L Shrira. 1988. Promises: linguistic support for efficient asynchronous procedure calls in distributed systems. In Proceedings of the ACM SIGPLAN 1988 conference on Programming language design and implementation. 260–267.
- Matthew C Loring, Mark Marron, and Daan Leijen. 2017. Semantics of asynchronous JavaScript. In Proceedings of the 13th ACM SIGPLAN International Symposium on on Dynamic Languages. 51–62.
- Magnus Madsen, Ondřej Lhoták, and Frank Tip. 2017. A model for reasoning about JavaScript promises. Proceedings of the ACM on Programming Languages 1, OOPSLA (2017), 1–24.
- Matthew Obetz, Anirban Das, Timothy Castiglia, Stacy Patterson, and Ana Milanova. 2020. Formalizing event-driven behavior of serverless applications. In *European Conference on Service-Oriented and Cloud Computing*. Springer, 19–29.
- Matthew Obetz, Stacy Patterson, and Ana Milanova. 2019. Static Call Graph Construction in {AWS} Lambda Serverless Applications. In 11th {USENIX} Workshop on Hot Topics in Cloud Computing (HotCloud 19).
- Stack Overflow 2020a. AWS Lambda Unable to perform an action if object exists in S3. Retrieved 2021-04-16 from https://stackoverflow.com/questions/62503067/aws-lambda-unable-to-perform-an-action-if-object-exists-in-s3
- Stack Overflow 2020b. AWS s3.getObject.createReadStream not throwing any events. Retrieved 2021-04-16 from https: //stackoverflow.com/questions/63160054/aws-s3-getobject-createreadstream-not-throwing-any-events

- Stack Overflow 2020c. Create IoT Policy with AWS Lambda. Retrieved 2021-04-16 from https://stackoverflow.com/questions/ 62101866/create-iot-policy-with-aws-lambda
- Stack Overflow 2020d. *How to make this nodejs lambda wait until the job is done?* Retrieved 2021-04-16 from https: //stackoverflow.com/questions/62437858/how-to-make-this-nodejs-lambda-wait-until-the-job-is-done
- Stack Overflow 2020e. JavaScript function do get executed properly within a forEach loop. Retrieved 2021-04-16 from https://stackoverflow.com/questions/63129726/javascript-function-do-get-executed-properly-within-a-foreach-loop
- Stack Overflow 2020f. Lambda Function using Node.Js. Retrieved 2021-04-16 from https://stackoverflow.com/questions/ 62550731/lambda-function-using-node-js
- Stack Overflow 2020g. NodeMailer inside of Axios request on a AWS Lambda function. Retrieved 2021-04-16 from https: //stackoverflow.com/questions/62051103/nodemailer-inside-of-axios-request-on-a-aws-lambda-function

Guy L Steele Jr. 1975. Multiprocessing compactifying garbage collection. Commun. ACM 18, 9 (1975), 495-508.

The Apache Software Foundation 2021. OpenWhisk. Retrieved 2021-03-21 from https://github.com/apache/openwhisk

- Stefan Tilkov and Steve Vinoski. 2010. Node. js: Using JavaScript to build high-performance network programs. IEEE Internet Computing 14, 6 (2010), 80–83.
- Niraj Tolia, David G Andersen, and Mahadev Satyanarayanan. 2006. Quantifying interactive user experience on thin clients. *Computer* 39, 3 (2006), 46–52.
- Stefan Winzinger and Guido Wirtz. 2019. Model-based analysis of serverless applications. In 2019 IEEE/ACM 11th International Workshop on Modelling in Software Engineering (MiSE). IEEE, 82–88.