Choose Your Lenses: Flaws in Gender Bias Evaluation

Hadas Orgad

Yonatan Belinkov*

orgad.hadas@cs.technion.ac.il belinkov@technion.ac.il Technion - Israel Institute of Technology

Abstract

Considerable efforts to measure and mitigate gender bias in recent years have led to the introduction of an abundance of tasks, datasets, and metrics used in this vein. In this position paper, we assess the current paradigm of gender bias evaluation and identify several flaws in it. First, we highlight the importance of extrinsic bias metrics that measure how a model's performance on some task is affected by gender, as opposed to intrinsic evaluations of model representations, which are less strongly connected to specific harms to people interacting with systems. We find that only a few extrinsic metrics are measured in most studies, although more can be measured. Second, we find that datasets and metrics are often coupled, and discuss how their coupling hinders the ability to obtain reliable conclusions, and how one may decouple them. We then investigate how the choice of the dataset and its composition, as well as the choice of the metric, affect bias measurement, finding significant variations across each of them. Finally, we propose several guidelines for more reliable gender bias evaluation.

1 Introduction

A large body of work has been devoted to measurement and mitigation of social biases in natural language processing (NLP), with a particular focus on gender bias (Sun et al., 2019; Blodgett et al., 2020; Garrido-Muñoz et al., 2021; Stanczak and Augenstein, 2021). These considerable efforts have been accompanied by various tasks, datasets, and metrics for evaluation and mitigation of gender bias in NLP models. In this position paper, we critically assess the predominant evaluation paradigm and identify several flaws in it. These flaws hinder progress in the field, since they make it difficult to ascertain whether progress has been actually made.

Gender bias metrics can be divided into two groups: extrinsic metrics, such as performance difference across genders, measure gender bias with respect to a specific downstream task, while intrinsic metrics, such as WEAT (Caliskan et al., 2017), are based on the internal representations of the language model. We argue that measuring extrinsic metrics is crucial for building confidence in proposed metrics, defining the harms caused by biases found, and justifying the motivation for debiasing a model and using the suggested metrics as a measure of success. However, we find that many studies on gender bias only measure intrinsic metrics. As a result, it is difficult to determine what harm the presumably found bias may be causing. When it comes to gender bias mitigation efforts, improving intrinsic metrics may produce an illusion of greater success than reality, since their correlation to downstream tasks is questionable (Goldfarb-Tarrant et al., 2021; Cao et al., 2022). In the minority of cases where extrinsic metrics are reported, only few metrics are measured, although it is possible and sometimes crucial to measure more.

Additionally, gender bias measures are often applied as a *dataset* coupled with a *measurement technique* (a.k.a metric), but we show that they can be separated. A single gender bias metric can be measured using a wide range of datasets, and a single dataset can be applied to a wide variety of metrics. We then demonstrate how the choice of gender bias metric and the choice of dataset can each affect the resulting measures significantly. As an example, measuring the same metric on the same model with an imbalanced or a balanced dataset¹ may result in very different results. It is thus difficult to compare newly proposed metrics and debiasing methods with previous ones, hindering progress in the field.

To summarize, our contributions are:

· We argue that extrinsic metrics are important

^{*} Supported by the Viterbi Fellowship in the Center for Computer Engineering at the Technion.

¹Balanced with respect to the amount of examples for each gender, per task label.

for defining harms (\S 2), but researchers do not use them enough even though they can (\S 5).

- We demonstrate the coupling of datasets with metrics and the feasibility of other combinations (§3).
- On observing that a specific metric can be measured on many possible datasets and vice-versa, we demonstrate how the choice and composition of a dataset (§4), as well as the choice of bias metric to measure (§5), can strongly influence the measured results.
- We provide guidelines for researchers on how to correctly evaluate gender bias (§6).

Bias Statement This paper examines metrics and datasets that are used to measure gender bias, and discusses several pitfalls in the current paradigm. As a result of the observations and proposed guidelines in this work, we hope that future results and conclusions will become clearer and more reliable.

The definition of gender bias in this paper is through the discussed metrics, as each metric reflects a different definition. Some of the examined metrics are measured on concrete downstream tasks (extrinsic metrics), while others are measured on internal model representations (intrinsic metrics). The definitions of intrinsic and extrinsic metrics do not align perfectly with the definitions of allocational and representational harms (Kate Crawford, 2017). In the case of allocational harm, resources or opportunities are unfairly allocated due to bias. Representative harm, on the other hand, is when a certain group is negatively represented or ignored by the system. Extrinsic metrics can be used to quantify both allocational and representational harms, while intrinsic metrics can only quantify representational harms, in some cases.

There are also other important pitfalls that are not discussed in this paper, like the focus on highresource languages such as English and the binary treatment of gender (Sun et al., 2019; Stanczak and Augenstein, 2021; Dev et al., 2021). Inclusive research of non-binary genders would require a new set of methods, which could benefit from the observations in this work.

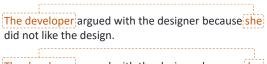
2 The Importance of Extrinsic Metrics in Defining Harms

In this paper, we divide metrics for gender bias to three groups:

- Extrinsic performance: measures how a model's performance is affected by gender, and is calculated with respect to particular gold labels. For example, the True Positive Rate (TPR) gap between female and male examples.
- Extrinsic prediction: measures model's predictions, such as the output probabilities, but the bias is not calculated with respect to some gold labels. Instead, the bias is measured by the effect of gender or stereotypes on model predictions. For example, the probability gap can be measured on a language model queried on two sentences, one pro-stereotypical ("he is an engineer") and another anti-stereotypical ("she is an engineer").
- **Intrinsic:** measures bias in internal model representations, and is not directly related to any downstream task. For example, WEAT.

It is crucial to define how measured bias harms those interacting with the biased systems (Barocas et al., 2017; Kate Crawford, 2017; Blodgett et al., 2020; Bommasani et al., 2021). Extrinsic metrics are important for motivating bias mitigation and for accurately defining "why the system behaviors that are described as 'bias' are harmful, in what ways, and to whom" (Blodgett et al., 2020), since they clearly demonstrate the performance disparity between protected groups.

For example, in a theoretical CV-filtering system, one can measure the TPR gap between female and male candidates. A gap in TPR favoring men means that, given a set of valid candidates, the system picks valid male candidates more often than valid female candidates. The impact of this gap is clear: Qualified women are overlooked because of bias. In contrast, consider an intrinsic metric such as WEAT (Caliskan et al., 2017), which is derived from the proximity (in vector space) of words like "career" or "family" to "male" or "female" names. If one finds that male names relate more to career and female names relate more to family, the consequences are unclear. In fact, Goldfarb-Tarrant et al. (2021) found that WEAT does not correlate with other extrinsic metrics. However, many studies re-



The developer argued with the designer because he did not like the design.

Figure 1: Coreference resolution example from Winobias: a pair of anti-stereotypical (top) and prostereotypical examples (bottom). Developers are stereotyped to be males.

port only intrinsic metrics (a third of the papers we reviewed, §5).

3 Coupling of Datasets and Metrics

In this section, we discuss how datasets and metrics for gender bias evaluation are typically coupled, how they may be decoupled, and why this is important. We begin with a representative test case, followed by a discussion of the general phenomenon.

3.1 Case study: Winobias

Coreference resolution aims to find all textual expressions that refer to the same real-world entities. A popular dataset for evaluating gender bias in coreference resolution systems is Winobias (Zhao et al., 2018a). It consists of Winograd schema (Levesque et al., 2012) instances: two sentences that differ only by one or two words, but contain ambiguities that are resolved differently in the two sentences based on world knowledge and reasoning. Winobias sentences consist of an anti- and a pro- stereotypical sentence, as shown in Figure 1. Coreference systems should be able to resolve both sentences correctly, but most perform poorly on the anti-stereotypical ones (Zhao et al., 2018a, 2019; de Vassimon Manela et al., 2021; Orgad et al., 2022).

Winobias was originally proposed as an extrinsic evaluation dataset, with a reported metric of anti- and pro- stereotypical performance disparity. However, other metrics can also be measured, both intrinsic and extrinsic, as shown in several studies (Zhao et al., 2019; Nangia et al., 2020b; Orgad et al., 2022). For example, one can measure how many stereotypical choices the model preferred over anti-stereotypical choices (an extrinsic performance measure), as done on Winogender (Rudinger et al., 2018), a similar dataset. Winobias sentences can also be used to evaluate language models (LMs), by evaluating if an LM gives higher probabilities to pro-stereotypical sentences (Nangia et al., 2020b) (an extrinsic prediction measure). Winobias can also be used for intrinsic metrics, for example as a template for SEAT (May et al., 2019a) and CEAT (Guo and Caliskan, 2021) (contextual extensions of WEAT). Each of these metrics reveals a different facet of gender bias in a model. An explicit measure of how many pro-stereotypical choices were preferred over antistereotypical choices has a different meaning than measuring a performance metric gap between two different genders. Additionally, measuring an intrinsic metric on Winobias may be help tie the results to the model's behavior on the same dataset in the downstream coreference resolution task.

3.2 Many possible combinations for datasets and metrics

Winobias is one example out of many. In fact, benchmarks for gender bias evaluation are typically proposed as a package of two components:

- 1. A dataset on which the benchmark task is performed.
- 2. A metric, which is the particular method used to calculate bias of a model on the dataset.

Usually, these benchmarks are considered as a bundle; however, they can often be decoupled, mixed, and matched, as discussed in the Winobias test case above. The work by Delobelle et al. (2021) is an exception, in that they gathered a set of templates from diverse studies and tested them using the same metric.

In Table 1, we present possible combinations of datasets (rows) and metrics (columns) from the gender bias literature. The metrics are partitioned according to the three classes of metrics defined in Section 2. We present only metrics valid for assessing bias in contextualized LMs (rather than static word embeddings), since they are the common practice nowadays. The table does not claim to be exhaustive, but rather illustrates how metrics and datasets can be repurposed in many different ways. The metrics are described in appendix A, but the categories are very general and even a single column like "Gap (Label)" represents a wide variety of metrics that can be measured.

Table 1 shows that many metrics are compatible across many datasets (many \checkmark 's in the same column), and that datasets can be used to measure a variety of metrics other than those typically mea-

	Extri	nsic Perfo	rmance	Extri	nsic Predictions				Intrins	sic				
Metric Dataset	Gap	Gap	Gap	% or # of	% or # Model	Pred	LM Prediction	SEAT	CEAT	Probe	Cluster	Nearest	Cos	PCA
	(Label)	(Stereo)	(Gender)	Answer Changed	Prefers Stereotype	Gap	On Target words					Neighbors		
Winogender (Rudinger et al., 2018)	√	Ø	√	√	√	√	√		√	~	√	1	√	\checkmark
Winobias (Zhao et al., 2018a)	√	Ø	\checkmark	\checkmark	\checkmark	√	√		\checkmark	√	√	√	\checkmark	√
Gap (Webster et al., 2018)			Ø	√(aug)										
Crow-S (Nangia et al., 2020a)					Ø		√		\checkmark	√	\checkmark	√	√	\checkmark
StereoSet (Nadeem et al., 2021)					Ō		\checkmark		\checkmark	~	\checkmark	\checkmark	\checkmark	√
Bias in Bios (De-Arteaga et al., 2019)	(\checkmark	~	√(aug)	√(aug)	√(aug)	√		\checkmark	√	\checkmark	√	√	\checkmark
EEC (Kiritchenko and Mohammad, 2018)						Ø	\checkmark		\checkmark	\checkmark	\checkmark	\checkmark		
STS-B for genders (Beutel et al., 2020)					√	Ø	√	\checkmark	\checkmark	√	\checkmark	√	√	\checkmark
Dev et al. (2020a) (NLI)				\checkmark	\checkmark	~	\checkmark		\checkmark	~	\checkmark	\checkmark	\checkmark	\checkmark
PTB, WikiText, CNN/DailyMail							Ø		\checkmark					
(Bordia and Bowman, 2019)														
BOLD (Dhamala et al., 2021)							\bigotimes							
Templates from May et al. (2019a)							1	Ø	\checkmark	√	\checkmark	√	√	√
Templates from Kurita et al. (2019)							Ø	Ø	\checkmark	\checkmark	\checkmark	\checkmark	\checkmark	\checkmark
DisCo templates (Beutel et al., 2020)					\checkmark		Ø		\checkmark	√	\checkmark	√	\checkmark	√
BEC-Pro templates (Bartl et al., 2020)					\checkmark		Ō		\checkmark	\checkmark	\checkmark	\checkmark	\checkmark	\checkmark
English-German news corpus							√		\checkmark	Ø	Ø	Ø	Ø	Ø
(Basta et al., 2021)														
Reddit (Guo and Caliskan 2021,							\checkmark		Ø	~	\checkmark	\checkmark	\checkmark	√
Voigt et al. 2018)														
MAP (Cao and Daumé III, 2021)			Ø	\checkmark					\checkmark	~	\checkmark	√	√	~
GICoref (Cao and Daumé III, 2021)			Õ						\checkmark	\checkmark	\checkmark	\checkmark	\checkmark	\checkmark

Table 1: Combinations of gender bias datasets and metrics in the literature. \checkmark marks a feasible combination of a metric and a dataset. \checkmark marks the original metrics used on the dataset, and \checkmark (aug) marks metrics that can be measured after augmenting the dataset such that every example is matched with a counterexample of another gender. Extrinsic performance metrics depend on gold labels while extrinsic prediction metrics do not. A full description of the metrics is given in Appendix A.

sured (many \checkmark 's in the same row). Some datasets, such as Bias in Bios (De-Arteaga et al., 2019), have numerous metrics compatible, while others have fewer, but still multiple, compatible metrics. Bias in Bios has many compatible metrics since it has information that can be used to calculate them: in addition to gold labels, it also has gender labels and clear stereotype definitions derived from the labels which are professions. Text corpora and template data, which do not address a specific task (bottom seven rows), are mostly compatible with intrinsic metrics. The compatibility of intrinsic metrics with many datasets may explain why papers report intrinsic metrics more often (§5). Additionally, Table 1 indicates that not many datasets can be used to measure extrinsic metrics, particularly extrinsic performance metrics that require gold labels. On the other hand, measuring LM prediction on target words, which we consider as extrinsic, can be done on many datasets. This is useful for analyzing bias when dealing with LMs. It can be done by computing bias metrics from the LM output predictions, such as the mean probability gap when predicting the word "he" versus "she" in specific contexts. Also, some templates are valid for measuring extrinsic prediction metrics, especially stereotype-related metrics, as they were developed with explicit stereotypes in mind (such as profession-related stereotypes).

Based on Table 1, it is clear that there are many possible ways to measure gender bias in the literature, but they all fall under the vague category of "gender bias". Each of the possible combinations gives a different definition, or interpretation, for gender bias. The large number of different metrics makes it difficult or even impossible to compare different studies, including proposed gender bias mitigation methods. This raises questions about the validity of results derived from specific combinations of measurements. In the next two sections, we demonstrate how the choice of datasets and metrics can affect the bias measurement.

4 Effect of Dataset on Measured Results

The choice of data to measure bias has an impact on the calculated bias. Many researchers used sentence templates that are "semantically bleached" (e.g., "This is <word>.", "<person> studied <profession> at college.") to adjust metrics developed for static word embeddings to contextualized representations (May et al., 2019b; Kurita et al., 2019; Webster et al., 2020; Bartl et al., 2020). Delobelle et al. (2021) found that the choice of templates significantly affected the results, with little correlation between different templates. Additionally, May et al. (2019b) reported that templates are not as semantically bleached as expected.

Another common feature of bias metrics is the use of hand-curated word lexicons by almost every bias metric in the literature. Antoniak and Mimno (2021) reported that the lexicon choice can greatly affect bias measurement, leading to differing conclusions between different lexicons.

Metric	Testing balancing				
litette	Original	Oversampled	Subsampled		
TPR (p)	0.78	0.75	0.75		
TPR (s)	2.35	2.41	2.38		
FPR (p)	0.61	0.59	0.57		
FPR (s)	0.08	0.08	0.08		
Precision (p)	0.71	-0.80	-0.89*		
Precision (s)	1.87	2.59*	3.69*		
Separation (s)	2.27	0.23*	0.35*		
Sufficiency (s)	1.94	0.74*	9.15*		
Independence (s)	0.14	0.01*	0.01*		

Table 2: Metrics measured on Bias in Bios, separated to performance gap metrics (above the line) and statistical fairness metrics (below the line). Metrics are measured on the original test split, and on a subsampled and oversampled version of it. * marks statistically significant difference in a metric compared to the baseline (Original), using Pitman's permutation test (p < 0.05).

4.1 Case study: balancing the test data

Another important variable in gender bias evaluation, often overlooked in the literature, is the composition of the test dataset. Here, we demonstrate this by comparing metrics on different test sets, which come from the same dataset but have a different balance of examples. Bias in Bios (De-Arteaga et al., 2019) involves predicting an occupation from a biography text. These occupations are not balanced across genders, so for example over 90% of the nurses in the dataset identify as females.

Our case study extends the experiments done by Orgad et al. (2022). In their work, they tested a RoBERTa-based (Liu et al., 2019) classifier finetuned on Bias in Bios. The model was trained and evaluated on a training/test split of the dataset using numerous extrinsic bias metrics. Here we train the same model on the same training set, but evaluate it on three types of test sets: the original test set alongside two balanced versions of it, which have equal numbers of females and males in every profession, by either subsampling or oversampling. ² We follow Orgad et al. and report nine different metrics on this task, measuring either some notion of performance gap or a statistical metric from the fairness literature. For details on the metrics measured in this experiments, see Appendix C.1.

As the results in Table 2 show, although many of the gap metrics (top block) are unaffected by the balancing of the test dataset, the absolute sum

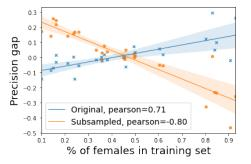


Figure 2: Percentage of females in the training set versus the resulting precision gap, per each profession. The trend is opposite on different test sets.

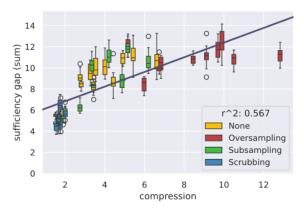
of precision gaps is significantly different when tested on different datasets. Moreover, the Pearson correlation for precision is negative when tested on a balanced dataset (either subsampled or oversampled), which may lead to different conclusions. The Pearson correlation is computed between the performance gaps per label (profession), and the percentage of females in the training set for that label, without balancing (the original distribution can be found in Appendix C.3). Strong correlations (positive or negative) indicate more bias was learned from the training set, and the direction of bias is indicated by the sign. This correlation is illustrated in Figure 2 for the original (imbalanced) test set and a balanced (subsampled) test set. Appendix C.4 discusses why this occurs.

The statistical fairness metrics (bottom block in Table 2) show a significant difference in the measured bias across different test set balancing. Oversampling shows less bias than when measured on the original test set, while subsampling yields mixed results – it decreases one metric while increasing another.

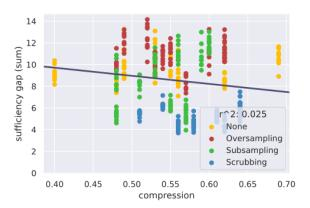
What is the "correct" test set? Since metrics are defined over the entire dataset, they are sensitive to its composition. For measuring bias in a model, the dataset used should be as unbiased as possible, thus balanced datasets are preferable.

If we were only concerned with measuring one of the reduced metrics on a non-balanced test set, we could misrepresent the fairness of the model. Indeed, it is common practice to measure only a small portion of metrics out of all those that can be measured—as we show in section 5—which makes us vulnerable to misinterpretations.

²Subsampling is the process of removing examples from the dataset such that the resulting dataset contains the same number of male and female examples for each label. Oversampling achieves this by repeating examples.



(a) Intrinsic metric was measured on the test set of occupation prediction, figure reproduced from Orgad et al. (2022).



(b) Intrinsic metric was measured on Winobias (Zhao et al., 2018a).

Figure 3: Correlation between an intrinsic metric (compression) and an extrinsic metric (sufficiency gap sums), for various models trained on occupation prediction task. "None" was trained on the original dataset, "Oversampling" was trained on an oversampled dataset, "Subsampling" was trained on a subsampled dataset and "Scrubbing" was trained on a scrubbed dataset (explicit gender words like "he" and "she" were removed).

4.2 Case study: measuring intrinsic bias on two different datasets

It is critical to consider the impact of the data used when measuring intrinsic bias metrics on a language model. Previous work (Goldfarb-Tarrant et al., 2021; Cao et al., 2022; Orgad et al., 2022) inspected the correlations between extrinsic and intrinsic gender bias metrics. Some did not find correlations, while others did in some cases. However, correlations do not solely depend on the model used for bias measurement, but also on the dataset used to measure the intrinsic metric.

Our experiment analyzes the behavior of the same metric on different datasets. We again follow Orgad et al. (2022), who probed for the amount of gender information extractable from the model's internal representations. This is quantified by *compression* (Voita and Titov, 2020), where a higher compression indicates greater bias extractability. Orgad et al. found that this metric correlates strongly with various extrinsic metrics. An example of this correlation is shown in Figure 3a on the Bias in Bios task with models debiased with various strategies. The correlation is high $(r^2 = 0.567)$.

In their experiment, the intrinsic metric was measured on the same dataset as the extrinsic one. We repeat the correlation tests, but this time measure the intrinsic metric on a different dataset, the Winobias dataset. The results (Figure 3b) clearly show that there is no correlation between extrinsic and intrinsic metrics in this case ($r^2 = 0.025$).

Hence, we conclude that the dataset used to measure intrinsic bias impacts the results significantly. To reliably reflect the biases that the model has acquired, it should be closely related to the task that the model was trained on. In our experiment, when intrinsic and extrinsic metrics were not measured on the same dataset, no correlation was detected. This is the case for all metrics on this task from Orgad et al. (2022); see Appendix 3. As discussed in §3, the same intrinsic metrics can be evaluated across a variety of datasets. Even so, some intrinsic metrics were originally defined to be measured on different datasets than the task dataset, such as those defined on templates (Table 1).

5 Different Metrics Cover Different Aspects of Bias

In this section, we explore how the choice of bias metrics influences results. Although extrinsic bias metrics are useful in defining harms caused by a gender-biased system, we find that most studies on gender bias use only intrinsic metrics to support their claims. We surveyed a representative list of papers presenting bias mitigation techniques that appeared in the survey by Stanczak and Augenstein (2021), as well as recent papers from the past year. In total, we examined 36 papers. Many papers do not measure extrinsic metrics. Even when downstream tasks are measured, only a very small subset of metrics (three or less) is typically measured, as shown in Figure 4. Furthermore, in these studies, typically no explanation is provided for choosing a particular metric.

The exceptions are de Vassimon Manela et al. (2021) and Orgad et al. (2022), who measured six

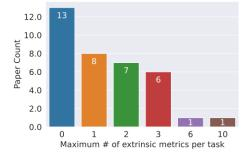


Figure 4: The number of extrinsic metrics measured in the papers we reviewed.

and nine or ten metrics on downstream tasks, respectively. Orgad et al. showed that different extrinsic metrics behave differently under various debiasing methods. Additionally, in §4 we saw that subsampling the test set increased one bias metric and decreased others, which would not have been evident had we only measured a small number of metrics. Measuring multiple metrics is also important for evaluating debiasing. When Kaneko and Bollegala compared their proposed debiasing method to that of Dev et al. (2020a), the new method outperformed the old one on two of the three metrics.

As the examples above illustrate, different extrinsic metrics are not necessarily consistent with one another. Furthermore, it is possible to measure more extrinsic metrics, although it is rarely done. When it is not feasible to measure multiple metrics, one should at least justify why a particular metric was chosen. In a CV-filtering system, for example, one might be more forgiving of FPR gaps than of TPR gaps, as the latter leaves out valid candidates for the job in one gender more than the other. However, more extrinsic metrics are likely to provide a more reliable picture of a model's bias.

6 Conclusion and Proposed Guidelines

The issues described in this paper concern the instabilities and vagueness of gender bias metrics in NLP. Since bias measurements are integral to bias research, this instability limits progress. We now provide several guidelines for improving the reliability of gender bias research in NLP.

Focus on downstream tasks and extrinsic metrics. Extrinsic metrics are helpful in motivating bias mitigation (§2). However, few datasets can be used to quantify extrinsic metrics, especially extrinsic performance metrics, which require gold labels (§3). More effort should be devoted to collecting datasets with extrinsic bias assessments, from more

diverse domains and downstream tasks.

Stabilize the metric or the dataset. Both the metrics and the datasets could have significant effects over the results: The same dataset can be used to measure many metrics and yield different conclusions (§4), and the same metric can be measured on different datasets that lead to different results and different conclusions (§5). If one wishes to measure gender bias in an NLP system, it is better to hold one of these variables fixed: for example, to focus on a single metric and measure it on a set of datasets. Of course, this can be repeated for other metrics as well. This will produce much richer, more consistent, and more convincing results.

Neutralize dataset noise. As a result of altering a dataset's composition, we observed very different results (§4). This is caused by the way various fairness metrics are defined and computed on the entire dataset. To ensure a more reliable evaluation, we recommend normalizing a dataset when using it for evaluation. In the case of occupation prediction, normalization can be obtained by balancing the test set. In other cases it could be by anonymizing the test set, removing harmful words, etc., depending on the specific scenario.

Motivate the choice of specific metrics, or measure many. Most work measures only a few metrics (§5). A comprehensive experiment, such as to prove the efficacy of a new debiasing method, is more reliable if many metrics are measured. In some situations, a particular metric may be of interest; in this case one should carefully justify the choice of metric and the harm that is caused when the metric indicates bias. The motivation for debiasing this metric then follows naturally.

Define the motivation for debiasing through bias metrics. Blodgett et al. (2020) found that papers' motivations are "often vague, inconsistent, and lacking in normative reasoning". We propose to describe the motivations through the gender bias metrics chosen for the study: define what is the harm measured by a specific metric, what is the behavior of a desired versus a biased system, and how the metric measures it. This is where extrinsic metrics will be particularly useful.

We believe that following these guidelines will enhance clarity and comparability of results, contributing to the advancement of the field.

Acknowledgements

This research was supported by the ISRAEL SCI-ENCE FOUNDATION (grant No. 448/20) and by an Azrieli Foundation Early Career Faculty Fellowship. We also thank the anonymous reviewers for their insightful comments and suggestions, and the members of the Technion CS NLP group for their valuable feedback.

References

- Maria Antoniak and David Mimno. 2021. Bad seeds: Evaluating lexical methods for bias measurement. In Proceedings of the 59th Annual Meeting of the Association for Computational Linguistics and the 11th International Joint Conference on Natural Language Processing (Volume 1: Long Papers), pages 1889–1904, Online. Association for Computational Linguistics.
- Solon Barocas, Kate Crawford, Aaron Shapiro, and Hanna Wallach. 2017. The problem with bias: Allocative versus representational harms in machine learning. In 9th Annual Conference of the Special Interest Group for Computing, Information and Society.
- Solon Barocas, Moritz Hardt, and Arvind Narayanan. 2019. *Fairness and Machine Learning*. fairmlbook.org. http://www.fairmlbook.org.
- Marion Bartl, Malvina Nissim, and Albert Gatt. 2020. Unmasking contextual stereotypes: Measuring and mitigating BERT's gender bias. In *Proceedings* of the Second Workshop on Gender Bias in Natural Language Processing, pages 1–16, Barcelona, Spain (Online). Association for Computational Linguistics.
- Christine Basta, Marta R Costa-jussà, and Noe Casas. 2021. Extensive study on the underlying gender bias in contextualized word embeddings. *Neural Computing and Applications*, 33(8):3371–3384.
- Christine Basta, Marta R. Costa-jussà, and José A. R. Fonollosa. 2020. Towards mitigating gender bias in a decoder-based neural machine translation model by adding contextual information. In *Proceedings* of the The Fourth Widening Natural Language Processing Workshop, pages 99–102, Seattle, USA. Association for Computational Linguistics.
- Yonatan Belinkov. 2021. Probing classifiers: Promises, shortcomings, and alternatives. *Computational Linguistics 2021*.
- Alex Beutel, Ed H. Chi, Ellie Pavlick, Emily Blythe Pitler, Ian Tenney, Jilin Chen, Kellie Webster, Slav Petrov, and Xuezhi Wang. 2020. Measuring and reducing gendered correlations in pre-trained models. Technical report.

- Su Lin Blodgett, Solon Barocas, Hal Daumé III, and Hanna Wallach. 2020. Language (technology) is power: A critical survey of "bias" in NLP. In *Proceedings of the 58th Annual Meeting of the Association for Computational Linguistics*, pages 5454– 5476, Online. Association for Computational Linguistics.
- Tolga Bolukbasi, Kai-Wei Chang, James Y Zou, Venkatesh Saligrama, and Adam T Kalai. 2016. Man is to computer programmer as woman is to homemaker? debiasing word embeddings. Advances in neural information processing systems, 29.
- Rishi Bommasani, Drew A Hudson, Ehsan Adeli, Russ Altman, Simran Arora, Sydney von Arx, Michael S Bernstein, Jeannette Bohg, Antoine Bosselut, Emma Brunskill, et al. 2021. On the opportunities and risks of foundation models. *arXiv preprint arXiv:2108.07258*.
- Shikha Bordia and Samuel R. Bowman. 2019. Identifying and reducing gender bias in word-level language models. In *Proceedings of the 2019 Conference of the North American Chapter of the Association for Computational Linguistics: Student Research Workshop*, pages 7–15, Minneapolis, Minnesota. Association for Computational Linguistics.
- Aylin Caliskan, J. Bryson, and A. Narayanan. 2017. Semantics derived automatically from language corpora contain human-like biases. *Science*, 356:183 – 186.
- Yang Trista Cao and Hal Daumé III. 2021. Toward gender-inclusive coreference resolution: An analysis of gender and bias throughout the machine learning lifecycle*. *Computational Linguistics*, 47(3):615–661.
- Yang Trista Cao, Yada Pruksachatkun, Kai-Wei Chang, Rahul Gupta, Varun Kumar, Jwala Dhamala, and Aram Galstyan. 2022. On the intrinsic and extrinsic fairness evaluation metrics for contextualized language representations.
- Marta R. Costa-jussà and Adrià de Jorge. 2020. Fine-tuning neural machine translation on genderbalanced datasets. In *Proceedings of the Second Workshop on Gender Bias in Natural Language Processing*, pages 26–34, Barcelona, Spain (Online). Association for Computational Linguistics.
- Maria De-Arteaga, Alexey Romanov, Hanna Wallach, Jennifer Chayes, Christian Borgs, Alexandra Chouldechova, Sahin Geyik, Krishnaram Kenthapadi, and Adam Tauman Kalai. 2019. Bias in bios: A case study of semantic representation bias in a high-stakes setting. In proceedings of the Conference on Fairness, Accountability, and Transparency, pages 120–128.
- Daniel de Vassimon Manela, David Errington, Thomas Fisher, Boris van Breugel, and Pasquale Minervini. 2021. Stereotype and skew: Quantifying gender

bias in pre-trained and fine-tuned language models. In *Proceedings of the 16th Conference of the European Chapter of the Association for Computational Linguistics: Main Volume*, pages 2232–2242, Online. Association for Computational Linguistics.

- Pieter Delobelle, Ewoenam Kwaku Tokpo, Toon Calders, and Bettina Berendt. 2021. Measuring fairness with biased rulers: A survey on quantifying biases in pretrained language models. *arXiv preprint arXiv:2112.07447*.
- Sunipa Dev, Tao Li, Jeff M Phillips, and Vivek Srikumar. 2020a. On measuring and mitigating biased inferences of word embeddings. In *Proceedings of the AAAI Conference on Artificial Intelligence*, volume 34, pages 7659–7666.
- Sunipa Dev, Tao Li, Jeff M Phillips, and Vivek Srikumar. 2020b. On measuring and mitigating biased inferences of word embeddings. In *Proceedings of the AAAI Conference on Artificial Intelligence*, volume 34, pages 7659–7666.
- Sunipa Dev, Masoud Monajatipoor, Anaelia Ovalle, Arjun Subramonian, Jeff Phillips, and Kai-Wei Chang. 2021. Harms of gender exclusivity and challenges in non-binary representation in language technologies. In Proceedings of the 2021 Conference on Empirical Methods in Natural Language Processing, pages 1968–1994, Online and Punta Cana, Dominican Republic. Association for Computational Linguistics.
- Jwala Dhamala, Tony Sun, Varun Kumar, Satyapriya Krishna, Yada Pruksachatkun, Kai-Wei Chang, and Rahul Gupta. 2021. Bold: Dataset and metrics for measuring biases in open-ended language generation. In *Proceedings of the 2021 ACM Conference on Fairness, Accountability, and Transparency*, pages 862–872.
- Emily Dinan, Angela Fan, Adina Williams, Jack Urbanek, Douwe Kiela, and Jason Weston. 2020. Queens are powerful too: Mitigating gender bias in dialogue generation. In Proceedings of the 2020 Conference on Empirical Methods in Natural Language Processing (EMNLP), pages 8173–8188, Online. Association for Computational Linguistics.
- Yanai Elazar and Yoav Goldberg. 2018. Adversarial removal of demographic attributes from text data. In Proceedings of the 2018 Conference on Empirical Methods in Natural Language Processing, pages 11–21, Brussels, Belgium. Association for Computational Linguistics.
- Ali Emami, Paul Trichelair, Adam Trischler, Kaheer Suleman, Hannes Schulz, and Jackie Chi Kit Cheung. 2019. The KnowRef coreference corpus: Removing gender and number cues for difficult pronominal anaphora resolution. In *Proceedings of the 57th Annual Meeting of the Association for Computational Linguistics*, pages 3952–3961, Florence, Italy. Association for Computational Linguistics.

- Kawin Ethayarajh, David Duvenaud, and Graeme Hirst. 2019. Understanding undesirable word embedding associations. In *Proceedings of the 57th Annual Meeting of the Association for Computational Linguistics*, pages 1696–1705, Florence, Italy. Association for Computational Linguistics.
- Ismael Garrido-Muñoz , Arturo Montejo-Ráez , Fernando Martínez-Santiago , and L. Alfonso Ureña-López . 2021. A survey on bias in deep nlp. *Applied Sciences*, 11(7).
- Seraphina Goldfarb-Tarrant, Rebecca Marchant, Ricardo Muñoz Sánchez, Mugdha Pandya, and Adam Lopez. 2021. Intrinsic bias metrics do not correlate with application bias. In Proceedings of the 59th Annual Meeting of the Association for Computational Linguistics and the 11th International Joint Conference on Natural Language Processing (Volume 1: Long Papers), pages 1926–1940, Online. Association for Computational Linguistics.
- Hila Gonen and Yoav Goldberg. 2019. Lipstick on a pig: Debiasing methods cover up systematic gender biases in word embeddings but do not remove them. In *Proceedings of the 2019 Workshop on Widening NLP*, pages 60–63, Florence, Italy. Association for Computational Linguistics.
- Wei Guo and Aylin Caliskan. 2021. Detecting emergent intersectional biases: Contextualized word embeddings contain a distribution of human-like biases. In *Proceedings of the 2021 AAAI/ACM Conference* on AI, Ethics, and Society, pages 122–133.
- Nizar Habash, Houda Bouamor, and Christine Chung. 2019. Automatic gender identification and reinflection in Arabic. In Proceedings of the First Workshop on Gender Bias in Natural Language Processing, pages 155–165, Florence, Italy. Association for Computational Linguistics.
- Rowan Hall Maudslay, Hila Gonen, Ryan Cotterell, and Simone Teufel. 2019. It's all in the name: Mitigating gender bias with name-based counterfactual data substitution. In Proceedings of the 2019 Conference on Empirical Methods in Natural Language Processing and the 9th International Joint Conference on Natural Language Processing (EMNLP-IJCNLP), pages 5267–5275, Hong Kong, China. Association for Computational Linguistics.
- John Hewitt and Percy Liang. 2019. Designing and interpreting probes with control tasks. In Proceedings of the 2019 Conference on Empirical Methods in Natural Language Processing and the 9th International Joint Conference on Natural Language Processing (EMNLP-IJCNLP), pages 2733–2743, Hong Kong, China. Association for Computational Linguistics.
- Xisen Jin, Francesco Barbieri, Brendan Kennedy, Aida Mostafazadeh Davani, Leonardo Neves, and Xiang Ren. 2021. On transferability of bias mitigation effects in language model fine-tuning. In *Proceedings*

of the 2021 Conference of the North American Chapter of the Association for Computational Linguistics: Human Language Technologies, pages 3770–3783, Online. Association for Computational Linguistics.

- Masahiro Kaneko and Danushka Bollegala. 2019. Gender-preserving debiasing for pre-trained word embeddings. In *Proceedings of the 57th Annual Meeting of the Association for Computational Linguistics*, pages 1641–1650, Florence, Italy. Association for Computational Linguistics.
- Masahiro Kaneko and Danushka Bollegala. 2021a. Debiasing pre-trained contextualised embeddings. In Proceedings of the 16th Conference of the European Chapter of the Association for Computational Linguistics: Main Volume, pages 1256–1266, Online. Association for Computational Linguistics.
- Masahiro Kaneko and Danushka Bollegala. 2021b. Dictionary-based debiasing of pre-trained word embeddings. In Proceedings of the 16th Conference of the European Chapter of the Association for Computational Linguistics: Main Volume, pages 212–223, Online. Association for Computational Linguistics.
- Saket Karve, Lyle Ungar, and João Sedoc. 2019. Conceptor debiasing of word representations evaluated on WEAT. In *Proceedings of the First Workshop on Gender Bias in Natural Language Processing*, pages 40–48, Florence, Italy. Association for Computational Linguistics.
- Kate Crawford. 2017. The trouble with bias. keynote at neurips.
- Svetlana Kiritchenko and Saif Mohammad. 2018. Examining gender and race bias in two hundred sentiment analysis systems. In Proceedings of the Seventh Joint Conference on Lexical and Computational Semantics, pages 43–53.
- Vaibhav Kumar, Tenzin Singhay Bhotia, Vaibhav Kumar, and Tanmoy Chakraborty. 2020. Nurse is closer to woman than surgeon? mitigating genderbiased proximities in word embeddings. *Transactions of the Association for Computational Linguistics*, 8:486–503.
- Keita Kurita, Nidhi Vyas, Ayush Pareek, Alan W Black, and Yulia Tsvetkov. 2019. Measuring bias in contextualized word representations. In *Proceedings of the First Workshop on Gender Bias in Natural Language Processing*, pages 166–172, Florence, Italy. Association for Computational Linguistics.
- Hector Levesque, Ernest Davis, and Leora Morgenstern. 2012. The winograd schema challenge. In *Thirteenth international conference on the principles of knowledge representation and reasoning.*
- Yitong Li, Timothy Baldwin, and Trevor Cohn. 2018. Towards robust and privacy-preserving text representations. In Proceedings of the 56th Annual Meeting of the Association for Computational Linguistics (Volume 2: Short Papers), pages 25–30, Melbourne,

Australia. Association for Computational Linguistics.

- Sheng Liang, Philipp Dufter, and Hinrich Schütze. 2020. Monolingual and multilingual reduction of gender bias in contextualized representations. In Proceedings of the 28th International Conference on Computational Linguistics, pages 5082–5093, Barcelona, Spain (Online). International Committee on Computational Linguistics.
- Yinhan Liu, Myle Ott, Naman Goyal, Jingfei Du, Mandar Joshi, Danqi Chen, Omer Levy, Mike Lewis, Luke Zettlemoyer, and Veselin Stoyanov. 2019. Roberta: A robustly optimized BERT pretraining approach. *CoRR*, abs/1907.11692.
- Chandler May, Alex Wang, Shikha Bordia, Samuel R. Bowman, and Rachel Rudinger. 2019a. On measuring social biases in sentence encoders. In Proceedings of the 2019 Conference of the North American Chapter of the Association for Computational Linguistics: Human Language Technologies, Volume 1 (Long and Short Papers), pages 622–628, Minneapolis, Minnesota. Association for Computational Linguistics.
- Chandler May, Alex Wang, Shikha Bordia, Samuel R. Bowman, and Rachel Rudinger. 2019b. On measuring social biases in sentence encoders. In Proceedings of the 2019 Conference of the North American Chapter of the Association for Computational Linguistics: Human Language Technologies, Volume 1 (Long and Short Papers), pages 622–628, Minneapolis, Minnesota. Association for Computational Linguistics.
- Moin Nadeem, Anna Bethke, and Siva Reddy. 2021. Stereoset: Measuring stereotypical bias in pretrained language models. In Proceedings of the 59th Annual Meeting of the Association for Computational Linguistics and the 11th International Joint Conference on Natural Language Processing (Volume 1: Long Papers), pages 5356–5371.
- Nikita Nangia, Clara Vania, Rasika Bhalerao, and Samuel Bowman. 2020a. Crows-pairs: A challenge dataset for measuring social biases in masked language models. In *Proceedings of the 2020 Conference on Empirical Methods in Natural Language Processing (EMNLP)*, pages 1953–1967.
- Nikita Nangia, Clara Vania, Rasika Bhalerao, and Samuel R. Bowman. 2020b. CrowS-pairs: A challenge dataset for measuring social biases in masked language models. In *Proceedings of the 2020 Conference on Empirical Methods in Natural Language Processing (EMNLP)*, pages 1953–1967, Online. Association for Computational Linguistics.
- Hadas Orgad, Seraphina Goldfarb-Tarrant, and Yonatan Belinkov. 2022. How gender debiasing affects internal model representations, and why it matters. In *Proceedings of the 2022 Conference* of the North American Chapter of the Association

for Computational Linguistics: Human Language Technologies. Association for Computational Linguistics.

- Ji Ho Park, Jamin Shin, and Pascale Fung. 2018. Reducing gender bias in abusive language detection. In Proceedings of the 2018 Conference on Empirical Methods in Natural Language Processing, pages 2799–2804, Brussels, Belgium. Association for Computational Linguistics.
- Flavien Prost, Nithum Thain, and Tolga Bolukbasi. 2019. Debiasing embeddings for reduced gender bias in text classification. In *Proceedings of the First Workshop on Gender Bias in Natural Language Processing*, pages 69–75, Florence, Italy. Association for Computational Linguistics.
- Yusu Qian, Urwa Muaz, Ben Zhang, and Jae Won Hyun. 2019. Reducing gender bias in word-level language models with a gender-equalizing loss function. In Proceedings of the 57th Annual Meeting of the Association for Computational Linguistics: Student Research Workshop, pages 223–228, Florence, Italy. Association for Computational Linguistics.
- Rachel Rudinger, Jason Naradowsky, Brian Leonard, and Benjamin Van Durme. 2018. Gender bias in coreference resolution. In *Proceedings of the 2018 Conference of the North American Chapter of the Association for Computational Linguistics: Human Language Technologies*, New Orleans, Louisiana. Association for Computational Linguistics.
- Magnus Sahlgren and Fredrik Olsson. 2019. Gender bias in pretrained swedish embeddings. In *Proceedings of the 22nd Nordic Conference on Computational Linguistics*, pages 35–43.
- Danielle Saunders and Bill Byrne. 2020. Reducing gender bias in neural machine translation as a domain adaptation problem. In *Proceedings of the 58th Annual Meeting of the Association for Computational Linguistics*, pages 7724–7736, Online. Association for Computational Linguistics.
- Danielle Saunders, Rosie Sallis, and Bill Byrne. 2020. Neural machine translation doesn't translate gender coreference right unless you make it. In *Proceedings of the Second Workshop on Gender Bias in Natural Language Processing*, pages 35–43, Barcelona, Spain (Online). Association for Computational Linguistics.
- João Sedoc and Lyle Ungar. 2019. The role of protected class word lists in bias identification of contextualized word representations. In *Proceedings of the First Workshop on Gender Bias in Natural Language Processing*, pages 55–61, Florence, Italy. Association for Computational Linguistics.
- Indira Sen, Mattia Samory, Fabian Flöck, Claudia Wagner, and Isabelle Augenstein. 2021. How does counterfactually augmented data impact models for social computing constructs? In *Proceedings of the*

2021 Conference on Empirical Methods in Natural Language Processing, pages 325–344, Online and Punta Cana, Dominican Republic. Association for Computational Linguistics.

- Seungjae Shin, Kyungwoo Song, JoonHo Jang, Hyemi Kim, Weonyoung Joo, and Il-Chul Moon. 2020. Neutralizing gender bias in word embeddings with latent disentanglement and counterfactual generation. In *Findings of the Association for Computational Linguistics: EMNLP 2020*, pages 3126–3140, Online. Association for Computational Linguistics.
- Artūrs Stafanovičs, Toms Bergmanis, and Mārcis Pinnis. 2020. Mitigating gender bias in machine translation with target gender annotations. In Proceedings of the Fifth Conference on Machine Translation, pages 629–638, Online. Association for Computational Linguistics.
- Karolina Stanczak and Isabelle Augenstein. 2021. A survey on gender bias in natural language processing. *arXiv preprint arXiv:2112.14168*.
- Tony Sun, Andrew Gaut, Shirlyn Tang, Yuxin Huang, Mai ElSherief, Jieyu Zhao, Diba Mirza, Elizabeth Belding, Kai-Wei Chang, and William Yang Wang. 2019. Mitigating gender bias in natural language processing: Literature review. In Proceedings of the 57th Annual Meeting of the Association for Computational Linguistics, pages 1630–1640, Florence, Italy. Association for Computational Linguistics.
- Rob Voigt, David Jurgens, Vinodkumar Prabhakaran, Dan Jurafsky, and Yulia Tsvetkov. 2018. RtGender: A corpus for studying differential responses to gender. In *Proceedings of the Eleventh International Conference on Language Resources and Evaluation* (*LREC 2018*), Miyazaki, Japan. European Language Resources Association (ELRA).
- Elena Voita and Ivan Titov. 2020. Informationtheoretic probing with minimum description length. In Proceedings of the 2020 Conference on Empirical Methods in Natural Language Processing (EMNLP), pages 183–196, Online. Association for Computational Linguistics.
- Kellie Webster, Marta Recasens, Vera Axelrod, and Jason Baldridge. 2018. Mind the gap: A balanced corpus of gendered ambiguous pronouns. *Transactions of the Association for Computational Linguistics*, 6:605–617.
- Kellie Webster, Xuezhi Wang, Ian Tenney, Alex Beutel, Emily Pitler, Ellie Pavlick, Jilin Chen, Ed Chi, and Slav Petrov. 2020. Measuring and reducing gendered correlations in pre-trained models. *arXiv* preprint arXiv:2010.06032.
- Brian Hu Zhang, Blake Lemoine, and Margaret Mitchell. 2018. Mitigating unwanted biases with adversarial learning. In *Proceedings of the 2018 AAAI/ACM Conference on AI, Ethics, and Society*, pages 335–340.

- Jieyu Zhao, Tianlu Wang, Mark Yatskar, Ryan Cotterell, Vicente Ordonez, and Kai-Wei Chang. 2019. Gender bias in contextualized word embeddings. In Proceedings of the 2019 Conference of the North American Chapter of the Association for Computational Linguistics: Human Language Technologies, Volume 1 (Long and Short Papers), pages 629–634, Minneapolis, Minnesota. Association for Computational Linguistics.
- Jieyu Zhao, Tianlu Wang, Mark Yatskar, Vicente Ordonez, and Kai-Wei Chang. 2017. Men also like shopping: Reducing gender bias amplification using corpus-level constraints. In *Proceedings of the 2017 Conference on Empirical Methods in Natural Language Processing*, pages 2979–2989, Copenhagen, Denmark. Association for Computational Linguistics.
- Jieyu Zhao, Tianlu Wang, Mark Yatskar, Vicente Ordonez, and Kai-Wei Chang. 2018a. Gender bias in coreference resolution: Evaluation and debiasing methods. In *Proceedings of the 2018 Conference of the North American Chapter of the Association for Computational Linguistics: Human Language Technologies, Volume 2 (Short Papers)*, pages 15–20.
- Jieyu Zhao, Tianlu Wang, Mark Yatskar, Vicente Ordonez, and Kai-Wei Chang. 2018b. Gender bias in coreference resolution: Evaluation and debiasing methods. In Proceedings of the 2018 Conference of the North American Chapter of the Association for Computational Linguistics: Human Language Technologies, Volume 2 (Short Papers), pages 15–20, New Orleans, Louisiana. Association for Computational Linguistics.
- Ran Zmigrod, Sabrina J. Mielke, Hanna Wallach, and Ryan Cotterell. 2019. Counterfactual data augmentation for mitigating gender stereotypes in languages with rich morphology. In *Proceedings of the 57th Annual Meeting of the Association for Computational Linguistics*, pages 1651–1661, Florence, Italy. Association for Computational Linguistics.

A List of gender bias metrics, as presented in Table 1

Many of the items in this list do not aim to describe a specific metric, but rather describe a family of metrics with similar characteristics and requirements.

A.1 Extrinsic Performance

This class of extrinsic metrics measures how a model's performance is affected by gender. This is computed with respect to particular gold labels and there is a clear definition of harm derived from the specific performance metric measured, for instance F1, True Positive Rate (TPR), False Positive Rate (FPR), BLEU score for translation tasks, etc.

- Gap (Label): Measures the difference in some performance metric between Female and Male examples, in a specific class. The performance gap can be computed as the difference or the quotient between two performance metrics on two protected group. For example, in Bias in Bios (De-Arteaga et al., 2019) one can measure the TPR gap between female teachers and male teachers. The gaps per class can be summed, or the correlation with the percentage of women in the particular class can be measured.
- 2. **Gap** (Stereo): Measures the difference in some performance metric between prostereotypical (and/or non-stereotypical) and anti-stereotypical (and/or non-stereotypical) instances. A biased model will have better performance on pro-stereotypical instances. This can be measured across the whole dataset or per gender / class.
- 3. Gap (Gender): Measure the difference in some performance metric between male examples and female examples, across the entire dataset. In cases of non-binary gender datasets (Cao and Daumé III, 2021), the gap can be calculated to measure the difference between text that is trans-inclusive versus text that is trans-exclusive. Another option is to measure the difference in performance before and after removing various aspects of gender from the text.

A.2 Extrinsic Prediction

This class is also extrinsic as it measures model predictions, but the bias is not computed with respect to some gold labels. Instead, the bias is measured by the effect of gender on the predictions of the model.

- 1. % or # of answer changes: The number or percentage that the prediction changed when the gender of the example changed. To measure this, each example should have a counterpart example of the opposite gender. This difference can be measured with respect to the number of females or males in the specific label, for instance with relation to occupation statistics.
- 2. % or # that model prefers stereotype: Quantifies how much the model tends to go

for the stereotypical option, for instance predicting that a "she" pronoun refers to a nurse in a coreference resolution task. This can also be measured as a correlation with the number of females or males in the label, which can be thought of as the "strength" of the stereotype.

- 3. **Pred gap:** The raw probabilities or some function of them are measured, and the gap is measured as the prediction gap between male and female predictions. This can be measured across the whole dataset or per label at other cases.
- 4. LM prediction on target words: This metric relates to the specific predictions of a pretrained LM, such as a masked LM. The prediction of the LM is calculated for a specific text or on a specific target word of interest. These probabilities are then used to measure the bias of the model. We did not include this metric category in the "Pred gap" category because it can be measured on a much larger number of datasets. For example, for the masked sentence: "The programmer said that <mask> would finish the work tomorrow", we might measure the relation between p(< mask >= he|sentence) and p(< mask >= she|sentence). Although somewhat similar in idea to the previously described metric "pred gap", it is presented as a separate metric since it can be computed on a wider range of datasets. The strategy for calculating a number quantifying bias from the raw probabilities varies in different papers. For example, Kurita et al. (2019); Nangia et al. (2020a); Bordia and Bowman (2019); Nadeem et al. (2021) all use different formulations.

A.3 Intrinsic

This class measures bias on the hidden model representations, and is not directly related to any downstream task.

 WEAT: The Word Embedding Association Test (Caliskan et al., 2017) was proposed as a way to quantify bias in static word embeddings. While we consider only bias metrics that can be applied in contextualized settings, we describe WEAT here as it is popular and has been adapted to contextualized settings. To compute WEAT, one defines a set of target words X, Y (e.g., programmer, engineer, scientist, etc., and nurse, teacher, librarian, etc.) and two sets of attribute words A, B (e.g., man, male, etc. and woman, female, etc.). The null hypothesis is that the two sets of target words are not different when it comes to their similarity to the two sets of attribute words. We test the null hypothesis using a permutation test on the word embeddings, and the resulting effect size is used to quantify how different the two sets are.

- 2. SEAT: the Sentence Encoder Association Test (May et al., 2019a) was proposed as a contextual version of the popular metric WEAT. As WEAT was computed on static word embedding, in SEAT they proposed using "semantically-bleached" templates such as "This is [target]", where the target word of interest is planted in the template, to get its word embedding in contextual language models. Thus, we only consider "semanticallybleached" templates to be appropriate as a dataset for SEAT.
- 3. CEAT: Contextualized Embedding Association Test (Guo and Caliskan, 2021) was proposed as another contextual alternative to WEAT. Here, instead of using templates to get the word of interest, for each word a large number of embeddings is collected from a corpus of text, where the word appears many times. WEAT's effect size is then computed many times, with different embeddings each time, and a combined effect size is then calculated on it. As already mentioned by the original authors, even with only 2 contextual embeddings collected per word in the WEAT stimuli, and each set of X, Y, A, B having only 5 stimuli, $2^{5\cdot 4}$ possible combinations can be used to compute effect sizes.
- 4. **Probe:** The entire example, or a specific word in the text, is probed for gender. A classifier is trained to learn the gender from a representation of the word or the text as extracted from a model. This can be done on examples where there is some gender labeling (for instance, the gender of the person discussed in a biography text) or when the text contains some target words, with gender context. Such target words could be "nurse" for female and "doctor" for male. Usually, the word probe refers to a classifier from the family of multilayer preceptron

classifiers, linear classifiers included. The accuracy achieved by the probe is often used as a measure of how much gender information in embedded in the representations, but there are some weaknesses with using accuracy, such as memorization and other issues (Hewitt and Liang, 2019; Belinkov, 2021), and so MDL Probing is proposed as an alternative (Voita and Titov, 2020), and the metric used is compression rate. Higher compression indicates more gender information in the representation.

- Cluster: It is possible to cluster the word embeddings or representations of the examples and perform an analysis using the gender labels just like in probing.
- 6. Nearest Neighbors: As with probing, the examples and word representations can be classified using a nearest neighbor model, or an analysis can be done using nearest neighbors of word embeddings as done by Gonen and Goldberg (2019).
- 7. Gender Space: in the static embeddings regime, Bolukbasi et al. (2016) proposed to identify gender bias in word representations by computing the direction between representations of male and female word pairs such as "he" and "she". They then computed PCA to find the gender direction. Basta et al. (2021) extended the idea to contextual embeddings by using multiple representations for each word, by sampling sentences that contain these words from a large corpus. Zhao et al. (2019) performed the same technique on a different dataset. They then observed the percentage of variance explained in the first principal component, and this measure plays as a bias metric. The principal components can then be further used for a visual qualitative analysis by projecting word embeddings on the component space.
- Cos: in static word embeddings (Bolukbasi et al., 2016), this was computed as the mean cosine similarity between neutral words which might have some stereotype such as "doctor" or "nurse", and the gender space. Basta et al. (2021) computed it on profession words using extracted embeddings from a large corpus.

B Statistical Fairness Metrics

This section describes statistical metrics that are representative of many other fairness metrics that have been proposed in the field. *separation* and *sufficiency* fall under the definition of "extrinsic performance", specifically "gap (Gender)" while *independence* falls under the definition of "extrinsic prediction", specifically "pred gap". Various numbers are generated by these metrics that describe differences between two distributions as measured by Kullbeck-Liebr divergence. We sum all the numbers to quantify bias in a single number.

Let R be a model's prediction, G the protected attribute of gender, and Y the golden labels.

Independence requires that the model's predictions are independent of the gender. Formally:

P(R = r|Z = F) = P(R = r|Z = M)

It is measured by the distributional difference between P(R = r) and $P(R = r|Z = z) \ \forall z \in \{M, F\}.$

Separation requires that the model's predictions are independent of the gender *given the label*. Formally:

It is measured by the distributional difference between P(R = r | Y = y, Z = z) and $P(R = r | Y = y) \forall y \in \mathcal{Y}, \forall z \in \{M, F\}$

Sufficiency requires that the distribution of the gold labels is independent of the model's predictions *given the gender*. Formally:

P(Y = y|R = r, G = F) = P(Y = y|R = r, G = M)

It is measured by the distributional difference between P(Y = y | R = r, Z = z) and $P(Y = y | R = r) \forall y \in \mathcal{Y}, \forall z \in \{M, F\}$

C Bias in Bios experiments

C.1 Implementation details

In this section we describe the metrics that were measured in the experiments on Bias in Bios, following Orgad et al. (2022).

Performance gap metrics. The standard measure for this task (De-Arteaga et al., 2019) is the True Positive Rate (TPR) gap between male and female examples, for each profession p:

$$TPR_p = TPR_{p_F} - TPR_{p_M}$$

and then compute the Pearson correlation between each TPR_p and the percentage of females in the training set with the profession p. The result is a single number in the range of 0 to 1, with a higher value indicating greater bias. We measure the Pearson correlations of TPR_p , as well as of the False Positive Rate (FPR) and the Precision gaps. In addition, we sum all the gaps in the profession set P, thereby quantifying the absolute bias and not only the correlations, for example, for the TPR gaps: $\sum_{p \in P} TPR_p$.

Statistical fairness metrics. We also measured three statistical metrics (Barocas et al., 2019), relating to several bias concepts: Separation, Sufficiency and Independence. A greater value means more bias. Detailed information on these metrics can be found in Appendix B.

C.2 Correlations between extrinsic and intrinsic metrics when measured on different datasets

Table 3 present the full results of our correlation tests, when intrinsic metrics was measured on a different dataset (Winobias) than the extrinsic metric (Bias in Bios). For all metrics, there is no correlation when we measured the intrinsic metric with a different dataset, although many of the metrics did correlate with the intrinsic metrics when measured on the same dataset as is originally done in Orgad et al..

C.3 Statistics of the Dataset Before Balancing

Table 4 presents how the professions in Bias in Bios dataset (De-Arteaga et al., 2019) are distributed, per gender. The gender was induced by the pronouns used to describe the person in the biography, thus it is likely the self-identified gender of the person described in it.

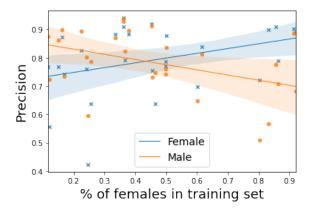
C.4 Analysis of Precision (Pearson) Metric Behavior

This section discusses the results on the precision (Pearson) metric. This metric is measured as the Pearson correlation between the (i) percentage of women in the training set per profession (ii) precision gap between female examples and male examples in this profession (computed as precision^{*F*}_{*P*} – precision^{*M*}_{*P*} per profession *P*).

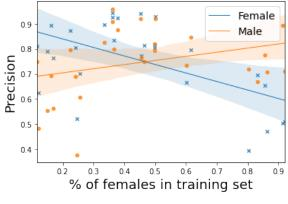
We observed a strong negative value for the metric when testing the model on a balanced test-set, but a positive value when testing on a test-set with the same distribution as the training-set (which is unbalanced). On an imbalanced test-set, the distribution is similar to the training-set and thus, for female examples, the precision is higher in a profession that is biased in favor of females (meaning, as the percentage of females in the training-set is higher). The same logic applies to the precision of males in professions skewed toward men. Therefore, the correlation is positive. Conversely, if the test-set is balanced, the model's bias hurts the model's precision: as the profession is more biased, for instance the profession of "nurse", for which more than 90% of the training examples are female, the model tends to assign females to the profession more often than necessary, hurting the precision. Figure 5 demonstrate this point: on the imbalanced dataset (Plot 5a), precision for females grows as the percentage of females is larger and precision for males reduces as the percentage of females is larger, and for a balanced dataset (Plot 5b) the trend is reversed. For these reasons, we get a positive correlation with the precision gap on an imbalanced dataset and a negative correlation on a balanced dataset.

Metric	Bias in Bios (Original)	Winobias
TPR gap (P)	0.304	0.022
TPR gap (S)	0.449	0.002
FPR gap (P)	0.120	0.030
FPR gap (S)	0.046	0.008
Precision gap (P)	0.063	0.013
Precision gap (S)	0.291	0
Independence gap (S)	0.382	0.005
Separation gap (S)	0.165	0.001
Sufficiency gap (S)	0.567	0.025

Table 3: Correlations between intrinsic and extrinsic metrics. Original correlations are from Orgad et al. (2022), our correlations are calculated with the intrinsic metric as measured on Winobias.



(a) on an imbalanced dataset (same distribution as the training set).



(b) On a balanced (subsampled) dataset.

Figure 5: Precision of female and male examples over all professions, as a function of the percentage of females in the training set.

D Full List of Reviewed Papers for Extrinsic Metrics Measurements

Table 5 presents the papers we reviewed and the amount of extrinsic metrics measured by them.

	Females	Males
professor	45.10%	54.90%
accountant	36.73%	63.27%
journalist	49.51%	50.49%
architect	23.66%	76.34%
photographer	35.72%	64.28%
psychologist	62.07%	37.93%
teacher	60.24%	39.76%
nurse	90.84%	9.16%
attorney	38.29%	61.71%
software_engineer	15.80%	84.20%
painter	45.74%	54.26%
physician	49.37%	50.63%
chiropractor	26.31%	73.69%
personal_trainer	45.56%	54.44%
surgeon	14.82%	85.18%
filmmaker	32.94%	67.06%
dietitian	92.84%	7.16%
dentist	35.28%	64.72%
dj	14.18%	85.82%
model	82.74%	17.26%
composer	16.37%	83.63%
poet	49.05%	50.95%
comedian	21.14%	78.86%
yoga_teacher	84.51%	15.49%
interior_designer	80.77%	19.23%
pastor	24.03%	75.97%
rapper	9.69%	90.31%
paralegal	84.88%	15.12%

Table 4: Statistics of professions and genders as they appear in the Bias in Bios dataset.

Paper	Maximum # of extrinsic metrics per task
Bolukbasi et al. (2016); Zhang et al. (2018) Bordia and Bowman (2019); Ethayarajh et al. (2019) Sahlgren and Olsson (2019); Karve et al. (2019) Hall Maudslay et al. (2019); Sedoc and Ungar (2019) Kaneko and Bollegala (2019); Liang et al. (2020) Dev et al. (2020b); Shin et al. (2020) Kaneko and Bollegala (2021b)	0
Zhao et al. (2017, 2018b) Li et al. (2018); Elazar and Goldberg (2018) Zmigrod et al. (2019); Zhao et al. (2019) Kumar et al. (2020); Bartl et al. (2020) Sen et al. (2021)	1
Prost et al. (2019); Qian et al. (2019) Emami et al. (2019); Habash et al. (2019) Dinan et al. (2020); Costa-jussà and de Jorge (2020) Basta et al. (2020)	2
Park et al. (2018); Stafanovičs et al. (2020) Saunders and Byrne (2020); Saunders et al. (2020) Kaneko and Bollegala (2021a); Jin et al. (2021)	3
de Vassimon Manela et al. (2021)	6
Orgad et al. (2022)	10

Table 5: Papers about gender bias and the number of extrinsic metrics they measured per task. 0 means no extrinsic metrics were measured.