# Cluster and Aggregate: Face Recognition with Large Probe Set

#### Minchul Kim

Department of Computer Science Michigan State University East Lansing, MI 48824 kimminc2@msu.edu

#### **Anil Jain**

Department of Computer Science Michigan State University East Lansing, MI 48824 jain@msu.edu

#### Feng Liu

Department of Computer Science Michigan State University East Lansing, MI 48824 liufeng6@msu.edu

### **Xiaoming Liu**

Department of Computer Science Michigan State University East Lansing, MI 48824 liuxm@msu.edu

### **Abstract**

Feature fusion plays a crucial role in unconstrained face recognition where inputs (probes or galleries) comprise of a set of N low quality images whose individual qualities vary. Advances in attention and recurrent modules have led to feature fusion that can model the relationship among the images in the input set. However, attention mechanisms cannot scale to large N due to their quadratic complexity and recurrent modules suffer from input order sensitivity. We propose a two-stage feature fusion paradigm, Cluster and Aggregate, that can both scale to large N and maintain the ability to perform sequential inference with order invariance. Specifically, Cluster stage is a linear assignment of N inputs to M global cluster centers, and Aggregation stage is a fusion over M clustered features. The clustered features play an integral role when the inputs are sequential as they can serve as a summarization of past features. By leveraging the order-invariance of incremental averaging operation, we design an update rule that achieves batch-order invariance, which guarantees that the contributions of early image in the sequence do not diminish as time steps increase. Experiments on IJB-B and IJB-S benchmark datasets show the superiority of the proposed two-stage paradigm in unconstrained face recognition. Code and pretrained models are available in Link.

### 1 Introduction

Face Recognition (FR) matches a set of input query imagery, known as *probe*, to enrolled identity database, known as *gallery*. Verification is to confirm the claimed probe's identity and identification is to identify the unknown probe's identity by searching a known database [42]. In either case, a probe can go beyond an image and include a set of images, videos, or their combinations [4]. Thus FR involves fusing features of multiple images or videos to create a discriminative feature for a probe.

Due to the interest in unconstrained surveillance scenarios, *e.g.* IJB-S [21], the role of fusion is becoming more important. Unconstrained FR is often based on probes from low quality images and videos. It is challenging due to two issues: 1) individual video frames can be of poor quality, causing erroneous FR model prediction and 2) the number of images in a probe can be very large, *e.g.*, a probe video in IJB-S may have 500,000 frames. Feature fusion across all frames in the probe is especially crucial if frame-based predictions are unreliable. While prior works [23,37] address the first issue of prediction in low quality images, the large size of probe set was not addressed. Fig. 1



a) Fusion without intra-set relationship

b) Drawbacks of prior works

c) Benefit of feature fusion with large N

Figure 1: a) An illustration of the importance of the intra-set relationship in feature fusion. Without the intra-set relationship, a large weight on a good quality image can still be outweighed by many bad quality images in a probe set. b) We need a framework that can both account for the intra-set relationship of large N probes and handle sequential inputs with order invariance. c) The role of fusion model increases with larger probe size. For our proposed method, CAFace, the relative performance gain over Naïve (simple averaging) method, *i.e.*,  $\frac{\text{CAFace-Naïve}}{\text{Naïve}} * 100\%$ , increases with the probe size acorss four datasets. PFE [44] and CFAN [14] are single-image based and lack intra-set relationship. RSA [28] computes intra-set relationship but unusable for large N.

a) illustrates the problem caused by the absence of proper feature fusion. The contribution of good quality image can be made insignificant in the presence of many other poor quality images in the set.

This paper aims to learn a fusion function that maps an unordered set of N probe features  $\{f_i\}^N$  of the same person to a single fused output f. Note that  $f_i = E(x_i)$  is the feature extracted from the i-th sample in the set, using a fixed feature extractor E. The task of fusing multiple features involves 1) estimating the quality of individual features and 2) modeling the intra-set relationship of the features. Prior feature fusion works utilize either simple average pooling [10, 40], reinforcement learning [29], recurrent models [15] or self-attention [14, 28, 31, 51, 55].

Typically, to compute the intra-set relationship among inputs of an arbitrary size N, one would adopt set-to-set functions such as Multihead Self Attention (MSA) [28,49,51], enabling inputs to propagate information among themselves. The downside of this approach is its computational cost of  $O(N^2)$  which becomes infeasible when N exceeds a few thousand. Also, when the inputs are sequential as in a live video feed, it is nontrivial to model the intra-set relationship except to compute attention over all past frames at each time step. Recurrent methods [15,18] are useful in the sequential inference but their drawback is set order inconsistency, *i.e.*, as the number of sequential steps T increases, the contribution of early frames in a set decreases. Fig. 1 b) contrasts various fusion methods.

A feature fusion framework that can consider both 1) intra-set relationship for a large N and 2) efficient sequential inference is necessary in the real-world unconstrained FR scenarios. Fig. 1 c) shows the average probe sizes of four datasets. IJB-S [21]'s probe size is too large for intra-set attention such as RSA [28] to perform inference with all frames concurrently.

We present a feature fusion framework, Cluster and Aggregate (CAFace), that achieves two abovementioned criteria. It consists of two modules: Cluster Network (CN) and Aggregation Network (AGN). CN makes soft assignments of N features into M fixed number of clusters, i.e.,  $\{f_i\}^N \to \{f'_j\}^M$  where M << N. While N varies from one set to other, M is fixed. AGN combines M clustered features into a single feature f, i.e.,  $\{f'_j\}^M \to f$ . Conceptually, M intermediate cluster features serve as a summarization of N inputs and AGN models the intra-set relationship among  $\{f'_j\}^M$ .

The proposed framework depends on learning global cluster assignments  $\{f_i\}^N \to \{f_j'\}^M$  that are consistent across different probes. Thus, we propose learning shared cluster centers that are *input independent*. These centers govern the clustering assignments. But, it is not obvious which clustering criterion is the best for feature fusion. Thus, we design CN to discover learned clusters with an end-to-end differentiable framework that allows AGN to back-propagate the gradients to CN. The cluster assignments are learned to maximize the FR performance. We also design an input pipeline, Style Input Maker (SIM) that can helps CN perform class (identity) agnostic clustering efficiently.

The purpose of introducing an intermediate stage  $\{f'_j\}^M$  is to facilitate the sequential inference. The key design of CN is to formulate  $\{f'_j\}^M$  as a *linear* combination of  $\{f_i\}^N$ . This guarantees that even when the input sequence of set length N is divided into T smaller batches of set length N',  $\{f'_j\}^M$  can be sequentially updated with batch-order invariance. This is due to our update rule, inspired by

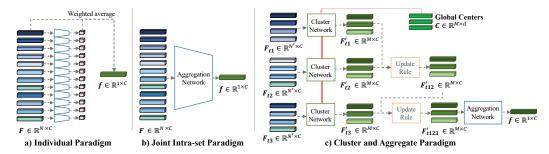


Figure 2: Comparison of feature fusion paradigms. a) In the individual paradigm, each probe sample's weight is determined independently. b) In the intra-set paradigm, the sample weight is determined based on all inputs. However, when N is large or sequential, intra-set calculations become infeasible. c) In the Cluster and Aggregate paradigm, the intermediate representation F' (green) can be updated across batches, allowing for large N intra-set modeling and sequential inference. Sharing universal cluster centers C ensures consistency of F' across batches. Unlike RNN, the update rule is batch-order invariant.

the order invariance property of the averaging operation, as in Eq. 8. When the inputs are sequential, we feed only the new features to CN and update the cached  $\{f_j'\}^M$ . It achieves a similar effect as having used all previous features simultaneously. Fig. 2 shows the contrast with previous approaches. For readability, we will interchange the set notation  $\{f_i\}^N$  with the matrix notation  $F \in \mathbb{R}^{N \times C}$ .

In summary, the contributions of this paper include:

- A novel feature fusion framework for both large N feature fusion and efficient sequential inference. To our knowledge, this is the first approach to utilize linearly combined intermediate clusters to achieve batch-order invariance with intra-set relationship modeling.
- An task-driven clustering mechanism that can discover latent clustering centers that maximize the task performance. In our case, the task is FR. We achieve the task-driven clustering with an assignment algorithm using the global query and decoupled key and value structure.
- We show the superiority of CAFace in unconstrained face recognition on multiple datasets.

#### 2 Related Work

**Feature Fusion (Unordered Set).** The simplest way of feature fusion is to average over a set of features  $\{f_i\}^N$  [10,40]. In this case, the features with larger norms play a bigger role, and it generally works since easy samples tend to show larger norms [37,41]. To learn the weights, CFAN and QAN utilize the self-attention mechanism, a learned weighted averaging mechanism [14,31]. The drawback of these approaches is the lack of an intra-set relationship during the weight calculation process.

Previous works that adopt the intra-set attention mechanism are Non-local Neural network and RSA [28,51]. These works use intermediate feature maps  $U_i$  of size  $\mathbb{R}^{C_M \times H \times W}$  during aggregation because feature maps provide rich and complementary information that can be refined by taking the spatial relationship into account. However, the drawback is in the heavy computation in the attention calculation. For a set of N features maps, an attention module involves making  $(N \times H \times W)^2$  sized affinity map. Our Cluster Network utilizes a compact style vector from SIM and makes  $N^2$  sized affinity map which greatly increases the computation efficiency in attention computation.

DAC [29] and MARN [15] propose RL-based and RNN-based quality estimators, respectively. Yet, they fail to be agnostic to input order, thus unsuitable for modeling long-range dependencies. Our method can split the N inputs into T smaller batches and still achieve batch-order invariance. Lastly, modeling the intra-set relationship with auxiliary context (such as a body) is shown to be helpful [60].

**Video Recognition (Ordered Set).** The feature fusion for recognition has a resemblance to video-based recognition [30, 61], but set inputs cannot always expect the temporal dependencies to be available. Therefore, most video-based approaches for tasks such as action recognition or quality enhancement [2, 3, 24, 33, 39, 45, 58] focus on exploiting the relationship between nearby frames, whereas feature fusion approaches do not define them. In video-based FR, the general trend is to focus more on assessing the quality of individual frames as opposed to exploring the relationship among nearby frames. Some examples of video-based FR utilize n-order statistics [35], affine hulls [8, 19, 56],

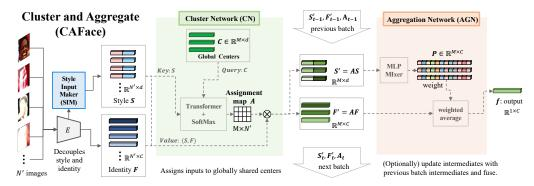


Figure 3: An overview of CAFace with cluster and aggregate paradigm. The task is to fuse a sequence of images to a single feature vector f for face recognition. SIM is responsible for decoupling facial identity features F from image style S that carry information for feature fusion (Sec. 3.1). Cluster Network (CN) calculates the affinity of S to the global centers C and produces an assignment map A. It will be used to map F and S to create fixed size representations F' and S'. Note that F' and S' are linear combinations of raw inputs F, S respectively. This property ensures that the previous and current batch representations can be combined using weighted average, which is order-invariant. Lastly, AGN computes the intra-set relationship of S' to estimate the importance of F' for fusion. For interpretability, AGN produces the weights for averaging F' to obtain f.


SPD matrices [20] and manifolds [17,50]. Recently, probabilistic representation such as PFE [44] gained popularity [1,9,43,44] since the variance in distribution serves as a quality estimation for individual frames. QSub-PM [59] bypassed the need for a single feature by representing a video with a subspace (matrix) and proposing a novel subspace comparison.

Attention Mechanism. Multihead Self Attention (MSA) [49] is a widely adopted set-to-set function that models intra-set relationships via an affinity map. It is also a key component in transformer architectures which outperform CNNs in various vision tasks [7,11,13,27,32,48,57]. The underlying mechanism of MSA which uses the affinity of query and key to update the value is versatile in its application beyond recognition and has led to its usage in memory retrieval and grouping [5,46,54]. The unique property of the proposed Cluster Network is in the linear combination of value assignment which enables batch-order invariance using an incremental average update rule. Unlike MSA which requires concurrent inputs during inference for intra-set relationship, ours can split the inference and establish a connection across batches without decreasing the contribution of early inputs.

### 3 Proposed Approach

The Cluster and Aggregate paradigm seeks to divide the large N inference into partitioned inferences while still obtaining the result as seeing all inputs at the same time. This can be achieved if 1) each partitioned inference can update the intermediate representation with necessary information and 2) the order of inference does not affect the final outcome, so the information in early batches is not forgotten. In essence, the intermediate representation serves as a communication channel across batches. We achieve this by designing a Cluster Network (CN) and Aggregation Network (AGN). Fig. 2 c) shows the proposed paradigm. In this section, we will elaborate on how we obtain the global assignment that is consistent across batches and how the update rule can be batch-order invariant. We formally layout a few assumptions for the Cluster and Aggregate paradigm in the face recognition (FR) task as shown in Fig. 3.

Let  $\{x_i\}^N$  be a set of N facial images from the same person. The task is to produce a single feature vector f from  $\{x_i\}^N$  that is discriminative for the recognition task. We assume that a single image based pretrained face recognition model  $E: x_i \to f_i$  is available following the settings of previous works [14,28,44]. For readability, we will interchange the set notation  $\{f_i\}^N$  with the matrix notation  $F \in \mathbb{R}^{N \times C}$  where  $\{f_i\}^N$  is the input is a set of length N and F simplifies equations. For clarity, we denote N to be the probe size (the number of images in a set) and N' to be the partitioned set size when N is large. During training, we fix the number of images for fusion as N'. Note that the shape of inputs during training would have one more dimension, training batch size B, i.e.  $F \in \mathbb{R}^{B \times N' \times C}$ . Training batch size refers to the number of persons sampled in a mini-batch, different from the number of images per person, N'. We drop the training batch size dimension in equations for brevity.



**Figure 4:** a) Row-SoftMax. The sum across the row should be 1.0. b) Column SoftMax. Each column sums to 1.0. c) Column SoftMax with row normalization (Eq. 3). d) Depiction of how values are assigned to centers when  $\boldsymbol{A}$  is multiplied to  $\boldsymbol{V}$ . The matrix is deliberatly made sparse for visualization but it can be soft-assignments.

#### 3.1 Architecture

Cluster Network (CN). Cluster Network is responsible for mapping inputs  $F \in \mathbb{R}^{N' \times C}$  of variable size N' to  $F' \in \mathbb{R}^{M \times C}$  of a fixed size, M. A natural choice for the architecture would be Transformer [13, 49] as it is a set to set function. However, there are two problems with it. 1) It cannot handle large inputs due to the quadratic complexity of MSA. 2) When the inputs are partitioned and inferred sequentially, the intra-set information across the batch is lost, as MSA computes the affinity within the given inputs. CN solves this problem by modifying Transformer with 1) shared queries and 2) linear value mapping. These changes result in a clustering mechanism.

We first consider the following generic attention equation [49] with query Q, key K and value V.

$$Attn(Q, K, V) = SoftMax_{row} \left(\frac{QW_q (KW_k)^{\mathsf{T}}}{\sqrt{d}}\right) W_v V, \tag{1}$$

where  $W_q$ ,  $W_k$ ,  $W_v$  are learnable weights and d is the channel dimension of K. The row-wise Softmax ensures that the output is the weighted average of all projected values  $W_vV$  for each query index. We modify this to

$$\operatorname{Assign}_{\boldsymbol{C}}(\boldsymbol{K},\boldsymbol{V}) = \operatorname{SoftMax}_{col}\left(\frac{\boldsymbol{C}\boldsymbol{W}_q\left(\boldsymbol{K}\boldsymbol{W}_k\right)^\intercal}{\sqrt{d}}\right)\boldsymbol{V} = \boldsymbol{A}\boldsymbol{V}. \tag{2}$$

First, unlike K and V which are inputs, the query is now a shared learnable parameter C initialized at the beginning of training. Secondly, removing  $W_v$  and the column-wise Softmax ensure that for each query index of C, the output is the (soft) selection of values V. These two modifications result in a learned soft assignment mechanism where C serves as the global shared center. We name the assignment map as A. The difference between A from row and column SoftMax is shown in Fig. 4 a) and b). We then divide A by the weight of samples assigned to each center (row-sum of A) as in

$$\operatorname{Cluster}_{\boldsymbol{C}}(\boldsymbol{K},\boldsymbol{V}) = \frac{\boldsymbol{A}}{\sum_{j} \boldsymbol{A}_{i,j}} \boldsymbol{V}, \qquad \operatorname{CN}(\boldsymbol{K},\boldsymbol{V}) = \operatorname{Cluster}_{\boldsymbol{C}}(\operatorname{Transformer}([\boldsymbol{K},\boldsymbol{C}]),\boldsymbol{V})). \tag{3}$$

Note that  $\operatorname{Cluster}_{\boldsymbol{C}}(\boldsymbol{K},\boldsymbol{V})$  is linear in  $\boldsymbol{V}$ , while the prediction of  $\boldsymbol{A}$  is nonlinear. To further add the nonlinearity of  $\boldsymbol{A}$  to the Cluster Network, we first embed the keys  $\boldsymbol{K}$  with shallow Transformer before clustering. The combined result  $\operatorname{CN}(\cdot)$  is the learned soft assignment of values according to the affinity between keys and global queries. More details on the architecture is provided in Supp.

**Style Input Maker (SIM).** So far, we have discussed the generic Cluster Network algorithm. For face recognition, we still need to decide keys K and values V for feature fusion. It is clear that V should be F, the facial identity features, as it is what we are interested in merging. It is possible to use F for K as well, but K should ideally contain useful information for fusion and be compatible with queries which are the global center C. However,  $f_i$  is optimized to be invariant to any characteristics other than the identity. Thus it lacks input image style which encompasses various image traits such as brightness, contrast, quality, pose, or a domain differences from the training data.

In light of the success of using first and second-order feature statistics as an image style [22, 26, 38], we propose SIM for extracting style information using the intermediate representations of feature extractors. The benefit of modeling keys K in clustering with *style* over using *identity* is shown in Sec. 4.2. We also ablate the benefit of further including feature norm  $||f_i||$  in K as it is sometimes used to approximate the confidence of the prediction [23, 37].

Let  $U_i \in \mathbb{R}^{C_M imes H imes W}$  be the intermediate feature. We capture image style by a style vector  $\gamma_i \in \mathbb{R}^{64}$ 

$$\gamma_i = \text{BatchNorm}(\text{FC}(\text{ReLU}(\text{AvgPool}(\boldsymbol{W}_s \odot \boldsymbol{\Gamma}))))$$
 where  $\boldsymbol{\Gamma} = [\boldsymbol{\mu}_{\text{stv}}, \boldsymbol{\sigma}_{\text{stv}}], \quad \boldsymbol{\mu}_{\text{stv}} = \text{SpatialMean}(\boldsymbol{U}_i), \quad \boldsymbol{\sigma}_{\text{stv}} = \text{SpatialStd}(\boldsymbol{U}_i).$  (4)

A learnable matrix  $W_s \in \mathbb{R}^{C_M \times 2}$  controls the importance of  $\mu_{\text{sty}}$  and  $\sigma_{\text{sty}}$  via element-wise multiplication  $\odot$ . Simply put, SIM is a shallow network on spatial mean and standard deviation of  $U_i$ . One can take  $U_i$  from more than one intermediate locations and in such a case, we concatenate them.

To verify whether the feature norm would further benefit the fusion process, we embed the feature norm  $||f_i||_2$  to a 64-dim vector, following the convention of Sinusoidal conversion [49], which is analogous to the position embeddings in ViT [13]. The norm embedding  $n_i$  is a 64-dim vector and the details can be found in Supp.B. Finally, the output SIM is the concatenation,  $s_i = [\gamma_i, n_i]$  where  $s_i \in \mathbb{R}^d$  and d = 64 + 64 = 128. For readability, we denote the set  $\{s_i\}^{N'} \in \mathbb{R}^{N' \times 128}$  as S.

In summary, we decouple style S and identity F and use S as keys to map

$$F' = CN(key = S, value = F), \quad S' = CN(key = S, value = S),$$
 (5)

which are the intermediates that will be used for subsequent fusion in AGN or stored for sequential inference. We also map S to S' using the same assignment. Fig. 3 shows the overall diagram.

**Aggregation Network (AGN).** The Aggregation Network is responsible for fusing a fixed number of M inputs, F' and S' into a single fused output f with intra-set relationship. We adopt MLP-Mixer [47] as it can efficiently propagate information for the fixed-size input. For interpretability, we predict weights  $P \in \mathbb{R}^{M \times C}$  that combines F' to  $f \in \mathbb{R}^C$ . Specifically, f = AGN(S', F') is

$$f = \sum_{M} P \odot F', \quad P = \text{SoftMax}(\text{MLPMixer}([S', C])),$$
(6)

where [S, C] denotes the concatenation along the channel dimension. The magnitude of P is an interpretable quantity showing the importance of each cluster during fusion. The final output f is a weighted average of F' whose weight is P. The details of MLP-Mixer [47] can be found in Supp.

**Sequential Inference.** A key characteristic of CAFace is its ability to divide the inputs into T-step sequential inference of smaller set length N' when N is large, and still achieve similar results as the concurrent inference. It is possible as the intermediates F' and S' are linear combinations of F, S respectively, although estimating the combination weights A is non-linear. This allows us to formulate the update rule as the incremental weighted average whose innate property is order-invariant.

Consider partitioned inputs  $F_1, ..., F_T$ , with corresponding predicted weights  $A_1, ..., A_T$ . Since by definition (Eq. 5),  $F'_t = A_t F_t / \sum_j^{N'} A_{t,(i,j)}$ , we can write the cumulative intermediate,  $\widehat{F_T}'$  as

$$\widehat{F}_{T}' = \frac{A_{1}F_{1} + \dots + A_{T}F_{T}}{\sum_{j=1}^{N'} \sum_{t=1}^{T} A_{t,(i,j)}}.$$
(7)

This formulation requires storing all inputs of timestep 1, ..., T. We can easily convert this to

$$\widehat{F_T}' = \frac{a_{T-1}\widehat{F}_{T-1}' + \sum_{j=1}^{N'} A_{T,(i,j)} F_T}{a_{T-1} + \sum_{i=1}^{N'} A_{T,(i,j)}}, \quad \text{where} \quad a_{T-1} = \sum_{t=1}^{T-1} \sum_{i=1}^{N'} A_{t-1,(i,j)}$$
(8)

which requires storing only the cumulative row-summed assignment map  $a_{T-1}$  and a cumulative intermediate  $\widehat{F}'_{T-1}$  of the previous time-step. The same logic applies to S' as well. Note that this operation, by design, is invariant to inference order (batch-order) as the final result will always be the total weighted average. However, we do not obtain element-wise permutation invarinace as the prediction of  $A_t$  will change with different inputs. We test the susceptibility to element-wise permutation in Sec. 4.3 and it has minimal impact on the overall performance.

#### 3.2 Loss Function

**Template Loss.** The objective is to make the fused output f be close to the ground truth class center  $f_{GT}$ . The task can be viewed as correctly inferring the true class center in the presence of low quality features  $\{f_i\}^N$ . Here  $f_{GT}$  is dependent on the pretrained feature extractor E and can be either taken from the last FC layer of E or computed using per-subject average of the embeddings  $f_i$  in the training data. Our loss function can be viewed as the cosine distance version of the Center loss [52].

In training, we randomly sample B number of subjects and N' images per subject. Let the superscript in  $\mathbf{F}^{(b)}$  denote the b-th subject. The loss to increase the cosine similarity is,

$$\mathcal{L}_t = \frac{1}{B} \sum_{b=1}^{B} \left( 1 - \operatorname{CosSim} \left( \operatorname{AGN}(\mathbf{S}^{\prime(b)}, \mathbf{F}^{\prime(b)}), \mathbf{f}_{GT}^{(b)} \right) \right). \tag{9}$$




Figure 5: A plot of assignment map  $A \in \mathbb{R}^{4 \times 23}$  (right) and the mean of cluster weights P (left) for samples in IJB-B [53]. For each column in A, the values sum up to 1.0. A shows that 1) high quality images are assigned to clusters 1, 2 and 3, with large mean cluster weights P; low quality images are assigned to cluster 4 with near 0.0 weight. 2) There are variations among clusters 1, 2 and 3 as to which images have more influence, e.g., cluster 3 focuses on relatively blurred or occluded images.

**Set Permutation Consistency Loss.** The Cluster And Aggregate paradigm achieves batch-wise order invariance by formulation, but it does not achieve element-wise permutation invariance, as noted in Sec. 3.1. Therefore, we explore the element-wise permutation's added benefit using an additional loss function. Thus, the set permutation consistency loss  $\mathcal{L}_p$  is

$$\mathcal{L}_{p} = \frac{1}{B} \sum_{b=1}^{B} \left( 1 - \operatorname{CosSim} \left( \operatorname{AGN}(\mathbf{S}^{\prime(b)}, \mathbf{F}^{\prime(b)}), \operatorname{AGN}(\widehat{\mathbf{S}_{T}}^{\prime(b)}, \widehat{\mathbf{F}_{T}}^{\prime(b)}) \right) \right). \tag{10}$$

It lets the splitted inference outcome similar to the concurrent inference. Sec. 4.2 shows the benefit of  $\mathcal{L}_p$  but it is small, meaning the batch-order invariance from model design is already powerful. The final loss is

$$\mathcal{L} = \mathcal{L}_t + \lambda_p \mathcal{L}_p. \tag{11}$$

where  $\lambda_p$  is the scaling terms for  $\mathcal{L}_p$  respectively.

### 4 Experiments

#### 4.1 Datasets and Implementation Details

We use WebFace4M [62] as our training dataset. It is a large-scale dataset with 4.2M facial images from 205,990 identities. The single image based pretrained face recognition model E has been trained with the whole training dataset. To train the aggregation module, we use its randomly sampled subset, consisting of 813,482 images from 10,000 identities. We do not use VGG-2 [6] or MS1MV2 [12,16] as they were withheld by their distributors due to privacy and other issues.

For the pretrained face recognition model E, we use the IResNet-101, trained with ArcFace loss [12]. Since the performance of the aggregation depends on the quality of E, we set E to be the same for all experiments. E produces an embedding vector  $\mathbf{f}_i \in \mathbb{R}^{512}$  for each image. To offer variations in the training data features, we randomly augment the dataset with cropping, blurring, and photometric augmentations. The training hyper-parameters such as optimizers are detailed in Supp.A.

We test on IJB-B [53], IJB-C [36] and IJB-S [21] datasets. IJB-B is a widely used FR test set containing both high-quality images and low-quality videos of celebrities (see Fig. 5 for examples). IJB-C is an updated version of IJB-B with more complex motions in the video. IJB-S is a surveillance video dataset, benchmarking extremely low-quality image/video face recognition. The probe and gallery set size can exceed 500,000. Within the set, there are many low-quality images, making IJB-S very challenging and suitable for measuring the feature fusion framework (see Fig. 6 for examples).

For IJB-S, we use protocols, Surv.-to-Single, Surv.-to-Booking and Surv.-to-Surv. The first/second word in the protocol refers to the probe/gallery image source. Surv. is the surveillance video, 'Single' is the frontal high-quality enrollment image and 'Booking' refers to the 7 high-quality enrollment images. For the ablation study, Sec. 4.2, we report the average of all 9 metrics listed in Tab. 4.

#### 4.2 Ablation and Analysis

Effect of Different Style Input. In Tab. 1, we ablate the efficacy of various components in SIM which prepares the input for CN. The table shows that using  $f_i$  for clustering is harmful to performance and increases the no. of parameters for CN. It also shows that using the additional norm embedding  $n_i$  along with  $s_i$  produces the best results for IJB-B and IJB-S datasets. However, the margin is small, so simply using  $s_i$  would suffice for the setting that requires faster computation.

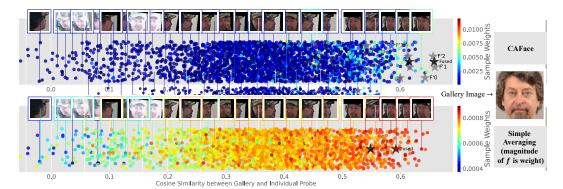


Figure 6: A plot of similarity of fused probe vs gallery. The circles represent individual probe images in IJB-S. The colors represent the contribution of each image during fusion. (top: CAFace, bottom: averaging). The x-axis is the cosine similarity with the gallery feature (closer to right: better the match). The black star represents the fused feature. For CAFace, we also plot 4 intermediate features F' that go into AGN. (1) Compared to averaging scheme, in CAFace, only a select few are contributing to fusion (few red). Since most samples are low quality, a sparse selection of samples lead to better result. (2) Note that, out of 4 intermediates,  $F'_3$  falls behind others. It is because CN tends to assign bad quality samples to one cluster, e,g,  $C_3$ . More examples can be found in Supp.

**Table 1:** Ablation of varied inputs, loss functions and the number of centers.

$m{f}_i$	$oldsymbol{s}_i$	$oldsymbol{n}_i$	# of Centers (M)	$ \mathcal{L}_p $	# of Params	IJB-B (TAR@FAR=1e-3)	IJB-B (TAR@FAR=1e-4)	IJB-S (AVG)
<b>√</b>	<b>√</b>	<b>√</b>		<b>√</b>	16.28M	96.11	94.38	53.83
×	✓	×	4	✓	0.25M	96.81	95.53	57.42
×	$\checkmark$	<b>1</b>		<b>√</b>	0.79M	96.91	95.53	57.55
X	<b>√</b>	<b>√</b>	1	<b>V</b>	0.79M	96.91	95.53	57.55
×	✓	✓	4	×	0.79W	96.86	95.52	57.36
X	<b>√</b>	<b>√</b>	1	<b>√</b>	0.7860M	96.10	94.31	53.87
×	✓	✓	2	✓	0.7862M	96.88	95.52	57.11
×	✓	✓	4	✓	0.7865M	96.91	95.53	57.55
×	✓	✓	8	✓	0.7874M	96.90	95.61	57.33
		Naive	Average Fusion		0	96.10	94.30	54.12

**Effect of**  $\mathcal{L}_p$ . As noted in Sec. 3.2, we further propose to constrain the set permutation consistency with the additional loss  $\mathcal{L}_p$ . The ablation between  $\lambda_p = 0$  and  $\lambda_p = 1$  is shown in Tab. 1.

Effect of Number of Clusters. In Tab. 1, the effect of the number of clusters M is shown. The IJB-S performance peaks when M=4. When M=2, the summary representations F' and S' have only two assignment options where one cluster takes the poor quality images with low weights. The behavior could be interpreted as performing an outlier detection, which is powerful enough to give high performance. When M>2, F' and S' have the capacity to store richer history of previous frames which would be beneficial in sequential inference. IJB-S has large N probes which require dividing the inference into batches. Higher IJB-S performance when M=4 indicates that the freedom to assign samples to different clusters is important in the sequential setting. A similar phenomenon is observed

in Fig. 7. The performance gap widens for M=2 as we reduce the batch size to make more sequential steps in inference.

Weight Visualizations. An example of clustering assignments when M=4 could be viewed in Figs. 5 and 6. Fig. 5 shows how samples are soft-assigned to different clusters along with the weight estimation. The cluster weight is calculated by averaging along 512 dimensions of  $P \in \mathbb{R}^{M \times 512}$ . Note that each column sums to 1 but F' and S' are calculated by averaging each row. Thus, the relative contribution of samples in each row is important. Fig. 6 shows the actual contribution of each sample during fusion. The contribution can be calculated by multiplying the magnitudes of A and P. Note that in the presence of many poor quality images, selecting a few good ones is very important and the sample weight of our method can effectively select a subset of samples during fusion.

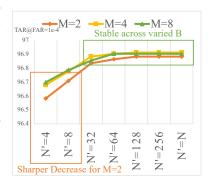


Figure 7: A plot of IJB-B performance of CAFace with varied temporal batch size N' for models with different numbers of clusters M.

Table 2: A performance comparison of recent methods on the IJB-B [53] dataset.

Method	# of Params	Intra-set Att	Seq. Inference	FPS ↑	TAR@FAR=1e-3 ↑	TAR@FAR=1e-4↑	TAR@FAR=1e-5↑
Average	0	×	<b>√</b>	-	96.10	94.30	89.53
PFE [44]	13.37M	×	✓	360.1×	96.37	94.82	91.02
CFAN [14]	12.85M	×	✓	$554.1 \times$	96.43	94.83	91.10
RSA [28]	2.62M	✓	×	3.1×	96.41	95.00	91.22
CAFace	0.79M	✓	✓	64.4×	96.91	95.53	92.29

**Table 3:** A performance comparison of recent methods on the IJB-C [25] dataset. CAFace achieves the best result in IJB-C dataset. We also compare two different backbones ArcFace [12] and AdaFace [23].

IJB-C [36]	Dataset	Backbone E	TAR@FAR=1e-3	TAR@FAR=1e-4	TAR@FAR=1e-5
Naive Average	WebFace4M [62]	IResNet101+ArcFace [12]	97.30	95.78	92.60
PFE [44]	WebFace4M [62]	IResNet101+ArcFace [12]	97.53	96.33	94.16
CFAN [14]	WebFace4M [62]	IResNet101+ArcFace [12]	97.55	96.45	94.40
RSA [28]	WebFace4M [62]	IResNet101+ArcFace [12]	97.49	96.49	94.58
CAFace	WebFace4M [62]	IResNet101+ArcFace [12]	97.99	97.15	95.78
Naive Average	WebFace4M [62]	IResNet101+AdaFace [23]	97.63	96.42	94.47
CAFace	WebFace4M [62]	IResNet101+AdaFace [23]	98.08	97.30	95.96

**Table 4:** A performance comparison of recent methods on the IJB-S [21] dataset.

Method	Surveillance-to-Single			Surveillance-to-Booking			Surveillance-to-Surveillance		
Method	Rank-1	Rank-5	1%	Rank-1	Rank-5	1%	Rank-1	Rank-5	1%
Naive Average	69.26	74.31	57.06	70.32	75.16	56.89	32.13	46.67	5.32
PFE [44]	69.50	74.39	57.51	70.53	75.29	57.98	32.27	46.70	5.41
CFAN [14]	70.00	74.58	57.93	70.90	75.58	58.09	31.66	45.59	5.79
RSA [28]	63.04	67.33	51.62	63.54	68.23	51.89	16.82	31.80	0.75
CAFace	71.61	76.43	62.21	72.72	77.41	62.68	36.51	49.59	8.78
CAFace (Random Order)	71.65	76.37	62.27	72.77	77.37	62.70	36.43	49.40	8.89
CArace (Kandom Order)	$\pm 0.05$	$\pm 0.04$	$\pm 0.11$	$\pm 0.04$	$\pm 0.03$	$\pm 0.06$	$\pm 0.08$	$\pm 0.05$	$\pm 0.03$

### 4.3 Comparison with SoTA methods

To compare with prior feature aggregation methods, we use the same feature extractor E as in Sec. 4.1, for a fair comparison. Average is the conventional embedding  $f_i$  averaging scheme that is adopted in the absence of a learned aggregation model. It is equivalent to the stand-alone ArcFace model performance. The rest of the methods learn an additional network for fusing the set of features.

In Tab. 2, we show the performance of various feature fusion methods on IJB-B. CAFace achieves a large performance gain in all TAR@FAR metrics. CFAN [14] and PFE [44] do not use any intra-set relationship, as they learn to predict the confidence of a single image. RSA [28] calculates intra-set attention of feature maps, which is computationally costly and incapable of sequential inference. CAFace obtains the best results with the least number of parameters. In Tab. 3, the performance in IJB-C dataset is also shown with the similar observation as in IJB-B. We also include an additional backbone, AdaFace [23] to highlight how CAFace can work across different backbones. More performance comparisons can be found in Supp.C.

In Tab. 4, we compare feature aggregation models in the IJB-S dataset that has large N low quality images/videos in probes. RSA [28] cannot load all images in the probes concurrently for large N. As an alternative, we divide the probes into a manageable size of N'=256 and average the results. Since RSA does not have a sequential update mechanism, dividing large N probes reduces the performance, which shows why the sequential capacity is important. CAFace also divides the probes image into batch size of N'=256 images yet achieves a large margin improvement in IJB-S. It shows that our two-stage mechanism is very effective in the large N setting. Particularly, the performance gain in the hardest protocol, Surveillance to Surveillance, is the largest. We also randomly shuffle images within the probes 5 times and measure the mean and std. of the performance in the last row. The result shows that our model is robust to input ordering. We also include an experiment on a high quality image dataset, IJB-A [25], in Supp.C, and note that the performance gain with feature fusion is negligible. As noted in Fig. 1 c), the improvement over the baseline (averaging) goes up with the increased number of images in the probe, which highlights the importance of large N scalability.

#### 4.4 Resource and Computation Efficiency

Since CAFace is build on top of a single image feature extractor E, we show the relative FPS of CAFace with respect to the FPS of E in Tab. 2. The relative FPS reported in Tab. 2 is computed with the input sequence length N=256. It shows that the single image based quality estimation methods,

**Table 5:** A table of relative FPS of the fusion model with respect to the FPS of the backbone. We compare various fusion models with varied input size N. As N increases, it requires more GPU memory as well. Max N in the second column refers to the maximum number of images that can be in a set without causing the out of memory error (OOM). The third to the seventh columns represent the relative FPS under different set length N. The higher the relative FPS, the faster the fusion method.

	Max N	N = 16	N = 32	N = 64	N = 256	N = 512
PFE	115, 200	21.8x	44.1x	86.3x	360.1x	2133.6x
CFAN	115,200	82.6x	158.7x	268.8x	544.1x	664.2x
CAFace	12,000	4.2x	8.2x	16.4x	<b>64.4</b> x	<b>129.3</b> x
RSA	384	6.9x	13.1x	9.2x	3.1x	OOM

PFE and CFAN are the fastest. And RSA with intra-set attention is the slowest. CAFace can achieve a relatively good speed and obtain the best performance.

Another aspect of computation requirement is GPU memory usage. In the second column of Tab. 5, we show the maximum sequence length N that each method can take simultaneously to perform the feature fusion. It shows that RSA with the inner-set attention cannot handle a sequence length N larger than 384. This is a drawback that prevents the method from fusing large N features. On the other hand, CAFace can take a large N sequence upto 12,000 simultaneously. Note that for the sequence length larger than this can still be handled because CAFace has a sequential inference scheme as described in Sec. 3.1. In other words, we can divide the input into smaller set size N', and the intermediate representation is updated to account for all elements in a set. Tab. 5 also shows the relative FPS of the fusion model compared to the backbone FPS under different sequence lengths N. The details on the experiment setting can be found in the Supp.D.

#### 5 Conclusions

We address the two problems arising from the feature fusion of large N inputs, a common scenario in unconstrained FR. With large N features, modeling intra-set relationships with attention mechanisms are prohibitive due to computational constraints while sequential inference suffers from the reduced contribution of early frames. In this work, we explore the possibility of dividing N inputs into T smaller unordered batches whose inference result is the same as concurrent N inference. To this end, we introduce a two-stage cluster and aggregate paradigm. The clustering stage, inspired by order-invariance of incremental mean operation, is designed to linearly combine N inputs to M global cluster centers, whose assignment is invariant to the batch-order. The aggregation stage efficiently produces a fused output from M clustered features, while utilizing the intra-set relationship. We show our proposed CAFace outperforms baselines on unconstrained face datasets such as IJB-B and IJB-S.

**Limitations.** Cluster and Aggregate is a feature fusion framework that learns the weights of individual inputs, given a fixed feature extractor E. Weight estimation, in other words, is an *interpolation* among the given set of features which is a double-edged sword, as it gives the interpretability, but is not capable of *extrapolation*. Therefore, when the given feature extractor E is sub-optimal, it could be favorable to relax the constraint and let the model extrapolate for better performance.

**Potential Negative Societal Impacts.** We believe that the machine learning community as a whole should strive to minimize the negative societal impacts. Large scale face recognition training datasets inevitably comprise web-crawled images which are without formal consent, or IRB review. We refrained from using any dataset withdrawn by its creators such as VGG-2 [6] or MS1MV2 [16] to avoid any known copyright issues. We hope that the FR community can collectively move toward collecting datasets with informed consent, fostering R&D without societal concern.

**Acknowledgments.** This research is based upon work supported in part by the Office of the Director of National Intelligence (ODNI), Intelligence Advanced Research Projects Activity (IARPA), via 2022-21102100004. The views and conclusions contained herein are those of the authors and should not be interpreted as necessarily representing the official policies, either expressed or implied, of ODNI, IARPA, or the U.S. Government. The U.S. Government is authorized to reproduce and distribute reprints for governmental purposes notwithstanding any copyright annotation therein.

#### References

- [1] Ognjen Arandjelovic, Gregory Shakhnarovich, John Fisher, Roberto Cipolla, and Trevor Darrell. Face recognition with image sets using manifold density divergence. In CVPR, 2005. 4
- [2] Anurag Arnab, Mostafa Dehghani, Georg Heigold, Chen Sun, Mario Lučić, and Cordelia Schmid. Vivit: A video vision transformer. In ICCV, 2021. 3
- [3] Gedas Bertasius, Heng Wang, and Lorenzo Torresani. Is space-time attention all you need for video understanding. In ICML, 2021. 3
- [4] Lacey Best-Rowden, Hu Han, Charles Otto, Brendan F Klare, and Anil K Jain. Unconstrained face recognition: Identifying a person of interest from a media collection. *TIFS*, 2014. 1
- [5] Mikhail S Burtsev, Yuri Kuratov, Anton Peganov, and Grigory V Sapunov. Memory transformer. arXiv preprint arXiv:2006.11527, 2020. 4
- [6] Qiong Cao, Li Shen, Weidi Xie, Omkar M Parkhi, and Andrew Zisserman. VGGFace2: A dataset for recognising faces across pose and age. In FG, 2018. 7, 10, 2
- [7] Nicolas Carion, Francisco Massa, Gabriel Synnaeve, Nicolas Usunier, Alexander Kirillov, and Sergey Zagoruyko. End-to-end object detection with transformers. In ECCV, 2020. 4
- [8] Hakan Cevikalp and Bill Triggs. Face recognition based on image sets. In CVPR, 2010. 3
- [9] Jie Chang, Zhonghao Lan, Changmao Cheng, and Yichen Wei. Data uncertainty learning in face recognition. In CVPR, 2020. 4
- [10] Jun-Cheng Chen, Rajeev Ranjan, Amit Kumar, Ching-Hui Chen, Vishal M Patel, and Rama Chellappa. An end-to-end system for unconstrained face verification with deep convolutional neural networks. In *ICCVW*, 2015. 2, 3
- [11] Xiangxiang Chu, Zhi Tian, Bo Zhang, Xinlong Wang, Xiaolin Wei, Huaxia Xia, and Chunhua Shen. Conditional positional encodings for vision transformers. arXiv preprint arXiv:2102.10882, 2021. 4
- [12] Jiankang Deng, Jia Guo, Niannan Xue, and Stefanos Zafeiriou. ArcFace: Additive angular margin loss for deep face recognition. In CVPR, 2019. 7, 9, 1, 2, 3
- [13] Alexey Dosovitskiy, Lucas Beyer, Alexander Kolesnikov, Dirk Weissenborn, Xiaohua Zhai, Thomas Unterthiner, Mostafa Dehghani, Matthias Minderer, Georg Heigold, Sylvain Gelly, et al. An image is worth 16x16 words: Transformers for image recognition at scale. In *ICLR*, 2021. 4, 5, 6
- [14] Sixue Gong, Yichu Shi, Nathan D Kalka, and Anil K Jain. Video face recognition: Component-wise feature aggregation network (C-Fan). In *ICB*, 2019. 2, 3, 4, 9
- [15] Sixue Gong, Yichun Shi, and Anil Jain. Low quality video face recognition: Multi-mode aggregation recurrent network (MARN). In ICCVW, 2019. 2, 3
- [16] Yandong Guo, Lei Zhang, Yuxiao Hu, Xiaodong He, and Jianfeng Gao. MS-Celeb-1M: A dataset and benchmark for large-scale face recognition. In ECCV, 2016. 7, 10
- [17] Mehrtash T Harandi, Conrad Sanderson, Sareh Shirazi, and Brian C Lovell. Graph embedding discriminant analysis on grassmannian manifolds for improved image set matching. In CVPR, 2011. 4
- [18] Sepp Hochreiter and Jürgen Schmidhuber. Long short-term memory. Neural Computation, 1997. 2
- [19] Yiqun Hu, Ajmal S Mian, and Robyn Owens. Sparse approximated nearest points for image set classification. In CVPR, 2011. 3
- [20] Zhiwu Huang, Ruiping Wang, Shiguang Shan, Xianqiu Li, and Xilin Chen. Log-euclidean metric learning on symmetric positive definite manifold with application to image set classification. In ICML, 2015. 4
- [21] Nathan D Kalka, Brianna Maze, James A Duncan, Kevin O'Connor, Stephen Elliott, Kaleb Hebert, Julia Bryan, and Anil K Jain. IJB—S: IARPA Janus Surveillance Video Benchmark. In BTAS, 2018. 1, 2, 7, 9
- [22] Tero Karras, Samuli Laine, and Timo Aila. A style-based generator architecture for generative adversarial networks. In CVPR, 2019. 5
- [23] Minchul Kim, Anil K Jain, and Xiaoming Liu. AdaFace: Quality adaptive margin for face recognition. In CVPR, 2022. 1, 5, 9, 2
- [24] Tae Hyun Kim, Mehdi SM Sajjadi, Michael Hirsch, and Bernhard Scholkopf. Spatio-temporal transformer network for video restoration. In ECCV, 2018. 3
- [25] Brendan F Klare, Ben Klein, Emma Taborsky, Austin Blanton, Jordan Cheney, Kristen Allen, Patrick Grother, Alan Mah, and Anil K Jain. Pushing the frontiers of unconstrained face detection and recognition: IARPA Janus Benchmark-A. In CVPR, 2015. 9, 2
- [26] HyunJae Lee, Hyo-Eun Kim, and Hyeonseob Nam. Srm: A style-based recalibration module for convolutional neural networks. In ICCV, 2019. 5

- [27] Jingyun Liang, Jiezhang Cao, Guolei Sun, Kai Zhang, Luc Van Gool, and Radu Timofte. Swinir: Image restoration using swin transformer. In ICCV, 2021. 4
- [28] Xiaofeng Liu, Zhenhua Guo, Site Li, Lingsheng Kong, Ping Jia, Jane You, and BVK Kumar. Permutation-invariant feature restructuring for correlation-aware image set-based recognition. In *ICCV*, 2019. 2, 3, 4, 9
- [29] Xiaofeng Liu, BVK Kumar, Chao Yang, Qingming Tang, and Jane You. Dependency-aware attention control for unconstrained face recognition with image sets. In ECCV, 2018. 2, 3
- [30] Xiaoming Liu and Tsuhan Chen. Video-based face recognition using adaptive hidden markov models. In CVPR, 2003. 3
- [31] Yu Liu, Junjie Yan, and Wanli Ouyang. Quality aware network for set to set recognition. In *CVPR*, 2017.
- [32] Ze Liu, Yutong Lin, Yue Cao, Han Hu, Yixuan Wei, Zheng Zhang, Stephen Lin, and Baining Guo. Swin transformer: Hierarchical vision transformer using shifted windows. In *ICCV*, 2021. 4
- [33] Ze Liu, Jia Ning, Yue Cao, Yixuan Wei, Zheng Zhang, Stephen Lin, and Han Hu. Video swin transformer. arXiv preprint arXiv:2106.13230, 2021. 3
- [34] Ilya Loshchilov and Frank Hutter. Decoupled weight decay regularization. arXiv preprint arXiv:1711.05101, 2017.
- [35] Jiwen Lu, Gang Wang, and Pierre Moulin. Image set classification using holistic multiple order statistics features and localized multi-kernel metric learning. In *ICCV*, 2013. 3
- [36] Brianna Maze, Jocelyn Adams, James A Duncan, Nathan Kalka, Tim Miller, Charles Otto, Anil K Jain, W Tyler Niggel, Janet Anderson, Jordan Cheney, and Patrick Grother. IARPA Janus Benchmark-C: Face dataset and protocol. In *ICB*, 2018. 7, 9, 2
- [37] Qiang Meng, Shichao Zhao, Zhida Huang, and Feng Zhou. MagFace: A universal representation for face recognition and quality assessment. In *CVPR*, 2021. 1, 3, 5
- [38] Hyeonseob Nam, HyunJae Lee, Jongchan Park, Wonjun Yoon, and Donggeun Yoo. Reducing domain gap by reducing style bias. In CVPR, 2021. 5
- [39] Daniel Neimark, Omri Bar, Maya Zohar, and Dotan Asselmann. Video transformer network. In ICCV, 2021. 3
- [40] Omkar M Parkhi, Andrea Vedaldi, and Andrew Zisserman. Deep face recognition. In BMVC, 2015. 2, 3
- [41] Rajeev Ranjan, Carlos D Castillo, and Rama Chellappa. L2-constrained softmax loss for discriminative face verification. *arXiv preprint arXiv:1703.09507*, 2017. 3
- [42] Syed A Rizvi, P Jonathon Phillips, and Hyeonjoon Moon. The FERET verification testing protocol for face recognition algorithms. In *FG*, 1998. 1
- [43] Gregory Shakhnarovich, John W Fisher, and Trevor Darrell. Face recognition from long-term observations. In ECCV, 2002. 4
- [44] Yichun Shi and Anil K Jain. Probabilistic face embeddings. In ICCV, 2019. 2, 4, 9, 3
- [45] Ying Tai, Yicong Liang, Xiaoming Liu, Lei Duan, Jilin Li, Chengjie Wang, Feiyue Huang, and Yu Chen. Towards highly accurate and stable face alignment for high-resolution videos. In *AAAI*, 2019. 3
- [46] Yi Tay, Vinh Q Tran, Mostafa Dehghani, Jianmo Ni, Dara Bahri, Harsh Mehta, Zhen Qin, Kai Hui, Zhe Zhao, Jai Gupta, et al. Transformer memory as a differentiable search index. In *NeurIPS*, 2022. 4
- [47] Ilya O Tolstikhin, Neil Houlsby, Alexander Kolesnikov, Lucas Beyer, Xiaohua Zhai, Thomas Unterthiner, Jessica Yung, Andreas Steiner, Daniel Keysers, Jakob Uszkoreit, et al. Mlp-mixer: An all-mlp architecture for vision. In *NeurIPS*, 2021. 6
- [48] Hugo Touvron, Matthieu Cord, Matthijs Douze, Francisco Massa, Alexandre Sablayrolles, and Hervé Jégou. Training data-efficient image transformers & distillation through attention. In *ICML*, 2021. 4
- [49] Ashish Vaswani, Noam Shazeer, Niki Parmar, Jakob Uszkoreit, Llion Jones, Aidan N Gomez, Łukasz Kaiser, and Illia Polosukhin. Attention is all you need. In *NeurIPS*, 2017. 2, 4, 5, 6, 1
- [50] Ruiping Wang, Shiguang Shan, Xilin Chen, and Wen Gao. Manifold-manifold distance with application to face recognition based on image set. In CVPR, 2008. 4
- [51] Xiaolong Wang, Ross Girshick, Abhinav Gupta, and Kaiming He. Non-local neural networks. In CVPR, 2018. 2, 3
- [52] Yandong Wen, Kaipeng Zhang, Zhifeng Li, and Yu Qiao. A discriminative feature learning approach for deep face recognition. In ECCV, 2016. 6

- [53] Cameron Whitelam, Emma Taborsky, Austin Blanton, Brianna Maze, Jocelyn Adams, Tim Miller, Nathan Kalka, Anil K Jain, James A Duncan, Kristen Allen, et al. IARPA Janus Benchmark-B face dataset. In CVPRW, 2017. 7, 9, 2, 4
- [54] Jiarui Xu, Shalini De Mello, Sifei Liu, Wonmin Byeon, Thomas Breuel, Jan Kautz, and Xiaolong Wang. GroupViT: Semantic segmentation emerges from text supervision. In CVPR, 2022. 4
- [55] Jiaolong Yang, Peiran Ren, Dongqing Zhang, Dong Chen, Fang Wen, Hongdong Li, and Gang Hua. Neural aggregation network for video face recognition. In CVPR, 2017.
- [56] Meng Yang, Pengfei Zhu, Luc Van Gool, and Lei Zhang. Face recognition based on regularized nearest points between image sets. In FG, 2013. 3
- [57] Li Yuan, Yunpeng Chen, Tao Wang, Weihao Yu, Yujun Shi, Zi-Hang Jiang, Francis EH Tay, Jiashi Feng, and Shuicheng Yan. Tokens-to-token vit: Training vision transformers from scratch on imagenet. In *ICCV*, 2021. 4
- [58] Yanyi Zhang, Xinyu Li, Chunhui Liu, Bing Shuai, Yi Zhu, Biagio Brattoli, Hao Chen, Ivan Marsic, and Joseph Tighe. Vidtr: Video transformer without convolutions. In *ICCV*, 2021. 3
- [59] Jingxiao Zheng, Rajeev Ranjan, Ching-Hui Chen, Jun-Cheng Chen, Carlos D Castillo, and Rama Chellappa. An automatic system for unconstrained video-based face recognition. *IEEE Transactions on Biometrics, Behavior, and Identity Science*, 2(3):194–209, 2020.
- [60] Jingxiao Zheng, Ruichi Yu, Jun-Cheng Chen, Boyu Lu, Carlos D Castillo, and Rama Chellappa. Uncertainty modeling of contextual-connections between tracklets for unconstrained video-based face recognition. In Proceedings of the IEEE/CVF International Conference on Computer Vision, pages 703–712, 2019.
- [61] Shaohua Zhou, Volker Krueger, and Rama Chellappa. Probabilistic recognition of human faces from video. CVIU, 91(1-2):214–245, 2003. 3
- [62] Zheng Zhu, Guan Huang, Jiankang Deng, Yun Ye, Junjie Huang, Xinze Chen, Jiagang Zhu, Tian Yang, Jiwen Lu, Dalong Du, et al. WebFace260M: A benchmark unveiling the power of million-scale deep face recognition. In CVPR, 2021. 7, 9, 1, 2

## AdaFace: Quality Adaptive Margin for Face Recognition Supplementary Material

### **A** Implementation Details

To train the fusion network F which is comprised of SIM, CN and AGN, we set the batch size to be 512. We take the pretrained model E, which is IResNet-101 [12], trained on WebFace4M [62] with ArcFace loss [12] and freeze it without further tuning. For training CAFace, the number of images per identity N is randomly chosen between 2 and 16 during each step of training, and we take two sets per identity. The intermediate feature for the Style Input Component (SIM) is taken from the block 3 and 4 of the IResNet-101. The number of clusters in CN is varied in the ablation studies and fixed to be 4 for subsequent experiments. The number of layers L in CN is equal to 2.

We train the whole network end-to-end for 10 epochs with an AdamW optimizer [34]. The learning rate is set to 1e-3 and decayed by 1/10 at epochs 6 and 9. The weight decay is set to 5e-4. For the loss term, we use  $\lambda_t=1.0$  and  $\lambda_p=1.0$  while the efficacy of  $\lambda_p=1.0$  is ablated with  $\lambda_p=0.0$  in the ablation studies. For  $\mathbf{f}_{GT}^{(p)}$ , we take the feature embeddings  $\mathbf{f}_i$  extracted from E for each labeled image in the training data, and average them per identity, with a flip augmentation.

### **B** Norm Embedding

For an embedding vector  $f_i$ , the norm is a model dependent quantity, we L2 normalize the feature norm using batch statistics  $\mu_f$  and  $\sigma_f$  and convert it to a bounded integer between [-qk, qk).

$$\widehat{\|\mathbf{f}_i\|} = \left\lfloor \left( q * \left( \left\lfloor \frac{\|\mathbf{f}_i\| - \mu_f}{\sigma_f} \right\rceil_{-k}^k \right) \right) \right\rfloor. \tag{1}$$

Two hyper-parameters, q and k controll the concentration of the  $\|\widehat{f_i}\|$  distribution and  $\|\cdot\|_{-k}^k$  refers to clipping the value between -k and k.  $\|\cdot\|$  refers to the floor operation to convert the quantity to an integer. Following the convention of Sinusoidal position embedding in [49], we let

$$n_t(2t) = \sin(\|\widehat{f_t}\|/10000^{\frac{2t}{c}}), \quad n_t(2t+1) = \cos(\|\widehat{f_t}\|/10000^{\frac{2t}{c}}),$$
 (2)

where t is the channel index and c is the dimension of the norm embedding. The resulting  $n_i \in \mathbb{R}^c$  is a 64-dim vector in our experiments.

### C Additional Performance Results

In this section, we provide additional performance results from IJB-A [25], IJB-B [53], IJB-C [36] and IJB-S [21] dataset with additional backbones.

**Table 1:** A performance comparison of recent methods on the IJB-A [25] dataset. The  $\pm$  sign refers to the standard devidation calculated from the official 10-fold cross validation splits from the dataset. For recent SoTA backbone models, the performance is saturated above 98.5.

IJB-A [25]	Dataset	Backbone $E$	TAR@FAR=0.001	TAR@FAR=0.01
Naive Average	VGGFace2(3.3M) [6]	ResNet50	$89.5 \pm 1.9$	$95.0 \pm 0.5$
QAN [31]	VGGFace2(3.3M) [6]	CNN256	$89.3 \pm 3.9$	$94.2 \pm 1.5$
NAN [55]	3M Web Crawl [55]	GoogleNet	$88.1 \pm 1.1$	$94.1 \pm 0.8$
RSA [28]	VGGFace2(3.3M) [6]	ResNet50	$94.3 \pm 0.8$	$97.6 \pm 0.6$
Naive Average	WebFace4M [62]	IResNet101+ArcFace [12]	$98.5 \pm 0.6$	$99.1 \pm 0.2$
PFE [44]	WebFace4M [62]	IResNet101+ArcFace [12]	$98.5 \pm 0.6$	$99.1 \pm 0.2$
CFAN [14]	WebFace4M [62]	IResNet101+ArcFace [12]	$98.5 \pm 0.5$	$99.2 \pm 0.2$
RSA [28]	WebFace4M [62]	IResNet101+ArcFace [12]	$98.6 \pm 0.5$	$99.1 \pm 0.2$
CAFace	WebFace4M [62]	IResNet101+ArcFace [12]	$98.7 \pm 0.4$	$99.2 \pm 0.2$

**Table 2:** A performance comparison of recent methods on the IJB-C [25] dataset. CAFace achieves the best result in IJB-C dataset. We also compare two different backbones ArcFace [12] and AdaFace [23] (CVPR'22). The performance gain is observed in both backbones.

IJB-C [36]	Dataset	Dataset Backbone E		TAR@FAR=1e-4	TAR@FAR=1e-5
Naive Average	WebFace4M [62]	IResNet101+ArcFace [12]	97.30	95.78	92.60
PFE [44]	WebFace4M [62]	IResNet101+ArcFace [12]	97.53	96.33	94.16
CFAN [14]	WebFace4M [62]	IResNet101+ArcFace [12]	97.55	96.45	94.40
RSA [28]	WebFace4M [62]	IResNet101+ArcFace [12]	97.49	96.49	94.58
CAFace	WebFace4M [62]	IResNet101+ArcFace [12]	97.99	97.15	95.78
Naive Average	WebFace4M [62]	IResNet101+AdaFace [23]	97.63	96.42	94.47
CAFace	WebFace4M [62]	IResNet101+AdaFace [23]	98.08	97.30	95.96

**Table 3:** An additional performance on the IJB-B [25] dataset. We compare two different backbones ArcFace [12] and AdaFace [23] (CVPR'22).

IJB-B [53]	Dataset	Dataset Backbone E		TAR@FAR=1e-4	TAR@FAR=1e-5	
Naive Average	WebFace4M [62]	IResNet101+ArcFace [12]	96.1	94.30	89.53	
CAFace	WebFace4M [62]	IResNet101+ArcFace [12]	96.91	95.53	92.29	
Naive Average	WebFace4M [62]	IResNet101+AdaFace [23]	96.66	94.84	90.86	
CAFace	WebFace4M [62]	IResNet101+AdaFace [23]	96.97	95.78	92.78	

**Table 4:** An additional performance result on IJB-S [21] dataset with two different backbones, ArcFace [12] and AdaFace [23] (CVPR'22). AdaFace [23] combined with our proposed CAFace achieves a large margin improvement in IJB-S.

Method	E	Surveillance-to-Single			Surveillance-to-Booking			Surveillance-to-Surveillance		
wichlou		Rank-1	Rank-5	1%	Rank-1	Rank-5	1%	Rank-1	Rank-5	1%
Naive Average	ArcFace	69.26	74.31	57.06	70.32	75.16	56.89	32.13	46.67	5.32
CAFace	ArcFace	71.61	76.43	62.21	72.72	77.41	62.68	36.51	49.59	8.78
Naive Average	AdaFace	70.42	75.29	58.27	70.93	76.11	58.02	35.05	48.22	4.96
CAFace	AdaFace	72.91	77.14	62.96	73.39	78.04	63.61	39.25	50.47	7.65

The size of the probes N in each dataset increases in the order of IJBA [25], IJBB [53], IJB-C [36] and IJB S [21]. As the probe size increases, the role of a feature fusion model also increases. As noted in Fig.1 c) of the main paper, previous methods either fail to model the intra-set relationship or scale to large N, which results in a suboptimal performance with an increasing probe size. The plot of the relative performance increase over the naive average baseline shows that for CAFace, as the set size increases, the performance gain also increases. The relative performance gain for Fig.1 c) is calculated as  $\frac{Method-Naive}{Naive}*100\%$  where the metrics for each dataset are TAR@FAR=0.001 for IJB-A, TAR@FAR=1e-4 for IJB-B and IJB-C, and the average of 9 metrics across all 3 protocols for IJB-S.

### D Resource and Efficiency Comparison

We report the FPS (frames per second) to give the estimation of how much resource the feature fusion framework takes with respect to the backbone E. For the table below, we use the backbone of IResNet-101 [12]. We measured the FPS with Nvidia RTX3090. It is equipped with a GPU memory of 24 GB. For measuring the time, we feed the random array as an input to the model and simulate the run for 1,000 times. In Tab. 5, we first show the FPS for the backbone E. The FPS increases with batch-size due to the efficiency of GPU architecture. We take 1,288 FPS as the FPS for the backbone and measure the relative FPS of the fusion models E with respect to the backbone, E i.e. E increases E increases with E increases E increases with E increases E increas

In Tab. 6, we show  $\frac{FPS(F)}{FPS(E)}$  of various feature fusion models with the varied set size N. First, note that the feature fusion model's inference speed is always faster than the backbone model, *i.e.*  $\frac{FPS(F)}{FPS(E)} > 1$ . In practice, we would like the fusion time to be a fraction of the backbone inference time. Secondly, we show the maximum set size N each method can take. Note that methods without intra-set relationships, PFE [44] and CFAN [14], are computationally very fast and require little memory. Therefore, it can take many samples together (large N) during inference. In contrast, the maximum set size N for RSA [28] is 384 because the intra-set attention with the feature map is a memory-intensive module. CAFace is fast and uses relatively little memory, allowing the maximum set number to be N=12,000.

Note the ability to perform sequential inference is different from large N. For instance, with CAFace, we can split a set of size 64,000 with a batch size of 64 and run 1,000 sequential inferences, without sacrificing the performance. It is evident in the high performance of IJB-S dataset, where we adopt the batch size of 256.

**Table 5:** FPS for the face recognition backbone model IResNet-101. Higher the FPS, the faster the inference speed per image.

	Batch Size	FPS
Backbone (Batchsize: 1)	1	91
Backbone (Batchsize: 256)	256	1,288

**Table 6:** A table of relative FPS of the fusion model w.r.t. the FPS of the backbone. We compare various fusion models with varied input size N. As N increases, it requires more GPU memory as well. Max N refers to the maximum number of images that can be in a set without causing the out of memory error (OOM). The higher the  $\frac{FPS(F)}{FPS(E)}$ , the faster the fusion method.

)	(E)						
	$\frac{FPS(F)}{FPS(E)}$	Max N	N=16	N = 32	N = 64	N = 256	N = 512
	PFE	115, 200	21.8x	44.1x	86.3x	360.1x	2133.6x
	CFAN	115,200	82.6x	158.7x	268.8x	544.1x	664.2x
	CAFace	12,000	<b>4.2</b> x	8.2x	<b>16.4</b> x	<b>64.4</b> x	<b>129.3</b> x
	RSA	384	6.9x	13.1x	9.2x	3.1x	OOM

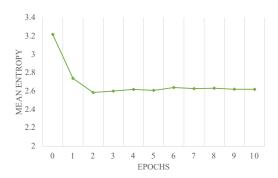
### E Training Progress and Learned Assignment

To see how the assignment behavior changes during training, we plot the entropy of the assignment map  $A \in \mathbb{R}^{M \times N}$  over the training epochs. We note that each j-th cluster is a weighted average of individual N samples. Therefore, if all samples are contributing equally to the j-th cluster, then the entropy of A for each row would be high. When a few samples' contribution is larger than the others (i.e., A is sparse) then the entropy would be low. We use entropy as a proxy of how sparse is the influence of samples for each cluster.

The entropy is calcuated as

$$\sum_{j=1}^{M} \sum_{i=1}^{N} -p_{j,i} \log(p_{j,i}),$$

where  $p_{j,i} = A_{j,i} / \sum_{i=1}^{N} A_{j,i}$ . In other words, it is the mean of the row-wise entropy of the normalized assignment map. Lower entropy value tells you that the cluster features are deviating from a simple average of all samples. In Fig. 1, we show the plot of the mean entropy over the training progression using the IJB-B dataset [53]. The value decreases steeply during the first few epochs, indicating that the clustering mechanism is quickly deviating from the simple averaging of the given samples.



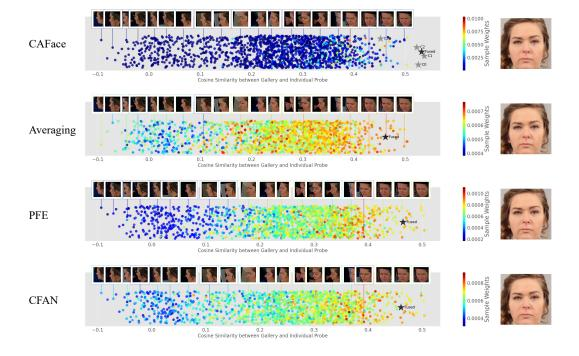
**Figure 1:** A plot of mean entropy during training. The samples used are random 200 probes taken from the IJB-B [53] dataset.

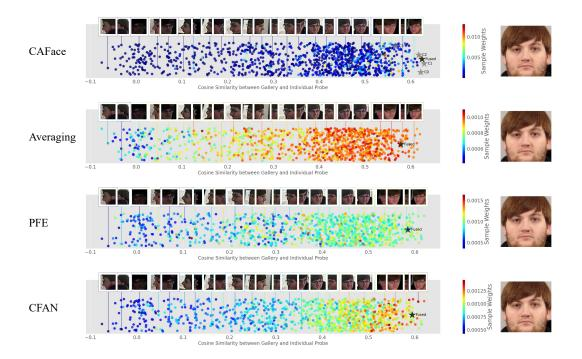
### F Weight Visualization

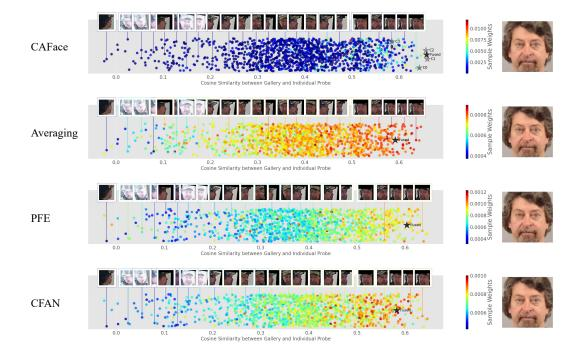
We show a few examples of the weight visualizations of different methods. The weights for CAFace are calculated as

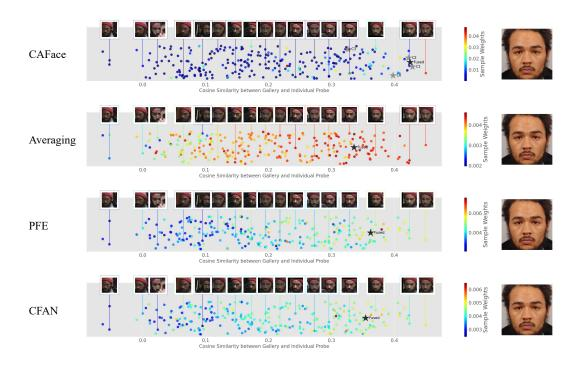
$$w_i = \frac{\sum_{j}^{M} \mathbf{A}_{j,i} \sum_{c=1}^{C} (\mathbf{P}_{j,c}/C)}{\gamma},$$

the sum of the contributions each sample makes to each cluster, weighted by the importance of the cluster. C is the dimension of f, which is 512 in our backbone. M is the number of clusters. z is the normalization constant to make the  $\sum_{i=1}^{N} w_i = 1$ . For the Averaging, the weights are the normalized feature norms. For PFE and CFAN, the weights are the output of the respective modules. Note that RSA does not have a weight estimation, as it directly estimates the fused output as opposed to estimating the weights. The circles in the plot represent individual probe images in IJB-S and the color represents the magnitude of the weights. The horizontal axis represents the similarity of individual probe images to the gallery shown on the right. The vertical axis exists only to scatter the points. Note that for both PFE and CFAN, the weight estimation is based on a single image.









### **G** Comparison of Assignment Maps in Various Scenarios

To analyze the behavior of the assignment map  $A \in \mathbb{R}^{4 \times N}$  of CAFace in varied scenarios, we show in Fig. 2, IJB-S [21] probe examples that come from 3 typical settings; mixed, poor and good quality image scenarios. The mixed-quality probe is comprised of both low and high quality images as illustrated in scenario 1. On the other hand, probes could contain all poor or all good quality images as illustrated by scenarios 2 and 3. Note that each column of A sums to 1, and each row of A are the relative weights responsible for creating each clustered vector in  $F' \in \mathbb{R}^{4 \times 512}$ .

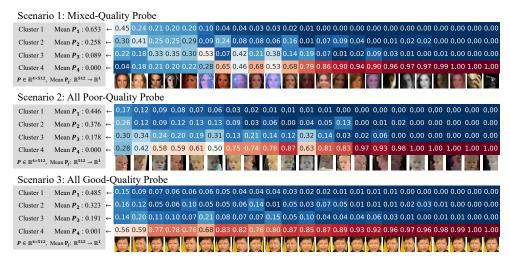


Figure 2: The comparison of assignment maps depending on the probe image configurations.

Note that cluster 4 works as a place where bad quality images are strongly assigned to. Since the mean  $P_4$  is close to zero, all images assigned to cluster 4 have very little contribution to the final fused output f. For scenario 2 where all of the images are of bad quality, a few *relatively* better images are still assigned to cluster 1, 2 and 3, making it possible to perform feature fusion with bad quality images. This is possible because CAFace incorporates intra-set relationships that allow the information to communicate among the inputs to determine which features are more usable than the others. For scenario 3, we can observe that most of the images are quite similar to one another, providing duplicating information. Therefore, the assignments are learned to discard many of the duplicating images, as shown by the high (red) values in the last row of scenario 3.

### **H** Effect of Sequence Length

In Fig. 3, to illustrate the importance of using all video sequences, we show how the IJB-S performance of CAFace changes as we divide the probe videos into 10 partitions and use first 1:k partitions. The increasing trend reveals that longer video sequences can provide more information for fusion.

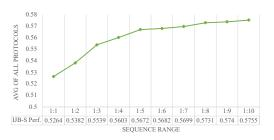


Figure 3: The performance of IJB-S with increasing video sequence length. The metric for y-axis is the average of all protocols in IJB-S and 1:10 is using all videos in the probe.