

Kaonic Hanbury-Brown-Twiss radii at 200 GeV and 5.02 TeV

Mubarak Alqahtani

Department of Physics, College of Science, Imam Abdulrahman Bin Faisal University, Dammam 31441, Saudi Arabia

Michael Strickland

Department of Physics, Kent State University, Kent, OH 44242 United States

(Dated: May 1, 2023)

We use 3+1D quasiparticle anisotropic hydrodynamics (aHydroQP) to make predictions for kaon Hanbury-Brown-Twiss (HBT) radii in 200 GeV and 5.02 TeV heavy-ion collisions. Using previously determined aHydroQP parameters, we compute kaonic HBT radii and their ratios as a function of the mean transverse momentum of the pair k_T . We first consider Au-Au collisions at 200 GeV, finding good agreement between aHydroQP predictions and experimental data up to $k_T \sim 0.8$ GeV. We then present predictions for kaonic HBT radii and their ratios in 5.02 TeV Pb-Pb collisions. Our aHydroQP predictions do not exhibit a clear k_T scaling of the pion and kaon source radii, however, an approximate transverse mass m_T scaling is observed, particularly at 200 GeV.

Keywords: Relativistic heavy-ion collisions, Quark-gluon plasma, Anisotropic hydrodynamics, Hanbury-Brown-Twiss interferometry, Kaons

A quark-gluon plasma (QGP) is expected to be created in ultrarelativistic heavy-ion collisions at the Relativistic Heavy Ion Collider (RHIC) at Brookhaven National Laboratory and the Large Hadron Collider (LHC) at CERN. This occurs because such collisions create a region of high energy density in which quarks and gluons are deconfined for a short time. The generated matter hydrodynamizes on a time scale of roughly 1 fm/c and the initial temperatures generated have been found to well exceed the temperature of the QGP crossover transition, $T_{\text{QGP}} \sim 155$ MeV [1–9].

Comparison of a variety of experimental observables, such as the identified particle spectra and elliptic flow with predictions from relativistic viscous hydrodynamics have indicated that dissipative hydrodynamics can be used to understand experimental observations in a variety of collision systems. To describe this collective behavior, different dissipative hydrodynamic frameworks have been developed such as second-order viscous hydrodynamics and anisotropic hydrodynamics, see e.g., Refs. [10–23].

In this work, we use 3+1D quasiparticle anisotropic hydrodynamics (3+1D aHydroQP) [24] to study kaonic Hanbury-Brown-Twiss (HBT) radii. The 3+1D aHydroQP includes the relevant ingredients necessary to compute HBT interferometry. First, in the hydrodynamic stage, the 3+1D dynamical equations are non-conformal and use a realistic lattice-based equation of state. The dynamics includes both shear and bulk viscous effects in addition to an infinite number self-consistently determined higher-order transport coefficients [25]. In the next stage, the 3+1d aHydroQP evolution is converted to hadrons using an anisotropic Cooper-Frye freezeout, which is implemented using a customized version of THERMINATOR 2 [26]. This package includes both hadronic production and decays. The customized version samples from anisotropic hadron distributions, which are guaranteed to be non-negative even far from equilibrium [27].

HBT correlations are quantum mechanical in nature and can provide information about the space-time structure of the source; its size, shape, and the emission duration. The 3+1D quasiparticle anisotropic framework has been previously applied to compute pionic HBT radii at both LHC and RHIC energies, finding quite good agreement between theoretical predictions and experimental observations [28, 29].

We first present predictions for kaonic HBT radii in $\sqrt{s_{NN}} = 200$ GeV Au-Au collisions. We find good agreement between 3+1D aHydroQP predictions and experimental results available from PHENIX collaboration. Next, we present predictions for kaonic HBT radii in $\sqrt{s_{NN}} = 5.02$ TeV Pb-Pb collisions, where thus far no experimental data have been reported. We present the k_T -dependence of the HBT radii and their ratios in different centrality classes.

Next, we study the transverse mass $m_T = \sqrt{k_T^2 + m^2}$ dependence in order to understand the particle-species dependence of the HBT radii. We find that the k_T scaling of pion and kaon source radii is broken, while an approximate transverse-mass m_T scaling is observed, particularly at 200 GeV. The existence of m_T (k_T) scaling would imply that the measured HBT radii for particles with different masses, such as pions and kaons, would collapse onto a single curve when plotted versus m_T (k_T).

Our paper is organized as follows. In Sec. I, the 3+1D quasiparticle anisotropic hydrodynamics model is introduced. In Sec. II, we compare our findings at 200 GeV with experimental results for kaonic HBT radii. Next, we present predictions for kaonic HBT radii in 5.02 TeV collisions. Finally, Sec. III contains our conclusions and an outlook for the future.

I. MODEL

In this section, we will briefly describe the main ingredients of quasiparticle anisotropic hydrodynamics, the freeze-out method, and the hadronic afterburner employed. The hydrodynamic runs used were tuned to identified-particle spectra in prior papers [30, 31] and full details of the methods employed can be found in Refs. [21, 24, 27, 28] and two reviews [32, 33].

Firstly, the evolution of the hydrodynamic stage is governed by 3+1D dissipative dynamical equations, which are obtained from the 1st and 2nd moments of the Boltzmann equation in relaxation time approximation [24, 32, 33]. For quasiparticles having thermal masses $m(T)$, the Boltzmann equation is given by [24, 34–36]

$$p^\mu \partial_\mu f(x, p) + \frac{1}{2} \partial_i m^2 \partial_{(p)}^i f(x, p) = -C[f(x, p)], \quad (1)$$

where $C[f(x, p)]$ is the collisional kernel which accounts for all (non mean-field) interactions. Here, we take the collisional kernel to be given in the relaxation-time approximation.

The first moment of Eq. (1), which corresponds to the requirement of conservation of energy and momentum, gives

$$\partial_\mu T^{\mu\nu} = 0, \quad (2)$$

where

$$T^{\mu\nu} = \int dP p^\mu p^\nu f, \quad (3)$$

while the second moment of Eq. (1) gives

$$\partial_\alpha I^{\alpha\nu\lambda} - J^{(\nu} \partial^{\lambda)} m^2 = - \int dP p^\nu p^\lambda C[f], \quad (4)$$

where the particle four-current is defined by

$$J^\mu = \int dP p^\mu f, \quad (5)$$

and $I^{\mu\nu\lambda}$ is defined by

$$I^{\mu\nu\lambda} = \int dP p^\mu p^\nu p^\lambda f, \quad (6)$$

with the Lorentz invariant integration measure being $\int dP = N_{\text{dof}} \int \frac{d^3\mathbf{p}}{(2\pi)^3} \frac{1}{E}$. Parentheses around Lorentz indices indicates symmetrization, e.g., $A^{(\mu\nu)} = (A^{\mu\nu} + A^{\nu\mu})/2$

In the aHydroQP approach, a realistic equation of state obtained from lattice quantum chromodynamics (QCD) calculations is used to determine the temperature dependence of the mass [24]. The standard implementation used herein is based on the equation of state extracted by the Wuppertal-Budapest lattice QCD col-

laboration [37].

The underlying one-particle distribution function is assumed to be anisotropic in momentum space

$$f(x, p) = f_{\text{eq}} \left(\frac{1}{\lambda} \sqrt{\sum_i \frac{p_i^2}{\alpha_i^2} + m^2} \right). \quad (7)$$

with only diagonal momentum-space anisotropies encoded in α_i with $i = 1, 2, 3$. We note that $\alpha_i(t, \mathbf{x})$ and the temperature-like scale $\lambda(t, \mathbf{x})$ are functions of space and time.

The system is initialized using smooth Glauber initial conditions assuming Bjorken flow in the longitudinal direction and zero transverse flow ($u_x(\tau_0) = u_y(\tau_0) = 0$). For RHIC 200 GeV Au-Au collisions, the initial temperature at $\tau_0 = 0.25$ fm/c is taken to be $T_0 = 455$ MeV and the specific shear viscosity is assumed to be $\eta/s = 0.179$, which were found to best reproduce experimental results in Ref. [30]. For LHC 5 TeV Pb-Pb collisions, the initial temperature at $\tau_0 = 0.25$ fm/c is taken to be $T_0 = 630$ MeV and the specific shear viscosity is assumed to be $\eta/s = 0.159$, which again were found to best reproduce experimental results in Ref. [31]. We note that having fixed the specific shear viscosity, the bulk viscosity and all other higher-order transport coefficients are fixed uniquely. Further details concerning the derivation of the dynamical equations and initialization of the system in the aHydroQP approach can be found in Refs. [24, 27, 30, 32, 38].

The second phase of the evolution starts after the system reaches the freeze-out temperature. Based on prior works, we take $T_{\text{FO}} = 130$ MeV, see e.g. [21, 28, 30, 31]. Using an anisotropic Cooper-Frye prescription, the number of hadrons produced on a constant energy-density hypersurface is calculated from the underlying space-time dependent hydrodynamic variables such as the flow velocity and anisotropy parameters [32]. In this phase, a customized version of THERMINATOR 2 [26] is used to perform the statistical production and decays of hadrons. Both the aHydroQP and THERMINATOR 2a codes are publicly available online using Ref. [39].

A. Interferometry

In this section, we will review the correlation functions used in the analysis of HBT radii. These correlations exist between pairs of identical particles due to their quantum mechanical nature. Experimentally, a two-particle correlation C is constructed as the ratio $C(q) = A(q)/B(q)$ with q being the relative momentum given by $q = \vec{p}_2 - \vec{p}_1$. $A(q)$ is the measured momentum difference distribution between two particles with p_1 and p_2 taken from the same event (actual pairs), while $B(q)$ is a reference distribution of pairs of particles picked randomly from different events in the same centrality bin (mixed pairs), see e.g. [40–42]. To compare to experiment, we compute these correlation functions using event

generator models which perform statistical hadronization.

The identical particle two-particle correlation function is defined as

$$C(\vec{p}_1, \vec{p}_2) = \frac{W_2(\vec{p}_1, \vec{p}_2)}{W_1(\vec{p}_1)W_1(\vec{p}_2)}, \quad (8)$$

where W_1 is a one-particle distribution and W_2 is the two-particle distribution function. Both distributions can be obtained by the space-time integral of a Wigner phase-space density (or the emission function) $S(x, p)$, which encodes the probability of emission of a particle with momentum p from a space-time point x [40]

$$W_1(\vec{p}) = E_p \frac{dN}{d^3p} \int d^4x S(x, p), \quad (9)$$

and

$$W_2(\vec{p}_1, \vec{p}_2) = E_{p1} E_{p2} \frac{dN}{d^3p_1 d^3p_2} \times \int \int d^4x_1 d^4x_2 S(x_1, x_2, p_1, p_2). \quad (10)$$

We note that in the absence of quantum correlations, $C(\vec{p}_1, \vec{p}_2)$ would be unity. Assuming a source with a Gaussian profile, the emission function can be parameterized as

$$S(r) = N \exp\left(-\frac{r_{\text{out}}^2}{2R_{\text{out}}^2} - \frac{r_{\text{side}}^2}{2R_{\text{side}}^2} - \frac{r_{\text{long}}^2}{2R_{\text{long}}^2}\right), \quad (11)$$

with N being a normalization constant, r_i^2 are the squared relative space-time separation of the pair, and R_i^2 are the squared HBT radii. In this formula, the subscript i represents different directions: out (parallel to the pair's k_T), long (parallel to the beam axis), and side (perpendicular to both long and out).

In this analysis, we will use the Bertsch-Pratt parameterization [43, 44], which is performed in the Longitudinal Center-of-Mass System (LCMS) where the mean longitudinal momentum of the pair vanishes. Using the Bertsch-Pratt parameterization and Eq. (11), the two-particle correlation function can be written in terms of three Gaussians.

$$C(q, k) = 1 + \lambda e^{-R_{\text{out}}^2 q_{\text{out}}^2 - R_{\text{side}}^2 q_{\text{side}}^2 - R_{\text{long}}^2 q_{\text{long}}^2}. \quad (12)$$

with q being the relative momenta decomposed as well into three components, $\vec{q} = (q_{\text{out}}, q_{\text{side}}, q_{\text{long}})$. λ is the normalization factor (also called the incoherence parameter) which characterizes the correlation strength. For core-halo systems, it can deviate from unity, $0 \leq \lambda \leq 1$ where $\lambda = 1$ for chaotic sources and $\lambda = 0$ for totally coherent sources [45]. It is also affected by long-lived resonances [46] and non-Gaussian features of $S(r)$ [47]. For squeezed states it is possible to have $\lambda > 1$ [48–50]. In our analysis, λ is taken as a free fit parameter. We

note that Coulomb repulsion between similar charge pairs is ignored in the parameterization specified in Eq. (12). This is consistent with the fact that experimental results have been corrected for these effects. The HBT radii are obtained by fitting to the correlation function as a function of k_T . The HBT radii provide information about the (in-)homogeneity of the system (its effective sizes). In general, R_{ij} has mixed spatial and temporal information of the source. For example, the product $R_{\text{out}} R_{\text{side}} R_{\text{long}}$ gives the effective volume and R_{out}^2 is sensitive to the emission time. We refer the reader to Refs. [1, 2, 40, 51], for more information about the relation between the HBT radii and the space-time structure of the final freeze-out stage.

We note that long-lived resonances and hadronic elastic rescattering are not included in our simulations using THERMINATOR 2. Both effects can result in non-Gaussian modifications of the underlying correlation functions [52, 53]. Without such effects included, it is reasonable to assume that the correlations functions have a Gaussian form. We also note that such approximations are frequently used in modeling results, e.g., see Refs. [54, 55]. In a forthcoming paper we plan to include these effects. In the meantime, we refer the reader to recent studies that examined different effects on the shape of the HBT correlation functions [56, 57].

II. RESULTS

Before presenting our predictions for the kaonic HBT radii in 5.02 TeV Pb-Pb collisions, we first present comparisons with PHENIX data collected in 200 GeV Au-Au collisions in order to gauge the accuracy of our predictions. In Figs. 1 and 2 we consider the transverse momentum range $0.3 < p_T < 1.5$ GeV in order to match the experimental cuts used in Ref. [59]. We use the following relative transverse momentum, k_T , bins 0.54–0.6, 0.6–0.75, 0.75–1.0, and 1.0–1.2 GeV and plot the values obtained at the center of each of these bins. With this choice of bins, we cover the experimental bins which had the following means, $k_T \in \{0.58, 0.76, 0.98\}$ GeV. For values in between our bin centers, we use linear interpolation to interpolate our results. Note that in the 10-20% centrality class we do not show the experimental point with the highest k_T since the aHydro prediction differs significantly from the experimental result at high k_T .

In Fig. 1, we show the k_T -dependence of the kaonic HBT radii R_{out} , R_{side} , and R_{long} in the 0-10% and 10-20% centrality classes in the top and bottom rows, respectively. In both centrality classes, we see that our model agrees quite well with PHENIX experimental data up to $k_T \sim 0.8$ GeV. At larger k_T the aHydroQP predictions are above the experimental data. Next, in Fig. 2 we present the k_T -dependence of the HBT radii ratios, $R_{\text{out}}/R_{\text{side}}$, $R_{\text{out}}/R_{\text{long}}$, and $R_{\text{side}}/R_{\text{long}}$, in the same centrality classes. Again the agreement of aHydroQP with

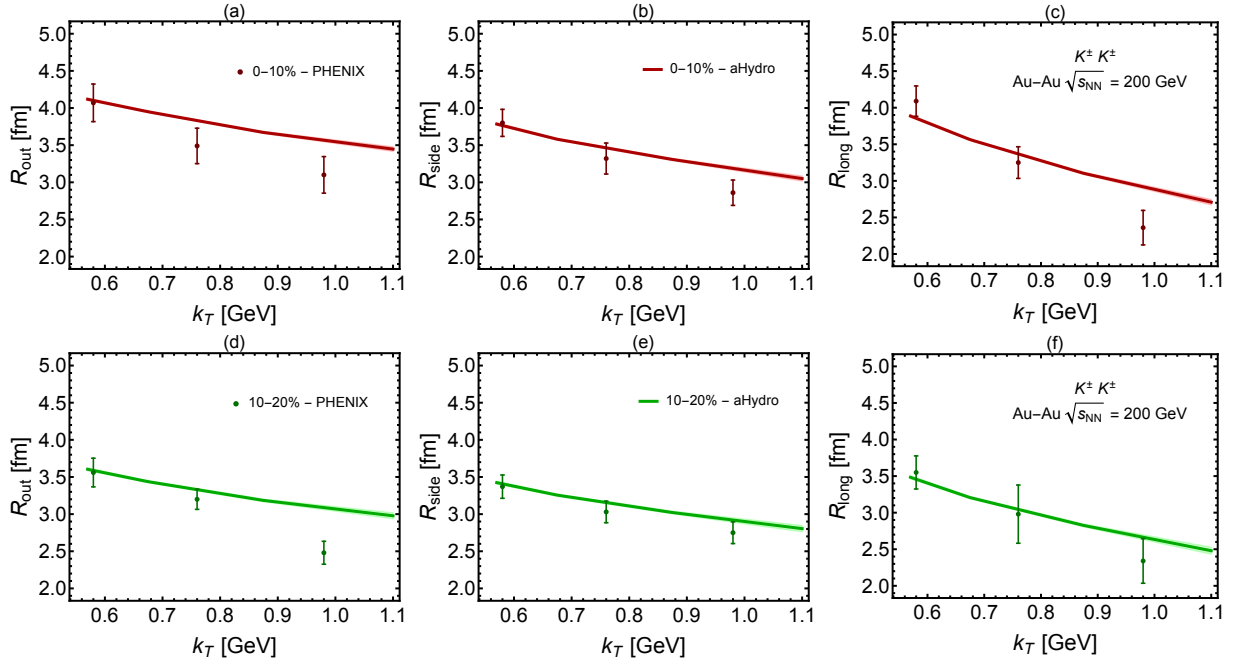


FIG. 1. The k_T dependence of kaonic HBT radii in the 0-10% (top row) and 10-20% (bottom row) centrality classes. The extracted R_{out} , R_{side} , and R_{long} radii are shown in the left, middle, and right columns, respectively. Data are from PHENIX collaboration at 200 GeV [41].

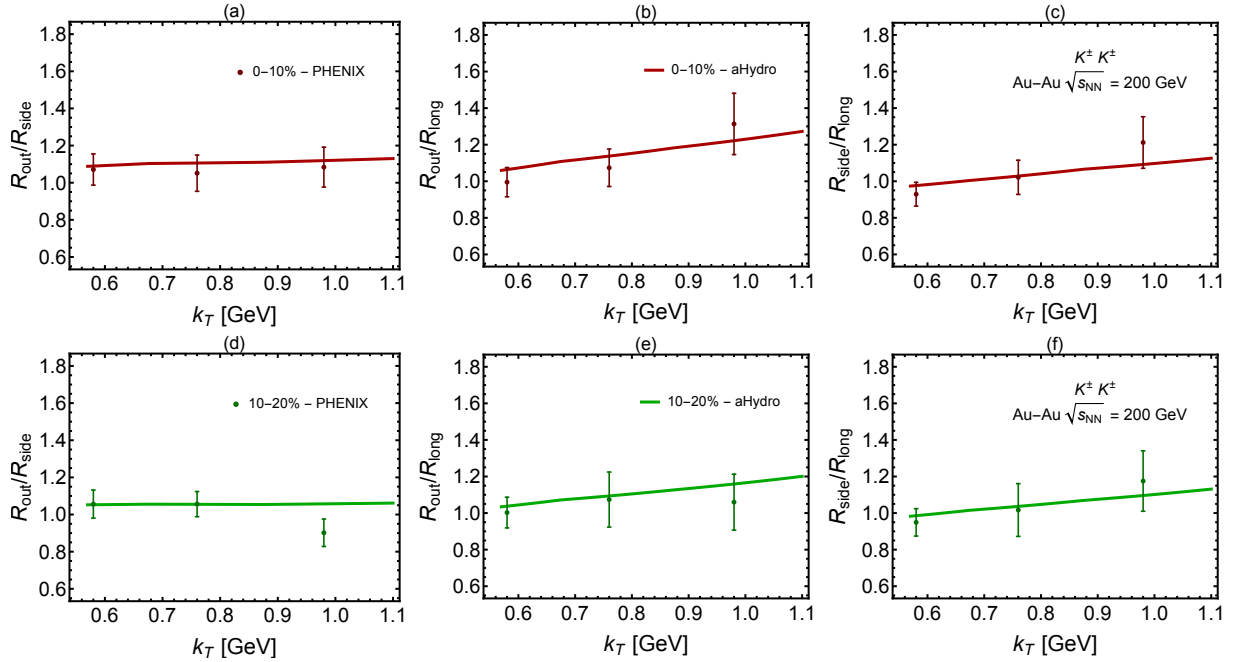


FIG. 2. The k_T dependence of the ratios of kaonic HBT radii for charged kaons in the 0-10% (top row) and 10-20% (bottom row) centrality classes. The ratios $R_{\text{out}}/R_{\text{side}}$, $R_{\text{out}}/R_{\text{long}}$, and $R_{\text{side}}/R_{\text{long}}$ are shown in the left, middle, and right columns, respectively. Data are from PHENIX collaboration at 200 GeV [41].

PHENIX data is quite good up to $k_T \sim 1.0$ GeV in both centrality classes. We note that, at the same collision energy and small k_T , one finds similar agreement between aHydroQP predictions and experimental data for the pio-

nic HBT radii [60]. We note that the agreement between theory and data reported here is much better, particularly at low k_T .

We next investigate the k_T and transverse mass m_T

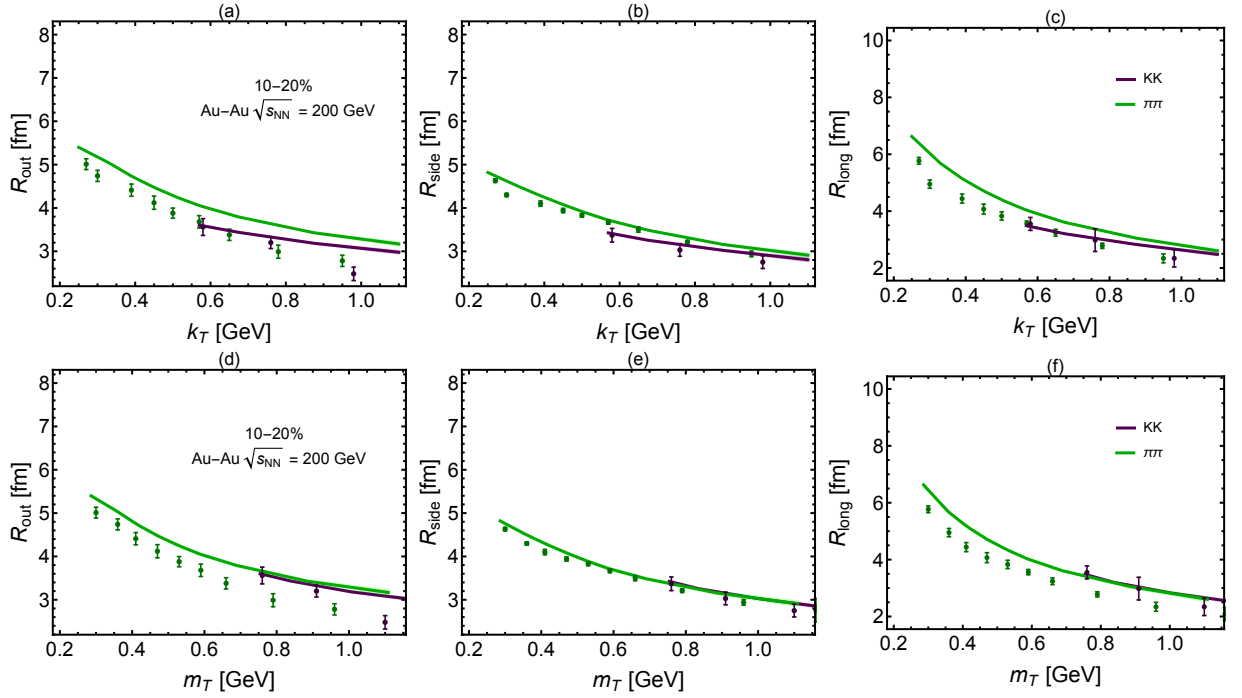


FIG. 3. HBT radii as a function of k_T (top row) and m_T (bottom row) for charged pions [29] and kaons in the 10-20% centrality class. The extracted R_{out} , R_{side} , and R_{long} radii are shown in the left, middle, and right columns, respectively. Data are from PHENIX collaboration at 200 GeV: for pions [58] whereas for kaons [41].

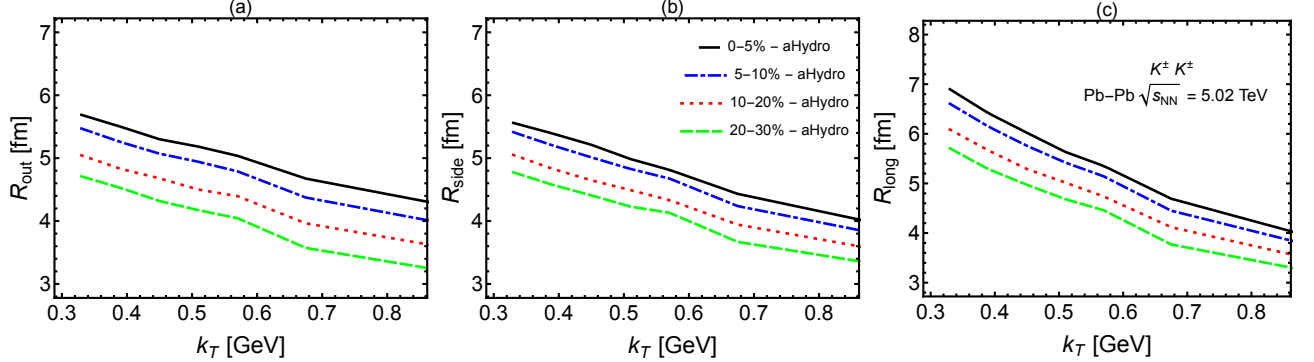


FIG. 4. The k_T dependence of the kaonic HBT radii in the 0-5%, 5-10%, 10-20%, and 20-30% centrality classes. The extracted R_{out} , R_{side} , and R_{long} radii are shown in the left, middle, and right columns, respectively. All results are predictions of 3+1D aHydroQP model for 5.02 TeV Pb-Pb collisions. Statistical uncertainty bands are not shown, however, they are listed in Table. I and are on the order of $\sim 1\%$.

scaling of the HBT radii where $m_T = \sqrt{k_T^2 + m^2}$ with m being the particle's mass (kaon or pion). Fig. 3 shows the extracted HBT radii of charged pions and kaons in the 10-20% centrality class as a function of k_T (top row) and m_T (bottom row). As can be seen from the top row, the data and also our model results do not show any sign of k_T scaling. On the other hand, from the bottom row, our results indicate that there is scaling at high m_T since, within our uncertainties, the pion and kaon predictions match smoothly onto one another. There does seem to be a lack of strict scaling in the experimental data. We note, however, that both our results and the data show

that the R_{side} shows an approximate scaling [41].

Next, we present our predictions for the kaonic HBT radii and their ratios in 5.02 TeV Pb-Pb collisions. In Figs. 4 and 5, to match the experimental cut used by the ALICE collaboration at 2.76 TeV [42], we consider the transverse momentum range $0.15 < p_T < 1.5$ GeV. In the case of 5.02 TeV collisions, the following k_T bins were considered for the charged kaons 0.3–0.36, 0.36–0.42, 0.42–0.48, 0.48–0.54, 0.54–0.60, 0.60–0.75, and 0.75–1.0 GeV. We then linearly interpolate our results as described above.

In Fig. 4, we present the kaonic HBT radii, R_{out} ,

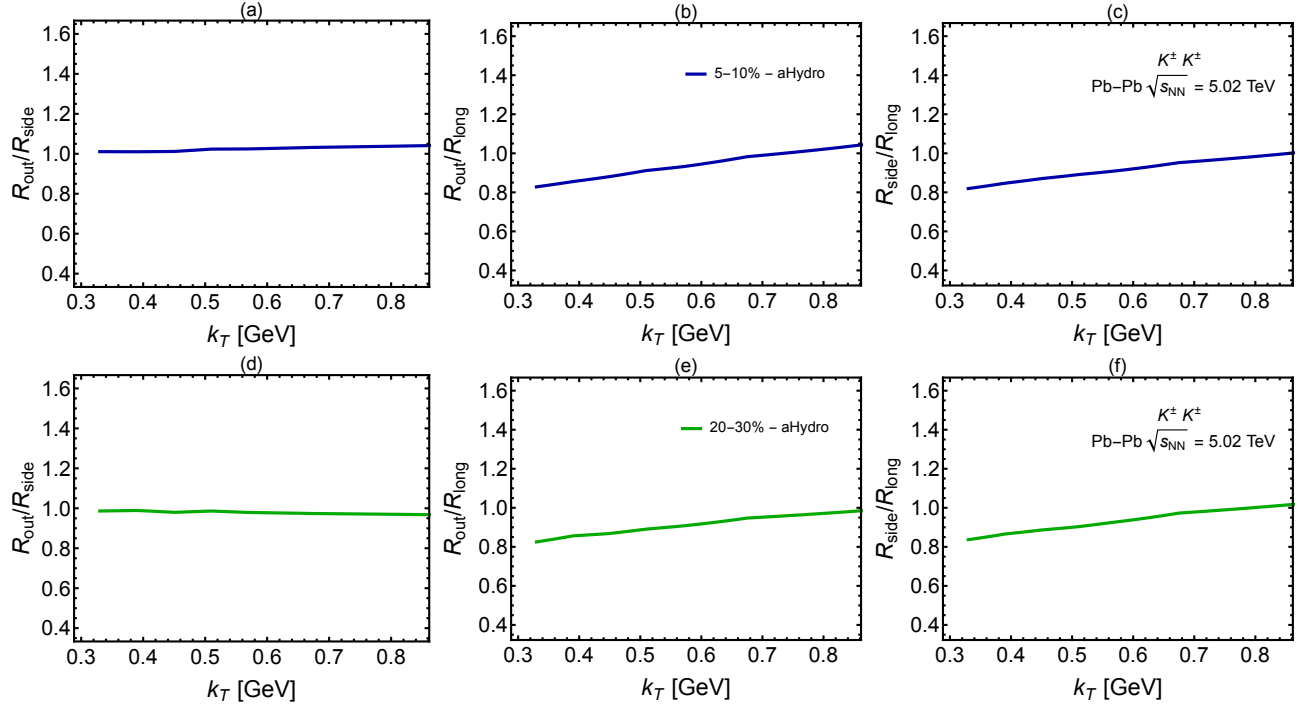


FIG. 5. Ratios of the kaonic HBT radii as a function of k_T in the 5-10%, and 20-30% centrality classes. The ratios $R_{\text{out}}/R_{\text{side}}$, $R_{\text{out}}/R_{\text{long}}$, and $R_{\text{side}}/R_{\text{long}}$ are shown in the left, middle, and right columns, respectively. All results are predictions of 3+1D aHydroQP model for 5.02 TeV Pb-Pb collisions.

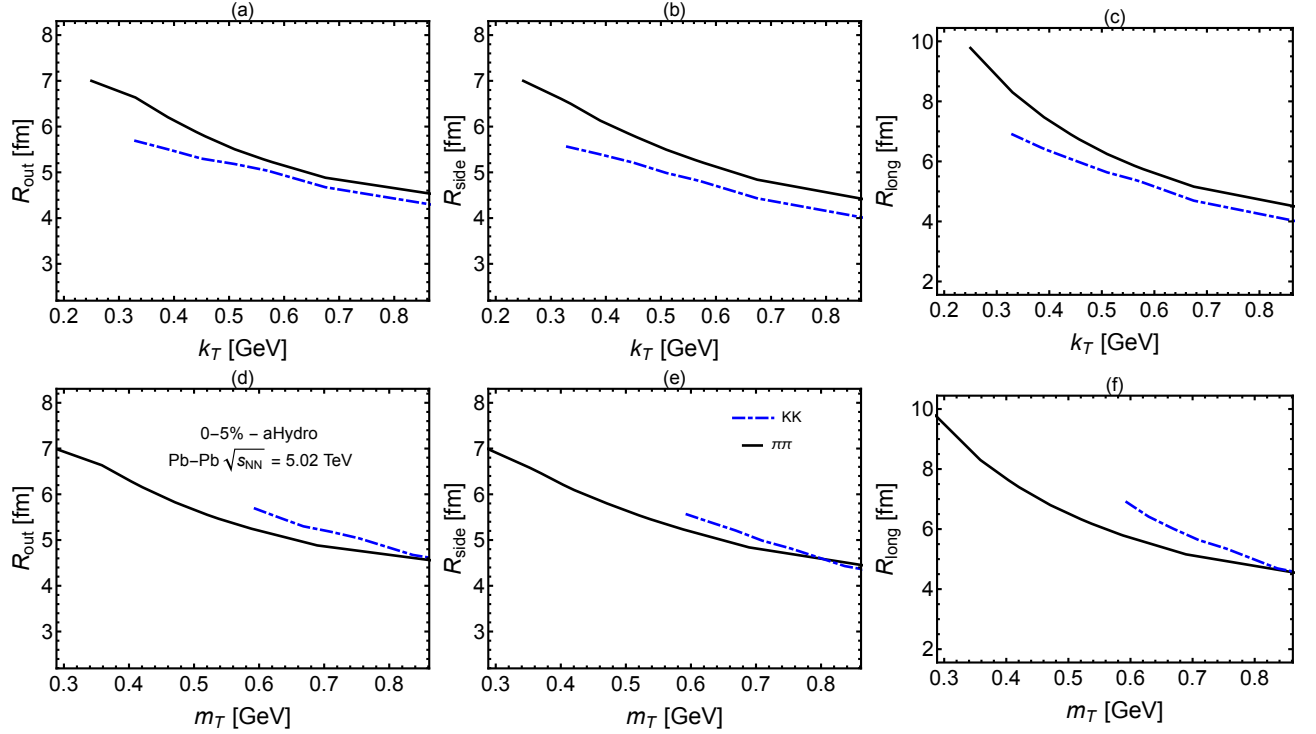


FIG. 6. HBT correlation radii as a function of k_T (top row) and m_T (bottom row) for charged pions [31] (black solid lines) and kaons (blue dashed lines) in the 0-5% centrality class. R_{out} , R_{side} , and R_{long} are shown in the left, middle, and right columns, respectively. All results are predictions of 3+1D aHydroQP model for 5.02 TeV Pb-Pb collisions.

R_{side} , and R_{long} , as a function of k_T in the 0-5%, 5-10%, 10-20%, and 20-30% centrality classes. As can be seen

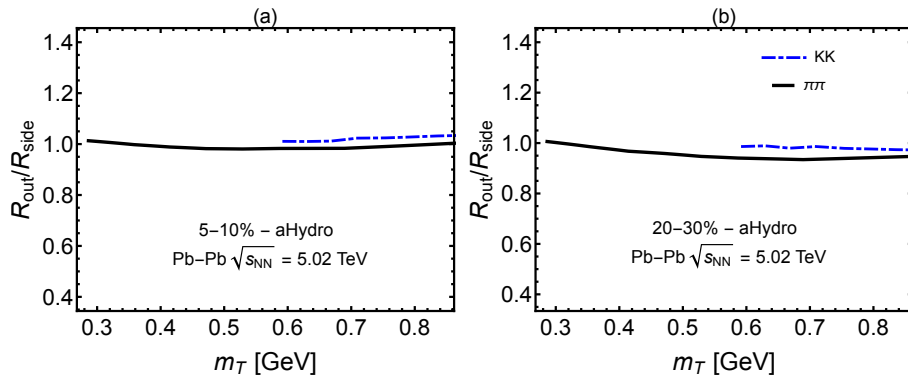


FIG. 7. $R_{\text{out}}/R_{\text{side}}$ as a function of m_T for charged pions [31] (black solid lines) and charged kaons (blue dashed lines) in the 5-10% and 20-30% centrality classes, left and right panels, respectively. All results are predictions of 3+1D aHydroQP model for 5.02 TeV Pb-Pb collisions.

from this figure, the radii are smaller for more peripheral collisions than for central ones. The radii also decrease with increasing k_T due to the collective flow of the QGP. Next, in Fig. 5, we show comparisons of the kaonic HBT radii ratios, $R_{\text{out}}/R_{\text{side}}$, $R_{\text{out}}/R_{\text{long}}$, and $R_{\text{side}}/R_{\text{long}}$, in the 5-10%, and 20-30% centrality classes. We see that the ratio $R_{\text{out}}/R_{\text{side}}$ is consistently close to unity in all centrality classes considered here. We note that, in the case of pions, experimental measurements of $R_{\text{out}}/R_{\text{side}}$ indicate values that are slightly less than unity at higher k_T , see Fig. 4 of Ref. [29].

We next investigate the k_T and transverse mass m_T scaling of the HBT radii at 5.02 TeV collisions. To test whether the k_T and m_T scaling hold, we compare results of this work with the pionic HBT radii obtained in Ref. [31] using the same model, 3+1D aHydroQP. From the top panel of Fig. 6, we see that the radii do not show a clear scaling with the k_T . The m_T dependence of the HBT radii are shown in the bottom panel of Fig. 6. One can see that there is only evidence of m_T -scaling at high m_T . At low m_T both the kaonic R_{out} and R_{long} are predicted to be larger than the corresponding pionic HBT radii at the same transverse mass. In Fig. 6, we only show the k_T and m_T dependence of the HBT radii in the 0-5% centrality class, however, a similar behaviour is seen in all centrality classes considered in this work. In Fig. 7, the m_T dependence of $R_{\text{out}}/R_{\text{side}}$ is shown in 5-10% and 20-30% centrality classes. As can be seen in both panels, the ratio $R_{\text{out}}/R_{\text{side}}$ is predicted to be slightly larger for kaons than for pions, which indicates different space-time correlations. Similar findings were reported in Ref. [42] by the ALICE collaboration in 2.76 TeV Pb-Pb collisions. The breaking of the m_T scaling, particularly for R_{long} has also been observed by the PHENIX collaboration [41]. The violation of m_T -scaling has been suggested to be a result of rescatterings which differently influence pions and kaons, see Refs. [52, 61], however, herein, we do not include such rescatterings and still find scaling violation. We also note that using a framework of (3+1)D viscous hydrodynamics combined with THERMINATOR 2, the

authors of [62, 63] found an approximate m_T scaling of the HBT radii at 2.76 TeV and 5.02 TeV, respectively. To the best of our knowledge, the kaonic femtoscopy experimental results at 5.02 TeV are not yet available to compare our model predictions against, so our predictions now wait to be compared with experiment.

III. CONCLUSIONS AND OUTLOOK

In this paper, we used 3+1D quasiparticle anisotropic hydrodynamics to analyze charged kaon femtoscopy. The aHydroQP hydrodynamical parameters were tuned in separate studies and herein we simply applied those to make predictions for kaonic HBT radii. To treat the post-hydrodynamic hadronic evolution we made use of a customized version of the THERMINATOR 2 package.

We first presented comparisons with data in Au-Au collisions at 200 GeV. Comparisons of the k_T dependence of the HBT radii showed a good agreement between aHydroQP and experimental results at low k_T , however, for $k_T \gtrsim 0.8$ GeV we observed differences between the predictions of aHydroQP and the experimental results, which may be due to the use of smooth initial conditions for our hydrodynamic simulations. We also found that the data and also our model results do not show any sign of k_T scaling. On the other hand, our results indicate that there is scaling at high m_T , whereas the data itself does not show a clear scaling except for R_{side} , which shows an approximate scaling.

Next we presented aHydroQP predictions for the three-dimensional femtosopic radii in Pb-Pb collisions at 5.02 TeV nucleon-nucleon collision energy. All results show a decrease of the source radii R_i with increasing transverse k_T and decreasing multiplicity (increasing centrality). Our model predictions also do not show a clear k_T or m_T -scaling of pion and kaon source radii in the k_T and m_T ranges considered in this study; however, there are perhaps indications of m_T scaling at high m_T .

Finally we note that the existence of m_T scaling of

the HBT radii was based on early ideal hydrodynamic models [64–68]. It is interesting that at RHIC energies this scaling emerges even when dissipative corrections are included. It may even hold at high m_T at LHC energies; however, herein we observed clear violations of m_T scaling at low m_T for 5.02 TeV collisions.

Looking to the future, we plan to include the effect of fluctuating initial conditions in aHydroQP and the effect of using the URQMD and SMASH afterburners [69–71].

ACKNOWLEDGMENTS

We would like to thank Pritam Chakraborty for fruitful discussions regarding [63] and THERMINATOR 2. M. Strickland was supported by the U.S. Department of Energy, Office of Science, Office of Nuclear Physics under Award No. DE-SC0013470.

Appendix A

For reference, in Table I, the results of 3+1D aHydroQP model for all HBT radii are listed. The k_T bins considered here are: 0.3–0.36, 0.36–0.42, 0.42–0.48, 0.48–0.54, 0.54–0.60, 0.60–0.75, and 0.75–1.0 GeV.

Centrality	$\langle K_T \rangle$ (GeV)	R_{out} (fm)	Stat (\pm)	R_{side} (fm)	Stat (\pm)	R_{long} (fm)	Stat (\pm)
0-5%	0.33	5.69	0.048	5.56	0.047	6.9	0.062
	0.39	5.5	0.041	5.39	0.04	6.42	0.052
	0.45	5.3	0.037	5.21	0.036	6.02	0.044
	0.51	5.18	0.034	4.99	0.033	5.63	0.04
	0.57	5.04	0.032	4.81	0.031	5.35	0.037
	0.675	4.67	0.019	4.43	0.018	4.69	0.021
	0.875	4.28	0.015	3.99	0.014	3.99	0.015
5-10%	0.33	5.47	0.05	5.41	0.049	6.61	0.064
	0.39	5.26	0.043	5.2	0.043	6.15	0.053
	0.45	5.07	0.038	5.01	0.038	5.76	0.046
	0.51	4.94	0.035	4.83	0.035	5.42	0.041
	0.57	4.79	0.033	4.68	0.033	5.14	0.038
	0.675	4.37	0.019	4.24	0.019	4.45	0.021
	0.875	3.99	0.016	3.83	0.015	3.81	0.016
10-20%	0.33	5.04	0.043	5.05	0.042	6.09	0.054
	0.39	4.83	0.036	4.83	0.036	5.66	0.045
	0.45	4.68	0.033	4.65	0.033	5.29	0.039
	0.51	4.5	0.03	4.49	0.03	5.02	0.036
	0.57	4.4	0.029	4.33	0.028	4.74	0.033
	0.675	3.96	0.017	3.94	0.017	4.12	0.018
	0.875	3.61	0.014	3.57	0.014	3.53	0.014
20-30%	0.33	4.71	0.043	4.77	0.044	5.71	0.056
	0.39	4.53	0.038	4.58	0.038	5.29	0.047
	0.45	4.32	0.034	4.41	0.034	4.97	0.041
	0.51	4.17	0.031	4.23	0.032	4.68	0.037
	0.57	4.04	0.03	4.13	0.031	4.46	0.035
	0.675	3.57	0.017	3.67	0.018	3.77	0.019
	0.875	3.23	0.015	3.34	0.015	3.27	0.016

TABLE I. The k_T dependence of kaonic HBT radii in four centrality classes. We note that the statistical uncertainties are absolute values in femtometers. All results are predictions of the 3+1D aHydroQP model for 5.02 TeV Pb-Pb collisions.

-
- [1] W. Florkowski, *Phenomenology of Ultra-Relativistic Heavy-Ion Collisions* (2010).
- [2] A. K. Chaudhuri, *A short course on Relativistic Heavy Ion Collisions* (IOPP, 2014) [arXiv:1207.7028 \[nucl-th\]](#).
- [3] S. Borsanyi, Z. Fodor, C. Hoelbling, S. D. Katz, S. Krieg, and K. K. Szabo, *Phys. Lett. B* **730**, 99 (2014), [arXiv:1309.5258 \[hep-lat\]](#).
- [4] A. Bazavov *et al.* (HotQCD), *Phys. Rev. D* **90**, 094503 (2014), [arXiv:1407.6387 \[hep-lat\]](#).
- [5] N. Haque, A. Bandyopadhyay, J. O. Andersen, M. G. Mustafa, M. Strickland, and N. Su, *JHEP* **05**, 027 (2014), [arXiv:1402.6907 \[hep-ph\]](#).
- [6] R. Auerbeck, J. W. Harris, and B. Schenke, “Heavy-Ion Physics at the LHC,” in *The Large Hadron Collider: Harvest of Run 1*, edited by T. Schörner-Sadenius (2015) pp. 355–420.
- [7] P. Braun-Munzinger, V. Koch, T. Schäfer, and J. Stachel, *Phys. Rept.* **621**, 76 (2016), [arXiv:1510.00442 \[nucl-th\]](#).
- [8] W. Busza, K. Rajagopal, and W. van der Schee, *Ann. Rev. Nucl. Part. Sci.* **68**, 339 (2018), [arXiv:1802.04801 \[hep-ph\]](#).
- [9] D. Almaalol, A. Kurkela, and M. Strickland, *Phys. Rev. Lett.* **125**, 122302 (2020), [arXiv:2004.05195 \[hep-ph\]](#).
- [10] P. Romatschke, *Int. J. Mod. Phys. E* **19**, 1 (2010), [arXiv:0902.3663 \[hep-ph\]](#).
- [11] H. Niemi, G. S. Denicol, P. Huovinen, E. Molnar, and D. H. Rischke, *Phys. Rev. Lett.* **106**, 212302 (2011), [arXiv:1101.2442 \[nucl-th\]](#).
- [12] U. Heinz and R. Snellings, *Ann. Rev. Nucl. Part. Sci.* **63**, 123 (2013), [arXiv:1301.2826 \[nucl-th\]](#).
- [13] C. Gale, S. Jeon, and B. Schenke, *Int. J. Mod. Phys. A* **28**, 1340011 (2013), [arXiv:1301.5893 \[nucl-th\]](#).
- [14] M. Strickland, *Acta Phys. Polon. B* **45**, 2355 (2014), [arXiv:1410.5786 \[nucl-th\]](#).
- [15] C. Shen, Z. Qiu, H. Song, J. Bernhard, S. Bass, and U. Heinz, *Comput. Phys. Commun.* **199**, 61 (2016), [arXiv:1409.8164 \[nucl-th\]](#).
- [16] S. Ryu, J. F. Paquet, C. Shen, G. S. Denicol, B. Schenke, S. Jeon, and C. Gale, *Phys. Rev. Lett.* **115**, 132301 (2015), [arXiv:1502.01675 \[nucl-th\]](#).
- [17] A. Jaiswal and V. Roy, *Adv. High Energy Phys.* **2016**, 9623034 (2016), [arXiv:1605.08694 \[nucl-th\]](#).
- [18] S. Jeon and U. Heinz, “Introduction to Hydrodynamics,” in *Quark-Gluon Plasma 5*, edited by X.-N. Wang (2016) pp. 131–187.
- [19] P. Romatschke and U. Romatschke, *Relativistic Fluid Dynamics In and Out of Equilibrium*, Cambridge Monographs on Mathematical Physics (Cambridge University Press, 2019) [arXiv:1712.05815 \[nucl-th\]](#).
- [20] W. Florkowski, M. P. Heller, and M. Spalinski, *Rept. Prog. Phys.* **81**, 046001 (2018), [arXiv:1707.02282 \[hep-ph\]](#).
- [21] M. Alqahtani, M. Nopoush, R. Ryblewski, and M. Strickland, *Phys. Rev. Lett.* **119**, 042301 (2017), [arXiv:1703.05808 \[nucl-th\]](#).
- [22] G. Giacalone, J. Noronha-Hostler, M. Luzum, and J.-Y. Ollitrault, *Phys. Rev. C* **97**, 034904 (2018), [arXiv:1711.08499 \[nucl-th\]](#).
- [23] M. D. Sievert and J. Noronha-Hostler, *Phys. Rev. C* **100**, 024904 (2019), [arXiv:1901.01319 \[nucl-th\]](#).
- [24] M. Alqahtani, M. Nopoush, and M. Strickland, *Phys. Rev. C* **92**, 054910 (2015), [arXiv:1509.02913 \[hep-ph\]](#).
- [25] H. Alalawi and M. Strickland, *Phys. Rev. C* **102**, 064904 (2020), [arXiv:2006.13834 \[hep-ph\]](#).
- [26] M. Chojnacki, A. Kisiel, W. Florkowski, and W. Broniowski, *Comput. Phys. Commun.* **183**, 746 (2012), [arXiv:1102.0273 \[nucl-th\]](#).
- [27] M. Alqahtani, M. Nopoush, and M. Strickland, *Phys. Rev. C* **95**, 034906 (2017), [arXiv:1605.02101 \[nucl-th\]](#).
- [28] M. Alqahtani, M. Nopoush, R. Ryblewski, and M. Strickland, *Phys. Rev. C* **96**, 044910 (2017), [arXiv:1705.10191 \[nucl-th\]](#).
- [29] M. Alqahtani and M. Strickland, *Phys. Rev. C* **102**, 064902 (2020), [arXiv:2007.04209 \[nucl-th\]](#).
- [30] D. Almaalol, M. Alqahtani, and M. Strickland, *Phys. Rev. C* **99**, 044902 (2019), [arXiv:1807.04337 \[nucl-th\]](#).
- [31] M. Alqahtani and M. Strickland, *Eur. Phys. J. C* **81**, 1022 (2021), [arXiv:2008.07657 \[nucl-th\]](#).
- [32] M. Alqahtani, M. Nopoush, and M. Strickland, *Prog. Part. Nucl. Phys.* **101**, 204 (2018), [arXiv:1712.03282 \[nucl-th\]](#).
- [33] H. Alalawi, M. Alqahtani, and M. Strickland, *Symmetry* **14**, 329 (2022), [arXiv:2112.14597 \[nucl-th\]](#).
- [34] S. Jeon and L. G. Yaffe, *Phys. Rev. D* **53**, 5799 (1996), [arXiv:hep-ph/9512263](#).
- [35] J. Berges and S. Borsanyi, *Phys. Rev. D* **74**, 045022 (2006), [arXiv:hep-ph/0512155](#).
- [36] P. Romatschke, *Phys. Rev. D* **85**, 065012 (2012), [arXiv:1108.5561 \[gr-qc\]](#).
- [37] S. Borsanyi, G. Endrodi, Z. Fodor, A. Jakovac, S. D. Katz, S. Krieg, C. Ratti, and K. K. Szabo, *JHEP* **11**, 077 (2010), [arXiv:1007.2580 \[hep-lat\]](#).
- [38] M. Nopoush, R. Ryblewski, and M. Strickland, *Phys. Rev. C* **90**, 014908 (2014), [arXiv:1405.1355 \[hep-ph\]](#).
- [39] M. Strickland, <http://personal.kent.edu/~mstrick6/code/> (2019).
- [40] U. A. Wiedemann and U. W. Heinz, *Phys. Rept.* **319**, 145 (1999), [arXiv:nucl-th/9901094](#).
- [41] A. Adare *et al.* (PHENIX), *Phys. Rev. C* **92**, 034914 (2015), [arXiv:1504.05168 \[nucl-ex\]](#).
- [42] S. Acharya *et al.* (ALICE), *Phys. Rev. C* **96**, 064613 (2017), [arXiv:1709.01731 \[nucl-ex\]](#).
- [43] S. Pratt, *Phys. Rev. D* **33**, 1314 (1986).
- [44] G. F. Bertsch, *Nucl. Phys. A* **498**, 173C (1989).
- [45] S. V. Akkelin, R. Lednický, and Y. M. Sinyukov, *Phys. Rev. C* **65**, 064904 (2002), [arXiv:nucl-th/0107015](#).
- [46] U. A. Wiedemann and U. W. Heinz, *Phys. Rev. C* **56**, 3265 (1997), [arXiv:nucl-th/9611031](#).
- [47] M. Bystersky (STAR), *AIP Conf. Proc.* **828**, 533 (2006), [arXiv:nucl-ex/0511053](#).
- [48] M. Asakawa, T. Csorgo, and M. Gyulassy, *Phys. Rev. Lett.* **83**, 4013 (1999), [arXiv:nucl-th/9810034](#).
- [49] T. Csorgo and S. S. Padula, *Braz. J. Phys.* **37**, 949 (2007), [arXiv:0706.4325 \[nucl-th\]](#).
- [50] D. M. Dudek and S. S. Padula, *Phys. Rev. C* **82**, 034905 (2010), [arXiv:1006.5899 \[nucl-th\]](#).
- [51] M. A. Lisa, S. Pratt, R. Soltz, and U. Wiedemann, *Ann. Rev. Nucl. Part. Sci.* **55**, 357 (2005), [arXiv:nucl-ex/0505014](#).
- [52] V. M. Shapoval, P. Braun-Munzinger, I. A. Karpenko, and Y. M. Sinyukov, *Nucl. Phys. A* **929**, 1 (2014),

- arXiv:1404.4501 [hep-ph].
- [53] D. Kincses, M. I. Nagy, and M. Csanád, *Phys. Rev. C* **102**, 064912 (2020), arXiv:1912.01381 [hep-ph].
 - [54] P. Chakraborty, A. K. Pandey, and S. Dash, *Eur. Phys. J. A* **57**, 338 (2021), arXiv:2010.12161 [hep-ph].
 - [55] C. Plumberg, *Phys. Rev. C* **102**, 054908 (2020), arXiv:2008.01709 [nucl-th].
 - [56] J. Cimerman, C. Plumberg, and B. Tomášik, *PoS ICHEP2020*, 538 (2021), arXiv:2012.04412 [nucl-th].
 - [57] D. Kincses, M. Stefaniak, and M. Csanád, *Entropy* **24**, 308 (2022), arXiv:2201.07962 [hep-ph].
 - [58] S. S. Adler *et al.* (PHENIX), *Phys. Rev. Lett.* **93**, 152302 (2004), arXiv:nucl-ex/0401003.
 - [59] S. Afanasiev *et al.* (PHENIX), *Phys. Rev. Lett.* **103**, 142301 (2009), arXiv:0903.4863 [nucl-ex].
 - [60] M. Alqahtani and M. Strickland, *Phys. Rev. C* **102**, 064902 (2020), arXiv:2007.04209 [nucl-th].
 - [61] Y. M. Sinyukov, V. M. Shapoval, and V. Y. Naboka, *Nucl. Phys. A* **946**, 227 (2016), arXiv:1508.01812 [hep-ph].
 - [62] A. Kisiel, M. Gałażyn, and P. Bożek, *Phys. Rev. C* **90**, 064914 (2014), arXiv:1409.4571 [nucl-th].
 - [63] P. Chakraborty, A. K. Pandey, and S. Dash, *Eur. Phys. J. A* **57**, 338 (2021), arXiv:2010.12161 [hep-ph].
 - [64] H. Beker *et al.*, *Phys. Rev. Lett.* **74**, 3340 (1995).
 - [65] S. Chapman, P. Scotto, and U. W. Heinz, *Phys. Rev. Lett.* **74**, 4400 (1995), arXiv:hep-ph/9408207.
 - [66] S. V. Akkelin and Y. M. Sinyukov, *Phys. Lett. B* **356**, 525 (1995).
 - [67] T. Csorgo and B. Lorstad, *Phys. Rev. C* **54**, 1390 (1996), arXiv:hep-ph/9509213.
 - [68] I. G. Bearden *et al.* (NA44), *Phys. Rev. Lett.* **87**, 112301 (2001), arXiv:nucl-ex/0107005.
 - [69] S. A. Bass *et al.*, *Prog. Part. Nucl. Phys.* **41**, 255 (1998), arXiv:nucl-th/9803035.
 - [70] M. Bleicher *et al.*, *J. Phys. G* **25**, 1859 (1999), arXiv:hep-ph/9909407.
 - [71] J. Weil *et al.*, *Phys. Rev. C* **94**, 054905 (2016), arXiv:1606.06642 [nucl-th].