

A Ridge-Regularised Jackknifed Anderson-Rubin Test

Max-Sebastian Dovì *

International Monetary Fund

and

Anders Bredahl Kock

Department of Economics, University of Oxford and CREATES, Aarhus
University

and

Sophocles Mavroeidis

Department of Economics, University of Oxford

November 7, 2023

Abstract

We consider hypothesis testing in instrumental variable regression models with few included exogenous covariates but many instruments – possibly more than the number of observations. We show that a ridge-regularised version of the jackknifed Anderson and Rubin (1949, henceforth AR) test controls asymptotic size in the presence of heteroskedasticity, and when the instruments may be arbitrarily weak. Asymptotic size control is established under weaker assumptions than those imposed for recently proposed jackknifed AR tests in the literature. Furthermore, ridge-regularisation extends the scope of jackknifed AR tests to situations in which there are more instruments than observations. Monte-Carlo simulations indicate that our method has favourable finite-sample size and power properties compared to recently proposed alternative approaches in the literature. An empirical application on the elasticity of substitution between immigrants and natives in the US illustrates the usefulness of the proposed method for practitioners.

Keywords: instrumental variables, weak identification, high dimensional models, ridge regression.

*This research is funded by the European Research Council via Consolidator grant number 647152 and the German National Merit Foundation. The views expressed herein are those of the authors and should not be attributed to the IMF, its Executive Board, or its management. We thank Frank Kleibergen, Damian Kozbur, Anna Mikusheva, Bent Nielsen and Alexei Onatski for useful comments and discussions.

1 Introduction

Instrumental variables (IVs) are commonly employed in economics and related fields to estimate causal effects from observational data. The use of a large number of IVs has gained popularity due to weak identification, where researchers aim to capture limited exogenous variation in endogenous covariates and obtain more precise inference. One example is Mendelian randomisation in biology, where weakly associated genetic mutations are used as IVs, and the number of IVs can exceed the number of observations (Davies et al., 2015; Burgess and Thompson, 2021). Other prominent examples are the granular IV approach (Gabaix and Koijen, 2020) and the saturation approach to identify treatment effects (Blandhol et al., 2022).¹ However, it is crucial to have reliable inference methods that account for the potential lack of joint informativeness of a large number of weak IVs, especially when pretesting the strength of IVs is impractical or not available due to the excessive number of IVs compared to observations. The present paper contributes to the literature on the development of such methods.

We propose a ridge-regularised jackknifed Anderson-Rubin (RJAR) test to construct confidence sets for the coefficients of endogenous variables in weakly-identified and heteroskedastic IV models when the number of IVs is large. Jackknife-based methods have recently been used in this context because they are applicable in an asymptotic framework where the number of IVs diverges with the number of observations. However, by relying on existing central limit theorems developed for standard projection matrices, these methods require that the number of IVs be less than the number of observations, and often perform

¹Recent examples of applications with many IVs include Mueller-Smith (2022), who uses judge dummies interacted with individual covariates as IVs to identify causal effects of incarceration; van Duijn and Rouwendal (2021), who derive an equation for residential sorting that produces many more IVs than observations; and Lönn and Schotman (2022), who derive structural asset-pricing models that lead to a vast number of moment conditions.

poorly when the number of IVs is close to (but still less than) the number of observations. Recently-proposed regularisation approaches for inference under many IVs require strong identification or a sparse relationship between the endogenous variables and the IVs to work well. By combining jackknifing with ridge regularisation, we provide a test that has the desired asymptotic size under heteroskedasticity, arbitrarily weak identification, and more IVs than observations, all while achieving good power both when the relationship between the endogenous variables and the IVs is sparse and when it is dense.

Throughout this paper, we focus on Anderson and Rubin (1949, henceforth AR) tests. This is because, in addition to being robust to weak IVs, they are also robust to arbitrary relationships between the endogenous variables and the IVs, since they make no assumption on the first-stage projection of the endogenous variables on the IVs. In the context of AR tests with an increasing number of IVs, it is helpful to distinguish three different asymptotic regimes.

The first ‘moderately many’ IVs regime allows the number of IVs, k_n , to grow with the sample size, n , but still requires it to be asymptotically negligible with respect to the sample size. Examples include Andrews and Stock (2007), who require $k_n/n^{1/3} \rightarrow 0$, and Phillips and Gao (2017), who require $k_n/n \rightarrow 0$.

The second ‘many’ IVs regime allows the number of IVs to be of the same order of magnitude as the number of observations. Anatolyev and Gospodinov (2011) provide an AR test that remains valid for $k_n/n \rightarrow \tau$, $0 \leq \tau < 1$, $n \rightarrow \infty$, provided that the error terms are homoskedastic and the IVs satisfy a restrictive balanced-design assumption.^{2,3} Bun et al. (2020) provide analogous results for the GMM version of the AR statistic under the assumption of independently and identically distributed (i.i.d.) data. These results

²See Anatolyev and Yaskov (2017) and Crudu et al. (2020) for a discussion of the restrictiveness of the balanced-design assumption of Anatolyev and Gospodinov (2011).

³See Kaffo and Wang (2017) for a bootstrapped version of the Anatolyev and Gospodinov (2011) AR test.

were recently extended in the form of a jackknifed AR statistic by Crudu et al. (2020, henceforth CMS) and Mikusheva and Sun (2022, henceforth MS) to the case where errors are allowed to display arbitrary heteroskedasticity, and the only assumption on the IVs is that the diagonal entries of the projection matrix of the IVs are bounded away from unity from above.⁴

The third ‘very many’ IVs regime allows the number of IVs to grow with n , and further allows the number of IVs to be greater than the number of observations. Belloni et al. (2012, henceforth BCCH) propose a Sup Score test that remains valid under mild conditions, and allows the number of IVs to increase exponentially with the sample size. Carrasco and Tchuente (2016, henceforth CT) propose a ridge-regularised AR statistic that allows for more IVs than observations under the assumption of i.i.d. data and homoskedasticity. Kapetanios et al. (2015) extend Bai and Ng (2010) by proposing weak-identification robust factor-based tests that in principle allow for the number of IVs to be larger than the number of observations, provided that the factor structure of the IVs is sufficiently strong.

Using the notation of the model introduced in the next section, Table 1 provides a schematic overview of the main assumptions and results in the literature on inference that is robust to many weak IVs.

Our test provides a twofold extension of the existing literature. First, it allows for valid inference under many IVs and heteroskedastic errors while further weakening the assumptions of similar tests proposed by CMS and MS. This is made possible by deriving the limiting behaviour of the RJAR statistic from the bottom up, without relying on the existing results in Chao et al. (2012) or Hansen and Kozbur (2014). Second, this

⁴Boot and Ligtenberg (2023); Matsushita and Otsu (2022); Lim et al. (2022) propose weak-identification robust jackknife-based procedures for inference with many IVs. However, these methods make additional assumptions on the first-stage projection of the endogenous variables on the IVs, and hence fall outside of the scope of this paper.

test allows for more IVs than observations under arbitrary heteroskedasticity of the error terms. The only other approach currently available in the literature that is robust to heteroskedastic error terms and more IVs than observations is the Sup Score test of BCCH. Simulations show that the RJAR test has power comparable to the Sup Score test of BCCH whenever the signal in the first stage is sparse (i.e., only a few of the IVs are informative), and substantially more power when the signal in the first stage is dense (i.e., not sparse). Simulations also show that the RJAR test is as powerful as, and in some cases more powerful than, the AR test of CT, the validity of which has been established only under homoskedastic error terms. Finally, we provide a comparison of the most recently proposed approaches to conducting inference in possibly heteroskedastic linear IV models when the number of IVs is not negligible with respect to the sample size. Indeed, using extensive simulation evidence and an empirical application based on Card (2009), we provide a comparison between these existing ‘state-of-the-art’ methods in a controlled and comparable setting.

In the rest of the paper, we use the following notation. I_p denotes the $p \times p$ identity matrix. For an $m \times 1$ vector $a = [a_1, \dots, a_m]'$, $\|a\|_2 := \sqrt{\sum_{j=1}^m a_j^2}$. The entry (i, j) for an $m \times p$ matrix A is denoted as A_{ij} for $1 \leq i \leq m$, $1 \leq j \leq p$. $\text{tr}(A) := \sum_{i=1}^m A_{ii}$ for any $m \times m$ matrix A with entries given by A_{ij} for $1 \leq i, j \leq m$, and $\|A\|_F := \sqrt{\text{tr}(A'A)}$ denotes the Frobenius norm of A . The remaining notation follows standard conventions.

The structure of the paper is as follows. Section 2 specifies the linear IV model considered throughout. Section 3 introduces the RJAR test, and provides the main asymptotic results. Section 4 provides simulation evidence on the size and power of our RJAR test and compares it with the tests proposed by BCCH, CT, CMS and MS. Section 5 considers an empirical application based on Card (2009). Section 6 concludes. All proofs are given in the Supplementary Material.

Table 1: Anderson and Rubin (1949) tests with many IVs: schematic comparison of main assumptions and results in the literature.

	k_n	Z	ε
Kaffo and Wang (2017); Anatolyev and Gospodinov (2011)	$k_n/n \rightarrow \tau, 0 \leq \tau < 1,$ $n \rightarrow \infty$	Z is fixed, obeys restrictive balanced design assumption	i.i.d., $\mathbb{E}[\varepsilon_i] = 0,$ $\mathbb{E}[\varepsilon_i^4] < \infty$
Belloni et al. (2012)	$\log(\max(k_n, n)) =$ $o(n^{1/3}), n \rightarrow \infty$	Z is fixed	independent, $\mathbb{E}[\varepsilon_i] = 0,$ $\mathbb{E}[\varepsilon_i^3] < \infty$
Kapetanios et al. (2015)	Factor-dependent	Potentially dependent data, $\mathbb{E}[Z_{il}^4] < \infty,$ $l = 1, \dots, k_n, \mathbb{E}[\varepsilon_i^4] < \infty$	
Carrasco and Tchuente (2016)	$n \rightarrow \infty$	$Z_i \varepsilon_i$ is i.i.d., $\mathbb{E}[Z_i \varepsilon_i] = 0, \mathbb{E}[X_{ig}^2] < \infty$	
Bun et al. (2020)	$k_n/n \rightarrow \tau, 0 \leq \tau < 1,$ $n \rightarrow \infty$	$Z_i \varepsilon_i$ is i.i.d., Z obeys restrictive balanced design assumption, $\mathbb{E}[Z_i \varepsilon_i] = 0,$ $\mathbb{E}[Z_i^8 \varepsilon_i^8] < \infty$	
Crudu et al. (2020)	$k_n/n \rightarrow \tau, 0 \leq \tau < 1,$ $k_n \rightarrow \infty$ as $n \rightarrow \infty$	Z is fixed, $P_{ii} \leq 1 - \delta,$ $0 < \delta < 1$	independent, $\mathbb{E}[\varepsilon_i] = 0,$ $\mathbb{E}[\varepsilon_i^4] < \infty$
Mikusheva and Sun (2022)	$k_n/n \rightarrow \tau, 0 \leq \tau < 1,$ $k_n \rightarrow \infty$ as $n \rightarrow \infty$	Z is fixed, $P_{ii} \leq 1 - \delta,$ $0 < \delta < 1$	independent, $\mathbb{E}[\varepsilon_i] = 0,$ $\mathbb{E}[\varepsilon_i^6] < \infty$
RJAR	$r_n \rightarrow \infty$ as $n \rightarrow \infty$	Z is fixed, $\liminf_{n \rightarrow \infty} \frac{1}{r_n} \sum_{i=1}^n \sum_{j \neq i} (P_{ij}^{\gamma_n})^2 > 0$ 0	independent, $\mathbb{E}[\varepsilon_i] = 0,$ $\mathbb{E}[\varepsilon_i^4] < \infty$

Notes:

n is the number of observations, k_n is the number of IVs, and g is the number of endogenous variables. Z is the $n \times k_n$ matrix of IVs. X is the $n \times g$ matrix of endogenous variables. ε is the $n \times 1$ vector of structural error terms. $r_n := \text{rank}(Z)$. See also Equation (1) below.

$P := Z(Z'Z)^{-1}Z'$, $P^{\gamma_n} := Z(Z'Z + \gamma_n I_{k_n})^{-1}Z'$ for $\gamma_n \geq 0$ if $r_n = k_n$ and $\gamma_n \geq \gamma_- > 0$ if $r_n < k_n$.

2 Model

We consider the heteroskedastic linear IV model given by

$$y = X\beta + \varepsilon \tag{1a}$$

$$X = Z\Pi + V, \tag{1b}$$

where y is an $n \times 1$ vector containing the dependent variable, X is an $n \times g$ matrix containing the endogenous variables, β is a $g \times 1$ coefficient vector, ε is an $n \times 1$ vector containing the structural error terms, Z is an $n \times k_n$ matrix containing the IVs, Π is a $k_n \times g$ coefficient matrix, and V is an $n \times g$ matrix containing the first-stage errors. k_n can diverge with n , but g is fixed. Also, let y_i , X_i , ε_i , Z_i , and V_i denote the i^{th} row of y , X , ε , Z , and V , respectively. As in BCCH, CMS and MS, we treat Z as fixed (non-stochastic),⁵ and assume that any exogenous covariates have been partialled out (see the discussion of Assumption 3 below). We *exclusively* consider methods that allow for arbitrarily weak identification, i.e., methods that control asymptotic size irrespective of the value of Π .

Inference is conducted on the coefficient vector β by testing hypotheses of the following type for a prespecified $\beta_0 \in \mathbb{R}^g$:

$$H_0 : \beta = \beta_0 \text{ vs. } H_1 : \beta \neq \beta_0. \tag{2}$$

For a given non-randomised test of asymptotic size $\alpha \in (0, 1)$, a confidence set of asymptotic coverage $1 - \alpha$ can be constructed as the collection of those β_0 for which H_0 in Equation (2) is not rejected. For convenience, define

$$e(\beta_0) := [e_1(\beta_0), \dots, e_n(\beta_0)]', \quad e_i(\beta_0) := y_i - X_i\beta_0, \quad i = 1, \dots, n, \tag{3}$$

which we refer to as the structural error under the null hypothesis.

⁵The treatment of IVs as non-stochastic is an assumption that has been commonly used in several of the papers that are most closely related to ours, see Table 1. With stochastic IVs, one can interpret the results as holding conditional on Z , see also CMS Footnote 1.

It will become apparent below that so long as the error term, ε , remains additive, the linearity in the structural equation (1a) and the first-stage equation (1b) can be relaxed to allow for any (known) real-valued function, without affecting the asymptotic size of the RJAR test.

3 The RJAR test

This section introduces our proposed RJAR test, derives its large sample properties under the null hypothesis in Equation (2), and discusses its relationship to the most closely related tests in the literature: the ridge-regularised AR test of CT, the jackknifed AR tests of CMS and MS, and the Sup Score test of BCCH.

3.1 Definition of the RJAR test

The original AR test of the null hypothesis in Equation (2) can be thought of as a test that the IVs are exogenous using the implied structural errors in Equation (3). More specifically, the AR test is a Wald test of the significance of the IVs in the auxiliary regression of the structural errors under the null, $e_i(\beta_0)$, on the IVs, Z_i .⁶ The weak-IV-robust AR test of the null hypothesis in Equation (2) with asymptotic size α rejects the null if and only if the AR statistic exceeds the $1 - \alpha$ quantile of a χ^2 distribution with k_n degrees of freedom. When the number of IVs k_n grows with n , i.e., when there are many (potentially weak) IVs, the χ^2 approximation of the original AR statistic breaks down. The recently proposed AR test of CT, which we shall briefly review in Section 3.3, uses ridge-regularisation to allow for a growing number of IVs that may even exceed the sample size, but is not robust to arbitrary heteroskedasticity in the error terms. The recent papers by CMS and MS, which

⁶The AR statistic is defined as $e(\beta_0)'Z\hat{\Sigma}^{-1}Z'e(\beta_0)/n$, where $\hat{\Sigma}$ is a consistent estimator of $\text{Var}[Z'e(\beta_0)/\sqrt{n}]$.

we shall also briefly review in Section 3.3, propose jackknifed versions of the AR test that remain valid when k_n grows with n , but require $k_n < n$. Our proposed method combines ridge regularisation with jackknifing of the auxiliary regression of $e_i(\beta_0)$ on Z_i to allow for a weak-identification robust test capable of dealing with both more IVs than observations and arbitrary heteroskedasticity in the error terms.

We first standardise the IVs in-sample (after partialling out any covariates) as in BCCH (p. 2393) so that

$$\frac{1}{n} \sum_{i=1}^n Z_{ij}^2 = 1 \quad \text{for } j = 1, \dots, k_n. \quad (4)$$

The RJAR test for the testing problem in Equation (2) is then based on the following statistic:

$$RJAR_{\gamma_n}(\beta_0) := \frac{1}{\sqrt{r_n} \sqrt{\hat{\Phi}_{\gamma_n}(\beta_0)}} \sum_{i=1}^n \sum_{j \neq i} P_{ij}^{\gamma_n} e_i(\beta_0) e_j(\beta_0), \quad (5)$$

where $r_n := \text{rank}(Z)$ (assumed to be positive without loss of generality),

$$\hat{\Phi}_{\gamma_n}(\beta_0) := \frac{2}{r_n} \sum_{i=1}^n \sum_{j \neq i} (P_{ij}^{\gamma_n})^2 e_i^2(\beta_0) e_j^2(\beta_0), \quad (6)$$

and $P^{\gamma_n} := Z(Z'Z + \gamma_n I_{k_n})^{-1} Z'$ is the ridge-regularised projection matrix with $\gamma_n \geq 0$ if $r_n = k_n$ and $\gamma_n > 0$ if $r_n < k_n$. γ_n is a (sequence of) regularisation parameter(s) whose choice we discuss below. We note that setting $\gamma_n = 0$ when $r_n = k_n$ corresponds to the case where a standard least-squares projection matrix $Z(Z'Z)^{-1} Z'$ is used to construct the RJAR statistic. This is the standard jackknife statistic. We also note that the r_n -scaling in the denominator of the RJAR statistic cancels with the r_n in the denominator of $\hat{\Phi}_{\gamma_n}(\beta_0)$.

We set the regularisation parameter γ_n to

$$\gamma_n^* := \max \arg \max_{\gamma_n \in \Gamma_n} \sum_{i=1}^n \sum_{j \neq i} (P_{ij}^{\gamma_n})^2, \quad (7)$$

where $\Gamma_n := \{\gamma_n \in \mathbb{R} : \gamma_n \geq 0 \text{ if } r_n = k_n, \text{ and } \gamma_n \geq \gamma_- > 0 \text{ if } r_n < k_n\}$ for some constant γ_- not depending on n . The existence of γ_n^* is shown in Lemma 3 in the Supplementary

Material. We let γ_n^* be an element of $\arg \max_{\gamma_n \in \Gamma_n} \sum_{i=1}^n \sum_{j \neq i} (P_{ij}^{\gamma_n})^2$ out of conservativeness, i.e., to make Assumption 3 below as plausible as possible given the IVs. Furthermore, we let γ_n^* be the maximal element of this set because the maximiser is not necessarily unique without imposing additional assumptions on the singular values and left-singular vectors of the IVs (although in practice we only found unique maximisers). We choose to take the maximum of the maximisers to make the smallest eigenvalues of the ridge-regularised Gram matrix, $Z'Z + \gamma_n I_{k_n}$, as far away from zero as possible when $r_n < k_n$. To see that γ_n^* maximises the smallest eigenvalue of $Z'Z + \gamma_n I_{k_n}$ among the elements of $\arg \max_{\gamma_n \in \Gamma_n} \sum_{i=1}^n \sum_{j \neq i} (P_{ij}^{\gamma_n})^2$, notice that due to the symmetry of $Z'Z + \gamma_n I_{k_n}$, its smallest eigenvalue can be expressed as

$$\min_{a \in \mathbb{R}^{k_n} : \|a\|_2=1} a'(Z'Z + \gamma_n I_{k_n})a = \min_{a \in \mathbb{R}^{k_n} : \|a\|_2=1} a'(Z'Z)a + \gamma_n = \gamma_n,$$

where the first equality used that $a'a = 1$, and the second equality used that the smallest eigenvalue of $Z'Z$ is 0 when the rank r_n of Z is less than k_n .

We now have all the ingredients to define our new test.

Definition 1. The RJAR test rejects $H_0 : \beta = \beta_0$ in Equation (2) at significance level $\alpha \in (0, 1)$ if and only if

$$RJAR_{\gamma_n^*}(\beta_0) > \mathcal{Q}(1 - \alpha), \tag{8}$$

where $RJAR_{\gamma_n}(\beta_0)$ is defined in Equation (5), γ_n^* is defined in Equation (7), and $\mathcal{Q}(1 - \alpha)$ is the $(1 - \alpha)$ quantile of the Standard Normal distribution.

3.2 Asymptotic properties of the RJAR test

We make the following assumptions to derive the limiting distribution of $RJAR_{\gamma_n^*}(\beta_0)$ under the null hypothesis in Equation (2).

Assumption 1. $\{\varepsilon_i\}_{i \in \mathbb{N}}$ is a sequence of independent random variables satisfying $\mathbb{E}[\varepsilon_i] = 0$, $\inf_{i \in \mathbb{N}} \text{Var}[\varepsilon_i] > 0$, and $\sup_{i \in \mathbb{N}} \mathbb{E}[\varepsilon_i^4] < \infty$.

Assumption 2. $r_n = \text{rank}(Z) \rightarrow \infty$ as $n \rightarrow \infty$.

Assumption 3.

1. If $r_n = k_n$, then there exists a $\gamma_n \in [0, \infty)$ such that $\liminf_{n \rightarrow \infty} \frac{1}{r_n} \sum_{i=1}^n \sum_{j \neq i} (P_{ij}^{\gamma_n})^2 > 0$.
2. If $r_n < k_n$, then there exists a $\gamma_- > 0$ and a $\gamma_n \in [\gamma_-, \infty)$ such that

$$\liminf_{n \rightarrow \infty} \frac{1}{r_n} \sum_{i=1}^n \sum_{j \neq i} (P_{ij}^{\gamma_n})^2 > 0.$$

Assumption 1 is a mild condition on the structural error terms, and allows for conditional heteroskedasticity. It is the same as in CMS. It is slightly less restrictive than the one in MS (who require finite sixth moments on the structural error terms), and slightly more restrictive than the one in BCCH (who require finite third moments).⁷

Assumption 2 is a weak technical assumption. It implies that both k_n and n diverge. It also allows for the sum of the number of IVs and the number of exogenous covariates to be larger than the number of observations, provided that the number of exogenous covariates that have been partialled out be sufficiently small (so that the rank of the matrix of partialled IVs continues to diverge).⁸ This assumption is weaker than the restriction on the dimensionality in MS and CMS, who require $r_n = k_n$, and $k_n < n$ for each $n \in \mathbb{N}$, as well as $k_n \rightarrow \infty$ as $n \rightarrow \infty$. BCCH prove asymptotic size control of their Sup Score test under the assumption that $\log k_n = o(n^{1/3})$.

⁷It is difficult to allow for autocorrelated errors in our framework, since our proof relies on casting the RJAR statistic as a degenerate U-statistic, which requires that ε_i be independent of ε_j for $i \neq j$.

⁸More formally, suppose that W is an $n \times l_n$ matrix of covariates with rank l_n , and define $M_W := I_n - W(W'W)^{-1}W'$. Furthermore, let \tilde{Z} be the $n \times k_n$ matrix of IVs prior to partialling out the controls W , and let $\tilde{r}_n := \text{rank}(\tilde{Z})$, such that $Z = M_W \tilde{Z}$ and $r_n := \text{rank}(Z) \leq \min(n - l_n, \tilde{r}_n)$. Therefore, l_n can diverge as $n \rightarrow \infty$ without contradicting $r_n \rightarrow \infty$, which means that a growing number of exogenous controls can be accommodated.

3.2.1 Assumption 3 when $k_n < n$

Assumption 3 is a high-level assumption on the number of IVs and their correlation structure. Assumption 3 implies that γ_n^* satisfies $\liminf_{n \rightarrow \infty} \frac{1}{r_n} \sum_{i=1}^n \sum_{j \neq i} (P_{ij}^{\gamma_n^*})^2 > 0$. In the absence of exogenous covariates and when $k_n < n$ (as in CMS and MS), Assumption 3 is weaker than the *balanced-design* assumption in CMS and MS which requires for $P := Z(Z'Z)^{-1}Z'$ that

$$\max_{1 \leq i \leq n} P_{ii} \leq 1 - \delta \quad \text{for all } n \in \mathbb{N}, \quad (9)$$

for some $0 < \delta < 1$. This is stated formally in part 1 of the following Proposition.

Proposition 1. Suppose (as in CMS and MS) that $\text{rank}(P) = k_n$.

1. If there exists a $\delta \in (0, 1)$ such that $\max_{1 \leq i \leq n} P_{ii} \leq 1 - \delta$ for all $n \in \mathbb{N}$ then Assumption 3 is satisfied.
2. For any $\delta \in (0, 1)$, let $\mathcal{A}_n(\delta) := \{i \in \{1, \dots, n\} : P_{ii} \geq 1 - \delta\}$. If there exists a $\delta' \in (0, 1)$ such that $\frac{1}{k_n} |\mathcal{A}_n(\delta')| \rightarrow 0$ then Assumption 3 is satisfied.

Part 2. of Proposition 1 implies that Assumption 3 can be satisfied — even when the balanced-design assumption is not — as long as the number of diagonal elements of P “close to 1” increases slower than k_n . Note also that if for some $\delta' \in (0, 1)$ it holds that $\max_{1 \leq i \leq n} P_{ii} \leq 1 - \delta'$ for all $n \in \mathbb{N}$, then $\mathcal{A}_n(\delta') = \emptyset$. Thus, part 1. of Proposition 1 actually follows from Part 2. However, we have chosen to keep part 1. as a separate statement to explicitly state that the balanced-design assumption implies Assumption 3.

3.2.2 Assumption 3 when $k_n \geq n$

In case $k_n \geq n$ the following proposition provides sufficient conditions for Assumption 3 to be satisfied with probability one in case Z is random.

Proposition 2. Let the entries of Z be i.i.d. with a mean zero and variance one. In addition, let $p > 2$ satisfy $\mathbb{E}|Z_{11}|^{4p} < \infty$ and let $k_n = \tau n$ for $\tau \in [1, \infty)$. Then, if the distribution of Z_{11} is absolutely continuous with respect to the Lebesgue measure, there exists a constant $\eta > 0$ such that for $\gamma_{n,\eta} = \eta n$ it holds with probability one that

$$\liminf_{n \rightarrow \infty} \frac{1}{r_n} \sum_{i=1}^n \sum_{j \neq i}^n (P_{ij}^{\gamma_{n,\eta}})^2 > 0.$$

Note that Assumption 3 is satisfied in particular when the entries of Z are i.i.d Gaussian. The latter was used in Hansen and Kozbur (2014) to provide a set of sufficient conditions for their assumptions to be satisfied. The proof of Proposition 2 also sheds further light on the exact value of η . To summarize, Propositions 1 and 2 show that Assumption 3 is likely to be satisfied; this can be the case even in settings in which the assumptions underlying previous methods are violated.

If very small values of $\frac{1}{r_n} \sum_{i=1}^n \sum_{j \neq i} (P_{ij}^{\gamma_n})^2$ are observed, then Assumption 3 may be questionable. If this is the case, practitioners could make Assumption 3 more plausible by suitably modifying the matrix of IVs, Z . This could include the dropping of IVs (either randomly or motivated by economic reasoning, but not informed by the in-sample correlation of the IVs with the endogenous variable), or the (iterative) removal of certain observations. If sufficient data is available to split the sample, a data-driven selection of IVs on one split of the sample for use on the other is also possible.

3.2.3 Asymptotic normality of the RJAR test statistic

We are now in a position to state the asymptotic distribution of the RJAR test under the null hypothesis.

Theorem 1. Suppose Assumptions 1–3 and the null hypothesis in Equation (2) hold. Consider any sequence γ_n such that $\liminf_{n \rightarrow \infty} \frac{1}{r_n} \sum_{i=1}^n \sum_{j \neq i} (P_{ij}^{\gamma_n})^2 > 0$. Then, the statistic

$RJAR_{\gamma_n}(\beta_0)$ defined in Equation (5) satisfies

$$RJAR_{\gamma_n}(\beta_0) \xrightarrow{d} \mathcal{N}[0, 1].$$

Corollary 1. Under Assumptions 1–3 and the null hypothesis in Equation (2), the RJAR test given in Definition 1 (i.e. using $\gamma_n = \gamma_n^*$ for all $n \in \mathbb{N}$) has asymptotic size α .

Notice that we did not impose any assumption on the coefficients of the instruments Π in the first-stage regression in Equation (1). Therefore, the RJAR test is robust to arbitrarily weak identification.

3.3 Closest alternatives in the literature

The RJAR test combines two existing approaches in the literature. It uses ridge-regularisation as in CT to allow for $r_n < k_n$, and jackknifing as in CMS and MS to allow for arbitrary heteroskedasticity in the error terms.

The RJAR test is similar to the ridge-regularised AR test proposed by CT given by

$$AR_{CT} = \frac{ne(\beta_0)'P^\theta e(\beta_0)}{e(\beta_0)'(I_n - P^\theta)e(\beta_0)},$$

where $P^\theta = Z(Z'Z + \theta I_k)^{-1}$ for some fixed scalar θ that does not depend on n , where $\theta \geq 0$ if $r_n = k_n$, and $\theta > 0$ if $r_n < k_n$. CT show that under the assumption of homoskedastic error terms, AR_{CT} converges to an infinite sum of weighted χ_1^2 distributions. Since the limiting distribution depends on an infinite number of unobserved weights, CT propose a bootstrap procedure to derive the critical values for AR_{CT} . The distinguishing features of the RJAR test are the data-driven and unique penalty parameter used to regularise the projection matrix (we find substantial sensitivity of the performance of AR_{CT} to different values of θ), the robustness to arbitrary heteroskedasticity in the error terms, and its computational speed (it uses standard Normal asymptotic critical values instead of the bootstrap).

Robustness to arbitrary heteroskedasticity in the error terms is achieved through jackknifing, as in CMS and MS. The distinguishing feature of the RJAR test to the tests pro-

posed in CMS and MS is the use of a ridge-regularised projection matrix P^{γ_n} , which makes the RJAR test applicable also when $k_n > r_n$, unlike the aforementioned two tests that use the standard least-squares projection matrix $Z'(Z'Z)^{-1}Z'$, and cannot be computed when $k_n > r_n$.

CMS assume $r_n = k_n < n$, and propose the jackknifed AR statistic given by

$$AR_{CMS}(\beta_0) := \frac{1}{\sqrt{k_n} \sqrt{\hat{\Phi}_{CMS}(\beta_0)}} \sum_{i=1}^n \sum_{j \neq i} C_{ij} e_i(\beta_0) e_j(\beta_0),$$

where $C := A - B$, $A := P + \Delta$, $B := (I_n - P)D(I_n - D)^{-1}(I_n - P)$, $\Delta := PD(I_n - D)^{-1}P - \frac{1}{2}PD(I_n - D)^{-1} - \frac{1}{2}D(I_n - D)^{-1}P$, and D is the diagonal matrix containing the diagonal elements of P . $\hat{\Phi}_{CMS}(\beta_0) := \frac{2}{k_n} \sum_{i=1}^n \sum_{j \neq i} C_{ij}^2 e_i^2(\beta_0) e_j^2(\beta_0)$. Under the null hypothesis in Equation (2), CMS show that $AR_{CMS}(\beta_0)$ converges to a Standard Normal distribution. The CLT underlying this result is a modified version of Lemma A2 of Chao et al. (2012) proposed in Bekker and Cruadu (2015, Appendix A.4).

MS also assume that $r_n = k_n < n$, and propose a different jackknifed AR statistic than CMS that can be obtained from $RJAR_{\gamma_n}(\beta_0)$ in Equation (5) by setting $\gamma_n = 0$, and replacing $\hat{\Phi}_{\gamma_n}(\beta_0)$ with

$$\hat{\Phi}_{MS}(\beta_0) := \frac{2}{k_n} \sum_{i=1}^n \sum_{j \neq i} \frac{P_{ij}^2}{M_{ii}M_{jj} + M_{ij}^2} [e_i(\beta_0)M_i e(\beta_0)] [e_j(\beta_0)M_j e(\beta_0)], \quad (10)$$

where $M = I_n - P$, and M_i is the i^{th} row of M . The reason why the unregularised jackknifed AR test in MS uses $\hat{\Phi}_{MS}(\beta_0)$ instead of the variance estimator given in Equation (6) evaluated at $\gamma_n = 0$, is because, according to their Theorem 4, and the discussion in Section 4.2.1, the former yields higher power than the latter. It follows that the unregularised version of our RJAR test, which arises when $\gamma_n^* = 0$ in Equation (7), will be dominated by the jackknifed AR test of MS in terms of power, and practitioners may prefer the latter when $r_n = k_n$ and the balanced-design assumption is satisfied. This can have implications for the finite-sample performance of the jackknifed AR test of MS compared to the RJAR, which we investigate in Section 4.

The only other existing test that allows for $r_n < k_n$ and arbitrary heteroskedasticity is the Sup Score test of BCCH. BCCH first standardise the IVs as in Equation (4), and then propose the Sup Score statistic given by

$$S(\beta_0) = \max_{1 \leq j \leq k_n} \frac{\left| \frac{1}{\sqrt{n}} \sum_{i=1}^n e_i(\beta_0) Z_{ij} \right|}{\sqrt{\frac{1}{n} \sum_{i=1}^n (e_i(\beta_0))^2 Z_{ij}^2}}.$$

BCCH propose to use the critical value $\nu_\alpha = c_{BCCH} \mathcal{Q}(1 - \alpha/(2k_n))$, $c_{BCCH} > 1$ and $\alpha \in (0, 1)$. They show that comparing their Sup Score statistic to this critical value yields a test of the null hypothesis in Equation (2) that has asymptotic size less than or equal to α . Being a supremum-norm test suggests that the BCCH Sup Score test will work well with a sparse first stage (i.e. where only a few elements of Π are zero), but may have lower power than the RJAR test when the first stage is dense. This is verified in the simulations in Section 4.

4 Simulations

We now investigate the size and power properties of the RJAR test and compare them to those of the tests proposed in CT, CMS, MS, and BCCH. We take our simulation setup from Hansen and Kozbur (2014) who in turn take theirs from BCCH. The DGP is given by

$$y_i = X_i \beta + \varepsilon_i \tag{11a}$$

$$X_i = Z_i' \pi + v_i, \tag{11b}$$

for $i = 1, \dots, n = 100$. The IVs Z_i are independent and identically Gaussian with mean 0 and $\text{Var}[Z_{il}] = 0.3$ and $\text{Corr}[Z_{il}, Z_{im}] = 0.5^{|l-m|}$.⁹ The error terms are given by

$$\begin{bmatrix} \varepsilon_i \\ v_i \end{bmatrix} \sim \mathcal{N}\left[0, \begin{bmatrix} \sigma_\varepsilon^2 & \sigma_{\varepsilon v} \\ \sigma_{\varepsilon v} & \sigma_v^2 \end{bmatrix}\right]$$

with $\sigma_\varepsilon^2 = 2$, $\sigma_v^2 = 1$ and $\sigma_{\varepsilon v} = 0.6\sigma_\varepsilon\sigma_v$.

$\pi = \zeta\kappa$, where κ is a vector of zeros and ones that varies with the type of DGP considered (sparse or dense, as modelled below), and ζ is some scalar that ensures that for a given concentration parameter, μ^2 , the following relationship is satisfied:

$$\mu^2 = \frac{n\pi'\mathbb{E}[Z_i Z_i']\pi}{\sigma_v^2}.$$

This implies that

$$\zeta = \sqrt{\frac{\sigma_v^2 \mu^2}{n\kappa'\mathbb{E}[Z_i Z_i']\kappa}}.$$

To illustrate how the sparsity structure of the first stage in Equation (11b) can affect the size and power of the studied tests, we consider both a sparse first stage and a dense first stage. Sparsity in the first stage is modelled by setting $\kappa = [\iota'_5, 0'_{k_n-5}]'$, where ι_q is a $q \times 1$ vector of ones, and 0_q is a $q \times 1$ vector of zeros. Denseness in the first stage is modelled by setting $\kappa = [\iota'_{0.4k_n}, 0'_{0.6k_n}]'$.

We consider $k_n = 30, 90, 190$. In the context of Assumption 3, we search over values greater than 1 when choosing γ_n^* in case $r_n < k_n$. For the case of 30 IVs, the RJAR test does not impose any regularisation ($\gamma_n^* = 0$). For the case of 90 IVs, $\gamma_n^* = 12.048$. We note that in the latter case $\sum_{i=1}^n \sum_{j \neq i} (P_{ij}^{\gamma_n^*})^2 = 11.123 > 8.845 = \sum_{i=1}^n \sum_{j \neq i} (P_{ij})^2$. This shows that even in the case where $r_n < n$, ridge regularisation can make Assumption 3 strictly more plausible. For the case of 190 IVs, $\gamma_n^* = 109.187$.

⁹Simulations in Appendix D show that the results remain qualitatively unchanged if uncorrelated Gaussian IVs are considered instead.

The variance estimator of MS occasionally yields a negative value. These cases are conservatively interpreted as a failure to reject the null hypothesis. As recommended by BCCH, $c_{BCCH} = 1.1$. As in the simulation section in CT, we set $\theta = 0.05$. The number of Monte Carlo replications is 10,000.

Appendix B provides additional simulation evidence on inference with heteroskedastic error terms. Appendix C provides additional simulation evidence on projection-based inference.

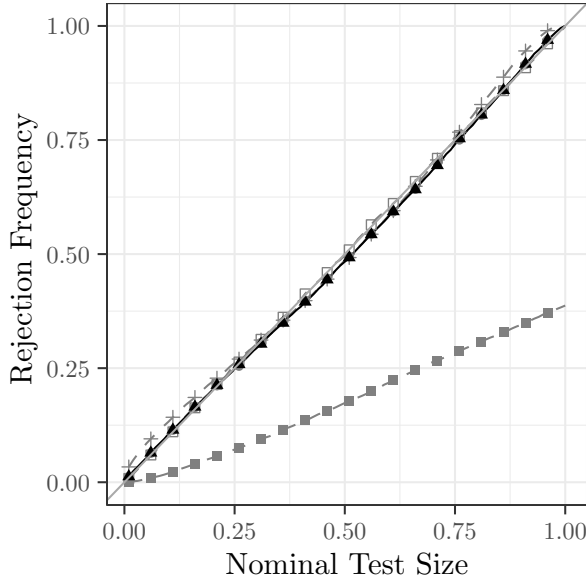
4.1 Size

Figure 1 shows the simulation results with a sparse first stage for tests of size 0.01 to 0.99, that is the rejection frequency under $H_0 : \beta_0 = 1$. As far as the illustration of the tests' size properties is concerned, the dense first stage yields virtually the same results, and is hence omitted. Since all tests are robust to weak IVs, the rejection frequencies of the tests are not affected by the strength of identification. For the case of 30 IVs, the AR tests of CT, CMS, and MS and the RJAR test have correct size, while the BCCH Sup Score test is undersized.

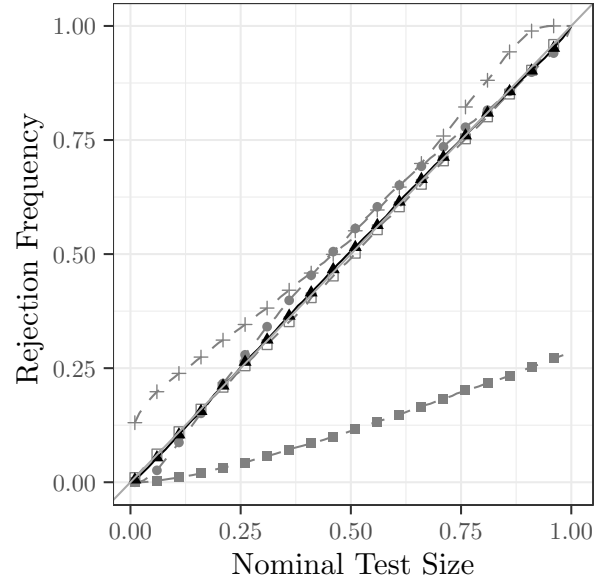
For the case of 90 IVs, the AR test of CT and the RJAR test control size. The AR test of CMS appears to control size for common small nominal test sizes (e.g., 0.05 or 0.1). The AR test of MS appears to be generally oversized. For example, at nominal level 0.05, the rejection frequency of the test is 0.189.¹⁰ The BCCH Sup Score test continues to be undersized.

For the case of 190 IVs, only the AR test of CT, the BCCH Sup Score test, and the RJAR test are feasible. As before, the BCCH Sup Score test is undersized, while the AR test of CT and the RJAR test have correct size.

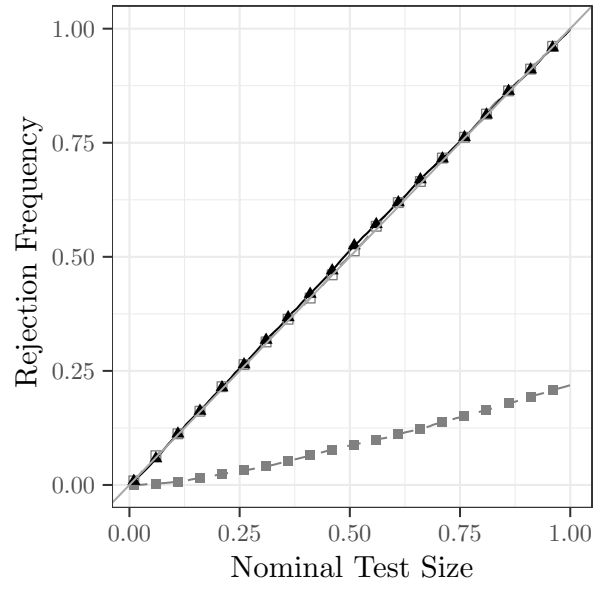
¹⁰The simulations in Appendix E show that if n and k_n are increased to about 1,000 and 900, respectively, there is virtually no more size distortion.



(a) $k_n = 30$



(b) $k_n = 90$



(c) $k_n = 190$

\square AR_{CT} \bullet AR_{CMS} $+$ AR_{MS} \blacksquare S \blacktriangle $RJAR$

Figure 1: PP Plots for Sparse IVs, homoskedastic errors, $\beta = 1$, $\mu^2 = 0$, $H_0 : \beta_0 = 1$.

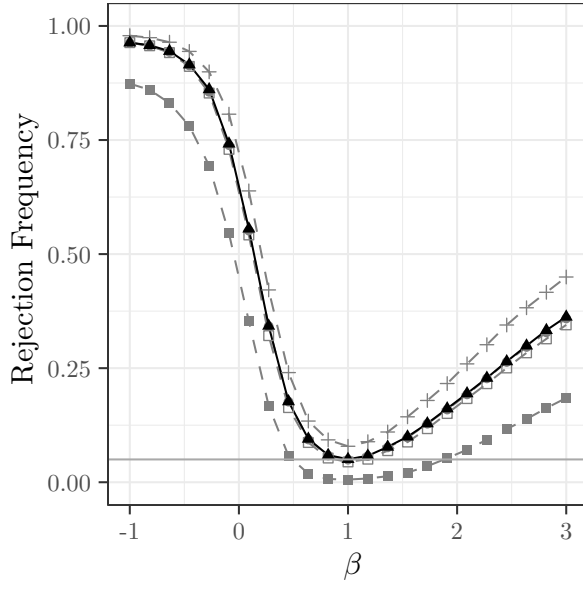
4.2 Power

Figures 2–4 show the power of the tests when the number of IVs and the sparsity pattern of the first stage is varied. It is still the case that $H_0 : \beta_0 = 1$.

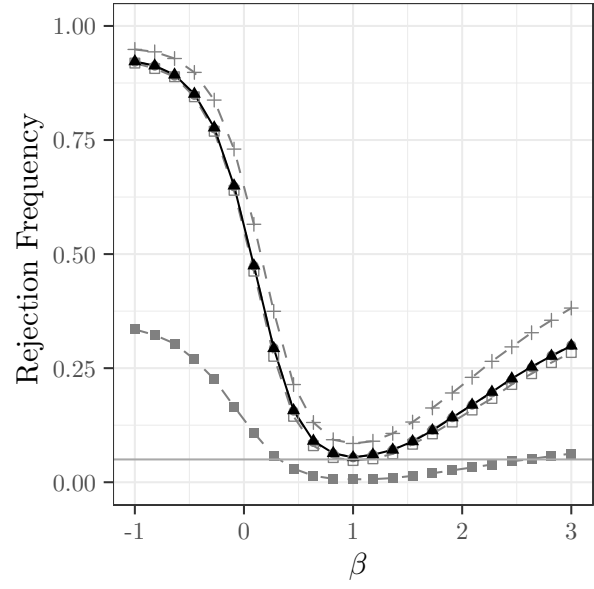
For the case of 30 IVs (Figure 2), the AR tests of CT and CMS have similar power to the RJAR test, while MS is slightly more powerful than the RJAR test. The BCCH Sup Score test is less powerful than all other tests.

For the case of 90 sparse IVs (Figure 3), the RJAR test is slightly more powerful than the BCCH Sup Score test. The AR test of MS fails to control the size, while the AR tests of CT and CMS exhibit power properties substantially worse than those of the BCCH Sup Score test and the RJAR test. For the case of 90 dense IVs (Figure 3), the RJAR test is substantially more powerful than all other alternatives. For the case of 190 sparse and dense IVs (Figure 4), the RJAR test is more powerful than the BCCH Sup Score test.¹¹ The RJAR test is also more powerful than the AR test of CT. Thus, for all the DGPs that are considered here, the RJAR test is as powerful as existing methods whenever these are applicable, and sometimes much more powerful.

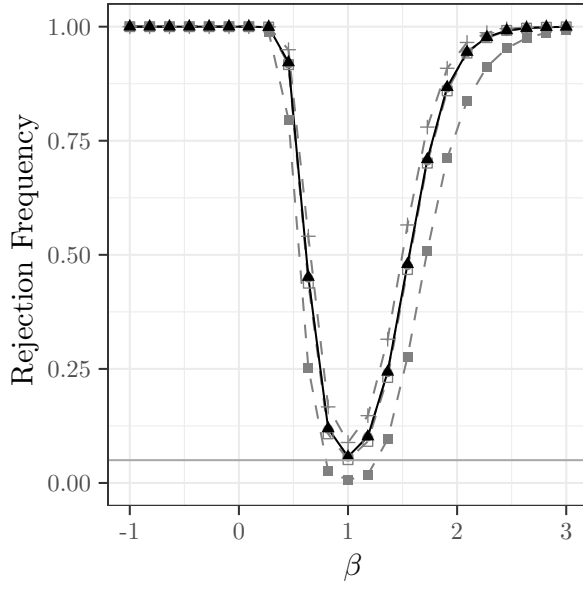
¹¹The poor power of the BCCH Sup Score is likely a consequence of the Union Bound underlying their Lemma 5. We note that the poor power properties of the BCCH Sup Score are acknowledged in BCCH, and are what leads them to recommend using their main estimator (Post-LASSO two-stage least squares) whenever weak identification is not a concern, and the first stage is sufficiently sparse.



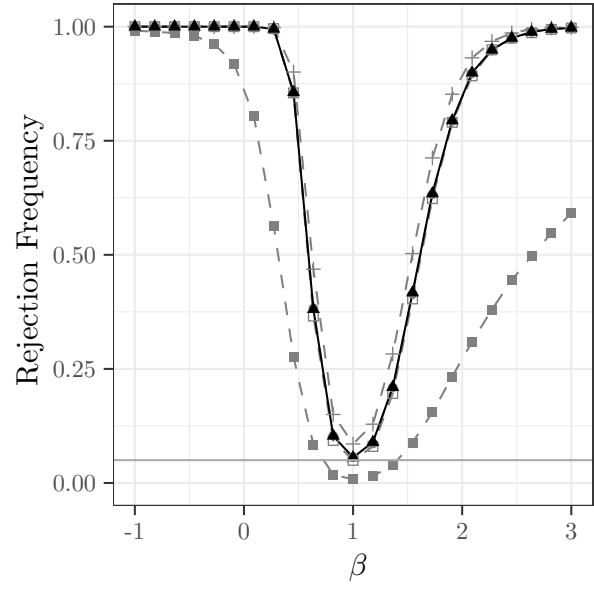
(a) $\mu^2 = 30$, sparse IVs



(b) $\mu^2 = 30$, dense IVs



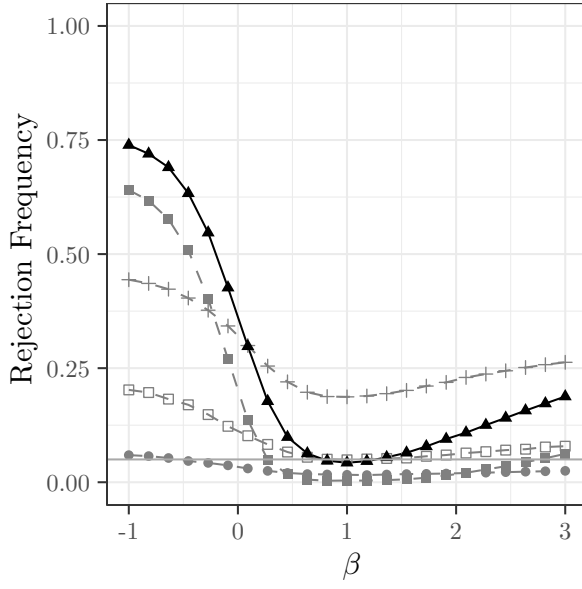
(c) $\mu^2 = 180$, sparse IVs



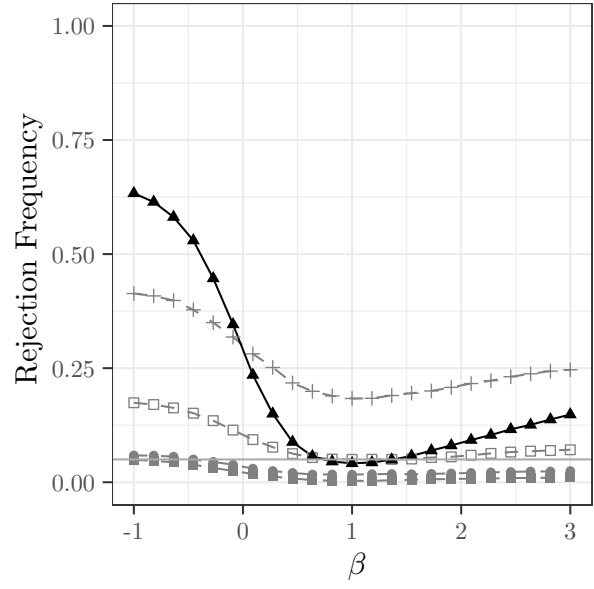
(d) $\mu^2 = 180$, dense IVs

$- \square -$ AR_{CT} $- \circ -$ AR_{CMS} $- + -$ AR_{MS} $- \blacksquare -$ S $- \blacktriangle -$ $RJAR$

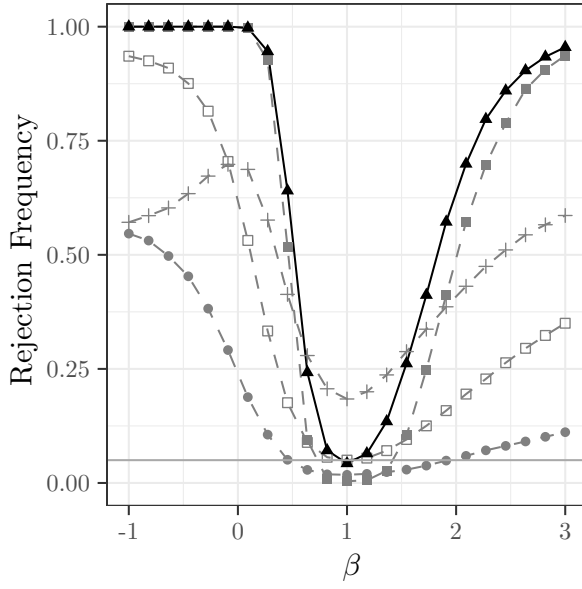
Figure 2: Power curves for 30 IVs. Nominal test size of 5% indicated by the grey horizontal line. $H_0 : \beta_0 = 1$.



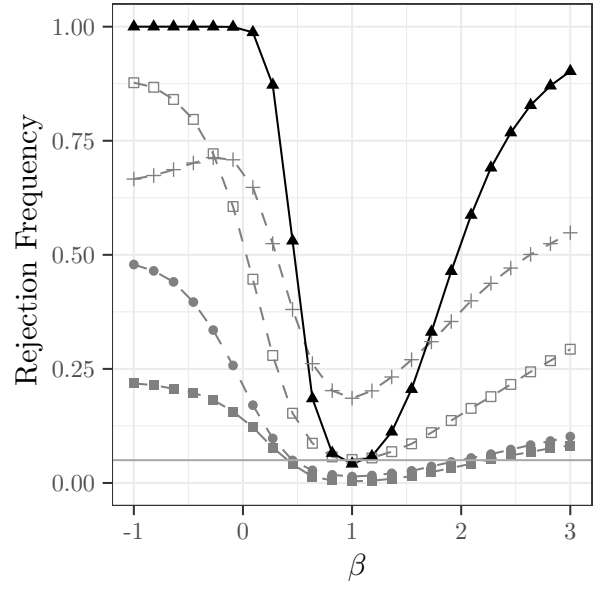
(a) $\mu^2 = 30$, sparse IVs



(b) $\mu^2 = 30$, dense IVs



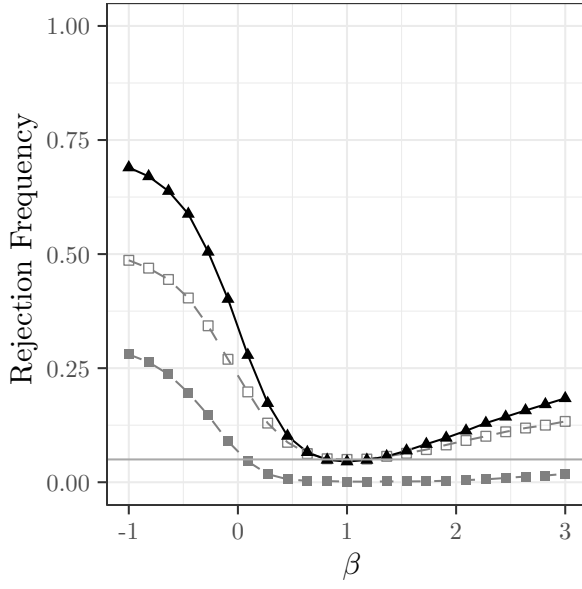
(c) $\mu^2 = 180$, sparse IVs



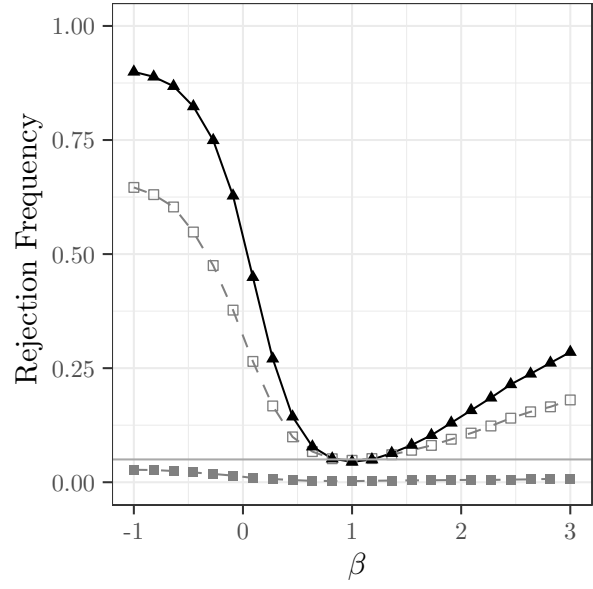
(d) $\mu^2 = 180$, dense IVs

--- AR_{CT} --- AR_{CM_S} --- AR_{MS} --- S --- $RJAR$

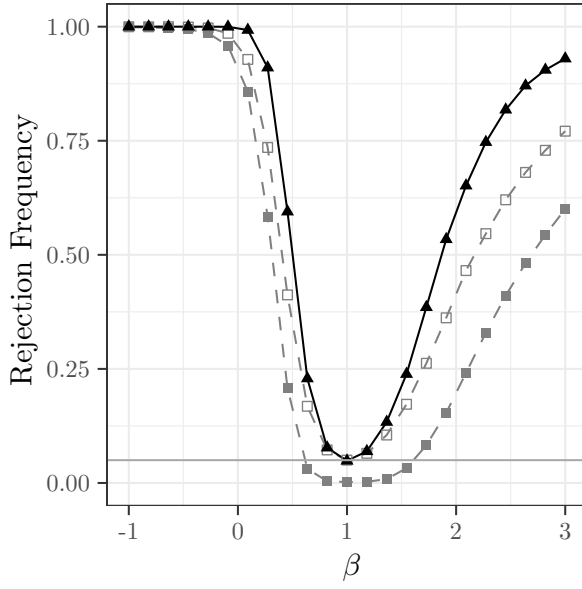
Figure 3: Power curves for 90 IVs. Nominal test size of 5% indicated by the grey horizontal line. $H_0 : \beta_0 = 1$.



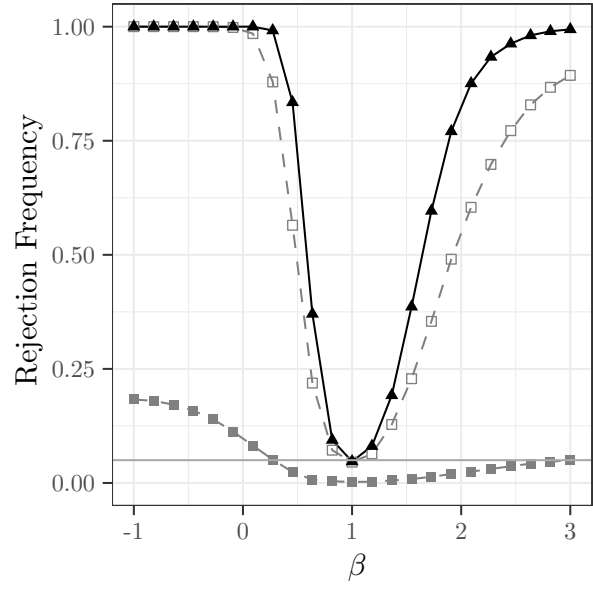
(a) $\mu^2 = 30$, sparse IVs



(b) $\mu^2 = 30$, dense IVs



(c) $\mu^2 = 180$, sparse IVs



(d) $\mu^2 = 180$, dense IVs

—□— AR_{CT} —■— S —▲— $RJAR$

Figure 4: Power curves for 190 IVs. Nominal test size of 5% indicated by the grey horizontal line. $H_0 : \beta_0 = 1$.

5 Empirical Application

We consider an empirical application based on Card (2009). The coefficient of interest is given by β_s in the following model:

$$y_{is} = \beta_s X_{is} + \delta'_s W_i + \varepsilon_{is}, \quad (12)$$

where y_{is} is the difference between residual log wages for immigrant and native men in skill group s in city i ,¹² X_{is} is the log ratio of immigrant to native hours worked in skill group s of both men and women in city i , and W_i is a vector of city-level controls with coefficient vector δ_s , and ε_{is} is the structural error. In the context of the production function specified in Card (2009, Section I), β_s can be interpreted as the (negative) inverse elasticity of substitution between immigrants and natives in the US in their respective skill group. As in Card (2009), we consider two skill groups $s = h, c$ (high school or college equivalent) separately.

Card (2009) raises the concern that unobserved factors in a city may lead to both higher wages and higher employment levels of immigrants relative to natives, causing X_{is} to be endogenous. Card (2009) proposes to use the ratio of the number of immigrants from country l in city i to the total number of immigrants from foreign country l in the US as an IV. The rationale for these IVs is that existing immigrant enclaves are likely to attract additional immigrant labour through social and cultural channels unrelated to labour market outcomes. We consider two sets of IVs. First, we consider the original setup of Card (2009), using as IVs the $k_n = 38$ different countries of origin of the immigrants. Second, motivated by the saturation approach of Blandhol et al. (2022), we consider the setup where these 38 original IVs are interacted with the $q = 9$ available controls (including a constant). This yields $k_n = 342$ IVs. In both cases, the number of observations (i.e., the

¹²As discussed in Card (2009, p. 11, footnote 17), residual wages are wages once observed characteristics of the entire US workforce are controlled for.

number of cities) is $n = 124$.¹³

We construct (weak-identification robust) confidence sets for β_s by inverting the AR tests of CT, CMS and MS, the Sup Score test, and the RJAR test. Thus, the 95% confidence set for any test is obtained as the collection of $\beta_{s,0}$ for which that test does not reject the null at 5% level of significance. As in the simulation exercise in Section 4, we search over values greater than 1 when choosing γ_n^* in case $r_n < k_n$. Again $c_{BCCH} = 1.1$ and $\theta = 0.05$. The number of bootstrap replications for the AR test of CT is set to 2,500. A grid of 100 values for $\beta_{s,0}$ is used for $s = h, c$. Data is taken from a single cross section, as made available by Goldsmith-Pinkham et al. (2020).

Figure 5 shows the confidence sets when $k_n = 38$ for high-school workers and college workers. We find that $\gamma_n^* = 0$, implying that no regularisation is needed. This is in line with our simulations in Section 4, where we found that regularisation was not needed to maximise the sum in Assumption 3 when $k_n/n = 0.3$. Furthermore, $\max_{1 \leq i \leq n} P_{ii} = 0.944$, and $r_n^{-1} \sum_{i=1}^n \sum_{j \neq i} (P_{ij}^{\gamma_n^*})^2 = 0.513$. We also point out that only three diagonal entries of P are larger than 0.9, which suggests that Assumption 3 is reasonably satisfied by part 2. of Proposition 1. The 95% confidence sets for each test are given by all the points below the grey horizontal line. The confidence sets for both skill groups broadly confirm the results in Card (2009). We find that the confidence sets for high-school workers is smallest for the jackknifed AR statistic of CMS, whereas the BCCH Sup Score test yields the smallest confidence interval for the application to college workers. For both cases, the AR test of CT yields the largest confidence interval. Based on the power results in Section 4, this suggests a very sparse first stage for college workers, i.e., a few nationalities being highly predictive of inflows of immigrant labour.

¹³We note that the controls and the IVs are at the city level, and hence the same for the applications to high-school workers and college workers. Therefore, the projection matrix and the ridge-regularised projection matrix will also be the same across these two skill groups.

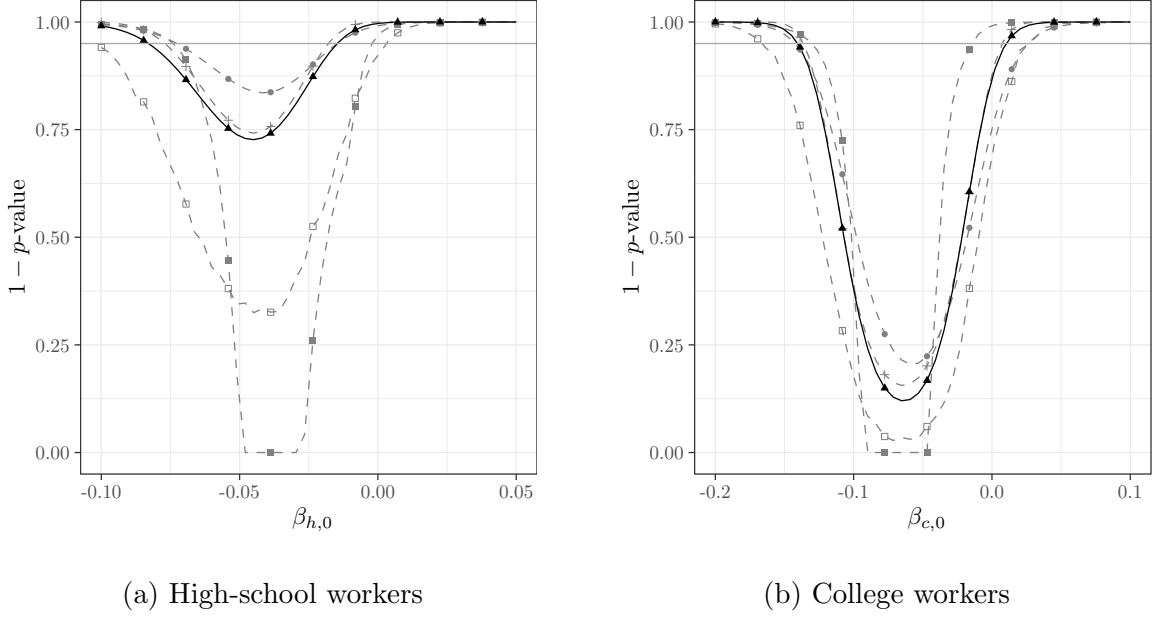


Figure 5: 95 % confidence sets for β_s for the application in Equation (12) with $k_n = 38$

$$\text{IVs. } \max_i P_{ii} = 0.944. \quad \gamma_n^* = 0, \quad r_n^{-1} \sum_{i=1}^n \sum_{j \neq i} (P_{ij}^{\gamma_n^*})^2 = 0.513.$$

Figure 6 shows the confidence sets when $k_n = 342$ for high-school workers and college workers, respectively. Since $r_n = n - q = 124 - 9 = 115 < 342 = k_n$, the jack-knifed AR statistics of CMS and MS are not applicable. We find that $\gamma_n^* = 5.299$ and $r_n^{-1} \sum_{i=1}^n \sum_{j \neq i} (P_{ij}^{\gamma_n^*})^2 = 0.106$. The 95% confidence sets obtained by inverting the AR test of CT are empty for both β_h and β_c . This could be due to heteroskedasticity in the error terms. In line with the simulation results on power reported in Section 4, the RJAR test yields smaller confidence intervals than the BCCH Sup Score test. The qualitative conclusions with respect to the case of 38 IVs remain unchanged.

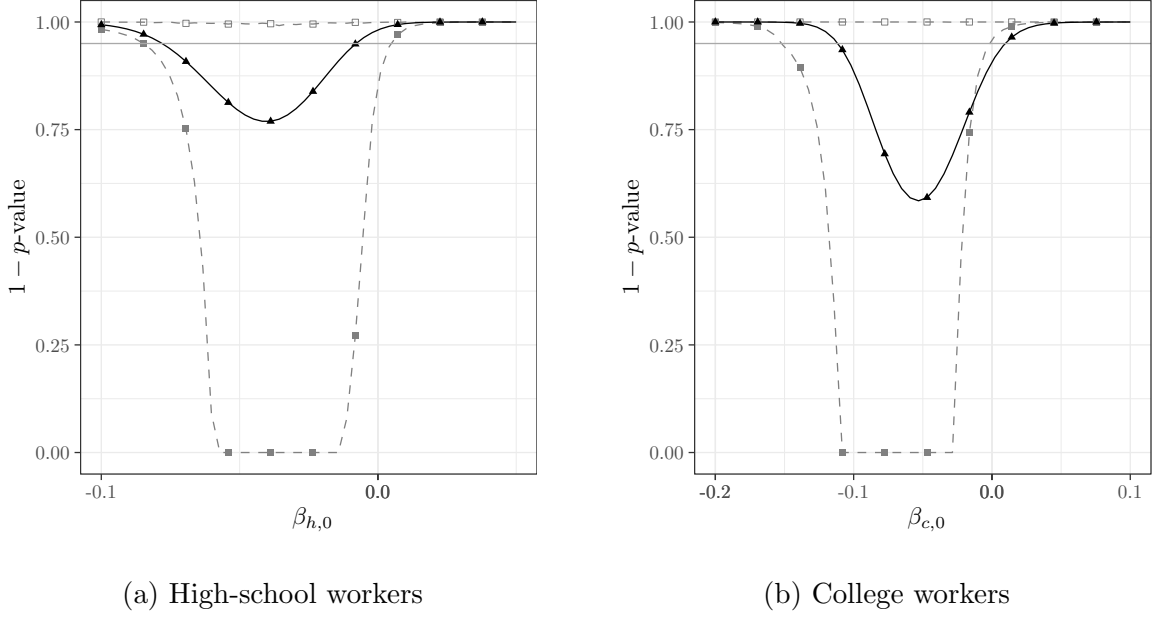


Figure 6: 95 % confidence sets for β_s for the application in Equation (12) with $k_n = 342$

$$\text{IVs. } \gamma_n^* = 5.299, r_n^{-1} \sum_{i=1}^n \sum_{j \neq i} (P_{ij}^{\gamma_n^*})^2 = 0.106.$$

6 Conclusion

We contributed to the literature on (very) many IVs in the cross-sectional linear IV model by proposing a new, ridge-regularised jackknifed AR test. Our test compares favourably with existing methods in the literature both theoretically, by allowing for high-dimensional IVs and weakening a common assumption on the IVs' projection matrix, and practically, by having correct asymptotic size and displaying favourable power properties even when the number of IVs approaches or exceeds the number of observations.

References

- Anatolyev, S. and N. Gospodinov (2011). Specification Testing in Models with Many Instruments. *Econometric Theory* 27(2), 427–441.
- Anatolyev, S. and P. Yaskov (2017). Asymptotics of Diagonal Elements of Projection Matrices Under Many Instruments/Regressors. *Econometric Theory* 33, 717–738.
- Anderson, T. and H. Rubin (1949). Estimation of the Parameters of a Single Equation in a Complete System of Stochastic Equations. *The Annals of Mathematical Statistics* 20, 46–63.
- Andrews, D. and J. Stock (2007). Testing with many weak instruments. *Journal of Econometrics* 138(1), 24–46.
- Bai, J. and S. Ng (2010). Instrumental Variable Estimation in a Data Rich Environment. *Econometric Theory* 26(6), 1577–1606.
- Bai, Z. and J. Silverstein (2010). *Spectral analysis of large dimensional random matrices*, Volume 20. Springer.
- Bekker, P. and F. Cruadu (2015). Jackknife instrumental variable estimation with heteroskedasticity. *Journal of Econometrics* 185(2), 332–342.
- Belloni, A., D. Chen, V. Chernozhukov, and C. Hansen (2012). Sparse Models and Methods for Optimal Instruments With an Application to Eminent Domain. *Econometrica* 80(6), 2369–2429.
- Blandhol, C., J. Bonney, M. Mogstad, and A. Torgovitsky (2022). When is TSLS *Actually* LATE? *Becker Friedman Institute Working Papers* (2022-16), 1–68.
- Boot, T. and J. Ligtenberg (2023). Identification- and many instrument-robust inference via invariant moment conditions.

- Bun, M., H. Farbmacher, and R. Poldermans (2020). Finite sample properties of the GMM Anderson-Rubin test. *Econometric Reviews* 39(10), 1042–1056.
- Burgess, S. and S. G. Thompson (2021). *Mendelian randomization: methods for causal inference using genetic variants*. CRC Press.
- Card, D. (2009). Immigration and Inequality. *American Economic Review Papers and Proceedings* 99(2), 1–21.
- Carrasco, M. and G. Tchuente (2016). Regularization Based Anderson Rubin Tests for Many Instruments. *University of Kent, School of Economics Discussion Papers* (1608), 1–34.
- Chao, J., J. Hausman, W. Newey, N. Swanson, and T. Woutersen (2014). Testing overidentifying restrictions with many instruments and heteroskedasticity. *Journal of Econometrics* 178, 15–21.
- Chao, J., N. Swanson, J. Hausmann, W. Newey, and T. Woutersen (2012). Asymptotic Distribution of JIVE in a Heteroskedastic IV Regression with Many Instruments. *Econometric Theory* 28, 42–86.
- Crudu, F., G. Mellace, and Z. Sándor (2020). Inference in Instrumental Variable Models with Heteroskedasticity and Many Instruments. *Econometric Theory* 77, 1–30.
- Davies, N. M., S. von Hinke Kessler Scholder, H. Farbmacher, S. Burgess, F. Windmeijer, and G. D. Smith (2015). The many weak instruments problem and mendelian randomization. *Statistics in Medicine* 34(3), 454–468.
- Gabaix, X. and R. Koijen (2020). Granular Instrumental Variables. *NBER Working Paper Series* (28204), 1–98.

- Goldsmith-Pinkham, P., I. Sorkin, and H. Swift (2020). Bartik Instruments: What, When, Why, and How. *American Economic Review* 110(8), 2586–2624.
- Guggenberger, P., F. Kleibergen, and S. Mavroeidis (2023). A powerful anderson-rubin test in linear instrumental variables regression with conditional heteroskedasticity. *Econometric Theory* (Forthcoming), 1–59.
- Hall, P. and C. Heyde (1980). *Martingale Limit Theory and Its Application*. Academic Press.
- Hansen, C. and D. Kozbur (2014). Instrumental variables estimation with many weak instruments using regularized JIVE. *Journal of Econometrics* 182(2), 290–308.
- Kaffo, M. and W. Wang (2017). On bootstrap validity for specification testing with many weak instruments. *Economics Letters* 157, 107–111.
- Kapetanios, G., L. Khalaf, and M. Marcellino (2015). Factor-Based Identification-Robust Interference in IV Regressions. *Journal of Applied Econometrics* 31(5), 821–842.
- Lim, D., W. Wang, and Y. Zhang (2022). A conditional linear combination test with many weak instruments.
- Lütkepohl, H. (1996). *Handbook of Matrices*. Wiley.
- Lönn, R. and P. Schotman (2022). Empirical asset pricing with many assets and short time series. *SSRN*, 1–53.
- Matsushita, Y. and T. Otsu (2022). A jackknife lagrange multiplier test with many weak instruments. *Econometric Theory*, 1—24.
- Mikusheva, A. and L. Sun (2022). Inference with Many Weak Instruments. *Review of Economic Studies* (Forthcoming), 1–37.

- Mueller-Smith, M. (2022). The criminal and labor market impacts of incarceration. *mimeo*, 1–59.
- Phillips, P. C. B. and W. Y. Gao (2017). Structural inference from reduced forms with many instruments. *Journal of Econometrics* 199(2), 96–116.
- van Duijn, M. and J. Rouwendal (2021). Sorting based on urban heritage and income: Evidence from the Amsterdam metropolitan area. *Regional Science and Urban Economics* 90, 1–18.

SUPPLEMENTARY MATERIAL

A Proofs

Throughout this appendix, $C > 0$ denotes a universal constant that can change across lines. CSHNW refers to Chao et al. (2012) from where we also borrow our summation conventions. We also define $\Phi_{\gamma_n} := \frac{2}{r_n} \sum_{i=1}^n \sum_{j \neq i} (P_{ij}^{\gamma_n})^2 \mathbb{E}[\varepsilon_i^2] \mathbb{E}[\varepsilon_j^2]$. Since all the proofs in this appendix are under the null hypothesis, we write ε_i and $\hat{\Phi}_{\gamma_n}$ for $e_i(\beta_0)$ and $\hat{\Phi}_{\gamma_n}(\beta_0)$, respectively.

Furthermore, we note that Assumption 3 implies that

$$\sum_{i=1}^n \sum_{j \neq i} (P_{ij}^{\gamma_n})^2 \geq cr_n, \quad (\text{A.1})$$

for some $c > 0$ and n sufficiently large.

Our strategy for deriving the limiting distribution of our RJAR test is as follows. Since P^{γ_n} is generally not idempotent for $\gamma_n \geq 0$, we cannot rely on standard properties of idempotent matrices. Therefore, we first derive a series of properties for the ridge-regularised projection matrix P^{γ_n} that hold for any $\gamma_n \geq 0$ when $r_n = k_n$ and $\gamma_n > 0$ when $r_n < k_n$. These properties are derived using a singular value decomposition of the matrix of IVs Z , and are collected in Lemmas 1 and 2. These Lemmas play a similar role to Lemma B1 and Lemma B2 in Chao et al. (2014). The proof of Theorem 1 derives the asymptotic distribution of our RJAR statistic under the assumption that Φ_{γ_n} is known. This is achieved by casting the RJAR statistic as a degenerate U statistic with variable kernel, and verifying the conditions of a Martingale CLT. A benefit of deriving our proofs from the bottom up (and not relying on the augmentation approach in Hansen and Kozbur (2014)) is that we do not require that all diagonal elements of P^{γ_n} be bounded away from 1. Lemma 4 shows that our proposed estimator of Φ_{γ_n} is consistent. Taken together with Theorem 1 and Assumption 3, Lemma 4 implies that our RJAR test is asymptotically valid. Finally, Lemma

3 proves the existence of γ_n^* , and the proof of Proposition 1 shows that Assumption 3 is weaker than the balanced-design assumption in CMS and MS.

The following singular value decomposition of the $n \times k_n$ matrix of instruments Z of rank r_n will be used frequently (see, e.g., Lütkepohl (1996, p. 60)):

$$Z = USQ',$$

where U is an $n \times n$ matrix such that $U'U = UU' = I_n$, Q is a $k_n \times k_n$ matrix such that $Q'Q = QQ' = I_{k_n}$, and S is the $n \times k_n$ matrix given by

$$S = \begin{bmatrix} D & 0_{r_n \times (k_n - r_n)} \\ 0_{(n - r_n) \times r_n} & 0_{(n - r_n) \times (k_n - r_n)} \end{bmatrix},$$

where D is the diagonal $r_n \times r_n$ matrix containing the singular values of Z . Hence, one can write

$$P^{\gamma_n} = USQ'(QS'SQ' + Q\gamma_n I_{k_n}Q')^{-1}QS'U' = US(S'S + \gamma_n I_{k_n})^{-1}S'U' = U\tilde{D}U', \quad (\text{A.2})$$

where $\tilde{D} = S(S'S + \gamma_n I_{k_n})^{-1}S'$ is the diagonal $n \times n$ matrix with diagonal entries given by $\tilde{D}_{ll} = \frac{D_{ll}^2}{D_{ll}^2 + \gamma_n} \leq 1$ for $l = 1, \dots, r_n$, and zero otherwise. Note that the diagonal entries of \tilde{D} are also the eigenvalues of P^{γ_n} .

A.1 Lemmas

The following lemma collects some properties of P^{γ_n} . Recall that Z has rank r_n .

Lemma 1. Fix $n \geq 3$. For all $h, m = 1, \dots, n$ and $\gamma_n \geq 0$ if $r_n = k_n$ and $\gamma_n > 0$ if $r_n < k_n$ one has

$$(i) \quad 0 \leq (P^{\gamma_n})_{hh}^j \leq P_{hh}^{\gamma_n} \leq 1 \text{ for all positive integers } j,$$

$$(ii) \quad \sum_{i=1}^n (P_{hi}^{\gamma_n})^2 = (P^{\gamma_n})_{hh}^2 \leq P_{hh}^{\gamma_n},$$

$$(iii) \quad \sum_{i=1}^n P_{ii}^{\gamma_n} = \sum_{l=1}^{r_n} \frac{D_{ll}^2}{D_{ll}^2 + \gamma_n} \leq r_n,$$

$$(iv) \quad \sum_{i=1}^n (P^{\gamma_n})_{ii}^2 = \sum_{l=1}^{r_n} \frac{D_{ll}^4}{(D_{ll}^2 + \gamma_n)^2} \leq r_n,$$

$$(v) \quad |P_{hm}^{\gamma_n}| \leq 1,$$

$$(vi) \quad \text{For any } \mathcal{I}_2 \subseteq \{1, \dots, n\}^2 \text{ and any } \mathcal{I}_3 \subseteq \{1, \dots, n\}^3,$$

$$(a) \quad \sum_{\mathcal{I}_2} (P_{ij}^{\gamma_n})^4 \leq r_n,$$

$$(b) \quad \sum_{\mathcal{I}_3} (P_{ij}^{\gamma_n})^2 (P_{jl}^{\gamma_n})^2 \leq r_n.$$

Proof. By the arguments prior to this lemma, the non-zero eigenvalues of P^{γ_n} are $\tilde{D}_{ll} = \frac{D_{ll}^2}{D_{ll}^2 + \gamma_n}$ for $l = 1, \dots, r_n$. (iii) now follows from the trace of P^{γ_n} equaling the sum of its non-zero eigenvalues. Furthermore, the eigenvalues of $(P^{\gamma_n})^2$ are given by $\tilde{D}_{ll}^2 = \frac{D_{ll}^4}{(D_{ll}^2 + \gamma_n)^2}$ for $l = 1, \dots, r_n$, and zero otherwise. (iv) now follows in the same way as (iii).

By Equation (A.2) one has that

$$(P^{\gamma_n})_{hh}^j = \sum_{l=1}^n \tilde{D}_{ll}^j U_{hl}^2 \leq \sum_{l=1}^n \tilde{D}_{ll} U_{hl}^2 = P_{hh}^{\gamma_n} \leq 1, \quad (A.3)$$

which verifies (i) since $0 \leq \tilde{D}_{ll} \leq 1$; the last inequality following from the largest diagonal entry of P^{γ_n} being bounded from above by its largest eigenvalue, which is no greater than one. Next, by (i),

$$\sum_{i=1}^n (P_{hi}^{\gamma_n})^2 = (P^{\gamma_n})_{hh}^2 \leq P_{hh}^{\gamma_n} \leq 1,$$

such that (ii) and (v) follow. Furthermore, by (v) and (iv),

$$\sum_{\mathcal{I}_2} (P_{ij}^{\gamma_n})^4 \leq \sum_{i=1}^n \sum_{j=1}^n (P_{ij}^{\gamma_n})^2 = \sum_{i=1}^n (P^{\gamma_n})_{ii}^2 \leq r_n,$$

and (vi) follows since

$$\sum_{\mathcal{I}_3} (P_{ij}^{\gamma_n})^2 (P_{jl}^{\gamma_n})^2 \leq \sum_{j=1}^n \sum_{i=1}^n (P_{ij}^{\gamma_n})^2 \sum_{l=1}^n (P_{jl}^{\gamma_n})^2 = \sum_{j=1}^n \left((P^{\gamma_n})_{jj}^2 \right)^2 \leq \sum_{j=1}^n (P^{\gamma_n})_{jj}^2 \leq r_n,$$

the penultimate inequality being a consequence of (i) and the last of (iv).

□

Lemma 2. Fix $n \geq 4$. For all $\gamma_n \geq 0$ if $r_n = k_n$ and $\gamma_n > 0$ if $r_n < k_n$ one has

$$\left| \sum_{i < j < l < m} P_{il}^{\gamma_n} P_{jl}^{\gamma_n} P_{im}^{\gamma_n} P_{jm}^{\gamma_n} \right| \leq Cr_n.$$

Proof. The proof follows Lemma B2 in CSHNW closely. We verify that Lemma B2 in CSHNW remains valid for any symmetric matrix satisfying the properties in Lemma 1.

For $G := \text{diag}(P_{11}^{\gamma_n}, \dots, P_{nn}^{\gamma_n})$ observe that $(P^{\gamma_n} - G)^4$ equals

$$\begin{aligned} & (P^{\gamma_n})^4 - (P^{\gamma_n})^3 G - (P^{\gamma_n})^2 G P^{\gamma_n} + (P^{\gamma_n})^2 G^2 - P^{\gamma_n} G (P^{\gamma_n})^2 + P^{\gamma_n} G P^{\gamma_n} G \\ & + P^{\gamma_n} G^2 P^{\gamma_n} - P^{\gamma_n} G^3 - G (P^{\gamma_n})^3 + G (P^{\gamma_n})^2 G + G P^{\gamma_n} G P^{\gamma_n} \\ & - G P^{\gamma_n} G^2 + G^2 (P^{\gamma_n})^2 - G^2 P^{\gamma_n} G - G^3 P^{\gamma_n} + G^4. \end{aligned}$$

Since $\text{tr}(A') = \text{tr}(A)$ and $\text{tr}(AB) = \text{tr}(BA)$ for square matrices A and B ,

$$\begin{aligned} \text{tr}((P^{\gamma_n} - G)^4) &= \text{tr}((P^{\gamma_n})^4) - 4\text{tr}((P^{\gamma_n})^3 G) + 4\text{tr}((P^{\gamma_n})^2 G^2) + 2\text{tr}(P^{\gamma_n} G P^{\gamma_n} G) \\ &\quad - 4\text{tr}(P^{\gamma_n} G^3) + \text{tr}(G^4) \\ &\leq \text{tr}((P^{\gamma_n})^4) + 4|\text{tr}((P^{\gamma_n})^3 G)| + 4\text{tr}((P^{\gamma_n})^2 G^2) + 2\text{tr}(P^{\gamma_n} G P^{\gamma_n} G) \\ &\quad + 4|\text{tr}(P^{\gamma_n} G^3)| + \text{tr}(G^4). \end{aligned}$$

Next, because $0 \leq (P^{\gamma_n})_{ii}^j \leq P_{ii}^{\gamma_n}$ for all positive integers j by Lemma 1 (i), and $G_{ii} \geq 0$, one gets

$$\begin{aligned} \text{tr}((P^{\gamma_n} - G)^4) &\leq \text{tr}(P^{\gamma_n}) + 4\text{tr}(P^{\gamma_n} G) + 4\text{tr}(P^{\gamma_n} G^2) + 2\text{tr}(P^{\gamma_n} G P^{\gamma_n} G) \\ &\quad + 4\text{tr}(P^{\gamma_n} G^3) + \text{tr}(G^4). \end{aligned}$$

Since $0 \leq P_{ii}^{\gamma_n} \leq 1$ and $G^j \leq I_n$ (elementwise) for all positive integers j , $\text{tr}(P^{\gamma_n} G^j) \leq \text{tr}(P^{\gamma_n}) \leq r_n$, $\text{tr}(P^{\gamma_n} G P^{\gamma_n} G) \leq \text{tr}((P^{\gamma_n})^2) \leq r_n$. Furthermore, $\text{tr}(G^4) \leq \text{tr}(G) = \text{tr}(P^{\gamma_n}) \leq r_n$. Hence,

$$\text{tr}((P^{\gamma_n} - G)^4) \leq 16r_n. \tag{A.4}$$

As in the proof of Lemma B2 in CSHNW, define the lower-triangular matrix L with entries $L_{ij} = P_{ij}^{\gamma_n} \mathbf{1}_{i>j}$, so that $P^{\gamma_n} = L + L' + G$. Then

$$\begin{aligned}
(P^{\gamma_n} - G)^4 &= (L + L')^4 \\
&= L^4 + L^2 L L' + L^2 L' L + L^2 L'^2 + L L' L^2 + L L' L L' \\
&\quad + L L' L' L + L L'^3 + L' L L^2 + L' L L L' + L' L L' L + L' L L'^2 \\
&\quad + L'^2 L^2 + L'^2 L L' + L'^2 L' L + L'^4.
\end{aligned}$$

Note for all positive integers j , $[(L')^j]' = L^j$. Since $\text{tr}(A') = \text{tr}(A)$ and $\text{tr}(AB) = \text{tr}(BA)$ for any square matrices A and B ,

$$\text{tr}((P^{\gamma_n} - G)^4) = 2\text{tr}(L^4) + 8\text{tr}(L^3 L') + 4\text{tr}(L^2 L'^2) + 2\text{tr}(L' L L' L). \quad (\text{A.5})$$

We consider each of the terms on the right-hand side of Equation (A.5) separately. Before proceeding, note that:

$$\begin{aligned}
(L)_{ab}^2 &= \sum_{l=1}^n L_{al} L_{lb}, \\
(L')_{ab}^2 &= \sum_{l=1}^n L_{la} L_{bl} = \sum_{l=1}^n L_{bl} L_{la} = (L)_{ba}^2, \\
(L' L)_{ab} &= \sum_{l=1}^n L_{la} L_{lb}, \\
(L)_{ab}^3 &= \sum_{l=1}^n (L)_{al}^2 L_{lb} = \sum_{l=1}^n \sum_{m=1}^n L_{am} L_{ml} L_{lb}, \\
(L)_{ab}^4 &= \sum_{l=1}^n (L)_{al}^2 (L)_{lb}^2 = \sum_{l=1}^n \sum_{m=1}^n \sum_{j=1}^n L_{am} L_{ml} L_{lj} L_{jb}, \\
(L^3 L')_{ab} &= \sum_{l=1}^n (L)_{al}^3 (L')_{lb} = \sum_{l=1}^n \sum_{m=1}^n \sum_{j=1}^n L_{am} L_{mj} L_{jl} L_{bl}, \\
(L^2 L'^2)_{ab} &= \sum_{l=1}^n (L)_{al}^2 (L')_{lb}^2 = \sum_{l=1}^n (L)_{al}^2 (L)_{bl}^2 = \sum_{l=1}^n \sum_{m=1}^n \sum_{j=1}^n L_{am} L_{ml} L_{bj} L_{jl}, \\
(L' L L' L)_{ab} &= \sum_{l=1}^n (L' L)_{al} (L' L)_{lb} = \sum_{l=1}^n \sum_{m=1}^n \sum_{j=1}^n L_{ma} L_{ml} L_{jl} L_{jb}.
\end{aligned} \quad (\text{A.6})$$

Using the expression for $(L)_{ab}^4$ in Equation (A.6),

$$\begin{aligned} \text{tr}(L^4) &= \sum_{i=1}^n \sum_{l=1}^n \sum_{m=1}^n \sum_{j=1}^n L_{im} L_{ml} L_{lj} L_{ji} = \sum_{i,j,l,m} P_{ji}^{\gamma_n} \mathbf{1}_{j>i} P_{im}^{\gamma_n} \mathbf{1}_{i>m} P_{ml}^{\gamma_n} \mathbf{1}_{m>l} P_{lj}^{\gamma_n} \mathbf{1}_{l>j} \\ &= 0, \end{aligned} \quad (\text{A.7})$$

since there is no combination of indices i, j, l, m that jointly satisfy each of the indicator functions, as this would require $m < i < j < l < m$.

Using the expression for $(L^3 L')_{ab}$ in Equation (A.6),

$$\begin{aligned} \text{tr}(L^3 L') &= \sum_{i=1}^n \sum_{l=1}^n \sum_{m=1}^n \sum_{j=1}^n L_{im} L_{mj} L_{jl} L_{il} = \sum_{i,j,l,m} P_{im}^{\gamma_n} \mathbf{1}_{i>m} P_{mj}^{\gamma_n} \mathbf{1}_{m>j} P_{jl}^{\gamma_n} \mathbf{1}_{j>l} P_{il}^{\gamma_n} \mathbf{1}_{i>l} \\ &= \sum_{l<j<m<i} P_{im}^{\gamma_n} P_{mj}^{\gamma_n} P_{jl}^{\gamma_n} P_{il}^{\gamma_n} = \sum_{i<j<l<m} P_{ml}^{\gamma_n} P_{lj}^{\gamma_n} P_{ji}^{\gamma_n} P_{mi}^{\gamma_n} \\ &= \sum_{i<j<l<m} P_{ij}^{\gamma_n} P_{jl}^{\gamma_n} P_{im}^{\gamma_n} P_{lm}^{\gamma_n}. \end{aligned} \quad (\text{A.8})$$

The third equality follows since the product within the summations is non-zero only for $l < j < m < i$. The fourth equality follows by replacing the indices according to the dictionary $\{i : m, j : j, l : i, m : l\}$. The last equality follows from the symmetry of P^{γ_n} .

Using the expression for $(L^2 L'^2)_{ab}$ in Equation (A.6),

$$\begin{aligned}
\text{tr}(L^2 L'^2) &= \sum_{i=1}^n \sum_{l=1}^n \sum_{m=1}^n \sum_{j=1}^n L_{im} L_{ml} L_{ij} L_{jl} \\
&= \sum_{i,j,l,m} P_{im}^{\gamma_n} \mathbf{1}_{i>m} P_{ml}^{\gamma_n} \mathbf{1}_{m>l} P_{ij}^{\gamma_n} \mathbf{1}_{i>j} P_{jl}^{\gamma_n} \mathbf{1}_{j>l} \\
&= \sum_{i>j>l, i>m>l} P_{im}^{\gamma_n} P_{ml}^{\gamma_n} P_{ij}^{\gamma_n} P_{jl}^{\gamma_n} = \sum_{i>j>l, i>m>l} P_{ij}^{\gamma_n} P_{jl}^{\gamma_n} P_{lm}^{\gamma_n} P_{mi}^{\gamma_n} \\
&= \sum_{i>j=m>l} P_{ij}^{\gamma_n} P_{jl}^{\gamma_n} P_{lm}^{\gamma_n} P_{mi}^{\gamma_n} + \sum_{i>j>m>l} P_{ij}^{\gamma_n} P_{jl}^{\gamma_n} P_{lm}^{\gamma_n} P_{mi}^{\gamma_n} \\
&\quad + \sum_{i>m>j>l} P_{ij}^{\gamma_n} P_{jl}^{\gamma_n} P_{lm}^{\gamma_n} P_{mi}^{\gamma_n} \\
&= \sum_{i>j>l} P_{ij}^{\gamma_n} P_{jl}^{\gamma_n} P_{lj}^{\gamma_n} P_{ji}^{\gamma_n} + \sum_{i<j<l<m} P_{ml}^{\gamma_n} P_{li}^{\gamma_n} P_{ij}^{\gamma_n} P_{jm}^{\gamma_n} \\
&\quad + \sum_{i>m>j>l} P_{ij}^{\gamma_n} P_{jl}^{\gamma_n} P_{lm}^{\gamma_n} P_{mi}^{\gamma_n} \\
&= \sum_{i>j>l} P_{ij}^{\gamma_n} P_{jl}^{\gamma_n} P_{lj}^{\gamma_n} P_{ji}^{\gamma_n} + \sum_{i<j<l<m} P_{ml}^{\gamma_n} P_{li}^{\gamma_n} P_{ij}^{\gamma_n} P_{jm}^{\gamma_n} \\
&\quad + \sum_{i<j<l<m} P_{mj}^{\gamma_n} P_{ji}^{\gamma_n} P_{il}^{\gamma_n} P_{lm}^{\gamma_n} \\
&= \sum_{i<j<l} (P_{ij}^{\gamma_n})^2 (P_{jl}^{\gamma_n})^2 + 2 \sum_{i<j<l<m} P_{ij}^{\gamma_n} P_{il}^{\gamma_n} P_{jm}^{\gamma_n} P_{lm}^{\gamma_n}.
\end{aligned} \tag{A.9}$$

The third equality follows since the product within the summations is non-zero only when both $i > j > l$ and $i > m > l$. The fourth equality follows from the symmetry of P^{γ_n} . The sixth equality follows by replacing the indices in the second summation according to the dictionary $\{i : m, j : l, l : i, m : j\}$. The seventh equality follows by replacing the indices in the third summation according to the dictionary $\{i : m, j : j, l : i, m : l\}$. The last equality follows from the symmetry of P^{γ_n} .

Using the expression for $(L'LL'L)_{ab}$ in Equation (A.6),

$$\begin{aligned}
\text{tr}(L'LL'L) &= \sum_{i=1}^n \sum_{l=1}^n \sum_{m=1}^n \sum_{j=1}^n L_{mi} L_{ml} L_{jl} L_{ji} \\
&= \sum_{i,j,l,m} P_{mi}^{\gamma_n} \mathbf{1}_{m>i} P_{ml}^{\gamma_n} \mathbf{1}_{m>l} P_{jl}^{\gamma_n} \mathbf{1}_{j>l} P_{ji}^{\gamma_n} \mathbf{1}_{j>i} \\
&= \sum_{i,j,l,m} P_{ij}^{\gamma_n} \mathbf{1}_{i>j} P_{lj}^{\gamma_n} \mathbf{1}_{l>j} P_{lm}^{\gamma_n} \mathbf{1}_{l>m} P_{im}^{\gamma_n} \mathbf{1}_{i>m} \\
&= \sum_{m=j<i=l} P_{ij}^{\gamma_n} P_{lj}^{\gamma_n} P_{lm}^{\gamma_n} P_{im}^{\gamma_n} + \sum_{m=j<l<i} P_{ij}^{\gamma_n} P_{lj}^{\gamma_n} P_{lm}^{\gamma_n} P_{im}^{\gamma_n} \\
&\quad + \sum_{m=j<i<l} P_{ij}^{\gamma_n} P_{lj}^{\gamma_n} P_{lm}^{\gamma_n} P_{im}^{\gamma_n} + \sum_{j<m<i=l} P_{ij}^{\gamma_n} P_{lj}^{\gamma_n} P_{lm}^{\gamma_n} P_{im}^{\gamma_n} \\
&\quad + \sum_{m<j<i=l} P_{ij}^{\gamma_n} P_{lj}^{\gamma_n} P_{lm}^{\gamma_n} P_{im}^{\gamma_n} + \sum_{m<j<l<i} P_{ij}^{\gamma_n} P_{lj}^{\gamma_n} P_{lm}^{\gamma_n} P_{im}^{\gamma_n} \\
&\quad + \sum_{m<j<i<l} P_{ij}^{\gamma_n} P_{lj}^{\gamma_n} P_{lm}^{\gamma_n} P_{im}^{\gamma_n} + \sum_{j<m<l<i} P_{ij}^{\gamma_n} P_{lj}^{\gamma_n} P_{lm}^{\gamma_n} P_{im}^{\gamma_n} \\
&\quad + \sum_{j<m<i<l} P_{ij}^{\gamma_n} P_{lj}^{\gamma_n} P_{lm}^{\gamma_n} P_{im}^{\gamma_n} \tag{A.10} \\
&= \sum_{j<i} (P_{ij}^{\gamma_n})^4 + \sum_{j<l<i} (P_{ij}^{\gamma_n})^2 (P_{lj}^{\gamma_n})^2 + \sum_{j<i<l} (P_{ij}^{\gamma_n})^2 (P_{lj}^{\gamma_n})^2 \\
&\quad + \sum_{j<m<i} (P_{ij}^{\gamma_n})^2 (P_{im}^{\gamma_n})^2 + \sum_{m<j<i} (P_{ij}^{\gamma_n})^2 (P_{im}^{\gamma_n})^2 \\
&\quad + 4 \sum_{i<j<l<m} P_{li}^{\gamma_n} P_{mi}^{\gamma_n} P_{lj}^{\gamma_n} P_{mj}^{\gamma_n} \\
&= \sum_{j<i} (P_{ij}^{\gamma_n})^4 + 2 \sum_{i<j<l} (P_{li}^{\gamma_n})^2 (P_{ji}^{\gamma_n})^2 \\
&\quad + \sum_{i<j<l} (P_{li}^{\gamma_n})^2 (P_{lj}^{\gamma_n})^2 + 4 \sum_{i<j<l<m} P_{li}^{\gamma_n} P_{mi}^{\gamma_n} P_{lj}^{\gamma_n} P_{mj}^{\gamma_n} \\
&= \sum_{i<j} (P_{ij}^{\gamma_n})^4 + 2 \sum_{i<j<l} \left((P_{ij}^{\gamma_n})^2 (P_{il}^{\gamma_n})^2 + (P_{il}^{\gamma_n})^2 (P_{jl}^{\gamma_n})^2 \right) \\
&\quad + 4 \sum_{i<j<l<m} P_{il}^{\gamma_n} P_{jl}^{\gamma_n} P_{im}^{\gamma_n} P_{jm}^{\gamma_n}.
\end{aligned}$$

The third equality follows by replacing the indices in the summation according to the dictionary $\{i : j, j : i, l : m, m : l\}$. The fourth equality follows since the product within

the summation is non-zero only when both $i > j, m$ and $l > j, m$. The fifth equality follows from replacing the indices in the last four summations in the previous line according to the dictionaries $\{i : m, j : j, l : l, m : i\}$, $\{i : l, j : j, l : m, m : i\}$, $\{i : m, j : i, l : l, m : j\}$, $\{i : l, j : i, l : m, m : j\}$, respectively. The sixth equality follows from replacing the indices in the second, third, fourth and fifth summations in the previous line according to the dictionaries $\{i : l, j : i, l : j\}$, $\{i : j, j : i, l : l\}$, $\{i : l, j : i, m : j\}$, $\{i : l, j : j, m : i\}$, respectively. The last equality follows by the symmetry of P^{γ_n} .

Let $\mathfrak{S} := \sum_{i < j < l < m} P_{il}^{\gamma_n} P_{jl}^{\gamma_n} P_{im}^{\gamma_n} P_{jm}^{\gamma_n} + P_{ij}^{\gamma_n} P_{jl}^{\gamma_n} P_{im}^{\gamma_n} P_{lm}^{\gamma_n} + P_{ij}^{\gamma_n} P_{il}^{\gamma_n} P_{jm}^{\gamma_n} P_{lm}^{\gamma_n}$. Substituting the expressions in Equations (A.7)–(A.10) into Equation (A.5) yields

$$\begin{aligned}
\text{tr}((P^{\gamma_n} - G)^4) &= 8 \sum_{i < j < l < m} P_{ij}^{\gamma_n} P_{jl}^{\gamma_n} P_{im}^{\gamma_n} P_{lm}^{\gamma_n} \\
&\quad + 4 \left(\sum_{i < j < l} (P_{ij}^{\gamma_n})^2 (P_{jl}^{\gamma_n})^2 + 2 \sum_{i < j < l < m} P_{ij}^{\gamma_n} P_{il}^{\gamma_n} P_{jm}^{\gamma_n} P_{lm}^{\gamma_n} \right) \\
&\quad + 2 \left(\sum_{i < j} (P_{ij}^{\gamma_n})^4 + 2 \sum_{i < j < l} \left((P_{ij}^{\gamma_n})^2 (P_{il}^{\gamma_n})^2 + (P_{il}^{\gamma_n})^2 (P_{jl}^{\gamma_n})^2 \right) \right. \\
&\quad \left. + 4 \sum_{i < j < l < m} P_{il}^{\gamma_n} P_{jl}^{\gamma_n} P_{im}^{\gamma_n} P_{jm}^{\gamma_n} \right) \\
&= 2 \sum_{i < j} (P_{ij}^{\gamma_n})^4 \\
&\quad + 4 \sum_{i < j < l} \left((P_{ij}^{\gamma_n})^2 (P_{jl}^{\gamma_n})^2 + (P_{il}^{\gamma_n})^2 (P_{jl}^{\gamma_n})^2 + (P_{ij}^{\gamma_n})^2 (P_{il}^{\gamma_n})^2 \right) \\
&\quad + 8\mathfrak{S}.
\end{aligned}$$

Next, by the triangle inequality and Lemma 1 (vi),

$$\begin{aligned}
|\mathfrak{S}| &\leq \frac{1}{4} \sum_{i < j} (P_{ij}^{\gamma_n})^4 \\
&\quad + \frac{1}{2} \sum_{i < j < l} \left((P_{ij}^{\gamma_n})^2 (P_{jl}^{\gamma_n})^2 + (P_{il}^{\gamma_n})^2 (P_{jl}^{\gamma_n})^2 + (P_{ij}^{\gamma_n})^2 (P_{il}^{\gamma_n})^2 \right) \\
&\quad + \frac{1}{8} \text{tr}((P^{\gamma_n} - G)^4) \\
&\leq Cr_n.
\end{aligned} \tag{A.11}$$

Take $\{u_i\}$ to be a sequence of i.i.d. mean-zero and unit variance random variables.

Define

$$\begin{aligned}\Delta_1 &:= \sum_{i < j < l} \left(P_{ij}^{\gamma_n} P_{il}^{\gamma_n} u_j u_l + P_{ij}^{\gamma_n} P_{jl}^{\gamma_n} u_i u_l + P_{il}^{\gamma_n} P_{jl}^{\gamma_n} u_i u_j \right), \\ \Delta_2 &:= \sum_{i < j < l} \left(P_{ij}^{\gamma_n} P_{il}^{\gamma_n} u_j u_l + P_{ij}^{\gamma_n} P_{jl}^{\gamma_n} u_i u_l \right), \Delta_3 := \sum_{i < j < l} \left(P_{il}^{\gamma_n} P_{jl}^{\gamma_n} u_i u_j \right).\end{aligned}$$

Then by Lemma 1 (vi),

$$\begin{aligned}\mathbb{E}[\Delta_3^2] &= \sum_{i < j < l} (P_{il}^{\gamma_n})^2 (P_{jl}^{\gamma_n})^2 + 2 \sum_{i < j < l < m} P_{il}^{\gamma_n} P_{jl}^{\gamma_n} P_{im}^{\gamma_n} P_{jm}^{\gamma_n} \\ &\leq r_n + 2 \sum_{i < j < l < m} P_{il}^{\gamma_n} P_{jl}^{\gamma_n} P_{im}^{\gamma_n} P_{jm}^{\gamma_n}.\end{aligned}$$

Furthermore,

$$\mathbb{E}[\Delta_2 \Delta_3] = \sum_{i < j < l < m} P_{ij}^{\gamma_n} P_{il}^{\gamma_n} P_{jm}^{\gamma_n} P_{lm}^{\gamma_n} + \sum_{i < j < l < m} P_{ij}^{\gamma_n} P_{jl}^{\gamma_n} P_{im}^{\gamma_n} P_{lm}^{\gamma_n},$$

and

$$\begin{aligned}\mathbb{E}[\Delta_2^2] &= \sum_{\{i,l\} < j < k} P_{ij}^{\gamma_n} P_{il}^{\gamma_n} P_{mj}^{\gamma_n} P_{ml}^{\gamma_n} + \sum_{i < \{j,l\} < m} P_{ij}^{\gamma_n} P_{jm}^{\gamma_n} P_{il}^{\gamma_n} P_{lm}^{\gamma_n} \\ &\quad + \sum_{i < j < l < m} P_{ij}^{\gamma_n} P_{im}^{\gamma_n} P_{jl}^{\gamma_n} P_{lm}^{\gamma_n} + \sum_{l < i < j < m} P_{ij}^{\gamma_n} P_{jm}^{\gamma_n} P_{li}^{\gamma_n} P_{lm}^{\gamma_n} \\ &= \sum_{i < j < l} (P_{ij}^{\gamma_n})^2 (P_{il}^{\gamma_n})^2 + \sum_{i < j < l} (P_{ij}^{\gamma_n})^2 (P_{jl}^{\gamma_n})^2 + 2 \sum_{i < m < j < l} P_{ij}^{\gamma_n} P_{il}^{\gamma_n} P_{mj}^{\gamma_n} P_{ml}^{\gamma_n} \\ &\quad + 2 \sum_{i < j < l < m} P_{ij}^{\gamma_n} P_{jm}^{\gamma_n} P_{il}^{\gamma_n} P_{lm}^{\gamma_n} \\ &\quad + \sum_{i < j < l < m} P_{ij}^{\gamma_n} P_{im}^{\gamma_n} P_{jl}^{\gamma_n} P_{lm}^{\gamma_n} + \sum_{i < j < l < m} P_{jl}^{\gamma_n} P_{lm}^{\gamma_n} P_{ij}^{\gamma_n} P_{im}^{\gamma_n} \\ &= \sum_{i < j < l} (P_{ij}^{\gamma_n})^2 (P_{il}^{\gamma_n})^2 + \sum_{i < j < l} (P_{ij}^{\gamma_n})^2 (P_{jl}^{\gamma_n})^2 + 2\mathfrak{S} \\ &\leq Cr_n,\end{aligned}$$

where the last inequality follows from Lemma 1 (vi) and Equation (A.11). Since $\Delta_1 = \Delta_2 + \Delta_3$, $\mathbb{E}[\Delta_1^2] = \mathbb{E}[\Delta_2^2] + \mathbb{E}[\Delta_3^2] + 2\mathbb{E}[\Delta_2 \Delta_3] \leq Cr_n + 2\mathfrak{S} \leq Cr_n$. Hence by the triangle

inequality and the expression for $\mathbb{E}[\Delta_3^2]$,

$$\begin{aligned} \left| \sum_{i < j < l < m} P_{il}^{\gamma_n} P_{jl}^{\gamma_n} P_{im}^{\gamma_n} P_{jm}^{\gamma_n} \right| &\leq C (\mathbb{E}[\Delta_3^2] + r_n) \leq C (\mathbb{E}[(\Delta_1 - \Delta_2)^2] + r_n) \\ &\leq C (\mathbb{E}[\Delta_1^2] + \mathbb{E}[\Delta_2^2] + r_n) \\ &\leq Cr_n. \end{aligned}$$

□

Lemma 3. Let $\gamma_- > 0$ and $\Gamma_n = \Gamma(\gamma_-) := \{\gamma_n \in \mathfrak{R} : \gamma_n \geq 0 \text{ if } r_n = k_n, \text{ and } \gamma_n \geq \gamma_- > 0 \text{ if } r_n < k_n\}$. Then if P^{γ_n} is a non-diagonal matrix,¹⁴

$$\gamma_n^* := \max_{\gamma_n \in \Gamma_n} \arg \max_{i=1}^n \sum_{j \neq i} (P_{ij}^{\gamma_n})^2 \in [0, \infty)$$

exists.

Proof. Notice that

$$\begin{aligned} \sum_{i=1}^n \sum_{j \neq i} (P_{ij}^{\gamma_n})^2 &= \sum_{i=1}^n \sum_{j=1}^n (P_{ij}^{\gamma_n})^2 - \sum_{i=1}^n (P_{ii}^{\gamma_n})^2 \\ &= \sum_{i=1}^n (P^{\gamma_n})_{ii}^2 - \sum_{i=1}^n (P_{ii}^{\gamma_n})^2 \\ &= \sum_{l=1}^{r_n} \left(\frac{D_{ll}^2}{D_{ll}^2 + \gamma_n} \right)^2 - \sum_{i=1}^n \left(\sum_{l=1}^{r_n} \frac{D_{ll}^2}{D_{ll}^2 + \gamma_n} U_{il}^2 \right)^2, \end{aligned}$$

where the third equality follows from Lemma 1 (iv) and Equation (A.3). Since

$$\lim_{\gamma_n \rightarrow \infty} \frac{D_{ll}^2}{D_{ll}^2 + \gamma_n} = 0,$$

and $U_{il}^2 \leq 1$ for $l = 1, \dots, r_n$ and $i = 1, \dots, n$, it follows that

$$\lim_{\gamma_n \rightarrow \infty} \sum_{i=1}^n \sum_{j \neq i} (P_{ij}^{\gamma_n})^2 = 0.$$

¹⁴We note that Assumption 3 excludes the case where P^{γ_n} is diagonal, so that γ_n^* exists under the assumptions made in this paper.

Hence, the maximum is not attained for arbitrarily large γ_n . Since P^{γ_n} is a non-diagonal matrix by assumption, $\sum_{i=1}^n \sum_{j \neq i} (P_{ij}^{\gamma_n})^2$ is strictly positive. This leaves a compact set over which the non-zero $\sum_{i=1}^n \sum_{j \neq i} (P_{ij}^{\gamma_n})^2$ is maximised, such that a maximiser exists.

□

Lemma 4. Under Assumptions 1, 2 and the null hypothesis in Equation (2), $|\hat{\Phi}_{\gamma_n} - \Phi_{\gamma_n}| \xrightarrow{p} 0$.

Proof. Defining $\eta_i := \varepsilon_i^2 - \mathbb{E}[\varepsilon_i^2]$, one can write

$$\hat{\Phi}_{\gamma_n} - \Phi_{\gamma_n} = \frac{2}{r_n} \sum_{i=1}^n \sum_{j \neq i} (P_{ij}^{\gamma_n})^2 \left(\eta_i \eta_j + \mathbb{E}[\varepsilon_j^2] \eta_i + \mathbb{E}[\varepsilon_i^2] \eta_j \right),$$

and it follows that

$$\begin{aligned} \left| \hat{\Phi}_{\gamma_n} - \Phi_{\gamma_n} \right| &\leq \frac{2}{r_n} \left| \sum_{i=1}^n \sum_{j \neq i} (P_{ij}^{\gamma_n})^2 \eta_i \eta_j \right| + \frac{2}{r_n} \left| \sum_{i=1}^n \sum_{j \neq i} (P_{ij}^{\gamma_n})^2 \mathbb{E}[\varepsilon_j^2] \eta_i \right| \\ &\quad + \frac{2}{r_n} \left| \sum_{i=1}^n \sum_{j \neq i} (P_{ij}^{\gamma_n})^2 \mathbb{E}[\varepsilon_i^2] \eta_j \right| \\ &\equiv A_1 + A_2 + A_3. \end{aligned} \tag{A.12}$$

Consider each of $\mathbb{E}[A_1^2]$, $\mathbb{E}[A_2^2]$, and $\mathbb{E}[A_3^2]$ in turn.

$$\begin{aligned} \mathbb{E}[A_1^2] &= \frac{4}{r_n^2} \sum_{i=1}^n \sum_{j \neq i} \sum_{h=1}^n \sum_{g \neq h} (P_{ij}^{\gamma_n})^2 (P_{hg}^{\gamma_n})^2 \mathbb{E}[\eta_i \eta_j \eta_h \eta_g] \\ &= \frac{4}{r_n^2} \sum_{i=1}^n \sum_{j \neq i} \sum_{h \neq i} \sum_{g \neq h} (P_{ij}^{\gamma_n})^2 (P_{hg}^{\gamma_n})^2 \mathbb{E}[\eta_i \eta_j \eta_h \eta_g] \\ &\quad + \frac{4}{r_n^2} \sum_{i=1}^n \sum_{j \neq i} \sum_{g \neq i} (P_{ij}^{\gamma_n})^2 (P_{ig}^{\gamma_n})^2 \mathbb{E}[\eta_i^2 \eta_j \eta_g] \\ &= \frac{4}{r_n^2} \sum_{i=1}^n \sum_{j \neq i} \sum_{h \neq i} \sum_{g \notin \{h, i\}} (P_{ij}^{\gamma_n})^2 (P_{hg}^{\gamma_n})^2 \mathbb{E}[\eta_i] \mathbb{E}[\eta_j \eta_h \eta_g] \\ &\quad + \frac{4}{r_n^2} \sum_{i=1}^n \sum_{j \neq i} \sum_{h \neq i} (P_{ij}^{\gamma_n})^2 (P_{ih}^{\gamma_n})^2 \mathbb{E}[\eta_i^2 \eta_j \eta_h] \\ &\quad + \frac{4}{r_n^2} \sum_{i=1}^n \sum_{j \neq i} \sum_{g \neq i} (P_{ij}^{\gamma_n})^2 (P_{ig}^{\gamma_n})^2 \mathbb{E}[\eta_i^2 \eta_j \eta_g] \end{aligned}$$

$$\begin{aligned}
&= \frac{8}{r_n^2} \sum_{i=1}^n \sum_{j \neq i} \sum_{h \neq i} (P_{ij}^{\gamma_n})^2 (P_{ih}^{\gamma_n})^2 \mathbb{E}[\eta_i^2 \eta_j \eta_h] \\
&= \frac{8}{r_n^2} \sum_{i=1}^n \sum_{j \neq i} \sum_{h \notin \{i,j\}} (P_{ij}^{\gamma_n})^2 (P_{ih}^{\gamma_n})^2 \mathbb{E}[\eta_i^2] \mathbb{E}[\eta_j] \mathbb{E}[\eta_h] \\
&\quad + \frac{8}{r_n^2} \sum_{i=1}^n \sum_{j \neq i} (P_{ij}^{\gamma_n})^4 \mathbb{E}[\eta_i^2] \mathbb{E}[\eta_j^2] \\
&= \frac{8}{r_n^2} \sum_{i=1}^n \sum_{j \neq i} (P_{ij}^{\gamma_n})^4 \mathbb{E}[\eta_i^2] \mathbb{E}[\eta_j^2] \\
&\leq \frac{C}{r_n^2} \sum_{i=1}^n \sum_{j \neq i} (P_{ij}^{\gamma_n})^4 \\
&\leq \frac{C}{r_n},
\end{aligned}$$

The fourth equality follows from $\mathbb{E}[\eta_i] = 0$ and the symmetry of P^{γ_n} . The sixth equality follows from $\mathbb{E}[\eta_j] = 0$. The first inequality follows from Assumption 1, which implies $\sup_{i \in \mathbb{N}} \mathbb{E}[\eta_i^2] < \infty$. The second inequality follows from Lemma 1 (vi). Next, concerning $\mathbb{E}[A_2^2]$ one has

$$\begin{aligned}
\mathbb{E}[A_2^2] &= \frac{4}{r_n^2} \sum_{i=1}^n \sum_{j \neq i} \sum_{h=1}^n \sum_{g \neq h} (P_{ij}^{\gamma_n})^2 (P_{hg}^{\gamma_n})^2 \mathbb{E}[\varepsilon_j^2] \mathbb{E}[\varepsilon_g^2] \mathbb{E}[\eta_i \eta_h] \\
&= \frac{4}{r_n^2} \sum_{i=1}^n \sum_{j \neq i} \sum_{h \neq i} \sum_{g \neq h} (P_{ij}^{\gamma_n})^2 (P_{hg}^{\gamma_n})^2 \mathbb{E}[\varepsilon_j^2] \mathbb{E}[\varepsilon_g^2] \mathbb{E}[\eta_i] \mathbb{E}[\eta_h] \\
&\quad + \frac{4}{r_n^2} \sum_{i=1}^n \sum_{j \neq i} \sum_{g \neq i} (P_{ij}^{\gamma_n})^2 (P_{ig}^{\gamma_n})^2 \mathbb{E}[\varepsilon_j^2] \mathbb{E}[\varepsilon_g^2] \mathbb{E}[\eta_i^2] \\
&= \frac{4}{r_n^2} \sum_{i=1}^n \sum_{j \neq i} \sum_{g \neq i} (P_{ij}^{\gamma_n})^2 (P_{ig}^{\gamma_n})^2 \mathbb{E}[\varepsilon_j^2] \mathbb{E}[\varepsilon_g^2] \mathbb{E}[\eta_i^2] \\
&\leq \frac{C}{r_n^2} \sum_{i=1}^n \sum_{j \neq i} \sum_{g \neq i} (P_{ij}^{\gamma_n})^2 (P_{ig}^{\gamma_n})^2 \\
&\leq \frac{C}{r_n},
\end{aligned}$$

by the same reasoning that led to the penultimate display. Finally, similar arguments imply that $\mathbb{E}[A_3^2] \leq \frac{C}{r_n}$ such that by Markov's inequality and Equation (A.12) it follows that $\hat{\Phi}_{\gamma_n} - \Phi_{\gamma_n} = O_p(r_n^{-1/2})$. Thus, by Assumption 2, $|\hat{\Phi}_{\gamma_n} - \Phi_{\gamma_n}| \xrightarrow{p} 0$. \square

A.2 Proof of Proposition 1

As observed after the statement of Proposition 1, it suffices to prove its part 2. Thus, assume that there exists a $\delta' \in (0, 1)$ such that $\frac{1}{k_n} |\mathcal{A}_n(\delta')| \rightarrow 0$. Notice that the sum in Assumption 3 with $\gamma_n = 0$ can be written as

$$\begin{aligned}
\frac{1}{k_n} \sum_{i=1}^n \sum_{j \neq i} P_{ij}^2 &= \frac{1}{k_n} \left(\sum_{i=1}^n P_{ii} - \sum_{i=1}^n P_{ii}^2 \right) \\
&= \frac{1}{k_n} \left(k_n - \sum_{i \in \mathcal{A}_n^c(\delta')} P_{ii}^2 - \sum_{i \in \mathcal{A}_n(\delta')} P_{ii}^2 \right) \\
&\geq \frac{1}{k_n} \left(k_n - (1 - \delta') \sum_{i \in \mathcal{A}_n^c(\delta')} P_{ii} - \sum_{i \in \mathcal{A}_n(\delta')} P_{ii}^2 \right) \\
&\geq \frac{1}{k_n} (k_n - (1 - \delta') k_n - |\mathcal{A}_n(\delta')|) \\
&\geq \frac{1}{k_n} (k_n \delta' - |\mathcal{A}_n(\delta')|),
\end{aligned}$$

where the first equality uses the idempotency and symmetry of P , and the second equality uses the fact that the trace of P is equal to its rank k_n . Thus, if $\frac{1}{k_n} |\mathcal{A}_n(\delta')| \rightarrow 0$,

$$\liminf_{n \rightarrow \infty} \frac{1}{k_n} \sum_{i=1}^n \sum_{j \neq i} (P_{ij}^{\gamma_n^*})^2 \geq \liminf_{n \rightarrow \infty} \frac{1}{k_n} \sum_{i=1}^n \sum_{j \neq i} P_{ij}^2 \geq \delta' > 0,$$

and hence Assumption 3 is satisfied.

□

A.3 Proof of Proposition 2

The following preparatory lemma is likely well-known but we state it here for ease of reference. Its proof is a simple consequence of the Marchenko-Pastur theorem.¹⁵ Denote by $\lambda_{n,1} \geq \dots \geq \lambda_{n,n} \geq 0$ the eigenvalues of $\frac{ZZ'}{k_n}$, where $\lambda_{n,i} = \frac{D_{ii}^2}{k_n}$ in our earlier notation on p. 33, and by F_n the empirical distribution of these.

¹⁵We thank Alexei Onatski for suggesting this.

Lemma 5. Let Z be an $n \times k_n$ matrix with i.i.d. entries of mean zero and variance one.

In addition, let $p > 2$ satisfy $\mathbb{E}|Z_{11}|^{4p} < \infty$ and let $k_n = \tau n$ for $\tau \in [1, \infty)$. Then

1. $\frac{1}{n} \sum_{i=1}^n \lambda_{n,i} \rightarrow 1$ almost surely.
2. $\frac{1}{n} \text{tr} \left[\left(\frac{ZZ'}{n} \right)^2 \right] = \frac{\tau^2}{n} \text{tr} \left[\left(\frac{ZZ'}{k_n} \right)^2 \right] = \frac{\tau^2}{n} \sum_{i=1}^n \lambda_{n,i}^2 \rightarrow \tau^2 + \tau$ almost surely.
3. $\frac{1}{n} \sum_{i=1}^n \left[\left(\frac{ZZ'}{n} \right)_{ii} \right]^2 = \frac{\tau^2}{n} \sum_{i=1}^n \left[\left(\frac{ZZ'}{k_n} \right)_{ii} \right]^2 \rightarrow \tau^2$ almost surely.

Proof. Denote by F_τ the Marchenko-Pastur distribution with “dimension-to-sample-ratio” $1/\tau$ (observe that the dimension of ZZ' is $n \times n$ whereas each entry is based on a “sample size” of k_n). By the Marchenko-Pastur theorem (as stated in Theorem 3.6 of Bai and Silverstein (2010)), F_n almost surely converges weakly to F_τ . In addition, by the Bai-Yin-Krishnaiah law (as stated in Theorem 5.8 of Bai and Silverstein (2010)) it follows that $\lambda_{n,1} \rightarrow (1 + \tau^{-1/2})^2$ almost surely. Hence, outside a set of probability zero for n sufficiently large F_n has compact support and therefore $F_n \circ (x \mapsto x^a)^{-1}$ is uniformly integrable for all $a \in (0, \infty)$.

We first establish part 1. This follows by the observations just made because

$$\frac{1}{n} \sum_{i=1}^n \lambda_{n,i} = \int x dF_n \rightarrow \int x dF_\tau = 1 \quad \text{almost surely,}$$

where the last equality follows from, e.g., Lemma 3.1 in Bai and Silverstein (2010).

To prove part 2., note that since $k_n/n = \tau$

$$\frac{1}{n} \text{tr} \left[\left(\frac{ZZ'}{n} \right)^2 \right] = \frac{\tau^2}{n} \text{tr} \left[\left(\frac{ZZ'}{k_n} \right)^2 \right] = \frac{\tau^2}{n} \sum_{i=1}^n \lambda_{n,i}^2.$$

The almost sure convergence to $\tau^2 + \tau$ follows from the observations prior to the previous display, i.e.

$$\frac{\tau^2}{n} \sum_{i=1}^n \lambda_{n,i}^2 = \tau^2 \int x^2 dF_n \rightarrow \tau^2 \int x^2 dF_\tau = \tau^2(1 + 1/\tau) = \tau^2 + \tau \quad \text{almost surely,}$$

where the second-to-last equality follows from, e.g., Lemma 3.1 in Bai and Silverstein (2010).

Next, to establish part 3., note that

$$\mathbb{E} \left[\left(\frac{ZZ'}{k_n} \right)_{ii} \right]^2 = \frac{1}{k_n^2} \sum_{j=1}^{k_n} \mathbb{E} Z_{ij}^4 + \frac{1}{k_n^2} \sum_{j=1}^{k_n} \sum_{l \neq j}^{k_n} \mathbb{E} Z_{ij}^2 \mathbb{E} Z_{il}^2 \rightarrow 1 \quad \text{for } i = 1, \dots, n$$

and that the $\left[\left(\frac{ZZ'}{k_n} \right)_{ii} \right]^2$ are independent across $i = 1, \dots, n$. Therefore, an application of Markov's inequality along with the Marcinkiewicz-Zygmund inequality yields that there exists a $c_p > 0$ such that for every $\varepsilon > 0$

$$\begin{aligned} \mathbb{P} \left(\left| \frac{1}{n} \sum_{i=1}^n \left[\left(\frac{ZZ'}{k_n} \right)_{ii} \right]^2 - \mathbb{E} \left[\left(\frac{ZZ'}{k_n} \right)_{11} \right]^2 \right| \geq \varepsilon \right) &\leq c_p \frac{\mathbb{E} \left(\sum_{i=1}^n \left(\left[\left(\frac{ZZ'}{k_n} \right)_{ii} \right]^2 - \mathbb{E} \left[\left(\frac{ZZ'}{k_n} \right)_{11} \right]^2 \right)^2 \right)^{p/2}}{\varepsilon^p n^p} \\ &= c_p \frac{n^{p/2} \mathbb{E} \left(\frac{1}{n} \sum_{i=1}^n \left(\left[\left(\frac{ZZ'}{k_n} \right)_{ii} \right]^2 - \mathbb{E} \left[\left(\frac{ZZ'}{k_n} \right)_{11} \right]^2 \right)^2 \right)^{p/2}}{\varepsilon^p n^p} \\ &\leq c_p \frac{n^{p/2} \mathbb{E} \left| \left[\left(\frac{ZZ'}{k_n} \right)_{11} \right]^2 - \mathbb{E} \left[\left(\frac{ZZ'}{k_n} \right)_{11} \right]^2 \right|^p}{\varepsilon^p n^p}, \end{aligned}$$

where the second inequality follows by Jensen's inequality as well as the $\left[\left(\frac{ZZ'}{k_n} \right)_{ii} \right]^2$ being identically distributed. Another application of Jensen's inequality shows that the right-hand side is bounded from above by $c(p, \varepsilon) n^{-p/2}$ [here $c(p, \varepsilon)$ is a non-negative constant depending only on p and ε]. Therefore, part 3. follows from the Borel-Cantelli lemma. \square

Proof of Proposition 2. Since the entries of Z have a distribution that is absolutely continuous with respect to the Lebesgue measure, the rank of Z is n with probability one. Hence, we show that there exists a $\gamma_- > 0$ and a sequence γ_n satisfying $\gamma_n \geq \gamma_-$ for all $n \in \mathbb{N}$ such that

$$\liminf_{n \rightarrow \infty} \frac{1}{n} \sum_{i=1}^n \sum_{j \neq i}^n (P_{ij}^{\gamma_n})^2 > 0 \quad \text{almost surely.} \quad (\text{A.13})$$

Observe that

$$\frac{1}{n} \sum_{i=1}^n \sum_{j \neq i}^n (P_{ij}^{\gamma_n})^2 = \frac{1}{n} \sum_{i=1}^n (P^{\gamma_n})_{ii}^2 - \frac{1}{n} \sum_{i=1}^n (P_{ii}^{\gamma_n})^2 = \frac{1}{n} \text{tr} [(P^{\gamma_n})^2] - \frac{1}{n} \sum_{i=1}^n (P_{ii}^{\gamma_n})^2.$$

Therefore, (A.13) will follow if we establish the existence of a sequence γ_n , bounded away from zero, such that almost surely

$$\liminf_{n \rightarrow \infty} \frac{1}{n} \text{tr} [(P^{\gamma_n})^2] > \limsup_{n \rightarrow \infty} \frac{1}{n} \sum_{i=1}^n (P_{ii}^{\gamma_n})^2. \quad (\text{A.14})$$

It follows by (A.2) and its ensuing discussion that

$$\frac{1}{\tau} P^{\gamma_n} = U \frac{1}{\tau} \tilde{D} U' = U \check{D} U', \quad (\text{A.15})$$

with $\check{D} = \frac{1}{\tau} \tilde{D}$ such that with $\gamma_n = \eta_n n$ for some $\eta_n \geq 0$

$$\check{D}_{ii} = \frac{1}{\tau} \frac{\lambda_{n,i}}{\lambda_{n,i} + \gamma_n/k_n} = \frac{\lambda_{n,i}}{\tau \lambda_{n,i} + \eta_n} \quad \text{for } i = 1, \dots, n. \quad (\text{A.16})$$

We begin by lower bounding the left-hand side of (A.14).

$$\begin{aligned} \frac{1}{n} \text{tr} [(P^{\gamma_n})^2] &\geq \frac{1}{n} \text{tr} \left[\left(\frac{1}{\eta_n n} Z Z' \right)^2 \right] - \left| \frac{1}{n} \text{tr} \left[\left(\frac{1}{\eta_n n} Z Z' \right)^2 \right] - \frac{1}{n} \text{tr} [(P^{\gamma_n})^2] \right| \\ &= \frac{\tau^2}{n} \text{tr} \left[\left(\frac{1}{\eta_n k_n} Z Z' \right)^2 \right] - \frac{\tau^2}{n} \left| \text{tr} \left[\left(\frac{1}{\eta_n k_n} Z Z' \right)^2 \right] - \text{tr} \left[\left(\frac{1}{\tau} P^{\gamma_n} \right)^2 \right] \right| \\ &= \frac{\tau^2}{n \eta_n^2} \sum_{i=1}^n \lambda_{n,i}^2 - \frac{\tau^2}{n} \left| \frac{1}{\eta_n^2} \sum_{i=1}^n \lambda_{n,i}^2 - \sum_{i=1}^n \frac{\lambda_{n,i}^2}{(\tau \lambda_{n,i} + \eta_n)^2} \right| \end{aligned}$$

Furthermore,

$$\left| \frac{1}{\eta_n^2} \sum_{i=1}^n \lambda_{n,i}^2 - \sum_{i=1}^n \frac{\lambda_{n,i}^2}{(\tau \lambda_{n,i} + \eta_n)^2} \right| = \frac{1}{\eta_n^2} \sum_{i=1}^n \lambda_{n,i}^2 \left[1 - \frac{\eta_n^2}{(\tau \lambda_{n,i} + \eta_n)^2} \right],$$

where by Theorem 5.8 of Bai and Silverstein (2010) for $i = 1, \dots, n$

$$\lambda_{n,i} \leq \lambda_{n,1} \rightarrow (1 + \tau^{-1/2})^2 \quad \text{almost surely}$$

such that for any $\varepsilon > 0$ we can and do choose $\eta_n = \frac{2\tau(1+\tau^{-1/2})^2}{\varepsilon} =: \eta_\varepsilon$ not depending on n

to ensure that $\lambda_{n,1} \leq \varepsilon \tau^{-1} \eta_n$ eventually. Thus, almost surely eventually

$$\left| \frac{1}{\eta_\varepsilon^2} \sum_{i=1}^n \lambda_{n,i}^2 - \sum_{i=1}^n \frac{\lambda_{n,i}^2}{(\tau \lambda_{n,i} + \eta_\varepsilon)^2} \right| \leq \frac{1}{\eta_\varepsilon^2} \sum_{i=1}^n \lambda_{n,i}^2 \left[1 - \frac{1}{(1 + \varepsilon)^2} \right].$$

and it follows by part 2. of Lemma 5 that with $\gamma_{n,\varepsilon} = n \eta_\varepsilon$

$$\liminf_{n \rightarrow \infty} \frac{1}{n} \text{tr} [(P^{\gamma_{n,\varepsilon}})^2] \geq \liminf_{n \rightarrow \infty} \frac{\tau^2}{(1 + \varepsilon)^2 n \eta_\varepsilon^2} \sum_{i=1}^n \lambda_{n,i}^2 = \frac{\tau^2 + \tau}{(1 + \varepsilon)^2 \eta_\varepsilon^2} \quad \text{almost surely,} \quad (\text{A.17})$$

We now bound the right-hand side of (A.14) from above. To this end, observe that for $i = 1, \dots, n$

$$\begin{aligned} \frac{1}{n} \sum_{i=1}^n (P_{ii}^{\gamma_{n,\varepsilon}})^2 &\leq \frac{1}{n} \sum_{i=1}^n \left[\left(\frac{ZZ'}{\eta_\varepsilon n} \right)_{ii} \right]^2 + \left| \frac{1}{n} \sum_{i=1}^n \left[\left(\frac{ZZ'}{\eta_\varepsilon n} \right)_{ii} \right]^2 - \frac{1}{n} \sum_{i=1}^n (P_{ii}^{\gamma_{n,\varepsilon}})^2 \right| \\ &= \frac{\tau^2}{n} \sum_{i=1}^n \left[\left(\frac{ZZ'}{\eta_\varepsilon k_n} \right)_{ii} \right]^2 + \frac{\tau^2}{n} \left| \sum_{i=1}^n \left[\left(\frac{ZZ'}{\eta_\varepsilon k_n} \right)_{ii} \right]^2 - \sum_{i=1}^n \left(\frac{1}{\tau} P_{ii}^{\gamma_{n,\varepsilon}} \right)^2 \right| \end{aligned}$$

with

$$\left| \sum_{i=1}^n \left[\left(\frac{ZZ'}{\eta_\varepsilon k_n} \right)_{ii} \right]^2 - \sum_{i=1}^n \left(\frac{1}{\tau} P_{ii}^{\gamma_{n,\varepsilon}} \right)^2 \right| \leq \max_{1 \leq i \leq n} \left[\left(\frac{ZZ'}{\eta_\varepsilon k_n} \right)_{ii} + \frac{1}{\tau} P_{ii}^{\gamma_{n,\varepsilon}} \right] \sum_{i=1}^n \left| \left(\frac{ZZ'}{\eta_\varepsilon k_n} \right)_{ii} - \frac{1}{\tau} P_{ii}^{\gamma_{n,\varepsilon}} \right|.$$

By (A.15) and (A.16)

$$\left(\frac{ZZ'}{\eta_\varepsilon k_n} \right) - \frac{1}{\tau} P^{\gamma_n} = U (\eta_\varepsilon^{-1} \text{diag}(\lambda_{n,1}, \dots, \lambda_{n,n}) - \check{D}) U',$$

and since

$$(\eta_\varepsilon^{-1} \text{diag}(\lambda_{n,1}, \dots, \lambda_{n,n}) - \check{D})_{ii} = \frac{\lambda_{n,i}}{\eta_\varepsilon} - \frac{\lambda_{n,i}}{\tau \lambda_{n,i} + \eta_\varepsilon} = \frac{\lambda_{n,i}}{\eta_\varepsilon} \left(1 - \frac{\eta_\varepsilon}{\tau \lambda_{n,i} + \eta_\varepsilon} \right) \geq 0 \quad \text{for } i = 1, \dots, n$$

it follows that all eigenvalues of $\left(\frac{ZZ'}{\eta_\varepsilon k_n} \right) - \frac{1}{\tau} P^{\gamma_{n,\varepsilon}}$ are non-negative such that it is positive semi-definite. Hence, all its diagonal elements are non-negative; that is $\frac{1}{\tau} P_{ii}^{\gamma_{n,\varepsilon}} \leq \left(\frac{ZZ'}{\eta_\varepsilon k_n} \right)_{ii}$ for $i = 1, \dots, n$. Since the diagonal elements of a symmetric matrix are bounded from above by the largest eigenvalue, it follows Theorem 5.8 of Bai and Silverstein (2010) that, almost surely,

$$\limsup_{n \rightarrow \infty} \max_{1 \leq i \leq n} \left[\left(\frac{ZZ'}{\eta_\varepsilon k_n} \right)_{ii} + \frac{1}{\tau} P_{ii}^{\gamma_{n,\varepsilon}} \right] \leq \limsup_{n \rightarrow \infty} \max_{1 \leq i \leq n} 2 \left(\frac{ZZ'}{\eta_\varepsilon k_n} \right)_{ii} \leq \limsup_{n \rightarrow \infty} \frac{2\lambda_{n,1}}{\eta_\varepsilon} = \frac{2(1 + \tau^{-1/2})^2}{\eta_\varepsilon}.$$

Next, recalling that $\frac{1}{\tau} P_{ii}^{\gamma_{n,\varepsilon}} \leq \left(\frac{ZZ'}{\eta_\varepsilon k_n} \right)_{ii}$ for $i = 1, \dots, n$, it follows by the penultimate display,

$$\sum_{i=1}^n \left| \left(\frac{ZZ'}{\eta_\varepsilon k_n} \right)_{ii} - \frac{1}{\tau} P_{ii}^{\gamma_{n,\varepsilon}} \right| = \sum_{i=1}^n \frac{\lambda_{n,i}}{\eta_\varepsilon} \left(1 - \frac{\eta_\varepsilon}{\tau \lambda_{n,i} + \eta_\varepsilon} \right) \leq \sum_{i=1}^n \frac{\lambda_{n,i}}{\eta_\varepsilon} \left(1 - \frac{1}{1 + \varepsilon} \right),$$

almost surely (for n sufficiently large) implying that

$$\limsup_{n \rightarrow \infty} \frac{1}{n} \sum_{i=1}^n \left| \left(\frac{ZZ'}{\eta_\varepsilon k_n} \right)_{ii} - \frac{1}{\tau} P_{ii}^{\gamma_{n,\varepsilon}} \right| \leq \frac{1}{\eta_\varepsilon} \left(1 - \frac{1}{1 + \varepsilon} \right) \quad \text{almost surely}$$

by part 1. of Lemma 5. Thus, in total, and using part 3. of Lemma 5,

$$\limsup_{n \rightarrow \infty} \frac{1}{n} \sum_{i=1}^n (P_{ii}^{\gamma_n, \varepsilon})^2 \leq \frac{\tau^2}{\eta_\varepsilon^2} \left[1 + 2(1 + \tau^{-1/2})^2 \left(1 - \frac{1}{1 + \varepsilon} \right) \right] \quad \text{almost surely.} \quad (\text{A.18})$$

For any $\delta > 0$ one can ensure that the right-hand side in the previous display does not exceed $\frac{\tau^2}{\eta_\varepsilon^2}(1 + \delta)$ by choosing ε sufficiently close to zero. Thus, together (A.17) and (A.18) yield (A.14) (with $\gamma_{n, \varepsilon}$ being the sought after sequence γ_n). \square

A.4 Proof of Theorem 1

We begin by showing that

$$RJAR_{\gamma_n}^* := \frac{1}{\sqrt{r_n} \sqrt{\Phi_{\gamma_n}}} \sum_{i=1}^n \sum_{j \neq i} P_{ij}^{\gamma_n} \varepsilon_i \varepsilon_j \quad (\text{A.19})$$

converges in distribution to a standard normal for all sequences of γ_n that satisfy Assumption 3.¹⁶ To this end, define $\mathcal{U}_n := 2 \sum_{i=2}^n \sum_{j=1}^{i-1} P_{ij}^{\gamma_n} \varepsilon_i \varepsilon_j$, $s_n^2 := \mathbb{E}[\mathcal{U}_n^2]$ and note that by the symmetry of P^{γ_n} , $RJAR_{\gamma_n}^*$ can be written as

$$RJAR_{\gamma_n}^* = s_n^{-1} \mathcal{U}_n.$$

We proceed by establishing that $s_n^{-1} \mathcal{U}_n \xrightarrow{d} \mathcal{N}[0, 1]$ as $n \rightarrow \infty$. This, in turn, follows from Hall and Heyde (1980, Corollary 3.1)) upon verifying that i) for all $\epsilon > 0$

$$s_n^{-2} \sum_{i=2}^n \mathbb{E}[Y_{ni}^2 I(|Y_{ni}| > \epsilon s_n)] \rightarrow 0 \quad \text{as } n \rightarrow \infty, \quad (\text{A.20})$$

where $Y_{ni} = 2 \sum_{j=1}^{i-1} P_{ij}^{\gamma_n} \varepsilon_i \varepsilon_j$, and ii)

$$s_n^{-2} \mathcal{V}_n^2 \xrightarrow{p} 1 \quad \text{as } n \rightarrow \infty, \quad (\text{A.21})$$

where $\mathcal{V}_n^2 = \sum_{i=2}^n \mathbb{E}[Y_{ni}^2 | \varepsilon_1, \dots, \varepsilon_{i-1}]$. Consider first the condition in Equation (A.20) and write

$$\mathbb{E}[Y_{ni}^2] = 4 \sum_{j=1}^{i-1} \sum_{h=1}^{i-1} P_{ij}^{\gamma_n} P_{ih}^{\gamma_n} \mathbb{E}[\varepsilon_i^2 \varepsilon_j \varepsilon_h] = 4 \sum_{j=1}^{i-1} (P_{ij}^{\gamma_n})^2 \mathbb{E}[\varepsilon_i^2] \mathbb{E}[\varepsilon_j^2],$$

¹⁶We do not directly invoke Lemma 2 in Hansen and Kozbur (2014) because it would require strengthening the assumptions used in this paper.

so that, upon using that $\mathcal{U}_n = \sum_{i=2}^n Y_{ni}$ and $\mathbb{E}[Y_{ni}Y_{nj}] = 0$ for $i \neq j$, one gets

$$s_n^2 = \sum_{i=2}^n \mathbb{E}[Y_{ni}^2] = 4 \sum_{i=2}^n \sum_{j=1}^{i-1} (P_{ij}^{\gamma_n})^2 \mathbb{E}[\varepsilon_i^2] \mathbb{E}[\varepsilon_j^2]. \quad (\text{A.22})$$

Furthermore,

$$\begin{aligned} \mathbb{E}[Y_{ni}^4] &= 16 \sum_{j=1}^{i-1} \sum_{h=1}^{i-1} \sum_{m=1}^{i-1} \sum_{l=1}^{i-1} P_{ij}^{\gamma_n} P_{ih}^{\gamma_n} P_{im}^{\gamma_n} P_{il}^{\gamma_n} \mathbb{E}[\varepsilon_i^4 \varepsilon_j \varepsilon_h \varepsilon_m \varepsilon_l] \\ &= 16 \sum_{j=1}^{i-1} (P_{ij}^{\gamma_n})^4 \mathbb{E}[\varepsilon_i^4] \mathbb{E}[\varepsilon_j^4] + 48 \sum_{j=1}^{i-1} \sum_{h \neq j}^{i-1} (P_{ij}^{\gamma_n})^2 (P_{ih}^{\gamma_n})^2 \mathbb{E}[\varepsilon_i^4] \mathbb{E}[\varepsilon_j^2] \mathbb{E}[\varepsilon_h^2], \end{aligned}$$

so that

$$\begin{aligned} \sum_{i=2}^n \mathbb{E}[Y_{ni}^4] &= 16 \sum_{i=2}^n \sum_{j=1}^{i-1} (P_{ij}^{\gamma_n})^4 \mathbb{E}[\varepsilon_i^4] \mathbb{E}[\varepsilon_j^4] \\ &\quad + 48 \sum_{i=2}^n \sum_{j=1}^{i-1} \sum_{h \neq j}^{i-1} (P_{ij}^{\gamma_n})^2 (P_{ih}^{\gamma_n})^2 \mathbb{E}[\varepsilon_i^4] \mathbb{E}[\varepsilon_j^2] \mathbb{E}[\varepsilon_h^2]. \end{aligned}$$

It follows that

$$\begin{aligned} \frac{\sum_{i=2}^n \mathbb{E}[Y_{ni}^4]}{s_n^4} &\leq C \frac{\sum_{i=2}^n \sum_{j=1}^{i-1} (P_{ij}^{\gamma_n})^4 + \sum_{i=2}^n \sum_{j=1}^{i-1} \sum_{h \neq j}^{i-1} (P_{ij}^{\gamma_n})^2 (P_{ih}^{\gamma_n})^2}{\left(\sum_{i=1}^n \sum_{j \neq i} (P_{ij}^{\gamma_n})^2 \right)^2} \\ &\leq C \frac{\sum_{i=1}^n \sum_{j=1}^n (P_{ij}^{\gamma_n})^2 + \sum_{i=1}^n \sum_{j=1}^n (P_{ij}^{\gamma_n})^2 \sum_{h=1}^n (P_{ih}^{\gamma_n})^2}{\left(\sum_{i=1}^n \sum_{j \neq i} (P_{ij}^{\gamma_n})^2 \right)^2} \\ &= C \frac{\sum_{i=1}^n (P^{\gamma_n})_{ii}^2 + \sum_{i=1}^n ((P^{\gamma_n})_{ii}^2)^2}{\left(\sum_{i=1}^n \sum_{j \neq i} (P_{ij}^{\gamma_n})^2 \right)^2} \\ &\leq C \frac{\sum_{i=1}^n (P^{\gamma_n})_{ii}^2 + \sum_{i=1}^n (P^{\gamma_n})_{ii}^2}{\left(\sum_{i=1}^n \sum_{j \neq i} (P_{ij}^{\gamma_n})^2 \right)^2} \\ &\leq C \frac{\sum_{i=1}^n (P^{\gamma_n})_{ii}^2}{r_n^2} \\ &\leq C r_n^{1-2} \\ &\rightarrow 0, \end{aligned} \quad (\text{A.23})$$

where the first inequality follows from Assumption 1. The second inequality follows from Lemma 1 (v). The third inequality follows from Lemma 1 (i). The fourth inequality follows from Equation (A.1). The fifth inequality follows from Lemma 1 (iii). The limit holds by

Assumption 2 and Assumption 3. The condition in Equation (A.20) follows from Equation (A.23).

In order to verify the convergence in Equation (A.21) it suffices to show that

$$s_n^{-4} \mathbb{E}[(\mathcal{V}_n^2 - s_n^2)^2] = \frac{\mathbb{E}[\mathcal{V}_n^4] + s_n^4 - 2s_n^2 \mathbb{E}[\mathcal{V}_n^2]}{s_n^4} = \frac{\mathbb{E}[\mathcal{V}_n^4]}{s_n^4} + 1 - 2 \frac{\mathbb{E}[\mathcal{V}_n^2]}{s_n^2} \rightarrow 0.$$

Since $\mathcal{V}_n^2 = \sum_{i=2}^n \mathbb{E}[Y_{ni}^2 | \varepsilon_1, \dots, \varepsilon_{i-1}]$ it follows that

$$\mathbb{E}[\mathcal{V}_n^2] = \sum_{i=2}^n \mathbb{E}[Y_{ni}^2] = s_n^2,$$

the last equality following from Equation (A.22). It remains to be verified that

$$\frac{\mathbb{E}[\mathcal{V}_n^4]}{s_n^4} \rightarrow 1. \quad (\text{A.24})$$

To this end, observe that

$$\mathcal{V}_n^2 = \sum_{i=2}^n \mathbb{E}[Y_{ni}^2 | \varepsilon_1, \dots, \varepsilon_{i-1}] = 4 \sum_{i=2}^n \sum_{j=1}^{i-1} \sum_{h=1}^{i-1} P_{ij}^{\gamma_n} P_{ih}^{\gamma_n} \mathbb{E}[\varepsilon_i^2] \varepsilon_j \varepsilon_h,$$

such that

$$\mathcal{V}_n^4 = 16 \sum_{i=2}^n \sum_{j=2}^n \sum_{h=1}^{i-1} \sum_{l=1}^{i-1} \sum_{m=1}^{j-1} \sum_{w=1}^{j-1} P_{ih}^{\gamma_n} P_{il}^{\gamma_n} P_{jm}^{\gamma_n} P_{jw}^{\gamma_n} \mathbb{E}[\varepsilon_i^2] \mathbb{E}[\varepsilon_j^2] \varepsilon_h \varepsilon_l \varepsilon_m \varepsilon_w.$$

For $i \leq j$, tedious but straightforward calculations included for completeness yield

$$\begin{aligned} & \mathbb{E} \left[\sum_{h=1}^{i-1} \sum_{l=1}^{i-1} \sum_{m=1}^{j-1} \sum_{w=1}^{j-1} P_{ih}^{\gamma_n} P_{il}^{\gamma_n} P_{jm}^{\gamma_n} P_{jw}^{\gamma_n} \varepsilon_h \varepsilon_l \varepsilon_m \varepsilon_w \right] \\ &= \sum_{l=1}^{i-1} \sum_{h=1}^{i-1} \sum_{m=1}^{j-1} \sum_{w \neq m}^{j-1} P_{il}^{\gamma_n} P_{ih}^{\gamma_n} P_{jm}^{\gamma_n} P_{jw}^{\gamma_n} \mathbb{E}[\varepsilon_l \varepsilon_h \varepsilon_m \varepsilon_w] \\ &+ \sum_{l=1}^{i-1} \sum_{h \neq l}^{i-1} \sum_{m \neq l}^{j-1} P_{il}^{\gamma_n} P_{ih}^{\gamma_n} (P_{jm}^{\gamma_n})^2 \mathbb{E}[\varepsilon_l] \mathbb{E}[\varepsilon_h \varepsilon_m^2] \\ &+ \sum_{l=1}^{i-1} \sum_{h \neq l}^{i-1} P_{il}^{\gamma_n} P_{ih}^{\gamma_n} (P_{jl}^{\gamma_n})^2 \mathbb{E}[\varepsilon_l^3] \mathbb{E}[\varepsilon_h] + \sum_{l=1}^{i-1} \sum_{m=1}^{j-1} (P_{il}^{\gamma_n})^2 (P_{jm}^{\gamma_n})^2 \mathbb{E}[\varepsilon_l^2 \varepsilon_m^2] \\ &= \sum_{l=1}^{i-1} \sum_{h=1}^{i-1} \sum_{m=1}^{j-1} \sum_{w \neq m}^{j-1} P_{il}^{\gamma_n} P_{ih}^{\gamma_n} P_{jm}^{\gamma_n} P_{jw}^{\gamma_n} \mathbb{E}[\varepsilon_l \varepsilon_h \varepsilon_m \varepsilon_w] + \sum_{l=1}^{i-1} \sum_{m=1}^{j-1} (P_{il}^{\gamma_n})^2 (P_{jm}^{\gamma_n})^2 \mathbb{E}[\varepsilon_l^2 \varepsilon_m^2] \end{aligned}$$

[illegible]

$$\begin{aligned}
& + \sum_{l=1}^{i-1} \sum_{h \neq l}^{i-1} \sum_{m \notin \{h, l\}}^{j-1} P_{il}^{\gamma_n} P_{ih}^{\gamma_n} P_{jm}^{\gamma_n} P_{jl}^{\gamma_n} \mathbb{E}[\varepsilon_l^2] \mathbb{E}[\varepsilon_h] \mathbb{E}[\varepsilon_m] \\
& + \sum_{l=1}^{i-1} \sum_{h \neq l}^{i-1} P_{il}^{\gamma_n} P_{ih}^{\gamma_n} (P_{jl}^{\gamma_n})^2 \mathbb{E}[\varepsilon_l^3] \mathbb{E}[\varepsilon_h] + 2 \sum_{l=1}^{i-1} \sum_{h \neq l}^{i-1} P_{il}^{\gamma_n} P_{ih}^{\gamma_n} P_{jl}^{\gamma_n} P_{jh}^{\gamma_n} \mathbb{E}[\varepsilon_l^2] \mathbb{E}[\varepsilon_h^2] \\
& + \sum_{l=1}^{i-1} \sum_{m=1}^{j-1} (P_{il}^{\gamma_n})^2 (P_{jm}^{\gamma_n})^2 \mathbb{E}[\varepsilon_l^2 \varepsilon_m^2] \\
& = 2 \sum_{l=1}^{i-1} \sum_{h \neq l}^{i-1} P_{il}^{\gamma_n} P_{ih}^{\gamma_n} P_{jl}^{\gamma_n} P_{jh}^{\gamma_n} \mathbb{E}[\varepsilon_l^2] \mathbb{E}[\varepsilon_h^2] + \sum_{l=1}^{i-1} \sum_{m=1}^{j-1} (P_{il}^{\gamma_n})^2 (P_{jm}^{\gamma_n})^2 \mathbb{E}[\varepsilon_l^2 \varepsilon_m^2] \\
& = 2 \sum_{l=1}^{i-1} \sum_{h \neq l}^{i-1} P_{il}^{\gamma_n} P_{ih}^{\gamma_n} P_{jl}^{\gamma_n} P_{jh}^{\gamma_n} \mathbb{E}[\varepsilon_l^2] \mathbb{E}[\varepsilon_h^2] + \sum_{l=1}^{i-1} \sum_{m \neq l}^{j-1} (P_{il}^{\gamma_n})^2 (P_{jm}^{\gamma_n})^2 \mathbb{E}[\varepsilon_l^2] \mathbb{E}[\varepsilon_m^2] \\
& + \sum_{l=1}^{i-1} (P_{il}^{\gamma_n})^2 (P_{jl}^{\gamma_n})^2 \mathbb{E}[\varepsilon_l^4] \\
& = 2 \sum_{h=1}^{i-1} \sum_{l \neq h}^{i-1} P_{ih}^{\gamma_n} P_{il}^{\gamma_n} P_{jh}^{\gamma_n} P_{jl}^{\gamma_n} \mathbb{E}[\varepsilon_h^2] \mathbb{E}[\varepsilon_l^2] \\
& + \sum_{h=1}^{i-1} (P_{ih}^{\gamma_n})^2 (P_{jh}^{\gamma_n})^2 \text{Var}[\varepsilon_h^2] + \sum_{h=1}^{i-1} \sum_{l=1}^{j-1} (P_{ih}^{\gamma_n})^2 (P_{jl}^{\gamma_n})^2 \mathbb{E}[\varepsilon_h^2] \mathbb{E}[\varepsilon_l^2],
\end{aligned}$$

where $\text{Var}[\varepsilon_h^2] := \mathbb{E}[\varepsilon_h^4] - \mathbb{E}[\varepsilon_h^2] \mathbb{E}[\varepsilon_h^2]$.

Defining $q := \min\{i, j\}$, the above display in turn implies

$$\begin{aligned}
\mathbb{E}[\mathcal{V}_n^4] &= 32 \sum_{i=2}^n \mathbb{E}[\varepsilon_i^2] \sum_{j=2}^n \mathbb{E}[\varepsilon_j^2] \sum_{h=1}^{q-1} \sum_{l \neq h}^{q-1} P_{ih}^{\gamma_n} P_{il}^{\gamma_n} P_{jh}^{\gamma_n} P_{jl}^{\gamma_n} \mathbb{E}[\varepsilon_h^2] \mathbb{E}[\varepsilon_l^2] \\
& + 16 \sum_{i=2}^n \mathbb{E}[\varepsilon_i^2] \sum_{j=2}^n \mathbb{E}[\varepsilon_j^2] \sum_{h=1}^{q-1} (P_{ih}^{\gamma_n})^2 (P_{jh}^{\gamma_n})^2 \text{Var}[\varepsilon_h^2] \\
& + 16 \sum_{i=2}^n \mathbb{E}[\varepsilon_i^2] \sum_{j=2}^n \mathbb{E}[\varepsilon_j^2] \sum_{h=1}^{i-1} \sum_{l=1}^{j-1} (P_{ih}^{\gamma_n})^2 (P_{jl}^{\gamma_n})^2 \mathbb{E}[\varepsilon_h^2] \mathbb{E}[\varepsilon_l^2] \\
& \equiv \mathfrak{A}_n + \mathfrak{B}_n + s_n^4.
\end{aligned}$$

In order to establish the convergence in Equation (A.24), it is sufficient to show that

$\frac{\mathfrak{A}_n + \mathfrak{B}_n}{s_n^4} \rightarrow 0$. To this end, note that

$$\begin{aligned}
\mathfrak{A}_n &\leq C \sum_{i=1}^n \sum_{j=1}^n \sum_{h=1}^{q-1} \sum_{l \neq h} P_{ih}^{\gamma_n} P_{il}^{\gamma_n} P_{jh}^{\gamma_n} P_{jl}^{\gamma_n} \\
&= C \left(\sum_{i=1}^n \sum_{j \neq i} \sum_{h=1}^{q-1} \sum_{l \neq h} P_{ih}^{\gamma_n} P_{il}^{\gamma_n} P_{jh}^{\gamma_n} P_{jl}^{\gamma_n} + \sum_{i=1}^n \sum_{h=1}^{q-1} \sum_{l \neq h} (P_{ih}^{\gamma_n})^2 (P_{il}^{\gamma_n})^2 \right) \\
&\leq C \left(\sum_{i=1}^n \sum_{j < i} \sum_{h < j} \sum_{l \neq h} P_{ih}^{\gamma_n} P_{il}^{\gamma_n} P_{jh}^{\gamma_n} P_{jl}^{\gamma_n} + r_n \right) \\
&\leq C \left(\sum_{i=1}^n \sum_{j < i} \sum_{h < j} \sum_{l < h} P_{ih}^{\gamma_n} P_{il}^{\gamma_n} P_{jh}^{\gamma_n} P_{jl}^{\gamma_n} + r_n \right) \\
&\leq C \left(\left| \sum_{i=1}^n \sum_{j < i} \sum_{h < j} \sum_{l < h} P_{ih}^{\gamma_n} P_{il}^{\gamma_n} P_{jh}^{\gamma_n} P_{jl}^{\gamma_n} \right| + r_n \right) \\
&\leq Cr_n
\end{aligned} \tag{A.25}$$

The first inequality follows from Assumption 1. The second inequality follows from Lemma 1 (vi). The third inequality follows from the symmetry of P^{γ_n} . The fifth inequality follows from Lemma 2. Next,

$$\mathfrak{B}_n \leq C \sum_{i=1}^n \sum_{j=1}^n \sum_{h=1}^{q-1} (P_{ih}^{\gamma_n})^2 (P_{jh}^{\gamma_n})^2 \leq Cr_n, \tag{A.26}$$

the first inequality following from Assumption 1 and the second from Lemma 1 (vi). Thus,

$$\frac{\mathfrak{A}_n + \mathfrak{B}_n}{s_n^4} \leq C \frac{r_n}{\left(\sum_{i=1}^n \sum_{j \neq i} (P_{ij}^{\gamma_n})^2 \right)^2} \leq Cr_n^{1-2} \rightarrow 0. \tag{A.27}$$

where the second inequality follows from Equation (A.1) and the convergence from Assumption 2 and Assumption 3. Equation (A.27) verifies the condition in Equation (A.24), which in turn implies that the condition condition in Equation (A.21) holds.

Having verified the conditions in Equation (A.20) and Equation (A.21) we conclude that $RJAR_{\gamma_n}^* \xrightarrow{d} \mathcal{N}[0, 1]$. By Lemma 4 $|\hat{\Phi}_{\gamma_n} - \Phi_{\gamma_n}| \xrightarrow{p} 0$ and hence also $\hat{\Phi}_{\gamma_n}/\Phi_{\gamma_n} \xrightarrow{p} 1$ under Assumptions 1 and 3. Hence, under the null hypothesis, the continuous mapping theorem implies that $RJAR_{\gamma_n}(\beta_0) \xrightarrow{d} \mathcal{N}[0, 1]$.

□

B Simulation results with heteroskedastic errors

We extend the simulations in the main text to allow for heteroskedasticity in the error terms. As in the main text, the DGP is given by

$$y_i = X_i\beta + \varepsilon_i \quad (\text{B.1a})$$

$$X_i = Z_i'\pi + v_i, \quad (\text{B.1b})$$

for $i = 1, \dots, n = 100$. The IVs Z_i are independent and identically Gaussian with mean 0 and $\text{Var}[Z_{il}] = 0.3$ and $\text{Corr}[Z_{il}, Z_{im}] = 0.5^{|l-m|}$. As in Guggenberger et al. (2023), the error terms are given by

$$\varepsilon_i = (\sigma_\varepsilon + \|Q_\varepsilon \tilde{Z}_i\|_2) \eta_{1i}$$

$$v_i = (\sigma_v + \|Q_v \tilde{Z}_i\|_2) \eta_{2i},$$

where \tilde{Z}_i is the 4×1 vector consisting of the first 4 elements of Z_i , $\sigma_\varepsilon = \sqrt{2}$, $\sigma_v = 1$, Q_ε and Q_v are 4×4 matrices controlling the degree of heteroskedasticity in the first and second stage, respectively,¹⁷ and

$$[\eta_{1i}, \eta_{2i}]' \sim \mathcal{N} \left[\begin{bmatrix} 0 \\ 0 \end{bmatrix}, \begin{bmatrix} 1 & 0.6 \\ 0.6 & 1 \end{bmatrix} \right].$$

The $[\eta_{1i}, \eta_{2i}]$ are mutually independent as well as independent of the \tilde{Z}_i . We set

$$Q_\varepsilon = \begin{bmatrix} 2 & 0.8 & 0.6 & 0.4 \\ 0.3 & 1.5 & 0.9 & 0.3 \\ 0.8 & 0.6 & 1.9 & 0.2 \\ 0.4 & 0.3 & 0.2 & 1.1 \end{bmatrix} \quad \text{and} \quad Q_v = I_4, \quad (\text{B.2})$$

following Guggenberger et al. (2023).¹⁸

$\pi = \zeta \kappa$, where κ is a vector of zeros and ones that varies with the type of DGP considered (sparse or dense, as modelled below), and ζ is some scalar that ensures that for a given value of μ^2 , the following relationship is satisfied:

$$\mu^2 = \frac{n\pi' \mathbb{E}[Z_i Z_i'] \pi}{\sigma_v^2}.$$

¹⁷The simulation setup in the main text corresponds to the case where Q_ε and Q_v are set equal to the 4×4 matrix of zeros.

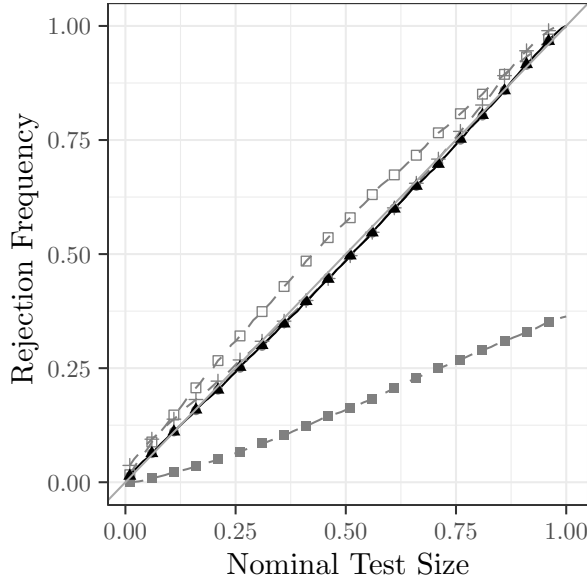
¹⁸Our matrix Q_ε corresponds to Q_ε in Guggenberger et al. (2023, Equation (4.9)) with ϱ (in their notation) set equal to 0.1.

We note that in this heteroskedastic context, μ^2 is only used to ensure that the coefficients on the IVs are the same as in the homoskedastic DGP considered in Section 4 in the main text, and does not measure identification strength.

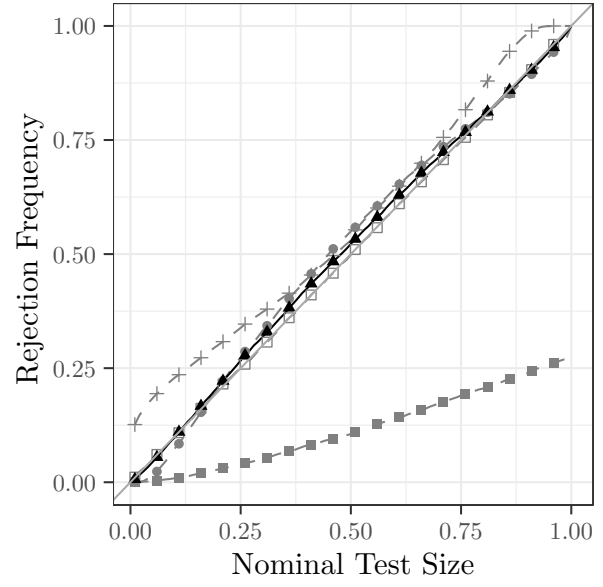
As in the main text, we consider both a sparse first stage and a dense first stage. Sparsity in the first stage is modelled by setting $\kappa = [\iota'_5, 0'_{k_n-5}]'$, where ι_q is a $q \times 1$ vector of ones, and 0_q is a $q \times 1$ vector of zeros. Density in the first stage is modelled by setting $\kappa = [\iota'_{0.4k_n}, 0'_{0.6k_n}]'$. We consider $k_n = 30, 90, 190$. In the context of Assumption 3, we search over values greater than 1 when choosing γ_n^* in case $r_n < k_n$. The variance estimator of MS occasionally yields a negative value. These cases are conservatively interpreted as a failure to reject the null hypothesis. As recommended by BCCH, $c_{BCCH} = 1.1$. As in the simulation section in CT, we set $\theta = 0.05$. The number of Monte Carlo replications is 10,000.

B.1 Size

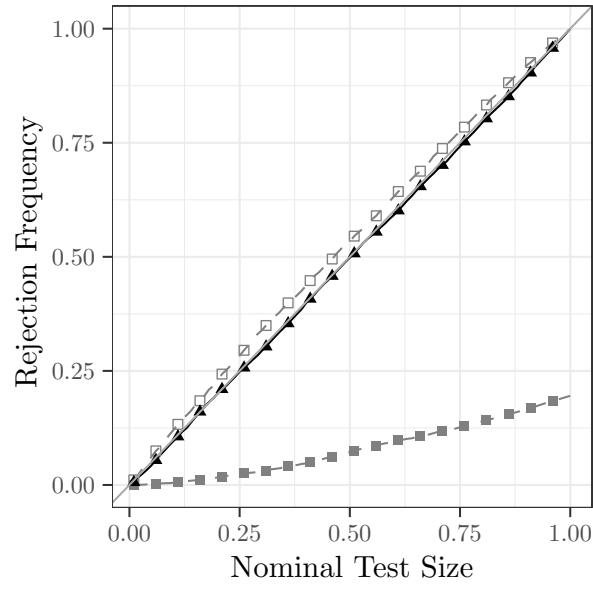
Figure 7 shows the simulation results with a sparse first stage for tests of size 0.01 to 0.99, that is the rejection frequency under $H_0 : \beta_0 = 1$. The results are similar to the ones of the homoskedastic DGP considered in Section 4 in the main text, although the AR test of CT exhibits some mild size distortion.



(a) $k_n = 30$



(b) $k_n = 90$



(c) $k_n = 190$

\square AR_{CT} \bullet AR_{CMS} $+$ AR_{MS} \blacksquare S \blacktriangle $RJAR$

Figure 7: PP Plots for Sparse IVs, heteroskedastic errors, $\beta = 1$, $\mu^2 = 0$, $H_0 : \beta_0 = 1$.

B.2 Power

Figures 8–10 show the power of the tests when the number of IVs and the sparsity pattern of the first stage is varied. It is still the case that $H_0 : \beta_0 = 1$. We report the results for $\mu^2 = 180$, as the power for $\mu^2 = 30$ is very low for all tests. The results confirm that also in this heteroskedastic setup, the RJAR test is as powerful as existing methods whenever these are applicable, and sometimes much more powerful.

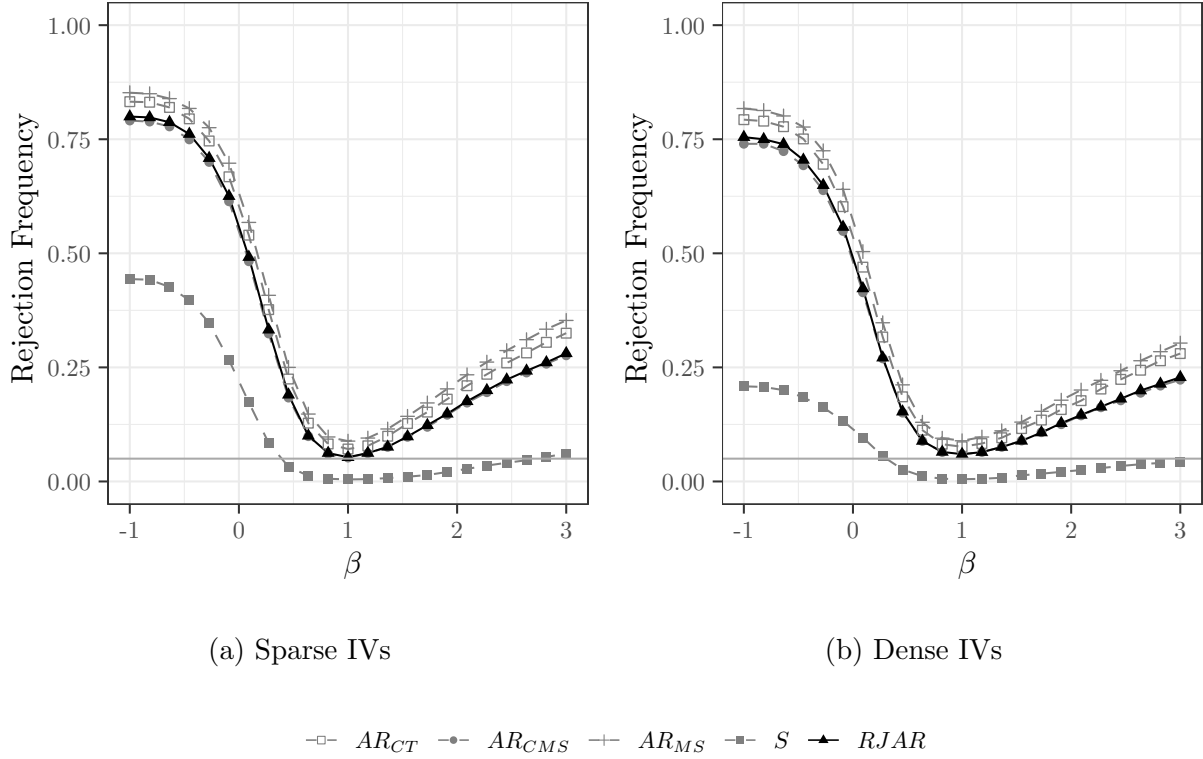
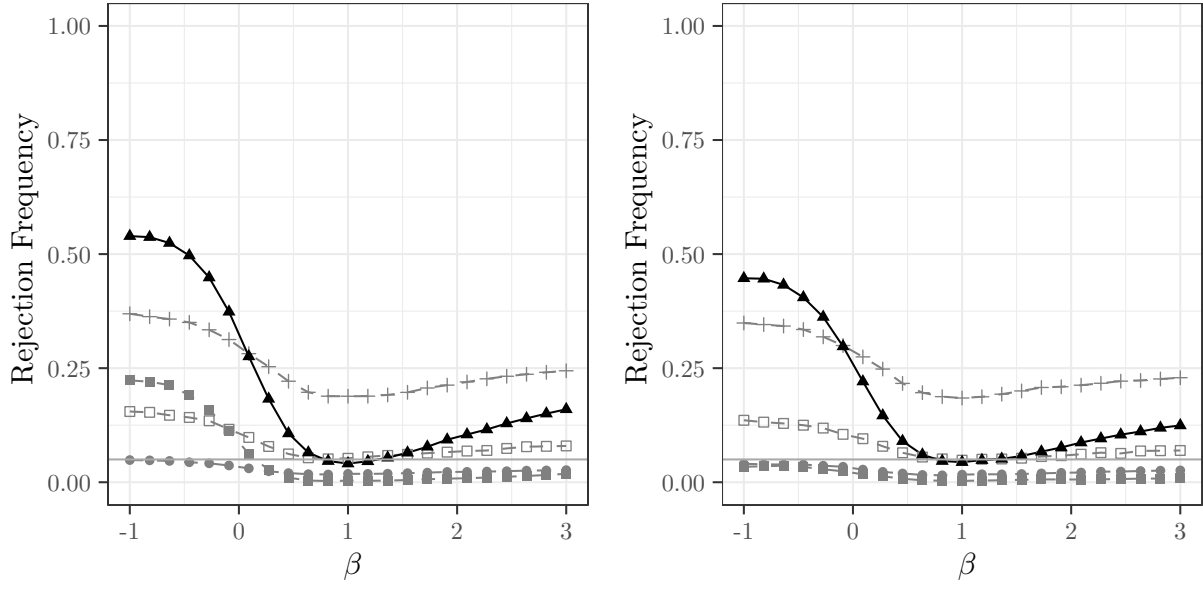


Figure 8: Power curves for 30 IVs and heteroskedastic errors. Nominal test size of 5% indicated by the grey horizontal line. $\mu^2 = 180$, $H_0 : \beta_0 = 1$.

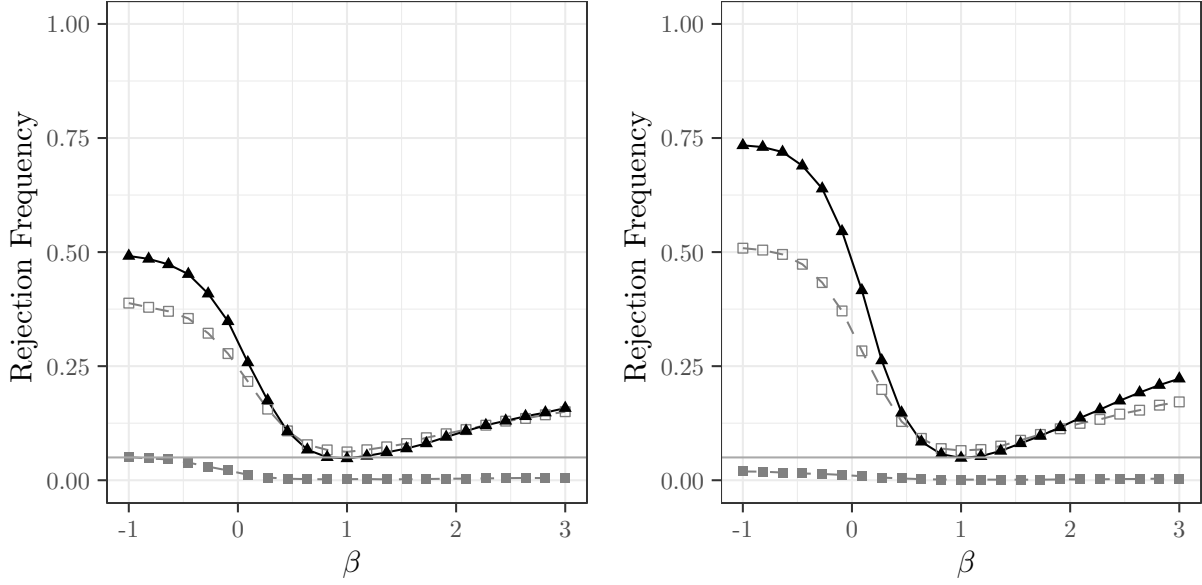


(a) Sparse IVs

(b) Dense IVs

\square AR_{CT} \bullet AR_{CMS} $+$ AR_{MS} \blacksquare S \blacktriangle $RJAR$

Figure 9: Power curves for 90 IVs and heteroskedastic error terms. Nominal test size of 5% indicated by the grey horizontal line. $\mu^2 = 180$, $H_0 : \beta_0 = 1$.



(a) Sparse IVs

(b) Dense IVs

—□— AR_{CT} —■— S —▲— $RJAR$

Figure 10: Power curves for 190 IVs and heteroskedastic error terms. Nominal test size of 5% indicated by the grey horizontal line. $\mu^2 = 180$, $H_0 : \beta_0 = 1$.

C Simulation results for projection inference

To study projection inference, we use the simulation setup for two endogenous variables of Guggenberger et al. (2023).

The DGP is given by

$$y_i = \beta_1 X_{i1} + \beta_2 X_{i2} + \varepsilon_i$$

$$X_{i1} = Z_i' \pi_1 + v_{i1}$$

$$X_{i2} = Z_i' \pi_2 + v_{i2},$$

for $i = 1, \dots, n = 250$. Inference is conducted on β_1 by projecting out X_{i2} . $\beta_2 = 0$, $\pi_1 = \tilde{\iota}_{k_n} \zeta_1 / (4n)^{1/2}$, $\pi_2 = \iota_{k_n} \zeta_2 / (4n)^{1/2}$, $\tilde{\iota}_{k_n} = [\iota'_{k_n/2}, -\iota'_{k_n/2}]'$, $\zeta_1, \zeta_2 \in \{4, 40\}$ (weak and

strong IVs), and $Z_i \stackrel{i.i.d.}{\sim} \mathcal{N}[0, I_{k_n}]$. The error terms are given by

$$\varepsilon_i = (||Q_\varepsilon \tilde{Z}_i||_F) \eta_{1i}$$

$$v_{1i} = (||Q_v \tilde{Z}_i||_F) \eta_{2i}$$

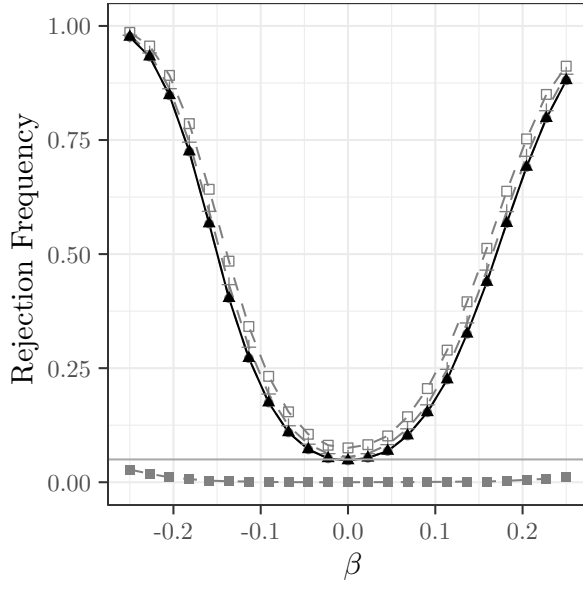
$$v_{2i} = (||Q_v \tilde{Z}_i||_F) \eta_{3i},$$

where \tilde{Z}_i is the 4×1 vector consisting of the first 4 elements of Z_i , the 4×4 matrices Q_ε , Q_v control the type and degree of heteroskedasticity and are set as in (B.2), and

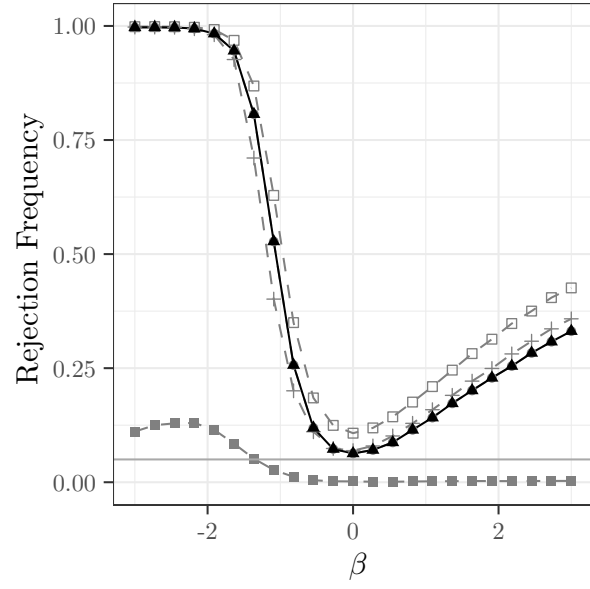
$$[\eta_{1i}, \eta_{2i}, \eta_{3i}]' \sim \mathcal{N} \left[\begin{bmatrix} 0 \\ 0 \\ 0 \end{bmatrix}, \begin{bmatrix} 1 & 0.8 & 0.8 \\ 0.8 & 1 & 0.3 \\ 0.8 & 0.3 & 1 \end{bmatrix} \right].$$

We consider $k_n = 30$ (the number of IVs for which all approaches have correct size in the simulations reported in the main text) for three combinations of π_1 and π_2 (strong, strong), (weak, strong), (weak, weak). The variance estimator of MS occasionally yields a negative value. These cases are conservatively interpreted as a failure to reject the null hypothesis. c_{BCCH} , and θ are set as in the main text. The number of Monte Carlo replications is 10,000.

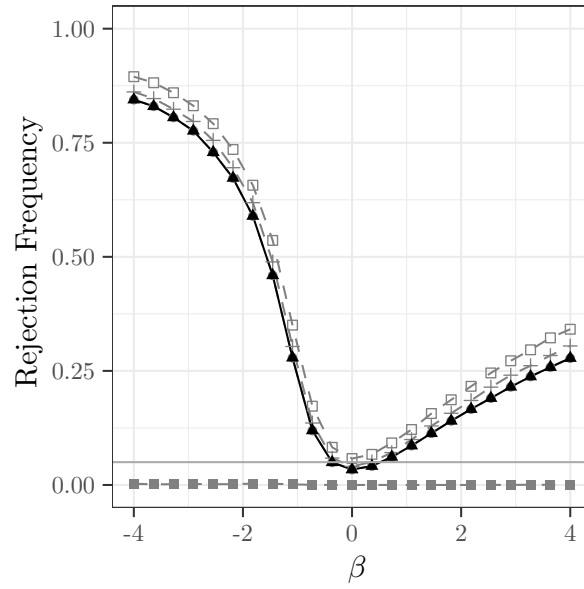
Figure 11 shows the power of the projection tests for $H_0 : \beta_{1,0} = 0$. The tests have similar power except for the Sup Score test of BCCH, which has very low power. This is likely due to the dense parameterisation of the first-stage projection vectors in the DGP of Guggenberger et al. (2023). The AR test of CT exhibits some size distortions. This is likely due to the heteroskedasticity in the error terms.



(a) Strong ($\xi_1 = 40, \xi_2 = 40$)



(b) Mixed strength ($\xi_1 = 4, \xi_2 = 40$)



(c) Weak ($\xi_1 = 4, \xi_2 = 4$)

\square AR_{CT} \cdots AR_{CMS} $+$ AR_{MS} \square S \blacktriangle $RJAR$

Figure 11: Power curves for projection inference with heteroskedastic error terms. Nominal test size of 5% indicated by the grey horizontal line. $H_0 : \beta_{1,0} = 0$.

D Simulation results with uncorrelated IVs

The same DGP as in the main text is used, except that $Z_i \stackrel{i.i.d.}{\sim} \mathcal{N}[0, I_{k_n}]$.

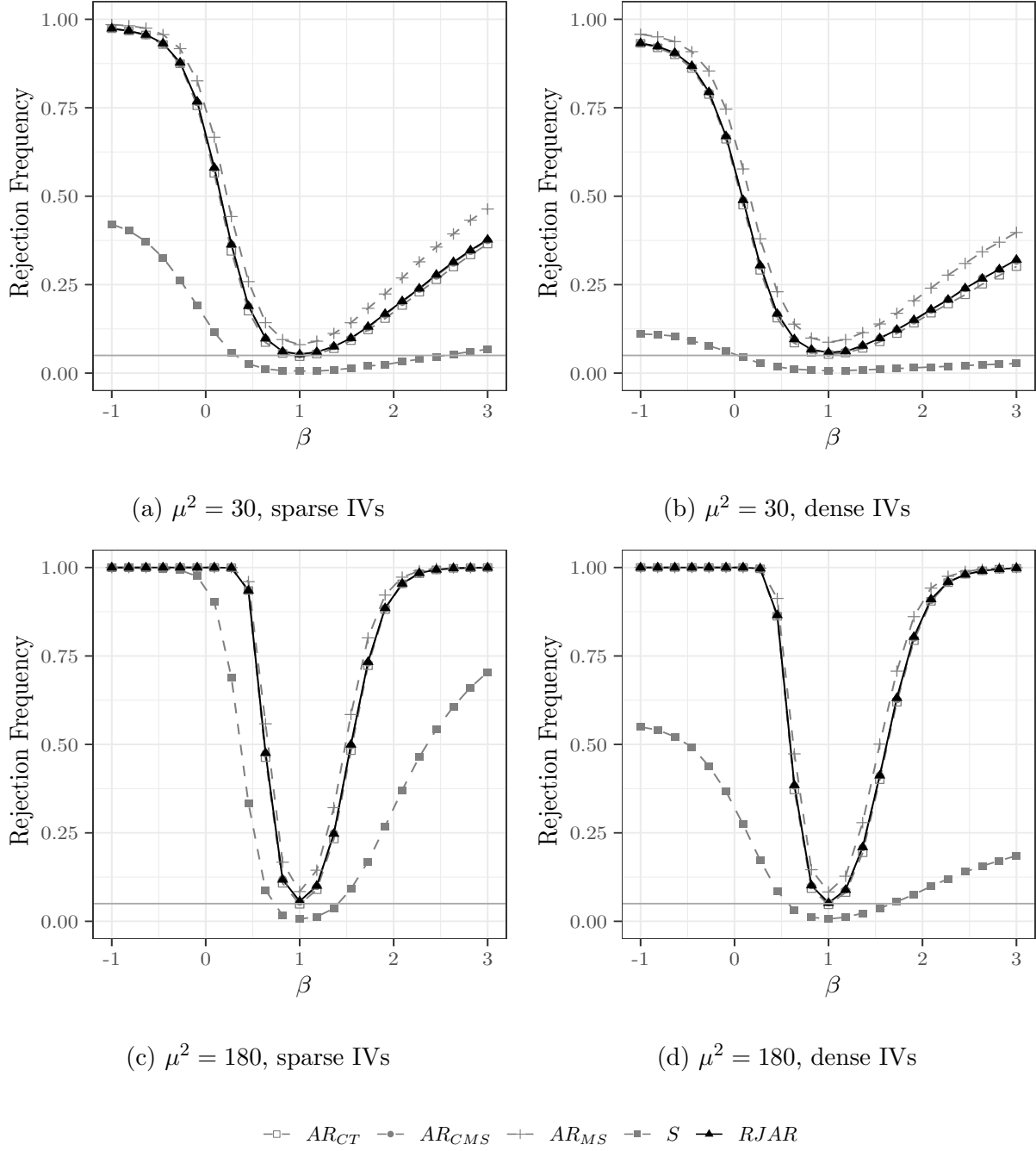
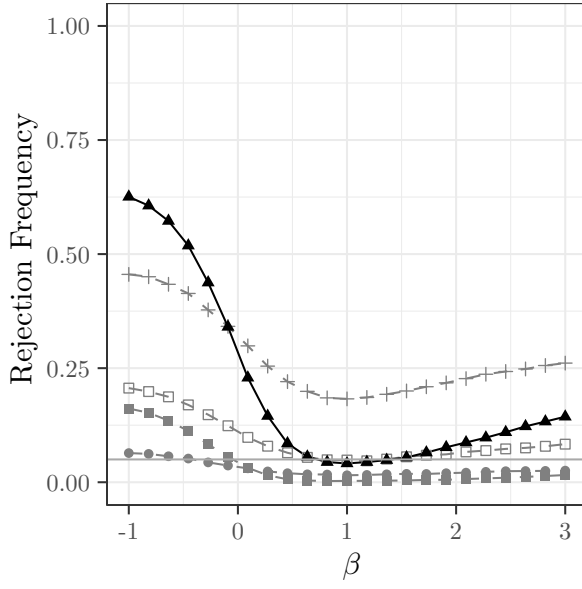
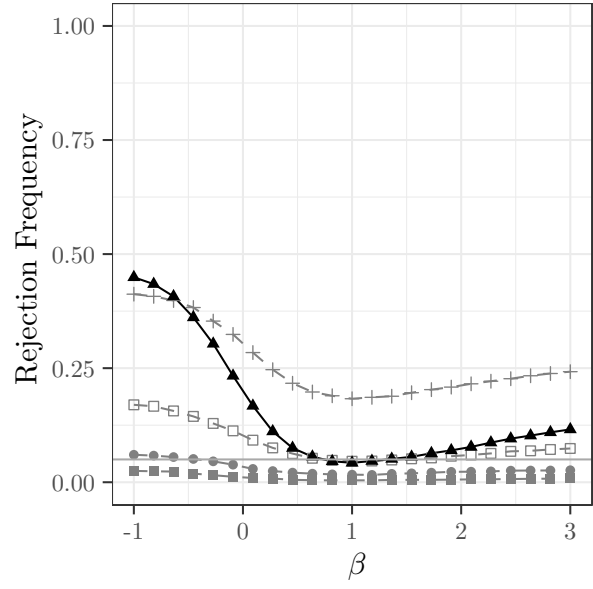


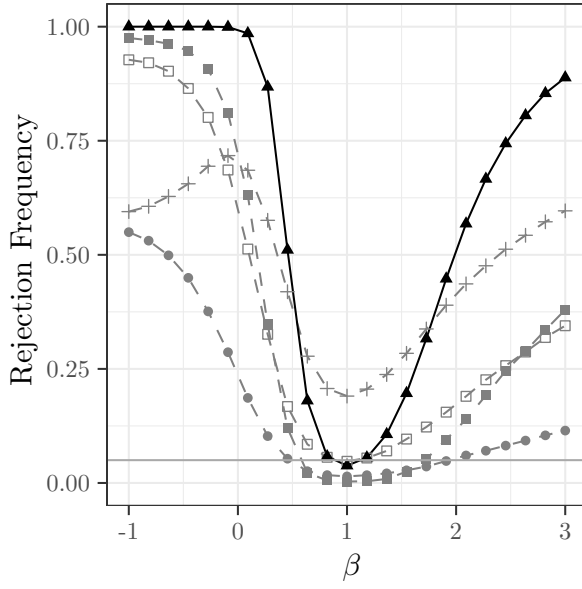
Figure 12: Power curves for 30 independent IVs. Nominal test size of 5% indicated by the grey horizontal line. $H_0 : \beta_0 = 1$.



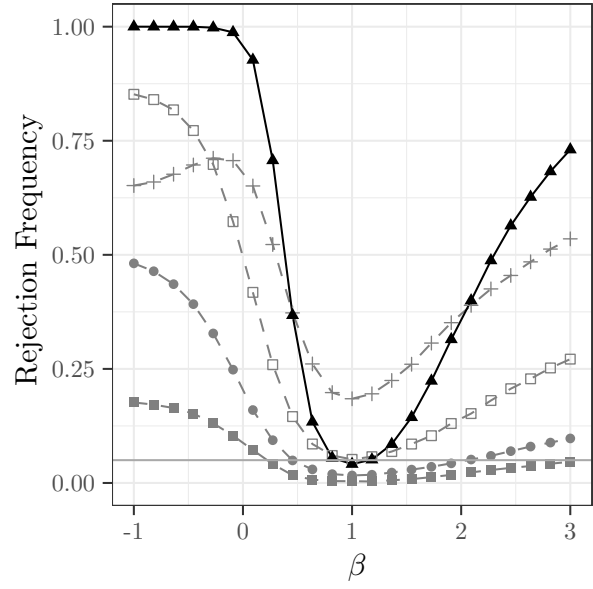
(a) $\mu^2 = 30$, sparse IVs



(b) $\mu^2 = 30$, dense IVs



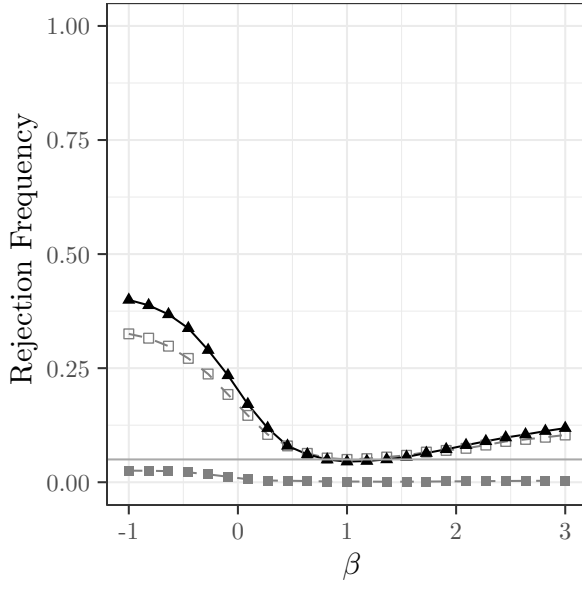
(c) $\mu^2 = 180$, sparse IVs



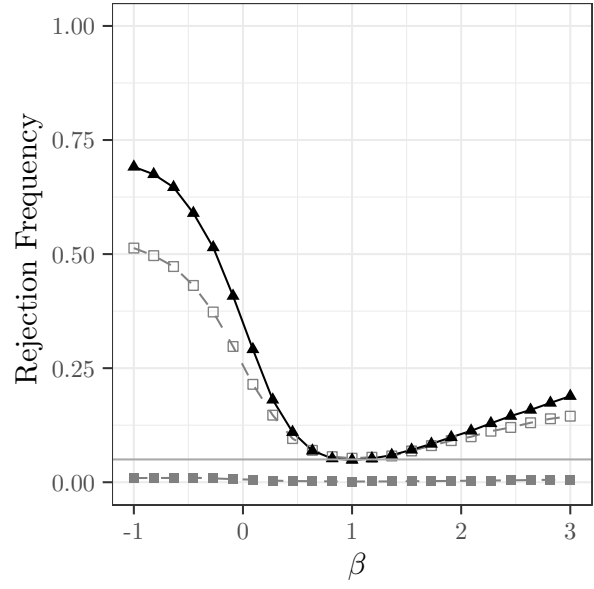
(d) $\mu^2 = 180$, dense IVs

$\square-\square$ AR_{CT} $\bullet-\bullet$ AR_{CMS} $+-$ AR_{MS} $\blacksquare-\blacksquare$ S $\blacktriangle-\blacktriangle$ $RJAR$

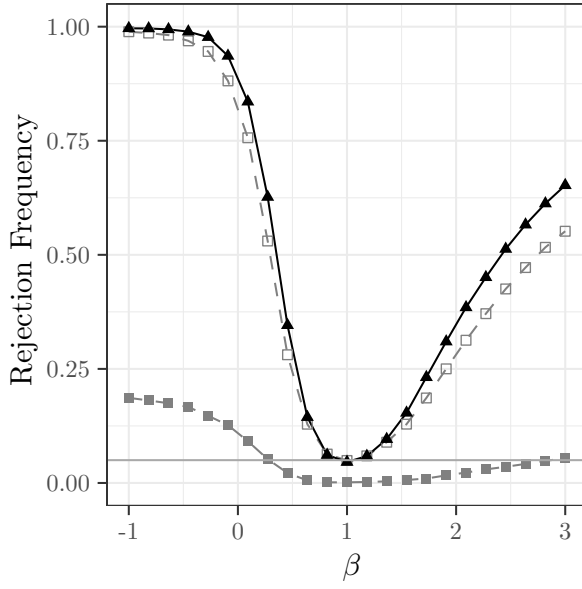
Figure 13: Power curves for 90 independent IVs. Nominal test size of 5% indicated by the grey horizontal line. $H_0 : \beta_0 = 1$.



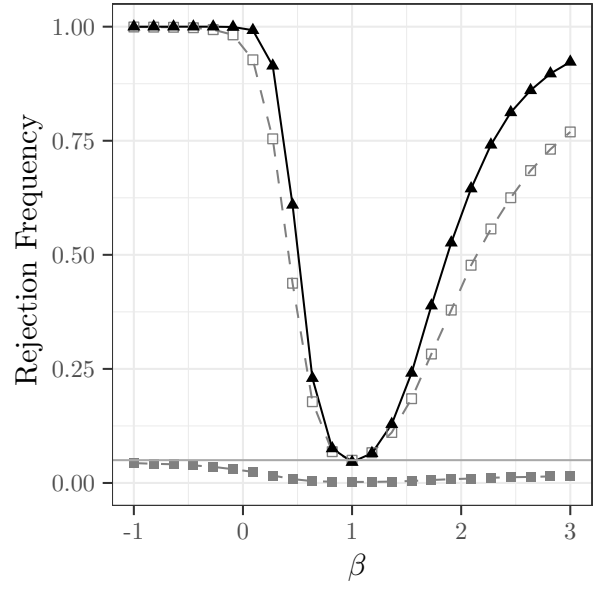
(a) $\mu^2 = 30$, sparse IVs



(b) $\mu^2 = 30$, dense IVs



(c) $\mu^2 = 180$, sparse IVs



(d) $\mu^2 = 180$, dense IVs

—□— AR_{CT} —■— S —▲— $RJAR$

Figure 14: Power curves for 190 independent IVs. Nominal test size of 5% indicated by the grey horizontal line. $H_0 : \beta_0 = 1$.

E Size of AR test of MS with $n = 1000$ and $k_n = 900$

The same DGP as in the main text is used, except that $k_n = 900$ and $n = 1,000$.

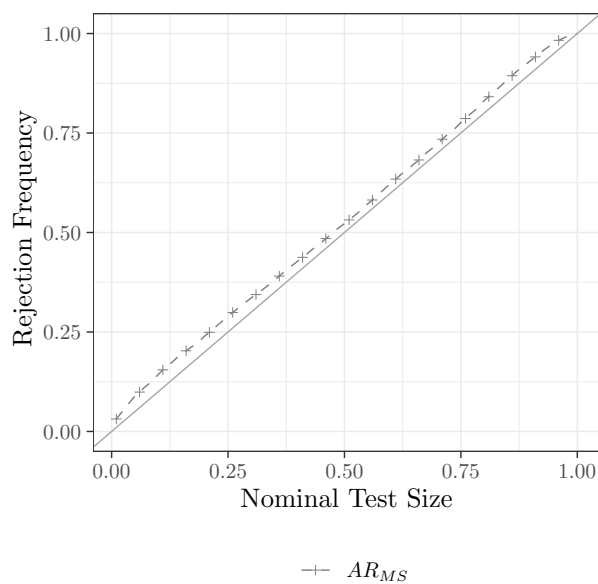


Figure 15: PP Plots for AR test of MS with sparse IVs, homoskedastic errors, $\beta = 1$,

$$\mu^2 = 0, H_0 : \beta_0 = 1, n = 1000, k_n = 900.$$