DOI: xxx/xxxx

ARTICLE TYPE

Gaia Search for stellar Companions of TESS Objects of Interest III

M. Mugrauer | J. Zander | K.-U. Michel

¹Astrophysikalisches Institut und Universitäts-Sternwarte Jena

Correspondence

M. Mugrauer, Astrophysikalisches Institut und Universitäts-Sternwarte Jena, Schillergäßchen 2, D-07745 Jena, Germany. Email: markus@astro.uni-jena.de[†] The latest results from our ongoing multiplicity study of (Community) TESS Objects of Interest are presented, using astro- and photometric data from the ESA-Gaia mission, to detect stellar companions of these stars and characterize their properties. A total of 124 binary and 7 hierarchical triple star systems were detected among 2175 targets, whose multiplicity was investigated in the course of our survey, which are located at distances closer than about 500 pc around the Sun. The detected companions and the targets are located at the same distance and share a common proper motion, as expected for components of gravitationally bound stellar systems, as proven with their accurate Gaia EDR3 astrometry. The companions have masses in the range between 0.15 and 0.8 M_{\odot} . The companions exhibit projected separations to the targets between about 50 to 9700 au and their frequency is the highest and constant up to about 500 au, while it decreases for larger projected separations. In addition to mainly mid M to early K dwarfs, 4 white dwarf companions were detected in this survey, whose true nature could be identified with their photometric properties.

KEYWORDS:

binaries: visual, white dwarfs, stars: individual (TOI 388 B, TOI 2380 B, TOI 2486 C, CTOI 161478895 A)

1 | INTRODUCTION

In 2020 we initiated a new survey at the Astrophysical Institute and University Observatory Jena with the goal to explore the multiplicity of (Community) TESS Objects of Interest (CTOIs), i.e. stars photometrically monitored by the Transiting Exoplanet Survey Satellite (TESS, Ricker et al., 2015), which show promising dips in their light curves, that could be caused by potential exoplanets orbiting these stars.

In our survey, stellar companions of (C)TOIs are detected and their properties are determined with astro- and photometry, originally from the 2nd data release (Gaia DR2 from hereon, Gaia Collaboration et al., 2018) and later from the early version of the 3rd data release (Gaia EDR3 from hereon, Gaia Collaboration et al., 2021) of the ESA-Gaia mission. The first results of the survey were presented by Mugrauer & Michel (2020) and Mugrauer & Michel (2021), who have already examined the multiplicity of 1976 (C)TOIs, which are all listed in the (C)TOI release of the Exoplanet Follow-up Observing Program for TESS (ExoFOP-TESS)¹ by the beginning of December 2020. In the meantime, many of these (C)TOIs, which were revealed as members of multiple star systems in the course of our survey, have already been proven to be exoplanet host stars through follow-up observations, e.g. TOI 129, TOI 130, TOI 421, TOI 451, TOI 488, TOI 737, TOI 811, TOI 833, TOI 1098, TOI 1201, TOI 1259, TOI 1333, TOI 1411, TOI 1634, TOI 1759, and TOI 1860, which are listed in the Extrasolar Planets Encyclopaedia² (see

[†]Based on observations made with telescopes of the European Southern Observatory (ESO) under programme IDs 098.C-0589, and 179.A-2010. Based on observations obtained with telescopes of the University Observatory Jena, which is operated by the Astrophysical Institute of the Friedrich-Schiller-University.

¹Online available at:

https://exofop.ipac.caltech.edu/tess/view_toi.php https://exofop.ipac.caltech.edu/tess/view_ctoi.php ²Online available at: http://exoplanet.eu/

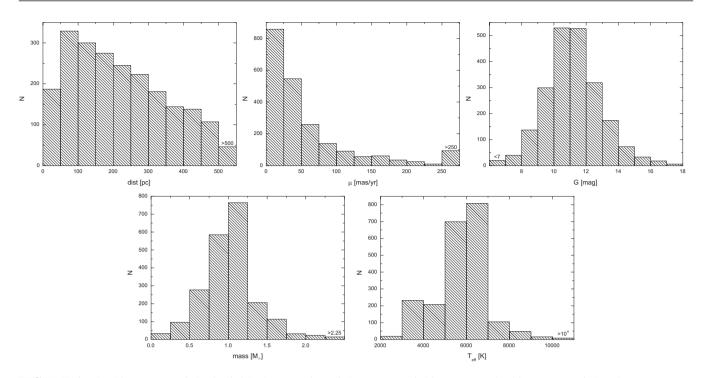


FIGURE 1 The histograms of the individual properties of the targets of this survey. The histograms of the distance (*dist*), total proper motion (μ), and G-band magnitude are based on the Gaia EDR3 data of all 2175 targets. Masses and effective temperatures (T_{eff}) were taken from the Starhorse catalog if available, which is the case for 2143 targets.

Schneider, Dedieu, Le Sidaner, Savalle, & Zolotukhin, 2011, and references therein).

2

Thanks to the successful execution of the TESS mission and the photometric analysis of its data, the number of (C)TOIs, and thus the number of targets for our survey, is continuously growing. As of early June 2021, more than two thousand (C)TOIs have been reported by the ExoFOP-TESS, whose multiplicity could be investigate in our survey, presented in this paper.

In the following section, we describe in detail the properties of the selected targets and the search for companions around these stars. In Section 3, we present all the (C)TOIs with detected companions and characterize the properties of these stellar systems, including an update on the previously detected companion TOI 2380 B. Finally, we summarize the current status of our survey and provide an outlook on the project in the last section of this paper.

2 | SEARCH FOR STELLAR COMPANIONS OF (C)TOIS BY EXPLORING THE GAIA EDR3

As started in Mugrauer & Michel (2021) the search for companions, presented here, uses astro- and photometric data from the Gaia EDR3, acquired with the instruments of the ESA-Gaia satellite during the first 34 months of its mission. This data release contains astrometric solutions, i.e. positions (α , δ), parallaxes π , and proper motions ($\mu_{\alpha} \cos(\delta)$, μ_{δ}) of about 1.5 billion sources down to a limiting magnitude of 21 mag in the G-band, i.e. white light observations, taking advantage of the full spectral sensitivity of the used CCD-detectors.

Parallaxes are measured with an uncertainty in the range of about 0.02 milliarcsec (mas) for bright (G < 15 mag, with a lower magnitude limit of $G \sim 1.7$ mag) up to 0.5 mas for faint (G = 20 mag) detected sources. Proper motions are determined with an accuracy of about 0.02 mas/yr for bright objects, which deteriorates to 0.6 mas/yr at G = 20 mag. In addition, the G-band magnitude of all sources is recorded with a photometric uncertainty ranging from about 0.3 millimagnitude (mmag) for the brightest to 6 mmag for faint sources.

In the survey, presented here, stellar companions of the investigated (C)TOIs are first identified as sources, that are located at the same distances as the targets, and secondly share a common proper motion with these stars. To unambiguously detect co-moving companions and confirm their equidistance to the (C)TOIs, only sources, which are listed in the Gaia EDR3 and have significant measurements of their parallaxes ($\pi/\sigma(\pi) > 3$) and proper motions ($\mu/\sigma(\mu) > 3$), are considered in this survey. Sources with a negative parallax are neglected.

Since the survey, presented here, was originally based on Gaia DR2 data, with a typical parallax uncertainty of 0.7 mas for faint sources down to G = 20 mag, it is restricted to (C)TOIs within 500 pc of the Sun (i.e. $\pi > 2$ mas), to ensure that $\pi/\sigma(\pi) > 3$ also applies to the faintest detectable companions. This distance constraint is relaxed slightly to $\pi + 3\sigma(\pi) > 2$ mas, i.e. the parallax uncertainty of the (C)TOIs is also taken into account. Although data from the Gaia EDR3 are used now, which have smaller parallax uncertainties, we retain the chosen distance constraint for the survey for continuity reasons.

By early June 2021, there are 2175 stars listed in the (C)TOI release of the ExoFOP-TESS that meet this distance constraint and were therefore selected as targets for our survey. The selection of targets did not include 603 (C)TOIs with dips in their light curves, which could already be classified as false-positive detections by the follow-up observations performed in the ExoFOP-TESS. In addition, 585 (C)TOIs, whose multiplicity had already been investigated by Mugrauer & Michel (2021) using the Gaia EDR3, were also excluded as targets.

Figure 1 illustrates the properties of the selected targets with histograms. The distances (*dist*) and total proper motions (μ) of all targets were determined using their accurate Gaia EDR3 parallaxes (*dist*[pc] = 1000/ π [mas]) and proper motions in right ascension and declination. The G-band magnitudes of all targets are listed in the Gaia EDR3, while their masses and effective temperatures (T_{eff}) were taken from the Starhorse catalog (SHC from here on, Anders et al., 2019) if available, which is the case for 2143 stars, i.e. the vast majority (98%) of all 2175 targets.

The targets have distances from the Sun ranging from about 6 to 945 pc, proper motions between about 1 and 2100 mas/yr, G-band magnitudes in the range from 3.4 to 17.3 mag, masses between about 0.14 and 6.1 M_{\odot} , and effective temperatures ranging from about 2700 up to 14500 K.

Based on the cumulative distribution functions of the individual properties, the targets are most frequently located at distances between about 50 and 200 pc, have typical proper motions in the range between 5 and 30 mas/yr, and G-band magnitudes from about G = 10 to 12 mag. The targets are mainly solar-like stars with masses in the range between 0.8 and 1.2 M_{\odot} . This population is also evident in the $T_{\rm eff}$ distribution of the targets at intermediate temperatures of about 5000 and 6300 K. An additional but weaker pile-up of targets is found in this distribution at lower effective temperatures between about 3000 and 4000 K, namely the mid M to late K dwarf population.

As defined and described in Mugrauer & Michel (2020), our survey is restricted to companions with projected separations up to 10000 au, which on the one hand guarantees an effective companion search, but on the other hand also detects the vast

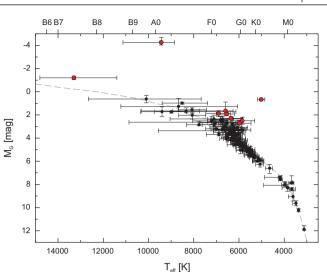


FIGURE 2 The T_{eff} - M_{G} diagram of all (C)TOIs with detected companions, presented here. (C)TOIs, listed in the SHC with surface gravities $\log(g[\text{cm/s}^{-2}]) \leq 3.8$, are illustrated as red circles, those with larger surface gravities with black circles, respectively. The main sequence is shown as a grey dashed line.

majority of all wide companions of the selected targets. This results in an angular search radius for companions around the targets of $r[\arccos] = 10\pi[\max]$, where π are the Gaia EDR3 parallaxes of the (C)TOIs.

All sources, listed in Gaia EDR3, that are within the used search radius around the targets and have significant parallaxes and proper motions are considered companion-candidates. A total of about 80000 such objects have been detected around 1786 targets, whose multiplicity was investigated in this survey. The companionship of all these candidates was tested based on their accurate Gaia EDR3 astrometry and that of the associated (C)TOIs, following exactly the procedure, described in Mugrauer & Michel (2020). The vast majority of these sources could be excluded as companions because they do not share a common proper motion with the (C)TOIs and/or are not at the same distance as these stars. In contrast, for 137 candidates, the companionship to the (C)TOIs could clearly be proven with their accurate Gaia EDR3 astrometry. The properties of these companions and the associated (C)TOIs are described in detail in the next section of this paper.

3 | (C)TOIS AND THEIR DETECTED STELLAR COMPANIONS

The masses, effective temperatures, and absolute G-band magnitudes of the (C)TOIs with detected companions, presented here, are all listed in the SHC and we plot in Figure 2 these stars in a T_{eff} - M_G diagram. In this diagram, we plot the main sequence of Pecaut & Mamajek (2013)³ for comparison.

Most of all targets with detected companions are mainsequence stars. Only a few (C)TOIs are located (significantly) above the main sequence and these stars also have surface gravities of $\log(g[\text{cm/s}^{-2}]) \leq 3.8$, as listed in the SHC, and are therefore classified as (sub)giants.

The parallaxes, proper motions, apparent G-band magnitudes, and extinction estimates of the (C)TOIs and their companions, detected in this survey, are summarized in Table 3, which lists a total of 124 binary, and 7 hierarchical triple star systems.


We determined the angular separation (ρ) and position angle (*PA*) of all detected companions to the associated (C)TOIs, using the accurate Gaia EDR3 astrometry of each object. The derived relative astrometry of the companions is listed in Table 4, along with their uncertainty, which remains below about 2 mas in angular separation or 0.05 ° in position angle.

Table 4 also summarizes the parallax difference $\Delta \pi$ between the (C)TOIs and their companions together with its significance *sig*- $\Delta \pi$, which is also calculated by considering the astrometric excess noise of each object. The same table lists for each companion its differential proper motion μ_{rel} relative to the associated (C)TOI with its significance, and its *cpm-index*⁴.

The parallaxes of the individual components of the stellar systems, presented here, are not significantly different from each other ($sig-\Delta \pi < 3$) when the astrometric excess noise is considered. This clearly proves the equidistance of the detected companions with the (C)TOIs, as expected for components of physically associated stellar systems. Moreover, most of the detected companions (more than 98 % of all) have a *cpm-index* > 5 and more than 90 % of them even exhibit a *cpm-index* > 10, i.e. the detected companions and the associated (C)TOIs clearly form common proper motion pairs, as expected for gravitationally bound stellar systems. In this context, it should be noted that for systems with a small *cpm-index* and parallax, the possibility of random pairing is increased.

In Table 5 we summarize the equatorial coordinates, derived absolute G-band magnitudes, projected separations, masses, as well as effective temperatures of all detected companions.

The absolute G-band magnitudes of all detected companions are from the SHC or, if not available, from the SHC2 (Anders et al., 2022), indicated with the SHC2 flag in Table 5. When the absolute magnitudes of the companions are not listed in these catalogs, they were derived with the apparent



6000

T_{eff} [K]

5000

4000

3000

G0 K0

F0

A0

n

2

4

6

8

10

12

10000

9000

[mag]

≥ຶ

FIGURE 3 This T_{eff} - M_G diagram shows all detected companions, whose effective temperatures are listed in either the SHC or SHC2, or for which Apsis-Priam temperature estimates are available. Companions, that are the primary components of their stellar systems, are plotted as green star symbols. The main sequence is shown as a dashed grey line for comparison.

7000

8000

G-band photometry of the companions and the parallaxes of the (C)TOIs from the Gaia EDR3, as well as the Apsis-Priam G-band extinction estimates, listed in the Gaia DR2 if available, otherwise with the G-band extinctions from the SHC. If available, the extinction estimates of the companions were used, otherwise those of the (C)TOIs. For systems without Gband extinction estimates given for any of their components, extinction measurements of the (C)TOIs in the V-band from the Vizier database (Ochsenbein, Bauer, & Marcout, 2000)⁵ were taken to derive the mean and standard deviation of the V-band extinctions of these systems. These extinctions were transformed to the G-band using the relation $A_G/A_V = 0.77$, determined by Mugrauer (2019).

The projected separations of all companions were determined from their angular separations to the associated (C)TOIs and the parallaxes of these stars.

The masses and effective temperatures of the companions, presented here, including their uncertainties, are from the SHC or the SHC2 (indicated with the SHC2 flag in Table 5) if available, which applies to about 50% of all companions. We plot these companions in Figure 3 in a $T_{\rm eff}$ - $M_{\rm G}$ diagram, along with the companions for which Apsis-Priam estimates of their effective temperatures are available⁶, indicated by the PRI flag

M0

³Online available at: http://www.pas.rochester.edu/~emamajek/EEM _dwarf_UBVIJHK_colors_Teff.txt. Version 2021.03.02 is used here, that also includes Gaia DR2 photometric data.

⁴The common proper motion (*cpm*) index, as defined in Mugrauer & Michel (2020), characterizes the degree of common proper motion of a detected companion with the associated (C)TOI.

⁵Online available at: https://vizier.u-strasbg.fr/viz-bin/VizieR ⁶As recommended by Andrae et al. (2018), we only use Apsis-Priam temperature estimates in this survey if their flags are equal to 1A000E where A and E can have any value.

TABLE 1 Photometry of three white dwarf companions, detected in this survey. For each companion we list the color difference $\Delta(B_{\rm P} - R_{\rm P})$, and the G-band magnitude difference ΔG to the associated (C)TOI, its apparent $(B_{\rm P} - R_{\rm P})$ color, as well as its derived intrinsic color $(B_{\rm P} - R_{\rm P})_0$, and effective temperature $T_{\rm eff}$.

Companion	$\Delta(B_{\rm P} - R_{\rm P}) [{\rm mag}]$	ΔG [mag]	$(B_{\rm P} - R_{\rm P})$ [mag]	$(B_{\rm P} - R_{\rm P})_0 [\rm mag]$	$T_{\rm eff}[\rm K]$
TOI 388 B	-0.287 ± 0.349	8.594 ± 0.009	0.473 ± 0.349	$0.275^{+0.349}_{-0.349}$	7725^{+2504}_{-1316}
TOI 2486 C	-1.383 ± 0.012	5.189 ± 0.004	0.184 ± 0.011	$-0.135^{+0.175}_{-0.114}$	10838^{+1040}_{-1812}
CTOI 161478895 A	-3.218 ± 0.039	-1.538 ± 0.004	-0.279 ± 0.006	$\begin{array}{r} 0.275\substack{+0.349\\-0.349}\\-0.135\substack{+0.175\\-0.114}\\-0.326\substack{+0.042\\-0.237}\end{array}$	$7725^{+2504}_{-1316} \\ 10838^{+1040}_{-1812} \\ 12574^{+2156}_{-380}$

in Table 5. The photometry of most of the detected companions agrees well with that expected for main-sequence stars.

For the companions TOI 642 B, TOI 1142 B, and TOI 1262 B no G-band photometry is listed in either the Gaia EDR3 or DR2. Therefore, the absolute G-band magnitudes, masses, and effective temperatures of these objects could not be determined, as indicated with the flag noGmag in Table 5.

For the remaining 66 companions their masses and effective temperatures were derived from their absolute G-band magnitudes by interpolation (inter flag in Table 5) using the $M_{\rm G}$ -mass and $M_{\rm G}$ - $T_{\rm eff}$ relations from Pecaut & Mamajek (2013), assuming that these companions are main-sequence stars. In order to test this hypothesis, we compared the obtained effective temperatures of the companions either with their Apsis-Priam temperature estimates, if available, or with the effective temperatures of the companions, derived with their ($B_{\rm P} - R_{\rm P}$) colors and Apsis-Priam reddening estimates $E(B_{\rm P} - R_{\rm P})$ or, if not available, with those of the associated (C)TOIs, using the ($B_{\rm P} - R_{\rm P}$)₀- $T_{\rm eff}$ relation from Pecaut & Mamajek (2013).

For all but 3 of these companions their effective temperatures, determined using their absolute magnitudes under the assumption that they are main-sequence stars, are well consistent with their Apsis-Priam temperature estimates or the temperatures, derived from their colors. The typical deviation of the different temperature estimates is about 390 K, in good agreement with the precision of the derived effective temperatures. Thus, we conclude that these companions are all main-sequence stars.

In addition, we also compared the Gaia EDR3 ($B_{\rm P} - R_{\rm P}$) colors of the (C)TOIs and their companions (if available), indicated by the BPRP flag in Table 5. For main-sequence stars companions, fainter/brighter than the (C)TOIs, are expected to appear redder/bluer than the stars and this is true for most of the detected companions, except for TOI 388 B, and TOI 2486 C. In the case of CTOI 161478895 A the faint companion ($M_{\rm G} \sim 10.6$ mag) is only about 1.5 mag brighter than the associated CTOI but significantly (by more than 3 mag) bluer than the CTOI, which is inconsistent with a main-sequence star. The photometric properties of these companions are summarized in Table 1. The temperatures of the companions, determined from their colors and listed in this table, are

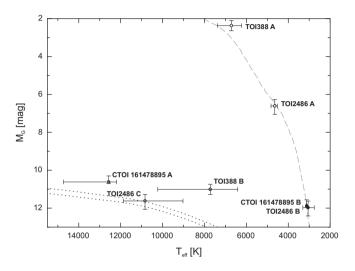


FIGURE 4 $T_{\rm eff}$ - $M_{\rm G}$ diagram of the stellar systems with white dwarf components, detected in this survey. The main sequence is plotted as a grey dashed line and the evolutionary mass tracks of DA white dwarfs with masses of 0.5 and 0.6 M_{\odot} as black dotted lines, respectively. The primaries of the systems are shown as white circles, main-sequence companions as black circles, and white dwarf companions as white crossed circles, respectively.

significantly higher (by about 4500 to 9300 K) than the temperatures of the companions, derived from their absolute G-band magnitudes, assuming that they are main-sequence stars.

Figure 4 shows these companions together with the other components of their stellar systems in a $T_{\rm eff}$ - $M_{\rm G}$ diagram. For comparison, we plot in this diagram the main sequence from Pecaut & Mamajek (2013), and the evolutionary mass tracks of DA white dwarfs from the Bergeron et al. white dwarf models⁷ (for further details see Bédard, Bergeron, Brassard, & Fontaine, 2020; Bergeron et al., 2011; Blouin, Dufour, & Allard, 2018; Holberg & Bergeron, 2006; Kowalski & Saumon, 2006 and Tremblay, Bergeron, & Gianninas, 2011). While the brighter primary components of these systems, as well as the secondaries TOI 2486 B and

⁷Online available at: https://www.astro.umontreal.ca/~bergeron/CoolingModels/. Version 2021.01.13 is used here.




FIGURE 5 Left and Middle: VIRCAM/VISTA Ks-band images of TOI 2486, and CTOI 161478895. The intrinsic faintness of the white dwarf companions TOI 2486 C and CTOI 161478895 A in the near infrared spectral range is clearly visible in these images. **Right:** A (RGB)-color-composite image of TOI 388 (alias WASP-71) with its white dwarf companion TOI 388 B, made of y-, i-, and g-band images, taken by Pan-STARRS.

CTOI 161478895 B are all main-sequence stars, the faint companions CTOI 161478895 A, TOI 2486 C, and TOI 388 B are clearly located below the main sequence, and their Gaia photometry agrees well with that expected for white dwarfs, except for TOI 388 B, which is discussed in more detail below.

As shown in Figure 5, the companions TOI 2486 C and CTOI 161478895 A are both visible as faint sources in the Ks-band images, taken with the infrared camera VIRCAM at the 4 m Visible and Infrared Survey Telescope for Astronomy (VISTA), operated at the ESO Paranal Observatory in Chile. The apparent Ks-band magnitudes of the companions $(K_s = 16.980 \pm 0.041 \text{ mag}, \text{ and } K_s = 15.980 \pm 0.036 \text{ mag})$ are listed in the 5th data release of the VISTA hemisphere survey catalog (McMahon et al., 2013). With the Ks-band photometry of the companions and the parallaxes and Ksband extinctions of the associated (C)TOIs (derived with $A_{\rm G}$ by assuming $A_{\rm Ks}/A_{\rm G} = 0.099$, as given by Wang & Chen, 2019), we determined the absolute Ks-band magnitudes of the companions to be $M_{\rm Ks} = 12.01 \pm 0.06$ mag, and $M_{\rm Ks} = 11.23 \pm 0.05$ mag, respectively. For the case where both companions are low-mass main-sequence stars, their absolute G-band magnitudes correspond to masses of 0.21 \pm 0.02 M_{\odot} , and 0.30 \pm 0.04 M_{\odot} , respectively. The expected absolute Ks-band magnitudes of such main-sequence stars would be $M_{Ks} = 7.64 \pm 0.3$ mag, and $M_{\rm Ks} = 6.93 \pm 0.22$ mag, which are significantly brighter (by more than 4 mag) than the absolute Ks-band magnitudes of the companions, derived from their VIRCAM/VISTA photometry. Therefore, we can rule out that TOI 2486 C and CTOI 161478895 A are low-mass main-sequence stars. On the other hand, if the two companions were DA white dwarfs

with an assumed mass of $0.6 M_{\odot}$, their absolute Ks-band magnitudes based on their absolute G-band photometry would be $M_{\rm Ks} = 11.89 \pm 0.19$ mag, and $M_{\rm Ks} = 11.30 \pm 0.21$ mag, as derived with the white dwarf models of Holberg & Bergeron (2006), Kowalski & Saumon (2006), Tremblay et al. (2011), and Bergeron et al. (2011). These magnitudes of the companions agree well with their absolute Ks-band magnitudes, derived from their VIRCAM/VISTA photometry. Thus, we conclude that both TOI 2486 C, and CTOI 161478895 A are white dwarf companions of the associated (C)TOIs, as indicated with the WD flag in Table 5.

As illustrated in the $T_{\rm eff}$ - $M_{\rm G}$ diagram in Figure 4, TOI 388 B (alias WASP-71 B) is located in the range between the main sequence and the white dwarf tracks. Therefore, the classification of this companion remains uncertain based on its Gaia photometry alone. However, the exoplanet host star TOI 388 was also observed with the Panoramic Survey Telescope and Rapid Response System (Pan-STARRS). Its y-, i-, g-band color-composite image is shown in Figure 5. In it, the faint companion is clearly visible as a bluish source about 6.4 arcsec northeast of the exoplanet host star. The z-band photometry of TOI 388 B is listed in the Pan-STARRS DR1 catalog $(z = 19.867 \pm 0.098 \text{ mag})$, Chambers et al., 2016), which together with the parallax and z-band extinction (derived with $A_{\rm G}$, adopting $A_{\rm z}/A_{\rm G} = 0.617$, as given by Wang & Chen, 2019) of the exoplanet host star gives the absolute zband magnitude $M_z = 11.87 \pm 0.19$ mag of the companion. If TOI 388 B were a low-mass main-sequence star according to its absolute G-band photometry the companion should have an absolute z-band magnitude of $M_z = 9.66 \pm 0.25$ mag, but this differs by more than 2 mag from the absolute z-band magnitude

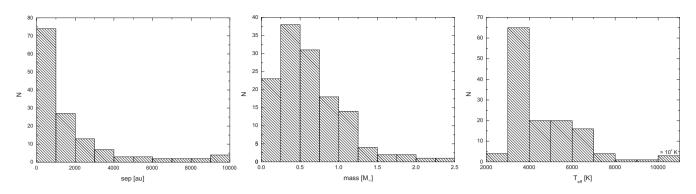


FIGURE 6 The histograms of the properties of the companions, detected in this survey.

of TOI 388 B, obtained from its Pan-STARRS photometry. This result clearly rules out that TOI 388 B is a main-sequence star. In contrast, if we assume that the companion is a DA white dwarf with a mass of $0.6 M_{\odot}$ we can derive its absolute Ks-band magnitude from its absolute G-band photometry, using the same white dwarf models, as mentioned above. In this scenario, we obtain $M_z = 11.72 \pm 0.22$ mag for TOI 388 B, which agrees well with the absolute z-band magnitude of the companion, derived from its Pan-STARRS photometry. Therefore, we conclude that TOI 388 B is a white dwarf.

Figure 6 shows the histograms of the properties of all detected companions, presented here. The companions have angular separations to the (C)TOIs, in the range from about 0.4 to 145 arcsec, corresponding to projected separations from 47 up to 9739 au. According to the underlying cumulative distribution function, the frequency of the companions is the highest and constant up to about 500 au and decreases for larger projected separations. Half of all companions have projected separations of less than 940 au. In total, 14 stellar systems (12 binaries and 2 hierarchical triples) with projected separations below 200 au have been detected, namely: TOI 235 AB, TOI 349 BA, TOI 703 AB, TOI 862 AB, TOI 911 AB, TOI 1114 AB, TOI 1179 AB, TOI 1262 AB, TOI 1783 AB, TOI 1792 AB, TOI 2428 AB+C, TOI 2486 AB+C, TOI 2673 AB, and CTOI 278784173 AB, i.e. these systems are the most challenging environments for planet formation, which were identified in this study.

The masses of the companions range from about 0.09 to 2.5 M_{\odot} (average mass is ~ 0.6 M_{\odot}). The highest companion frequency is found in the cumulative distribution function in the mass range between 0.15 and 0.8 M_{\odot} , which corresponds to mid M to early K dwarfs, according to the relation between mass and spectral type (SpT) from Pecaut & Mamajek (2013). For higher masses, the companion frequency is lower but constant up to about 1.2 M_{\odot} , from where it continuously decreases towards higher masses. This peak in the companion population is also detected in the distribution of their effective temperatures, which has the highest companion frequency at temperatures between about 3000 and 4500 K. Also noticeable in this distribution is a second but weaker pile-up of companions, located between about 6000 and 6500 K, corresponding to late to mid F-type stars, according to the $T_{\rm eff}$ -SpT relation from Pecaut & Mamajek (2013).

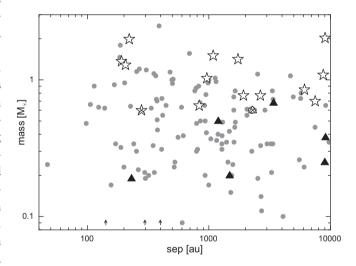


FIGURE 7 The separation-mass diagram of the companions, detected in this survey. The companions, that are the primary components of their stellar systems, are shown as star symbols, the secondaries as circles, and the tertiary components as triangles, respectively. Detected white dwarf companions, assumed to have a mass of 0.6 M_{\odot} , are plotted with white crossed symbols (note, that the two symbols of the white dwarf companions TOI 388 B and TOI 2486 C overlap at a separation of about 2300 au). The separations of the three companions TOI 642 B, TOI 1142 B, and TOI 1262 B for which no masses could be determined, are indicated by black arrows.

As illustrated by the separation-mass diagram in Figure 7, of the 137 companions, presented here, 14 are the primary, 116

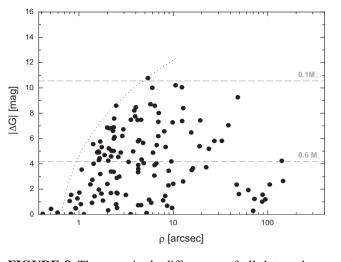


FIGURE 8 The magnitude differences of all detected companions plotted against their angular separations to the associated (C)TOIs. The Gaia detection limit among (C)TOIs, found by Mugrauer & Michel (2021), is shown as a dotted line for comparison. The expected average magnitude differences for companions with 0.1 or $0.6 M_{\odot}$ are drawn as grey dashed horizontal lines.

are the secondary, and 7 are the tertiary component of their stellar systems.

To characterize the detection limit, reached in this survey among (C)TOIs, we plot the magnitude differences of all detected companions over their angular separations to the associated (C)TOIs, as shown in Figure 8.

For comparison, we show the Gaia EDR3 detection limit, determined by Mugrauer & Michel (2021) among (C)TOIs, which agrees well with the detection limit of the survey, presented here. Only at small angular separations below about 0.6 arcsec, it appears to be too conservative. In this range of angular separation, we detected three companions in this survey, all about as bright as the associated TOIs with magnitude differences of about 0.2 mag, on average.

The expected brightness differences between the targets of this survey and low-mass main-sequence companions (drawn as grey dashed lines in Figure 8) are estimated using the expected absolute G-band magnitudes of these stars, as listed by Pecaut & Mamajek (2013), and the average absolute G-band magnitude of our targets ($M_{\rm G} \sim 4$ mag). As shown in Figure 8, a magnitude difference of about 4.2 mag is reached at an angular separation of about 1 arcsec around the targets of this survey. This allows the detection of companions with masses down to about 0.6 M_{\odot} (average mass of all detected companions), which are separated from the (C)TOIs by more than 220 au. In addition, companions with masses down to about 0.1 M_{\odot} are detectable beyond 5 arcsec, corresponding to

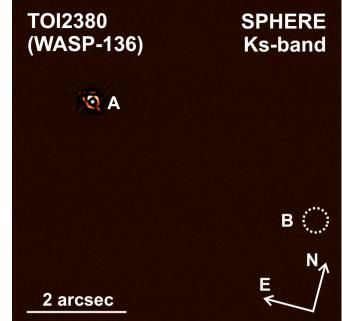


FIGURE 9 Ks-band image of TOI 2380 (alias the exoplanet host star WASP-136) taken with IRDIS/SPHERE at ESO's VLT. In this detailed view of the fully reduced IRDIS/SPHERE image the expected position of the faint companion WASP-136 B about 5.1 arcsec west of its primary star is indicated with a white circle. The bright exoplanet host star is located behind the mask of an apodized pupil Lyot coronagraph with a diameter of 185 mas.

a projected separation of 1100 au at the average target distance of 220 pc.

3.1 | Update on TOI 2380 B

Unlike the three white dwarf companions, described above, for TOI 2380 B (alias WASP-136 B), which we previously reported as a co-moving companion of the exoplanet host star WASP-136, no color information is listed in either the Gaia EDR3 or DR2. Since the vast majority of all detected faint companions are located on the main sequence, we assumed that this companion is also a low-mass main-sequence star. From the derived absolute G-band magnitude of the companion ($M_{\rm G} = 12.24 \pm 0.18$ mag), we determined its mass to be $0.17 \pm 0.01 M_{\odot}$. However, the exoplanet host star WASP-136 was also observed in the Ks-band with the extreme adaptive optics and near-infrared imager IRDIS/SPHERE at ESO's Very Large Telescope (VLT) in Chile. As described by Bohn et al. (2020), no objects other than the exoplanet host star were detected within the field of view fully covered by the instrument (radius of about 5.5 arcsec). We rereduced all IRDIS/SPHERE imaging data of WASP-136 and



FIGURE 10 (RGB)-color-composite images of the binary systems CTOI 71295401 AB, CTOI 202425357 AB, as well as the triple star system CTOI 274150793 B+AC, made of R-, V-, and B-band images, taken with the CTK-II at the University Observatory Jena.

also determined the detection limit, reached in the fully reduced IRDIS/SPHERE image at the expected position of the companion ($\rho \sim 5.1 \operatorname{arcsec}$, $PA \sim 256.8^{\circ}$). We obtained $Ks = 17.5 \operatorname{mag}$ as the (5 σ) detection limit at this position, which agrees with the limit given by Bohn et al. (2020).

Figure 9 shows a detailed view of the fully reduced IRDIS/SPHERE image of WASP-136 with the expected position of the companion indicated by a white circle. The determined detection limit together with the parallax and G-band extinction of WASP-136, given by Mugrauer & Michel (2021), and the extinction ratio $A_{\rm Ks}/A_{\rm G}$ from Wang & Chen (2019) gives a lower limit of the absolute Ksband magnitude of TOI 2380 B of $M_{\rm Ks} > 10.3$ mag. In the case that TOI 2380 B was a low-mass main-sequence star with its expected mass of $0.17 \pm 0.01 M_{\odot}$, the absolute Ksband magnitude would be $M_{\rm Ks} = 8.10 \pm 0.13$ mag, i.e. more than 2 mag above the determined 5σ detection limit of the IRDIS/SPHERE image. Therefore, the non-detection of the companion in the IRDIS/SPHERE image clearly rules out that TOI 2380 B is a low-mass main-sequence star. In contrast, for a white dwarf companion with the absolute G-band magnitude of TOI 2380 B, we expect an absolute Ks-band magnitude of $M_{\rm Ks} = 12.14 \pm 0.07$ mag if we use the same white dwarf mass and models, as mentioned above. Such a faint companion remains undetectable in the IRDIS/SPHERE image (about 1.8 mag below the 5σ detection limit). Therefore, from its Gaia photometry and non-detection in the IRDIS/SPHERE Ksband image, we conclude that TOI 2380 B is a white dwarf companion of the exoplanet host star WASP-136. Follow-up spectroscopic observations are needed to further constrain its properties, as well as those of all other degenerated companions, detected in this survey.

4 | SUMMARY AND OUTLOOK

During the last few years, several surveys were carried out by different teams using Gaia data and/or ground-based observations to explore the multiplicity of nearby stars, including also (C)TOIs, i.e. potential exoplanet host stars (see most recently e.g. Kervella, Arenou, & Thévenin, 2022 or Clark et al., 2022). Here, we present the latest results from our survey, which was already initiated early 2020 at the University Observatory Jena, aimed at detecting and characterizing stellar companions of (C)TOIs. In this work, we have investigated the multiplicity of 2175 (C)TOIs, announced in the (C)TOI release of the ExoFOP-TESS by early June 2021.

As started in Mugrauer & Michel (2021), we have explored the Gaia EDR3 to search for companions around (C)TOIs. A total of about 80000 sources with accurate astrometric solutions were detected in the Gaia EDR3 around 1786 targets, while around the remaining 389 targets of this survey no companion-candidates could be identified within the applied search radius. In total, new companions were detected around 131 of all targets, whose multiplicity was studied here. In addition, companions around another 306 (C)TOIs were identified in the Gaia EDR3, which previously were detected in the Gaia DR2 by Mugrauer (2019), Mugrauer & Michel (2020), and Michel & Mugrauer (2021). Hence, the multiplicity rate of the investigated (C)TOIs is at least 20.1 \pm 0.9 %, which agrees well with the multiplicity rate of (C)TOIs, reported by Mugrauer & Michel (2021).

In total, 124 binaries were detected in this survey, as well as 7 hierarchical triple star systems, in which either the (C)TOI exhibits a close and a wide companion or a close binary companion instead, which is located at a wider angular separation. Color-composite images of some of these systems are shown in Figure 10, which were taken with the Cassegrain-Teleskop-Kamera (CTK-II, Mugrauer, 2016) at the University Observatory Jena. For the triple star system CTOI 274150793 B+AC we also show a detailed J-band image of its primary and tertiary component, taken in the 2 Micron All Sky Survey (2MASS, Skrutskie et al., 2006), in which the point spread function of the bright primary star was subtracted.

As expected for the components of stellar systems the (C)TOIs and the detected companions are equidistant and share a common proper motion, as verified by their accurate Gaia EDR3 parallaxes and proper motions. In particular, the direct proof of equidistance of the individual components of the stellar systems, as is done in this survey by comparing their parallaxes, was not possible in previous multiplicity surveys prior to the publication of the accurate Gaia data because in particular for the majority of the faint companions their parallaxes could not be measured by the ESA-Hipparcos mission (Perryman et al., 1997).

However, 59 companions, identified in this survey, were already listed in the WDS, either as co-moving companions or as companion-candidates of the (C)TOIs, which still required confirmation of their companionship, which was finally provided by this survey. Although the WDS is currently the most complete available catalog of multiple star systems, containing relative astrometric measurements of multiple star systems over a period of more than 300 years, 78 (i.e. about 57 % of all) companions, not listed in the WDS, were detected in this survey and are marked with the \star flag in Table 4. This demonstrates the great potential of the ESA-Gaia mission for the study of stellar multiplicity, especially for the detection of wide companions, as shown by the derived detection limit of this survey in Figure 8. On average, all stellar companions with masses down to about 0.1 M_{\odot} are detectable in this study around the targets beyond about 5 arcsec (or 1100 au of projected separation) and about 40 % of all detected companions have such separations. Overall, companions with projected separations between about 50 and 9700 au have been identified and the frequency of companions is constant and the highest up to about 500 au, while it significantly decreases for larger projected separations. The companions, detected in this survey, exhibit masses ranging from about 0.09 to 2.5 M_{\odot} and are most frequently found in the mass range between 0.15 and $0.8 M_{\odot}$. In addition to low-mass main-sequence stars (mainly mid M to early K dwarfs), 4 white dwarfs have been identified as co-moving companions of the (C)TOIs, whose true nature has been revealed in this survey, based on their accurate astroand photometric properties.

Significant $(sig - \mu_{rel} \ge 3)$ differential proper motions μ_{rel} relative to the associated (C)TOIs were detected for 109 (i.e., about 80% of all) companions presented here. We derived

the escape velocities μ_{esc} of all these companions using the approximation, described in Mugrauer (2019). The differential proper motion of most of these companions is consistent with orbital motion. In contrast, the differential proper motions of 19 companions significantly exceed the expected escape velocities. For components with a small cpm-index as in the case of TOI415B (see also Table 4) this may be a hint on random pairing. On the other hand, it possibly indicates a higher degree of multiplicity, as described in Mugrauer (2019). Indeed, five of these companions are members of already confirmed hierarchical triple star systems. For TOI 187, in addition to its wide companion TOI 187 A, detected in the Gaia EDR3 and presented here, another close companion candidate $(\rho = 0.8 \operatorname{arcsec}, PA = 105^{\circ})$ is listed in the WDS. Therefore, we consider this TOI as a potential triple star system. Followup high contrast imaging observations are needed to further investigate the multiple status of all these particular systems and their companions, which are summarized in Table 2.

The survey, the latest results of which are presented here, is an ongoing project, whose target list is continually growing due to the ongoing analysis of photometric data, collected by the TESS mission. The multiplicity of all these newly detected (C)TOIs will be explored during the course of this survey and detected companions and their determined properties will be reported regularly in this journal and will also be published online in the VizieR database, and on the website of this survey ⁸. The results of this survey combined with those of high-contrast imaging observations of the (C)TOIs, which can detect close companions with projected separations down to only a few au, will complete our knowledge of the multiplicity of all these potential exoplanet host stars.

⁸Online available at: https://www.astro.uni-jena.de/Users/markus/ Multiplicity_of_(C)TOIs.html

TABLE 2 List of all detected companions (sorted by their identifier), whose differential proper motions μ_{rel} relative to the (C)TOIs significantly exceed the expected escape velocities μ_{esc} . Companions, already known to be members of hierarchical triple star systems, are indicated with $\star \star \star$, those in potential triple star systems with ($\star \star \star$).

Companion	$\mu_{\rm rel}$ [mas/yr]	$\mu_{\rm esc}$ [mas/yr]	
TOI 179 B	6.03 ± 0.03	4.90 ± 0.01	$\star\star\star$
TOI 179 C	8.01 ± 0.04	4.81 ± 0.01	***
TOI 182 B	6.74 ± 0.37	3.27 ± 0.24	
TOI 187 A	1.91 ± 0.03	0.93 ± 0.04	$(\star\star\star)$
TOI 415 B	3.19 ± 0.22	1.13 ± 0.06	
TOI 728 B	5.01 ± 0.09	3.40 ± 0.10	
TOI 749 B	5.57 ± 0.26	2.17 ± 0.05	
TOI 947 B	2.36 ± 0.05	1.19 ± 0.06	
TOI 993 B	2.18 ± 0.19	0.92 ± 0.05	
TOI 1366 B	6.47 ± 0.04	1.91 ± 0.12	
TOI 2616 B	1.16 ± 0.12	0.44 ± 0.01	
CTOI 53682439 B	1.21 ± 0.07	0.38 ± 0.01	
CTOI 56099207 B	16.58 ± 0.12	7.05 ± 0.49	
CTOI 59942318 A	5.12 ± 0.07	1.45 ± 0.03	
CTOI 274150793 C	3.27 ± 0.05	1.39 ± 0.11	***
CTOI 360816296 B	1.66 ± 0.02	1.42 ± 0.05	***
CTOI 360816296 C	1.44 ± 0.17	0.39 ± 0.02	***
CTOI 444335503 B	35.35 ± 0.07	14.99 ± 0.89	
CTOI 453060368 B	1.54 ± 0.11	0.81 ± 0.03	

REFERENCES

- Anders, F., Khalatyan, A., Chiappini, C. et al. 2019, August, A&A, 628, A94.
- Anders, F., Khalatyan, A., Queiroz, A. B. A. et al. 2022, February, A&A, 658, A91.
- Andrae, R., Fouesneau, M., Creevey, O. et al. 2018, August, A&A, 616, A8.
- Bédard, A., Bergeron, P., Brassard, P., & Fontaine, G. 2020, October, *ApJ*, 901(2), 93.
- Bergeron, P., Wesemael, F., Dufour, P. et al. 2011, August, *ApJ*, 737(1), 28.
- Blouin, S., Dufour, P., & Allard, N. F. 2018, August, *ApJ*, 863(2), 184.
- Bohn, A. J., Southworth, J., Ginski, C., Kenworthy, M. A., Maxted, P. F. L., & Evans, D. F. 2020, March, A&A, 635, A73.
- Chambers, K. C., Magnier, E. A., Metcalfe, N. et al. 2016, December, arXiv e-prints, arXiv:1612.05560.
- Clark, C. A., van Belle, G. T., Ciardi, D. R. et al. 2022, May, AJ, 163(5), 232.
- Gaia Collaboration, Brown, A. G. A., Vallenari, A. et al. 2018, August, A&A, 616, A1.
- Gaia Collaboration, Brown, A. G. A., Vallenari, A. et al. 2021, May, A&A, 649, A1.

Holberg, J. B., & Bergeron, P. 2006, September, AJ, 132, 1221.

Kervella, P., Arenou, F., & Thévenin, F. 2022, January, A&A, 657,

A7.

- Kowalski, P. M., & Saumon, D. 2006, November, ApJL, 651, L137.
- McMahon, R. G., Banerji, M., Gonzalez, E. et al. 2013, December, *The Messenger*, 154, 35-37.
- Michel, K. U., & Mugrauer, M. 2021, March, FrASS, 8, 14.
- Mugrauer, M. 2016, March, Astronomische Nachrichten, 337(3), 226-234.
- Mugrauer, M. 2019, December, MNRAS, 490(4), 5088.
- Mugrauer, M., & Michel, K.-U. 2020, December, Astronomische Nachrichten, 341(10), 996-1030.
- Mugrauer, M., & Michel, K.-U. 2021, July, *Astronomische Nachrichten*, 342(6), 840-864.
- Ochsenbein, F., Bauer, P., & Marcout, J. 2000, April, A&AS, 143, 23.
- Pecaut, M. J., & Mamajek, E. E. 2013, September, ApJS, 208, 9.
- Perryman, M. A. C., Lindegren, L., Kovalevsky, J. et al. 1997, July, A&A, 500, 501-504.
- Ricker, G. R., Winn, J. N., Vanderspek, R. et al. 2015, January, *JATIS*, 1, 014003.
- Schneider, J., Dedieu, C., Le Sidaner, P., Savalle, R., & Zolotukhin, I. 2011, August, A&A, 532, A79.
- Skrutskie, M. F., Cutri, R. M., Stiening, R. et al. 2006, February, AJ, 131(2), 1163-1183.
- Tremblay, P.-E., Bergeron, P., & Gianninas, A. 2011, April, *ApJ*, 730, 128.
- Wang, S., & Chen, X. 2019, June, ApJ, 877(2), 116.

ACKNOWLEDGMENTS

We made use of data from:

(1) the Simbad and VizieR databases operated at CDS in Strasbourg, France.

(2) the European Space Agency (ESA) mission Gaia (https://www.cosmos.esa.int/gaia), processed by the Gaia Data Processing and Analysis Consortium (DPAC, https://www.cosmos.esa.int/web/gaia/dpac/

consortium). Funding for the DPAC has been provided by national institutions, in particular the institutions participating in the Gaia Multilateral Agreement.

(3) the Exoplanet Follow-up Observing Program website, which is operated by the California Institute of Technology, under contract with the National Aeronautics and Space Administration under the Exoplanet Exploration Program.

(4) the Extrasolar Planets Encyclopaedia.

(5) the Pan-STARRS1 surveys, which were made possible through contributions by the Institute for Astronomy, the University of Hawaii, the Pan-STARRS Project Office, the Max-Planck Society and its participating institutes, the Max Planck Institute for Astronomy, Heidelberg and the Max Planck Institute for Extraterrestrial Physics, Garching, The Johns Hopkins University, Durham University, the University of Edinburgh, the Queen's University Belfast, the Harvard-Smithsonian Center for Astrophysics, the Las Cumbres Observatory Global Telescope Network Incorporated, the National Central University of Taiwan, the Space Telescope Science Institute, and the National Aeronautics and Space Administration under Grant No. NNX08AR22G issued through the Planetary Science Division of the NASA Science Mission Directorate, the National Science Foundation Grant No. AST-1238877, the University of Maryland, Eotvos Lorand University (ELTE), and the Los Alamos National Laboratory. The Pan-STARRS1 Surveys are archived at the Space Telescope Science Institute (STScI) and can be accessed through MAST, the Mikulski Archive for Space Telescopes. Additional support for the Pan-STARRS1 public science archive is provided by the Gordon and Betty Moore Foundation.

(6) the Two Micron All Sky Survey, which is a joint project of the University of Massachusetts and the Infrared Processing and Analysis Center/California Institute of Technology, funded by the National Aeronautics and Space Administration and the National Science Foundation.

TABLE 3 This table summarizes for all (C)TOIs (listed first) and their detected co-moving companions their Gaia EDR3 parallaxes π , proper motions μ in right ascension and declination, astrometric excess noises *epsi*, G-band magnitudes, as well as the used Apsis-Priam G-Band extinction estimates $A_{\rm G}$ or if not available the G-Band extinctions, as listed either in the SHC, or derived from $A_{\rm V}$, indicated with SHC, and \mathbf{F} , respectively.

TOI	π	$\mu_{\alpha} \cos(\delta)$	μ_{δ}	epsi	G	A_{G}	
	[mas]	[mas/yr]	[mas/yr]	[mas]	[mag]	[mag]	
131 A	17.3796 ± 0.2321	195.051 ± 0.201	-29.902 ± 0.245	2.215	10.6790 ± 0.0030		
131 B	17.6272 ± 0.0190	191.547 ± 0.018	-33.575 ± 0.023	0.000	14.4076 ± 0.0028	$0.1350^{+0.0931}_{-0.1220}$	
165 A	4.8611 ± 0.0137	2.972 ± 0.017	-39.532 ± 0.017	0.105	10.0148 ± 0.0028	0.1220	
165 B	4.8747 ± 0.0175	2.838 ± 0.020	-38.344 ± 0.026	0.141	10.8240 ± 0.0028	$0.0200^{+0.1021}_{-0.0135}$	
179 A	25.8847 ± 0.0128	-36.661 ± 0.015	50.558 ± 0.015	0.090	8.7417 ± 0.0028	$0.1910^{+0.1590}_{-0.1590}$	SHC
179 B*	26.0194 ± 0.0251	-36.365 ± 0.034	44.539 ± 0.026	0.237	9.7510 ± 0.0028	-0.1590	
179 C	25.8934 ± 0.0317	-35.230 ± 0.056	58.438 ± 0.031	0.247	10.2997 ± 0.0035		
182 A	8.6674 ± 0.3940	-109.836 ± 0.298	-71.894 ± 0.364	3.058	10.1480 ± 0.0028		
182 B	9.1717 ± 0.0981	-109.671 ± 0.085	-78.636 ± 0.087	0.747	11.6106 ± 0.0030	$0.2445^{+0.1062}_{-0.2356}$	
187 B	5.4744 ± 0.0114	-8.727 ± 0.016	6.539 ± 0.015	0.095	9.4145 ± 0.0028	0.2550	
187 A	5.5222 ± 0.0182	-6.824 ± 0.026	6.451 ± 0.023	0.178	7.8031 ± 0.0028	$0.2150^{+0.1021}_{-0.0694}$	
235 A	7.2494 ± 0.0305	109.522 ± 0.043	46.966 ± 0.037	0.276	9.8694 ± 0.0028	-0.0094	
235 B	6.8951 ± 0.0833	108.513 ± 0.131	47.616 ± 0.206	0.483	11.4130 ± 0.0095	$0.3420^{+0.1330}_{-0.1330}$	SHC
245 A	7.9962 ± 0.0185	53.199 ± 0.016	-19.102 ± 0.015	0.102	8.8903 ± 0.0028	$\frac{0.3420^{+0.1330}_{-0.1330}}{0.0000^{+0.2482}_{-0.0000}}$	SHC
245 B	8.1296 ± 0.0293	53.964 ± 0.022	-16.422 ± 0.025	0.163	10.8509 ± 0.0056	-0.0000	
341 A	2.3873 ± 0.0254	15.460 ± 0.027	-22.442 ± 0.019	0.000	13.9410 ± 0.0031	$0.6010^{+0.1111}_{-0.0930}$	
341 B	1.7204 ± 0.4847	14.337 ± 0.383	-22.030 ± 0.439	0.000	18.8344 ± 0.0050		
347 A	2.8388 ± 0.0159	-6.290 ± 0.015	-12.151 ± 0.016	0.097	11.6005 ± 0.0028	$0.3167^{+0.1288}_{-0.0828}$	
347 B	2.9301 ± 0.2132	-6.538 ± 0.236	-12.795 ± 0.235	0.837	18.2050 ± 0.0049	0.0020	
349 B	2.6539 ± 0.2958	-6.514 ± 0.219	-5.407 ± 0.291	1.102	11.4834 ± 0.0037	$0.0393^{+0.0108}_{-0.0108}$	\mathbf{A}
349 A	3.2703 ± 0.1719	-5.516 ± 0.138	-6.357 ± 0.169	1.509	11.0474 ± 0.0030	0.0100	
388 A	2.8158 ± 0.0265	23.418 ± 0.037	-6.844 ± 0.023	0.138	10.5685 ± 0.0028	$0.4040^{+0.2633}_{-0.2633}$	SHC
388 B	2.8071 ± 0.5963	22.230 ± 0.815	-6.318 ± 0.539	0.740	19.1630 ± 0.0080		
415 A	2.6143 ± 0.0150	2.418 ± 0.018	-6.590 ± 0.019	0.143	10.8987 ± 0.0028	$0.8420^{+0.2551}_{-0.4691}$	
415 B	1.8170 ± 0.1818	4.098 ± 0.193	-9.302 ± 0.231	1.774	15.9338 ± 0.0048		
570 A	5.2492 ± 0.0103	50.352 ± 0.012	-23.635 ± 0.011	0.035	10.4592 ± 0.0028	$0.3343^{+0.2270}_{-0.1529}$	
570 B	5.3592 ± 0.1774	51.611 ± 0.366	-24.517 ± 0.282	0.870	17.2697 ± 0.0061	0.1527	
580 A	2.9455 ± 0.0163	-6.241 ± 0.017	10.025 ± 0.017	0.130	9.5824 ± 0.0028	$0.2185^{+0.0476}_{-0.1155}$	
580 B	1.7373 ± 0.2606	-5.891 ± 0.301	9.340 ± 0.270	2.621	13.6393 ± 0.0099	0.1155	
611 A	10.3021 ± 0.0127	-32.656 ± 0.010	-22.250 ± 0.012	0.070	11.0197 ± 0.0028	$0.3565^{+0.1389}_{-0.1389}$	SHC
611 B**	10.3232 ± 0.0447	-32.901 ± 0.038	-22.014 ± 0.044	0.000	16.3545 ± 0.0028	0.1507	
611 C	10.4937 ± 0.2304	-32.701 ± 0.286	-22.078 ± 0.309	1.481	17.1389 ± 0.0082		
612 A	3.4309 ± 0.0119	-12.616 ± 0.012	10.721 ± 0.013	0.084	10.4943 ± 0.0028	$0.3343^{+0.2270}_{-0.1529}$	
612 B	4.2722 ± 0.3024	-15.250 ± 0.306	9.726 ± 0.369	3.008	14.7403 ± 0.0046	0.1022	
621 A	5.4852 ± 0.0158	-29.409 ± 0.015	20.293 ± 0.018	0.123	8.2623 ± 0.0028	$0.4515^{+0.2663}_{-0.1465}$	
621 B	6.0144 ± 0.3178	-25.282 ± 0.668	16.771 ± 0.371	1.882	15.0906 ± 0.0066		
642 A	2.3724 ± 0.0207	-9.490 ± 0.016	4.576 ± 0.018	0.157	9.5351 ± 0.0028	$0.5198^{+0.3242}_{-0.3242}$	SHC
642 B	2.6404 ± 0.1104	-9.590 ± 0.131	3.826 ± 0.177	0.661			
649 A	2.3297 ± 0.0170	-6.345 ± 0.017	4.522 ± 0.017	0.111	10.3683 ± 0.0028	$0.0000^{+0.1439}_{-0.0000}$	SHC
649 B	2.2754 ± 0.0236	-6.695 ± 0.022	3.622 ± 0.024	0.136	13.3604 ± 0.0032		

*: Listed as TOI 179 BC in Mugrauer & Michel (2020).

**: Already listed as companion in Mugrauer & Michel (2020).

 TABLE 3
 continued

TOI					G	4	
TOI	π [mas]	$\mu_{\alpha} \cos(\delta)$	μ_{δ}	epsi [mas]		A_G	
703 A	8.2963 ± 0.0126	[mas/yr] 28.949 ± 0.013	[mas/yr] 32.623 ± 0.017	[mas] 0.074	[mag] 10.6983 ± 0.0028	$[mag] 0.1180^{+0.1668}_{-0.0805}$	
703 A 703 B	7.6940 ± 0.1425	28.949 ± 0.013 30.040 ± 0.261	34.233 ± 0.017 34.233 ± 0.491	0.849	16.2538 ± 0.0028 16.2538 ± 0.0048	0.1180_0.0805	
703 B 728 A	$\frac{7.0940 \pm 0.1423}{5.8060 \pm 0.0251}$	-20.639 ± 0.028	-11.691 ± 0.020	0.137	10.2338 ± 0.0048 11.0092 ± 0.0028	0.0793+0.1263	
728 A 728 B	5.8000 ± 0.0251 6.6888 ± 0.1070	-19.758 ± 0.155	-16.627 ± 0.090	0.627	11.0092 ± 0.0028 12.7028 ± 0.0028	$0.0793_{-0.0713}$	
728 B	$\frac{0.0888 \pm 0.1070}{4.4576 \pm 0.0942}$	-36.421 ± 0.117	-34.242 ± 0.090	0.585	$\frac{12.7028 \pm 0.0028}{14.9733 \pm 0.0028}$		
749 A 749 B			-34.242 ± 0.094 -38.125 ± 0.224	0.383	14.9733 ± 0.0028 17.3451 ± 0.0035	$0.0000^{+0.6299}_{-0.0000}$	SHC
772 A	$\frac{5.0780 \pm 0.1821}{7.3167 \pm 0.0335}$	-40.418 ± 0.239	-38.125 ± 0.224 -11.636 ± 0.027	0.372	$\frac{17.3431 \pm 0.0033}{11.4449 \pm 0.0029}$	$0.0000_{-0.0000}$ $0.0303^{+0.3867}_{-0.0223}$	эпс
772 A 772 B	7.3167 ± 0.0335 7.4435 ± 0.3314	-29.718 ± 0.040	-10.535 ± 0.027 -10.535 ± 0.241	0.249	17.4297 ± 0.0029 17.4297 ± 0.0039	$0.0303_{-0.0223}$	
862 A	7.4435 ± 0.3314	-29.239 ± 0.624		0.823		0.2507+0.0495	. T .
	4.9684 ± 0.0584	-18.885 ± 0.079	19.993 ± 0.089		9.2644 ± 0.0030	$0.3507^{+0.0495}_{-0.0495}$	\mathbf{A}
862 B	$\frac{4.7103 \pm 0.0799}{11.7415 \pm 0.0289}$	-19.215 ± 0.103	$\frac{23.205 \pm 0.096}{76.012 \pm 0.024}$	0.493	$\frac{9.7715 \pm 0.0044}{9.2792 \pm 0.0028}$	0 2075+0.2443	
911 A	11.7415 ± 0.0280	-5.650 ± 0.031	-76.912 ± 0.024	0.180	8.3783 ± 0.0028	$0.3275^{+0.2443}_{-0.2528}$	
911 B	12.3022 ± 0.0889	-4.665 ± 0.243	-79.384 ± 0.161	0.507	12.6767 ± 0.0063	0.01 = 0.1613	
940 A	5.6636 ± 0.4490	-5.817 ± 0.490	33.695 ± 0.327	2.576	11.6420 ± 0.0029	$0.8152^{+0.1613}_{-0.2163}$	
940 B	7.5265 ± 0.1193	-4.855 ± 0.131	35.907 ± 0.093	0.744	14.5242 ± 0.0028	1.2.5.10+0.1617	
947 A	2.6085 ± 0.0324	19.944 ± 0.034	-13.453 ± 0.023	0.217	11.0293 ± 0.0028	$1.3640^{+0.1617}_{-0.2705}$	
947 B	2.6727 ± 0.0565	19.583 ± 0.059	-15.782 ± 0.042	0.312	13.4329 ± 0.0029	0.2501	
954 A	4.1829 ± 0.0156	-5.768 ± 0.009	-29.621 ± 0.016	0.102	10.2353 ± 0.0028	$0.2511_{-0.2501}^{+0.2501}$	SHC
954 B	4.1235 ± 0.2068	-6.286 ± 0.114	-28.807 ± 0.241	0.913	17.1242 ± 0.0034		
993 A	2.8294 ± 0.0220	-9.392 ± 0.022	-5.006 ± 0.020	0.186	10.2324 ± 0.0028	$0.4895^{+0.1775}_{-0.3236}$	
993 B	2.8761 ± 0.2015	-7.241 ± 0.187	-5.338 ± 0.164	0.451	17.7002 ± 0.0077	.0.04(7	
1009 A	1.7854 ± 0.1110	-3.933 ± 0.068	3.336 ± 0.122	1.054	8.2934 ± 0.0028	$0.0103^{+0.0467}_{-0.0103}$	SHC
1009 B	2.3872 ± 0.4457	-3.612 ± 0.269	3.973 ± 0.484	1.439	19.0703 ± 0.0085		
1059 A	9.9205 ± 0.0232	4.263 ± 0.015	-207.421 ± 0.013	0.160	10.3168 ± 0.0028	$0.2440^{+0.1570}_{-0.1520}$	
1059 B	10.3673 ± 1.6458	5.368 ± 1.057	-208.486 ± 0.748	3.511	20.3278 ± 0.0180		
1069 A	5.0088 ± 0.0203	-16.683 ± 0.021	-31.970 ± 0.019	0.064	10.9014 ± 0.0028	$0.5152^{+0.1779}_{-0.3349}$	
1069 B	4.8952 ± 0.1114	-17.087 ± 0.138	-31.821 ± 0.146	0.414	16.5571 ± 0.0077		
1114 A	4.2804 ± 0.0446	3.831 ± 0.030	10.796 ± 0.048	0.339	8.2277 ± 0.0028	$0.2807^{+0.0158}_{-0.0158}$	\mathbf{H}
1114 B	4.3754 ± 0.0934	5.201 ± 0.047	8.986 ± 0.155	0.390	9.2857 ± 0.0129		
1140 A	8.2154 ± 0.0212	-5.042 ± 0.030	13.815 ± 0.028	0.254	9.2952 ± 0.0028	$0.308^{+0.2407}_{-0.1611}$	
1140 B	7.3276 ± 0.3999	-1.432 ± 0.650	7.708 ± 0.407	2.372	17.8891 ± 0.0077		
1142 A	3.3673 ± 0.0228	6.908 ± 0.032	-14.628 ± 0.028	0.230	8.8423 ± 0.0028	$0.0000^{+0.7611}_{-0.0000}$	SHC
1142 B	3.1640 ± 0.0430	5.652 ± 0.113	-13.937 ± 0.046	0.326			
1162 A	2.9428 ± 0.0173	5.439 ± 0.019	1.757 ± 0.019	0.156	9.7639 ± 0.0028		
1162 B	2.9265 ± 0.0265	4.063 ± 0.028	0.854 ± 0.029	0.224	11.2031 ± 0.0029	$\frac{0.0000^{+0.5177}_{-0.0000}}{0.0307^{+0.1157}_{-0.0307}}$	SHC
1163 A	4.0224 ± 0.1282	1.637 ± 0.121	-4.909 ± 0.125	0.995	9.6245 ± 0.0030	$0.0307^{+0.1157}_{-0.0307}$	
1163 B	2.3339 ± 0.0567	1.371 ± 0.065	-3.719 ± 0.093	0.315	14.0670 ± 0.0034		
1179 A	11.5888 ± 0.0106	-6.419 ± 0.013	13.861 ± 0.012	0.078	10.7133 ± 0.0028	$0.1910^{+0.0688}_{-0.0921}$	
1179 B	12.5284 ± 0.2085	0.239 ± 0.278	13.522 ± 0.212	2.111	15.2958 ± 0.0037		
1189 A	3.5958 ± 0.0263	-21.433 ± 0.017	-48.368 ± 0.029	0.230	10.4455 ± 0.0028	$0.7291^{+0.2512}_{-0.2512}$	SHC
1189 B	3.6171 ± 0.0370	-23.029 ± 0.050	-47.254 ± 0.048	0.245	11.7098 ± 0.0061	0.2512	
1211 A	7.5446 ± 0.0134	83.525 ± 0.015	94.583 ± 0.015	0.105	10.2399 ± 0.0028	$0.0743^{+0.1157}_{-0.0663}$	
1211 B	7.8345 ± 0.1988	80.744 ± 0.263	92.791 ± 0.285	1.139	17.1067 ± 0.0054		
1261 A	5.0024 ± 0.0110	-4.119 ± 0.013	18.076 ± 0.013	0.096	11.1233 ± 0.0028	$0.1015^{+0.1126}_{-0.0823}$	
1261 B	4.9711 ± 0.0344	-3.318 ± 0.043	17.074 ± 0.043	0.271	14.3185 ± 0.0029	-0.0823	

π

TOI

	ŗ	TABLE 3 continued	l		
	$\mu_{\alpha} \cos(\delta)$	μ_{δ}	epsi	G	A_G
	[mas/yr]	[mas/yr]	[mas]	[mag]	[mag]
06	-168.615 ± 0.012	-29.595 ± 0.015	0.066	10.0944 ± 0.0028	$0.0443^{+0.0}_{-0.0}$
55	-168.609 ± 0.303	-31.537 ± 0.807	2.330		
14	-18.325 ± 0.014	8.851 ± 0.014	0.092	10.3677 ± 0.0028	$1.1280^{+0.0}$

	[mas]	[mas/yr]	[mas/yr]	[mas]	[mag]	[mag]	
1262 A	10.7428 ± 0.0106	-168.615 ± 0.012	-29.595 ± 0.015	0.066	10.0944 ± 0.0028	$0.0443^{+0.0993}_{-0.0354}$	
1262 B	10.7147 ± 0.3555	-168.609 ± 0.303	-31.537 ± 0.807	2.330			
1265 A	2.9991 ± 0.0114	-18.325 ± 0.014	8.851 ± 0.014	0.092	10.3677 ± 0.0028	$1.1280^{+0.2876}_{-0.3890}$	
1265 B	2.8319 ± 0.1916	-17.854 ± 0.267	8.765 ± 0.233	0.793	18.5784 ± 0.0135		
1351 B	4.4965 ± 0.0336	-37.949 ± 0.039	2.882 ± 0.043	0.272	10.9802 ± 0.0030	$0.3573^{+0.0169}_{-0.0169}$	\mathbf{H}
1351 A	4.4592 ± 0.0233	-37.846 ± 0.029	3.083 ± 0.031	0.239	10.5039 ± 0.0028		
1352 A	2.7615 ± 0.0209	16.065 ± 0.022	11.107 ± 0.023	0.208	10.8464 ± 0.0028	$0.5445^{+0.2487}_{-0.2487}$	SHC
1352 B	2.6148 ± 0.039	15.270 ± 0.117	10.800 ± 0.147	0.276	12.5741 ± 0.0034		
1366 A	8.5492 ± 0.0200	64.624 ± 0.012	-47.098 ± 0.019	0.158	8.9373 ± 0.0028		
1366 B	8.5174 ± 0.0433	69.382 ± 0.027	-42.714 ± 0.039	0.062	16.3692 ± 0.0028	$0.1690^{+0.2873}_{-0.0804}$	
1473 A	14.7714 ± 0.0155	-9.721 ± 0.014	-10.089 ± 0.012	0.085	8.7094 ± 0.0028	$\frac{0.1690^{+0.2373}_{-0.0804}}{0.0323^{+0.1478}_{-0.0267}}$	
1473 B	15.0857 ± 0.3255	-10.708 ± 0.466	-10.647 ± 0.178	1.845	15.4345 ± 0.0034		
1489 A	2.4486 ± 0.0115	-8.674 ± 0.014	22.314 ± 0.014	0.060	8.7931 ± 0.0028	$0.0530^{+0.0785}_{-0.0530}$	SHC
1489 B	2.2982 ± 0.1112	-8.469 ± 0.161	22.131 ± 0.129	0.500	17.2594 ± 0.0185		
1528 A	1.0585 ± 0.3336	-3.601 ± 0.278	-1.195 ± 0.385	2.750	10.6023 ± 0.0031		
1528 B	0.7575 ± 0.1847	-4.491 ± 0.161	-0.676 ± 0.217	1.362	10.6482 ± 0.0031		
1606 A	7.1766 ± 0.0163	-1.066 ± 0.017	-20.626 ± 0.012	0.072	9.5499 ± 0.0028		
1606 B	7.1453 ± 0.0247	-1.987 ± 0.021	-21.538 ± 0.018	0.089	10.0666 ± 0.0028	$0.6720^{+0.3427}_{-0.3427}$	SHC
1629 A	2.2749 ± 0.0109	5.421 ± 0.011	-7.666 ± 0.014	0.082	11.5997 ± 0.0028	$0.8695^{+0.5440}_{-0.4815}$	
1629 B	2.1154 ± 0.4831	4.369 ± 0.695	-8.869 ± 0.675	0.983	19.1786 ± 0.0157		
1654 A	3.4171 ± 0.0227	6.020 ± 0.025	-19.166 ± 0.025	0.186	10.4803 ± 0.0033	$0.0909^{+0.0223}_{-0.0223}$	\mathbf{H}
1654 B	3.5121 ± 0.0326	4.810 ± 0.030	-18.859 ± 0.042	0.160	11.2916 ± 0.0028		
1699 A	4.8335 ± 0.0320	-5.182 ± 0.035	-25.461 ± 0.027	0.224	11.3265 ± 0.0028	$0.1370^{+0.0838}_{-0.1120}$	
1699 B	5.0456 ± 0.1968	-6.164 ± 0.191	-26.768 ± 0.190	1.038	17.0878 ± 0.0040		
1783 A	11.1693 ± 0.0114	3.498 ± 0.016	74.442 ± 0.015	0.073	9.7744 ± 0.0028	$0.1100^{+0.1271}_{-0.0760}$	
1783 B	11.2731 ± 0.0337	6.143 ± 0.053	72.865 ± 0.052	0.310	12.5075 ± 0.0032		
1792 A	14.5293 ± 0.0146	-123.587 ± 0.011	-48.930 ± 0.011	0.071	9.1424 ± 0.0028	$0.0425^{+0.2053}_{-0.0343}$	
1792 B	14.6087 ± 0.2172	-128.730 ± 0.107	-45.997 ± 0.255	0.905	13.1475 ± 0.0044		
1801 A	32.3697 ± 0.0241	-204.891 ± 0.018	41.839 ± 0.019	0.078	10.8296 ± 0.0028	$0.4580^{+0.3134}_{-0.2954}$	
1801 B	32.4037 ± 0.0232	-204.911 ± 0.017	42.493 ± 0.018	0.031	13.1926 ± 0.0029		
1818 A	2.4433 ± 0.0237	23.858 ± 0.015	-15.086 ± 0.030	0.154	11.3458 ± 0.0028	$0.8163^{+0.2194}_{-0.3024}$	
1818 B	2.3404 ± 0.3229	23.923 ± 0.202	-16.103 ± 0.561	0.568	19.0988 ± 0.0074		
1833 A	3.9859 ± 0.0200	-10.810 ± 0.021	-24.744 ± 0.016	0.091	10.2481 ± 0.0028	$0.9030^{+0.2991}_{-0.2808}$	
1833 B	3.6425 ± 0.4545	-11.541 ± 0.589	-25.726 ± 0.350	0.929	18.9622 ± 0.0156		
1894 A	3.2235 ± 0.0695	24.913 ± 0.085	31.341 ± 0.075	0.692	11.5485 ± 0.0029	$0.1078^{+0.0431}_{-0.0431}$	\mathbf{H}
1894 B	3.0413 ± 0.0649	24.766 ± 0.071	31.308 ± 0.070	0.593	11.5967 ± 0.0028		
1986 A	2.0706 ± 0.2128	-15.133 ± 0.230	6.431 ± 0.241	2.437	8.0937 ± 0.0028		
1986 B	2.5449 ± 0.0335	-15.503 ± 0.031	6.210 ± 0.043	0.294	11.4625 ± 0.0030	$0.0000^{+0.3659}_{-0.0000}$	SHC
2124 A	1.9686 ± 0.0136	-6.382 ± 0.015	-20.891 ± 0.016	0.120	11.4699 ± 0.0028	$1.2257^{+0.2383}_{-0.4022}$	
2124 B	1.9657 ± 0.1076	-6.307 ± 0.133	-20.387 ± 0.104	0.874	16.3747 ± 0.0036		
2428 A	3.5531 ± 0.1602	-20.664 ± 0.262	-19.908 ± 0.190	1.385	12.3197 ± 0.0034	$0.0000^{+0.0069}_{-0.0000}$	\mathbf{H}
2428 B	4.8221 ± 0.2545	-21.799 ± 0.379	-20.556 ± 0.280	2.031	12.4606 ± 0.0037		
2428 C	4.1383 ± 0.0640	-21.426 ± 0.068	-19.612 ± 0.050	0.212	15.9171 ± 0.0029		
							-

			TABLE 5 Continu	eu			
TOI	π	$\mu_{\alpha} \cos(\delta)$	μ_{δ}	epsi	G	A_G	
	[mas]	[mas/yr]	[mas/yr]	[mas]	[mag]	[mag]	
2430 A	3.4504 ± 0.0166	18.393 ± 0.016	2.587 ± 0.016	0.074	10.7490 ± 0.0028	$0.8798^{+0.4497}_{-0.3304}$	
2430 B	3.3947 ± 0.0259	19.242 ± 0.024	2.729 ± 0.026	0.138	12.3897 ± 0.0030	0.5504	
2444 B	5.1835 ± 0.0570	60.650 ± 0.058	83.952 ± 0.063	0.416	14.7856 ± 0.0028		
2444 A	5.6344 ± 0.0152	59.660 ± 0.017	84.574 ± 0.020	0.079	12.3635 ± 0.0028	$0.1287^{+0.1263}_{-0.1127}$	
2459 B	27.2943 ± 0.0126	88.566 ± 0.014	16.941 ± 0.014	0.090	10.1687 ± 0.0028		
2459 A	27.2984 ± 0.0119	88.314 ± 0.014	19.196 ± 0.014	0.087	8.9429 ± 0.0028	$0.1540^{+0.0970}_{-0.1380}$	
2471 A	2.1072 ± 0.0155	13.825 ± 0.014	5.197 ± 0.013	0.096	10.8649 ± 0.0028	$0.4935^{+0.2411}_{-0.2411}$	SHC
2471 B	1.9664 ± 0.0780	14.020 ± 0.080	5.442 ± 0.074	0.310	16.7430 ± 0.0036		
2486 A	10.3996 ± 0.0104	153.458 ± 0.009	24.005 ± 0.012	0.074	11.9448 ± 0.0028	$0.6005^{+0.3379}_{-0.4346}$	
2486 B	10.6997 ± 0.1053	150.662 ± 0.098	21.621 ± 0.117	0.766	16.8507 ± 0.0037		
2486 C	10.3986 ± 0.0553	153.085 ± 0.053	22.296 ± 0.063	0.129	17.1337 ± 0.0029		
2496 B	5.1031 ± 0.0431	-8.058 ± 0.045	11.499 ± 0.047	0.403	15.4893 ± 0.0028	$0.4440^{+0.4985}_{-0.3700}$	
2496 A	5.4745 ± 0.0674	-5.826 ± 0.070	11.230 ± 0.073	0.745	14.7615 ± 0.0032		
2520 B	11.4724 ± 0.0156	-72.635 ± 0.016	29.831 ± 0.017	0.077	10.3694 ± 0.0028		
2520 A	11.4588 ± 0.0147	-72.305 ± 0.016	29.420 ± 0.017	0.080	10.0781 ± 0.0028	$0.0667^{+0.1104}_{-0.0625}$	
2522 A	11.8110 ± 0.0196	-4.027 ± 0.016	-13.693 ± 0.018	0.091	9.5988 ± 0.0028	$0.0235^{+0.2243}_{-0.0125}$	
2522 B	11.2565 ± 0.2649	-4.575 ± 0.229	-13.927 ± 0.263	0.665	18.8566 ± 0.0042		
2534 A	2.5222 ± 0.0267	3.175 ± 0.017	0.524 ± 0.023	0.231	11.1407 ± 0.0028	$0.6965^{+0.1195}_{-0.1835}$	
2534 B	2.5220 ± 0.0653	3.402 ± 0.039	1.178 ± 0.058	0.388	16.1537 ± 0.0040		
2539 A	2.6070 ± 0.0126	1.627 ± 0.013	-12.577 ± 0.014	0.112	12.0067 ± 0.0028	$0.4290^{+0.3510}_{-0.1430}$	
2539 B	2.5804 ± 0.1435	2.030 ± 0.159	-13.134 ± 0.204	0.904	16.9749 ± 0.0036		
2571 A	2.7438 ± 0.3364	-3.841 ± 0.236	-21.238 ± 0.311	2.943	11.0051 ± 0.0028	. 0. 11 10	
2571 B	2.3551 ± 0.0213	-4.335 ± 0.015	-20.240 ± 0.019	0.000	14.5106 ± 0.0028	$0.1200^{+0.1148}_{-0.1111}$	
2580 A	2.6398 ± 0.0230	10.607 ± 0.014	-5.049 ± 0.021	0.215	11.2568 ± 0.0028		
2580 B	2.6556 ± 0.0196	10.740 ± 0.011	-4.779 ± 0.019	0.049	14.5924 ± 0.0028	$0.6988^{+0.2372}_{-0.2531}$	
2587 A	2.6635 ± 0.0220	22.004 ± 0.023	-25.296 ± 0.019	0.132	11.4055 ± 0.0028	.0.2270	
2587 B	2.6246 ± 0.0188	21.595 ± 0.019	-25.542 ± 0.016	0.000	13.7016 ± 0.0028	$0.0165^{+0.3279}_{-0.0085}$	
2598 B	9.2687 ± 0.0200	10.924 ± 0.019	-65.607 ± 0.018	0.131	11.6843 ± 0.0030	$0.6670^{+0.3700}_{-0.2900}$	
2598 A	9.3078 ± 0.0236	9.903 ± 0.022	-65.340 ± 0.021	0.128	8.0386 ± 0.0028	0.1600	
2603 A	4.2636 ± 0.0753	-30.497 ± 0.083	17.810 ± 0.053	0.667	14.8372 ± 0.0030	$\begin{array}{r} 0.0523 \substack{+0.4688 \\ -0.0449 \\ 0.0350 \substack{+0.3130 \\ -0.0280 \end{array}}$	
2603 B	4.0085 ± 0.0440	-30.902 ± 0.051	19.046 ± 0.031	0.194	16.0017 ± 0.0028	$0.0350^{+0.3130}_{-0.0280}$	
2603 C	3.4965 ± 0.2531	-31.660 ± 0.798	18.845 ± 0.343	0.608	18.7289 ± 0.0034	0.0550	
2606 A	2.2297 ± 0.0099	-13.948 ± 0.012	8.300 ± 0.011	0.066	12.1503 ± 0.0028	$0.2840^{+0.0558}_{-0.1061}$	
2606 B	1.8596 ± 0.3198	-14.088 ± 0.394	8.498 ± 0.321	1.748	19.5342 ± 0.0040	.0.2041	
2610 A	3.2505 ± 0.0801	-12.317 ± 0.092	5.692 ± 0.098	0.499	17.3107 ± 0.0033	$0.3991^{+0.2041}_{-0.2041}$	SHC
2610 B	3.1470 ± 0.1015	-12.378 ± 0.117	5.659 ± 0.126	0.246	18.0476 ± 0.0032	0 4726	
2614 A	2.2878 ± 0.0115	11.272 ± 0.013	4.424 ± 0.014	0.101	12.0089 ± 0.0028	$0.7137^{+0.4736}_{-0.4574}$	
2614 B	2.0984 ± 0.0344	11.184 ± 0.043	4.894 ± 0.039	0.353	13.1023 ± 0.0028		
2616 A	2.4734 ± 0.0124	-0.842 ± 0.017	25.738 ± 0.017	0.000	13.9252 ± 0.0028	$0.0170_{-0.0090}^{+0.0873}$	
2616 B	2.5883 ± 0.0922	-1.654 ± 0.120	26.566 ± 0.121	0.000	17.9551 ± 0.0030	.0.1420	
2673 A	10.0814 ± 0.0219	-54.978 ± 0.015	-9.889 ± 0.023	0.122	9.3248 ± 0.0028	$0.4880^{+0.1430}_{-0.1303}$	
2673 B	10.7532 ± 0.1570	-53.379 ± 0.097	-10.321 ± 0.265	0.702	12.8649 ± 0.0044		

TABLE 3 continued

 5.0030 ± 0.0926

165110772 B

 39.040 ± 0.077

СТОІ	π	$\mu_{\alpha} \cos(\delta)$	μ_{δ}	epsi	G	A_G	
	[mas]	[mas/yr]	[mas/yr]	[mas]	[mag]	[mag]	
10697190 A	8.5488 ± 0.0182	88.738 ± 0.012	-47.491 ± 0.013	0.126	9.1263 ± 0.0028	[8]	
10697190 B	8.5662 ± 0.0136	86.966 ± 0.009	-47.965 ± 0.010	0.072	9.8121 ± 0.0028	$0.1110^{+0.1751}_{-0.0726}$	
24795168 A	7.8102 ± 0.0109	-42.210 ± 0.009	-68.735 ± 0.009	0.056	9.2745 ± 0.0028	-0.0/26	
24795168 B	7.8508 ± 0.0234	-41.068 ± 0.020	-68.649 ± 0.022	0.117	14.7550 ± 0.0028	$0.0770^{+0.2326}_{-0.0281}$	
26493474 A	3.9216 ± 0.0107	-11.635 ± 0.012	-6.951 ± 0.014	0.089	10.5391 ± 0.0028	$0.7370^{+0.1741}$	
26493474 B	9.3484 ± 2.5795	-13.118 ± 1.563	-7.932 ± 2.797	4.423	20.7470 ± 0.0137	0.7570_0.2035	
28799599 A	3.0877 ± 0.0343	12.975 ± 0.041	-10.238 ± 0.026	0.257	11.6439 ± 0.0028		
28799599 B	3.0874 ± 0.0145	12.817 ± 0.017	-10.116 ± 0.010	0.026	12.7535 ± 0.0028	$1.3364^{+0.3207}_{-0.3207}$	SHC
29953537 A	7.3502 ± 0.0123	8.820 ± 0.013	-152.438 ± 0.014	0.079	10.6953 ± 0.0028	$0.0930^{+0.0941}$	
29953537 B	7.1416 ± 0.0679	6.969 ± 0.080	-154.046 ± 0.073	0.533	15.3859 ± 0.0032	-0.0613	
37692356 A	3.8070 ± 0.0249	-8.716 ± 0.026	20.856 ± 0.021	0.200	11.6103 ± 0.0029	$0.2508^{+0.1245}_{-0.1579}$	
37692356 B	3.7362 ± 0.2677	-9.545 ± 0.289	20.130 ± 0.273	0.497	19.0913 ± 0.0077	-0.1579	
47625466 A	4.4941 ± 0.0099	3.011 ± 0.013	-40.879 ± 0.012	0.066	12.3261 ± 0.0028	$0.0250^{+0.0971}_{-0.0250}$	
47625466 B	4.3581 ± 0.1415	2.608 ± 0.190	-39.785 ± 0.174	0.715	18.5156 ± 0.0034	-0.0250	
49043968 A	2.6475 ± 0.0152	-49.055 ± 0.012	1.506 ± 0.016	0.068	12.0327 ± 0.0028	$0.1475^{+0.1141}_{-0.1135}$	
49043968 B	2.6243 ± 0.0450	-49.494 ± 0.038	2.259 ± 0.049	0.042	15.9365 ± 0.0028	-0.1155	
51947865 A	5.2234 ± 0.0455	-14.265 ± 0.045	-2.679 ± 0.035	0.342	7.4959 ± 0.0028	$0.4910^{+0.0840}_{-0.0901}$	
51947865 B	4.7001 ± 0.1094	-15.028 ± 0.133	-0.882 ± 0.080	0.816	9.2146 ± 0.0029	-0.0901	
53682439 A	2.0181 ± 0.0391	-1.857 ± 0.034	4.678 ± 0.042	0.112	16.3139 ± 0.0029		
53682439 B	2.0225 ± 0.0662	-2.873 ± 0.056	4.023 ± 0.069	0.201	17.2365 ± 0.0029	$0.1403^{+0.0253}_{-0.0253}$	SHC
56099207 A	10.8110 ± 0.0150	-11.219 ± 0.017	-71.887 ± 0.017	0.076	9.4242 ± 0.0028	$0.0385^{+0.1186}_{-0.0272}$	
56099207 B	9.9295 ± 0.1031	-5.319 ± 0.108	-56.397 ± 0.123	0.780	13.9660 ± 0.0030	-0.0272	
59942318 B	12.5885 ± 0.0173	-139.418 ± 0.019	-190.788 ± 0.016	0.074	12.6585 ± 0.0028		
59942318 A	12.3205 ± 0.0592	-144.535 ± 0.068	-190.957 ± 0.057	0.467	11.4700 ± 0.0028	$0.3037^{+0.1774}_{-0.1378}$	
60111182 A	6.8113 ± 0.0885	65.427 ± 0.095	-37.104 ± 0.076	0.709	11.8474 ± 0.0028	0.1570	
60111182 B	5.5089 ± 0.0173	65.830 ± 0.019	-37.090 ± 0.015	0.000	13.7734 ± 0.0028	$0.4380^{+0.3453}_{-0.2354}$	
71295401 A	4.0019 ± 0.0339	0.862 ± 0.022	8.144 ± 0.030	0.311	10.9868 ± 0.0028	0.2354	
71295401 B	4.0148 ± 0.0249	1.203 ± 0.017	8.972 ± 0.022	0.000	15.1787 ± 0.0028	$0.2240^{+0.3410}_{-0.1084}$	
74274839 A	3.0118 ± 0.0107	3.560 ± 0.011	6.147 ± 0.012	0.000	13.1416 ± 0.0028	$0.2467^{+0.1053}_{-0.0638}$	
74274839 B	4.3818 ± 0.8870	4.265 ± 0.959	6.786 ± 1.344	2.520	20.6243 ± 0.0138	0.0050	
85371626 A	12.7771 ± 0.0139	45.822 ± 0.010	-82.226 ± 0.012	0.085	8.6071 ± 0.0028		
85371626 B	12.8612 ± 0.0659	46.499 ± 0.059	-82.325 ± 0.063	0.128	17.0094 ± 0.0029	$0.2650^{+0.1653}_{-0.0813}$	
97975207 A	5.2474 ± 0.0131	12.359 ± 0.014	3.969 ± 0.011	0.046	12.5185 ± 0.0028	$\begin{array}{r} 0.2650\substack{+0.1653\\-0.0813}\\ 0.0490\substack{+0.2058\\-0.0330}\end{array}$	
97975207 B	5.3719 ± 0.0906	12.254 ± 0.094	4.372 ± 0.068	0.603	15.9048 ± 0.0030	0.0550	
121636363 A	6.2917 ± 0.0133	26.980 ± 0.009	21.101 ± 0.012	0.091	10.6079 ± 0.0028	$0.0685^{+0.1071}_{-0.0685}$	
121636363 B	6.3343 ± 0.0812	27.248 ± 0.058	20.934 ± 0.080	0.000	17.6578 ± 0.0029	0.0005	
121724183 A	5.9519 ± 0.0342	-26.775 ± 0.033	-26.675 ± 0.027	0.178	7.8771 ± 0.0028		
121724183 B	5.9835 ± 0.0532	-26.994 ± 0.054	-27.843 ± 0.057	0.000	15.1517 ± 0.0028	$0.3095^{+0.1709}_{-0.1930}$	
147855066 B	5.1103 ± 0.0410	3.899 ± 0.035	7.891 ± 0.049	0.328	8.2372 ± 0.0034	$0.4378^{+0.6867}_{-0.4378}$	SHC
147855066 A	5.0176 ± 0.0544	3.142 ± 0.056	7.128 ± 0.080	0.480	8.2139 ± 0.0030	0.4570	
161478895 B	11.2580 ± 0.0539	25.424 ± 0.065	23.354 ± 0.073	0.213	16.9881 ± 0.0030	$0.0917^{+0.3174}_{-0.0772}$	
161478895 A	11.1658 ± 0.0283	26.813 ± 0.034	23.096 ± 0.036	0.200	15.4497 ± 0.0028		
165110772 A	5.4697 ± 0.1085	39.805 ± 0.092	-14.311 ± 0.088	0.912	8.9659 ± 0.0028	$0.1350^{+0.2570}_{-0.0631}$	
165110772 B	5.0030 ± 0.0926	39.040 ± 0.077	-14.881 ± 0.091	0.361	16.9797 ± 0.0032	-0.0051	

 -14.881 ± 0.091

0.361

 16.9797 ± 0.0032

TABLE 3 continued

СТОІ	π	$\mu_{\alpha} \cos(\delta)$		ansi	G	Λ	
CIOI	[mas]	$\mu_{\alpha} \cos(\theta)$ [mas/yr]	μ_{δ} [mas/yr]	<i>epsi</i> [mas]	[mag]	A_G [mag]	
168903062 A	3.1681 ± 0.0119	9.902 ± 0.011	-16.608 ± 0.014	0.070	13.0232 ± 0.0028		
168903062 A 168903062 B	3.3722 ± 0.2708	9.902 ± 0.011 9.751 ± 0.247	-17.626 ± 0.364	0.934	19.5943 ± 0.0028 19.5943 ± 0.0041	$0.1830^{+0.1068}_{-0.0955}$	
	$\frac{5.5722 \pm 0.2708}{10.4591 \pm 0.0167}$	-12.681 ± 0.018	-95.600 ± 0.021	0.934	$\frac{19.3943 \pm 0.0041}{10.4473 \pm 0.0028}$		
186941307 A				0.088		$0.1423^{+0.1727}_{-0.1353}$	
186941307 B	$\frac{10.5102 \pm 0.0521}{2.0600 \pm 0.0001}$	-12.414 ± 0.057	-96.202 ± 0.066		$\frac{15.7779 \pm 0.0028}{11.0204 \pm 0.0028}$	$\begin{array}{r} 0.1423_{-0.1353} \\ 0.5141_{-0.2261}^{+0.2261} \end{array}$	aua
193754373 A	2.0609 ± 0.0091	-0.573 ± 0.010	-13.497 ± 0.010	0.023	11.9204 ± 0.0028	$0.5141_{-0.2261}$	SHC
193754373 B	$\frac{2.1593 \pm 0.2017}{7.6200 \pm 0.0227}$	-0.777 ± 0.233	-13.647 ± 0.221	0.419	$\frac{19.2432 \pm 0.0044}{7.7778 \pm 0.0028}$		
202152389 A	7.6300 ± 0.0327	-18.520 ± 0.032	-13.012 ± 0.024	0.241	7.7778 ± 0.0028	0 1652+0.1488	
202152389 B	$\frac{7.7477 \pm 0.0155}{2.5620 \pm 0.00220}$	-19.539 ± 0.014	-14.538 ± 0.011	0.068	10.8493 ± 0.0028	$0.1653^{+0.1488}_{-0.1207}$	
202425357 A	2.5629 ± 0.0238	-16.116 ± 0.029	6.295 ± 0.028	0.268	11.7564 ± 0.0028	0.2660 ± 0.0930	
202425357 B	2.7134 ± 0.0149	-16.132 ± 0.018	6.448 ± 0.018	0.000	14.3626 ± 0.0028	$\frac{0.3660^{+0.0930}_{-0.1111}}{0.0080^{+0.0081}_{-0.0054}}$	
235072851 A	2.3830 ± 0.0138	12.663 ± 0.016	0.908 ± 0.018	0.000	14.2797 ± 0.0028	$0.0080^{+0.0031}_{-0.0054}$	
235072851 B	2.2423 ± 0.2365	12.597 ± 0.254	1.389 ± 0.367	1.014	19.2606 ± 0.0044		
240101705 A	8.1538 ± 0.0155	21.521 ± 0.017	-57.738 ± 0.014	0.080	9.0783 ± 0.0028	0.1226	
240101705 B	8.1610 ± 0.0141	20.802 ± 0.016	-57.660 ± 0.013	0.071	11.4338 ± 0.0028	$0.0987^{+0.1326}_{-0.0747}$	
252908198 A	6.5239 ± 0.0582	4.445 ± 0.044	-23.361 ± 0.032	0.397	10.1998 ± 0.0028	. 0. 02.12	
252908198 B	6.6254 ± 0.0294	4.222 ± 0.026	-24.629 ± 0.018	0.089	15.0831 ± 0.0028	$0.0508^{+0.0343}_{-0.0368}$	
253553257 A	4.7146 ± 0.0126	-28.960 ± 0.014	-42.038 ± 0.011	0.064	11.8992 ± 0.0028	$0.1600^{+0.1990}_{-0.0970}$	
253553257 B	4.3267 ± 0.1800	-29.047 ± 0.194	-42.051 ± 0.166	0.873	18.3757 ± 0.0033		
253928535 A	5.5473 ± 0.0153	-20.212 ± 0.014	2.414 ± 0.013	0.064	11.7685 ± 0.0036	$0.5047^{+0.1184}_{-0.1898}$	
253928535 B	5.7021 ± 0.1769	-20.180 ± 0.190	4.325 ± 0.148	0.165	17.9680 ± 0.0070		
265465927 A	2.2392 ± 0.0111	-3.601 ± 0.009	-7.596 ± 0.011	0.043	12.4745 ± 0.0028	$0.0627^{+0.2329}_{-0.0502}$	
265465927 B	2.2308 ± 0.0576	-3.808 ± 0.049	-7.457 ± 0.052	0.112	16.8152 ± 0.0028		
274150793 B	16.1526 ± 0.0191	7.863 ± 0.020	-36.561 ± 0.014	0.089	11.6066 ± 0.0028	$0.0915^{+0.3255}_{-0.0616}$	
274150793 A	16.1975 ± 0.0304	7.685 ± 0.026	-35.118 ± 0.025	0.112	7.3690 ± 0.0028	$0.0913_{-0.0616} \\ 0.4022_{-0.2193}^{+0.2138}$	
274150793 C	16.1023 ± 0.0641	8.310 ± 0.064	-39.798 ± 0.050	0.421	14.2503 ± 0.0032	0.2175	
278784173 A	29.2248 ± 0.0264	42.299 ± 0.024	80.482 ± 0.020	0.091	14.3482 ± 0.0028	$1.4467^{+0.1292}_{-0.1292}$	SHC
278784173 B	29.0459 ± 0.1004	37.909 ± 0.083	83.872 ± 0.074	0.551	15.2691 ± 0.0034	0.12)2	
279947414 A	4.9017 ± 0.0096	11.694 ± 0.010	-13.534 ± 0.011	0.041	12.0492 ± 0.0028	$0.0890^{+0.1631}_{-0.0890}$	
279947414 B	5.7061 ± 0.1635	11.927 ± 0.199	-16.830 ± 0.588	0.663	17.3670 ± 0.0046	-0.0390	
285233653 B	8.2266 ± 0.0169	21.675 ± 0.014	-18.007 ± 0.016	0.131	11.3970 ± 0.0028	$0.1210^{+0.1071}_{-0.0970}$	
285233653 A	7.8912 ± 0.0561	20.150 ± 0.046	-21.599 ± 0.052	0.529	7.9478 ± 0.0028	-0.0970	
296863792 A	2.9423 ± 0.0124	-27.061 ± 0.014	19.324 ± 0.013	0.079	10.7788 ± 0.0028		
296863792 B	2.8725 ± 0.0189	-27.946 ± 0.020	19.685 ± 0.021	0.156	11.1080 ± 0.0029	$1.1927^{+0.4128}_{-0.4128}$	SHC
312395707 A	4.5360 ± 0.0094	-8.665 ± 0.011	-27.623 ± 0.010	0.060	10.7816 ± 0.0028	$\frac{1.1927_{-0.4128}}{0.0260_{-0.0201}^{+0.2041}}$	-
312395707 B	4.9739 ± 1.1721	-8.117 ± 1.237	-29.292 ± 1.552	0.421	20.8350 ± 0.0125	-0.0201	
332860211 A	2.5299 ± 0.0153	8.461 ± 0.013	-21.829 ± 0.011	0.072	12.9225 ± 0.0028	$0.8560^{+0.1961}_{-0.2534}$	
332860211 R 332860211 B	2.2599 ± 0.0133 2.2599 ± 0.1523	7.842 ± 0.130	-22.132 ± 0.120	0.000	12.9225 ± 0.0020 18.3145 ± 0.0032	-0.2534	
349647697 A	5.9348 ± 0.0473	3.754 ± 0.060	6.703 ± 0.051	0.524	8.8535 ± 0.0028	$0.6127^{+0.3781}_{-0.2937}$	
349647697 R 349647697 B	6.0298 ± 0.1497	4.207 ± 0.251	7.499 ± 0.261	1.375	15.6542 ± 0.0034	-0.2937	
360816296 A	$\frac{0.0298 \pm 0.0178}{3.5798 \pm 0.0178}$	-50.408 ± 0.019	-12.968 ± 0.022	0.158	$\frac{13.0342 \pm 0.0034}{12.8787 \pm 0.0028}$	$1.4833^{+0.1593}_{-0.2277}$	
360816296 A 360816296 B	3.5820 ± 0.0132	-48.784 ± 0.014	-13.317 ± 0.016	0.150	12.8988 ± 0.0028	$1.4833_{-0.2377}$ $1.0230_{-0.1761}^{+0.2121}$	
360816296 B	3.6285 ± 0.1602	-48.982 ± 0.164	-13.190 ± 0.181	0.847	12.6938 ± 0.0028 18.6935 ± 0.0033	-0.1761	
388431740 B	$\frac{5.3991 \pm 0.0129}{5.3991 \pm 0.0129}$	-48.982 ± 0.104 -19.147 ± 0.015	-2.877 ± 0.015	0.047	10.7227 ± 0.0028		
	5.3991 ± 0.0129 5.4089 ± 0.0105	-19.147 ± 0.013 -21.190 ± 0.012	-2.877 ± 0.013 -1.930 ± 0.013	0.108	10.7227 ± 0.0028 10.6153 ± 0.0028	0.0605+0.1445	
388431740 A	5.7007 ± 0.0103	-21.190 ± 0.012	-1.930 ± 0.013	0.070	10.0133 ± 0.0028	$0.0605^{+0.1445}_{-0.0605}$	

CTOI	π	$\mu_{\alpha} \cos(\delta)$	μ_{δ}	epsi	G	A_G
	[mas]	[mas/yr]	[mas/yr]	[mas]	[mag]	[mag]
400432230 A	2.0635 ± 0.0089	-4.514 ± 0.011	-14.888 ± 0.013	0.071	11.9164 ± 0.0028	
400432230 B	2.0890 ± 0.0091	-4.510 ± 0.011	-14.938 ± 0.012	0.066	12.4252 ± 0.0028	$0.2803^{+0.0887}_{-0.1663}$
415399713 A	6.8927 ± 0.0169	37.437 ± 0.021	-11.482 ± 0.015	0.076	10.8906 ± 0.0028	$\frac{0.2803_{-0.1663}^{+0.0001}}{0.1440_{-0.0537}^{+0.1710}}$
415399713 B	6.8457 ± 0.0310	39.185 ± 0.039	-11.381 ± 0.027	0.153	12.5552 ± 0.0028	
438727861 A	3.9460 ± 0.0163	-10.690 ± 0.013	-2.751 ± 0.010	0.000	13.1096 ± 0.0028	$0.0080^{+0.0267}_{-0.0080}$
438727861 B	4.3714 ± 0.3043	-11.433 ± 0.215	-3.685 ± 0.315	0.479	18.3242 ± 0.0043	
444335503 A	18.6837 ± 0.0606	-111.254 ± 0.053	-74.269 ± 0.059	0.508	6.4797 ± 0.0028	$1.0430^{+0.2103}_{-0.3730}$
444335503 B	18.7614 ± 0.0386	-132.969 ± 0.035	-102.162 ± 0.035	0.306	12.2639 ± 0.0042	
453060368 A	2.8200 ± 0.0346	-27.899 ± 0.036	10.941 ± 0.024	0.244	13.2871 ± 0.0028	$0.0193^{+0.0773}_{-0.0164}$
453060368 B	2.1268 ± 0.1153	-29.228 ± 0.113	11.710 ± 0.077	0.466	17.4416 ± 0.0030	
462206806 A	2.7941 ± 0.0107	4.055 ± 0.014	5.782 ± 0.010	0.020	12.4575 ± 0.0028	$0.2645^{+0.0941}_{-0.0766}$
462206806 B	2.9372 ± 0.1315	4.389 ± 0.167	6.287 ± 0.134	0.454	18.2652 ± 0.0031	0.0700

TABLE 3 continued

TABLE 4 This table lists for each detected companion (sorted by its identifier) the angular separation ρ and position angle *PA* to the associated (C)TOI, the difference between its parallax and that of the (C)TOI $\Delta \pi$ with its significance (in brackets calculated also by taking into account the Gaia astrometric excess noise), the differential proper motion μ_{rel} of the companion relative to the (C)TOI with its significance, as well as its *cpm-index*. The last column indicates (\star) if the detected companion is not listed in the WDS as companion(-candidate) of the (C)TOI.

TOI	ρ	PA	$\Delta \pi$	sig-	$\mu_{\rm rel}$	sig-	cpm-	not in
	[arcsec]	[°]	[mas]	$\Delta\pi$	[mas/yr]	$\mu_{\rm rel}$	index	WDS
131 B	22.26559 ± 0.00019	25.92336 ± 0.00045	0.25 ± 0.23	1.1 (0.1)	5.08 ± 0.23	22.5	77	
165 B	2.47610 ± 0.00002	254.50469 ± 0.00050	0.01 ± 0.02	0.6 (0.1)	1.20 ± 0.03	38.6	65	
179 B	87.39079 ± 0.00002	181.88935 ± 0.00002	0.14 ± 0.03	4.8 (0.5)	6.03 ± 0.03	200.6	20	
179 C	88.26819 ± 0.00003	182.00798 ± 0.00003	0.01 ± 0.03	0.3 (0.0)	8.01 ± 0.04	226.0	16	
182 B	8.20205 ± 0.00036	4.76535 ± 0.00190	0.50 ± 0.41	1.2 (0.2)	6.74 ± 0.37	18.0	39	
187 A	49.47241 ± 0.00002	9.25532 ± 0.00003	0.05 ± 0.02	2.2 (0.2)	1.91 ± 0.03	62.4	11	*
235 B	0.82599 ± 0.00010	292.02484 ± 0.00841	0.35 ± 0.09	4.0 (0.6)	1.20 ± 0.16	7.4	198	
245 B	1.62557 ± 0.00002	257.93762 ± 0.00090	0.13 ± 0.03	3.8 (0.7)	2.79 ± 0.03	96.1	41	
341 B	2.77021 ± 0.00040	7.40043 ± 0.00558	0.67 ± 0.49	1.4 (1.4)	1.20 ± 0.39	3.1	45	*
347 B	2.29248 ± 0.00019	55.39225 ± 0.00483	0.09 ± 0.21	0.4 (0.1)	0.69 ± 0.24	2.9	41	*
349 A	0.50561 ± 0.00028	233.89426 ± 0.03676	0.62 ± 0.34	1.8 (0.3)	1.38 ± 0.30	4.6	12	
388 B	6.36585 ± 0.00042	22.79732 ± 0.00432	0.01 ± 0.60	0.0 (0.0)	1.30 ± 0.78	1.7	37	*
415 B	2.21107 ± 0.00015	89.75581 ± 0.00471	0.80 ± 0.18	4.4 (0.4)	3.19 ± 0.22	14.4	5.4	
570 B	2.14612 ± 0.00022	110.89313 ± 0.00521	0.11 ± 0.18	0.6 (0.1)	1.54 ± 0.34	4.5	73	
580 B	4.85164 ± 0.00022	302.91679 ± 0.00272	1.21 ± 0.26	4.6 (0.5)	0.77 ± 0.28	2.8	30	*
611 C	2.38095 ± 0.00019	93.65467 ± 0.00517	0.19 ± 0.23	0.8 (0.1)	0.18 ± 0.31	0.6	444	
612 B	2.04436 ± 0.00024	98.91040 ± 0.00879	0.84 ± 0.30	2.8 (0.3)	2.82 ± 0.31	8.9	12	
621 B	2.05982 ± 0.00028	19.09100 ± 0.01133	0.53 ± 0.32	1.7 (0.3)	5.43 ± 0.56	9.6	12	
642 B	0.94559 ± 0.00012	237.85900 ± 0.00876	0.27 ± 0.11	2.4 (0.4)	0.76 ± 0.18	4.3	28	
649 B	2.67549 ± 0.00002	130.29995 ± 0.00049	0.05 ± 0.03	1.9 (0.3)	0.97 ± 0.03	33.1	16	
703 B	1.41604 ± 0.00020	221.70640 ± 0.00808	0.60 ± 0.14	4.2 (0.7)	1.94 ± 0.43	4.5	46	
728 B	2.17911 ± 0.00010	310.11061 ± 0.00253	0.88 ± 0.11	8.0 (1.4)	5.01 ± 0.09	52.8	9.8	
749 B	1.32212 ± 0.00016	70.50431 ± 0.00668	0.62 ± 0.21	3.0 (0.9)	5.57 ± 0.26	21.8	19	*
772 B	2.34269 ± 0.00013	165.32417 ± 0.00670	0.13 ± 0.33	0.4 (0.1)	1.20 ± 0.33	3.6	52	

TABLE 4 continued

TOI	ρ	PA	$\Delta \pi$	sig-	$\mu_{\rm rel}$	sig-	cpm-	not i
	[arcsec]	[°]	[mas]	$\Delta \pi$	[mas/yr]	$\mu_{\rm rel}$	index	WD
862 B	0.91851 ± 0.00009	295.69865 ± 0.00696	0.26 ± 0.10	2.6 (0.4)	3.23 ± 0.13	24.7	18	
911 B	1.62981 ± 0.00021	307.30751 ± 0.00652	0.56 ± 0.09	6.0 (1.0)	2.66 ± 0.18	15.1	59	
940 B	2.51805 ± 0.00028	133.40863 ± 0.00625	1.86 ± 0.46	4.0 (0.7)	2.41 ± 0.37	6.5	29	
947 B	2.00101 ± 0.00005	70.30335 ± 0.00127	0.06 ± 0.07	1.0 (0.2)	2.36 ± 0.05	48.6	21	
954 B	2.33473 ± 0.00011	50.11367 ± 0.00283	0.06 ± 0.21	0.3 (0.1)	0.96 ± 0.21	4.5	62	
993 B	4.17492 ± 0.00015	234.16082 ± 0.00200	0.05 ± 0.20	0.2 (0.1)	2.18 ± 0.19	11.6	9.0	*
1009 B	5.38328 ± 0.00021	66.60416 ± 0.00285	0.60 ± 0.46	1.3 (0.3)	0.71 ± 0.46	1.5	15	*
1059 B	5.98747 ± 0.00102	64.58476 ± 0.00794	0.45 ± 1.65	0.3 (0.1)	1.53 ± 0.92	1.7	271	*
1069 B	4.78318 ± 0.00009	205.10924 ± 0.00113	0.11 ± 0.11	1.0 (0.3)	0.43 ± 0.14	3.1	168	
1114 B	0.79845 ± 0.00005	94.59047 ± 0.01106	0.09 ± 0.10	0.9 (0.2)	2.27 ± 0.13	17.0	9.6	
1140 B	2.47408 ± 0.00048	243.38735 ± 0.00858	0.89 ± 0.40	2.2 (0.4)	7.09 ± 0.48	14.7	3.2	*
1142 B	1.00415 ± 0.00005	169.50714 ± 0.00536	0.20 ± 0.05	4.2 (0.5)	1.43 ± 0.11	13.5	22	
1162 B	1.46299 ± 0.00003	131.73808 ± 0.00104	0.02 ± 0.03	0.5 (0.1)	1.65 ± 0.03	48.3	6.0	
1163 B	1.65504 ± 0.00009	114.02910 ± 0.00369	1.69 ± 0.14	12.0 (1.6)	1.22 ± 0.15	7.9	7.5	
1179 B	2.19416 ± 0.00017	196.29524 ± 0.00518	0.94 ± 0.21	4.5 (0.4)	6.67 ± 0.28	24.0	4.2	*
1189 B	0.96281 ± 0.00005	319.16833 ± 0.00284	0.02 ± 0.05	0.5 (0.1)	1.95 ± 0.05	36.1	54	
1211 B	1.98772 ± 0.00021	172.65124 ± 0.00760	0.29 ± 0.20	1.5 (0.2)	3.31 ± 0.27	12.3	75	*
1261 B	1.68034 ± 0.00004	317.09632 ± 0.00123	0.03 ± 0.04	0.9 (0.1)	1.28 ± 0.04	28.6	28	*
1262 B	1.52764 ± 0.00028	266.76684 ± 0.02200	0.03 ± 0.36	0.1 (0.0)	1.94 ± 0.81	2.4	176	*
1265 B	3.85734 ± 0.00018	89.94645 ± 0.00239	0.17 ± 0.19	0.9 (0.2)	0.48 ± 0.27	1.8	84	
1351 A	0.92601 ± 0.00004	44.45341 ± 0.00260	0.04 ± 0.04	0.9 (0.1)	0.23 ± 0.05	4.3	337	
1352 B	1.00963 ± 0.00010	127.06715 ± 0.00597	0.15 ± 0.04	3.3 (0.4)	0.85 ± 0.12	6.9	45	*
1366 B	19.28993 ± 0.00003	107.03045 ± 0.00010	0.03 ± 0.05	0.7 (0.2)	6.47 ± 0.04	177.0	25	*
1473 B	2.95155 ± 0.00023	213.65739 ± 0.00529	0.31 ± 0.33	1.0 (0.2)	1.13 ± 0.42	2.7	26	*
1489 B	4.00613 ± 0.00012	304.86254 ± 0.00164	0.15 ± 0.11	1.3 (0.3)	0.27 ± 0.15	1.9	173	*
1528 B	0.41254 ± 0.00025	257.23943 ± 0.04528	0.30 ± 0.38	0.8 (0.1)	1.03 ± 0.36	2.9	8.1	
1606 B	2.53255 ± 0.00002	135.41038 ± 0.00049	0.03 ± 0.03	1.1 (0.3)	1.30 ± 0.02	52.9	33	
1629 B	2.36028 ± 0.00058	290.06664 ± 0.01012	0.16 ± 0.48	0.3 (0.1)	1.60 ± 0.68	2.3	12	*
1654 B	1.04655 ± 0.00003	275.11209 ± 0.00245	0.10 ± 0.04	2.4 (0.4)	1.25 ± 0.04	31.4	32	
1699 B	1.68175 ± 0.00012	184.24940 ± 0.00519	0.21 ± 0.20	1.1 (0.2)	1.63 ± 0.19	8.5	33	*
1783 B	1.38720 ± 0.00004	232.54170 ± 0.00169	0.21 ± 0.20 0.10 ± 0.04	2.9 (0.3)	3.08 ± 0.06	55.9	48	*
1792 B	1.42859 ± 0.00010	252.54170 ± 0.00109 278.18400 ± 0.00720	0.10 ± 0.04 0.08 ± 0.22	0.4 (0.1)	5.00 ± 0.00 5.92 ± 0.16	37.7	46	*
1801 B	105.05013 ± 0.00010	21.96584 ± 0.000120	0.03 ± 0.02 0.03 ± 0.03	1.0 (0.4)	0.65 ± 0.03	25.0	639	~
1818 B	3.94032 ± 0.00021	299.14692 ± 0.00323	0.05 ± 0.05 0.10 ± 0.32	0.3 (0.2)	1.02 ± 0.56	1.8	56	*
1833 B	5.72184 ± 0.00035	$\frac{299.14092 \pm 0.00323}{115.90525 \pm 0.00259}$	0.10 ± 0.32 0.34 ± 0.45	0.8 (0.2)	1.02 ± 0.30 1.22 ± 0.45	2.7	45	~
1894 B	0.82305 ± 0.00009	42.11931 ± 0.00644	0.34 ± 0.43 0.18 ± 0.10	0.8 (0.3) 1.9 (0.2)	1.22 ± 0.43 0.15 ± 0.11	1.4	531	
1986 B	0.82503 ± 0.00009 2.33613 ± 0.00018	42.11931 ± 0.00044 94.29907 ± 0.00476	0.13 ± 0.10 0.47 ± 0.22	2.2 (0.2)	0.13 ± 0.11 0.43 ± 0.24	1.4	77	
2124 B	1.56047 ± 0.00009	0.32487 ± 0.00410	0.47 ± 0.22 0.00 ± 0.11	2.2 (0.2) 0.0 (0.0)	0.43 ± 0.24 0.51 ± 0.11	4.8	85	
2428 B	0.59262 ± 0.00028	0.32487 ± 0.00410 55.77712 ± 0.02471	0.00 ± 0.11 1.27 ± 0.30	0.0 (0.0) 4.2 (0.5)	0.31 ± 0.11 1.31 ± 0.43	4.8 3.0	85 45	Ŧ
								*
2428 C	4.24761 ± 0.00014 1.72151 + 0.00002	200.62646 ± 0.00218	0.59 ± 0.17	3.4(0.4)	0.82 ± 0.26	3.1	71 44	*
2430 B	1.73151 ± 0.00002	95.72976 ± 0.00093	0.06 ± 0.03	1.8(0.3)	0.86 ± 0.03	29.8	44	*
2444 A	9.97872 ± 0.00005	305.88685 ± 0.00029	0.45 ± 0.06	7.6 (1.1)	1.17 ± 0.06	18.8	177	*
2459 A	72.40278 ± 0.00002	276.13266 ± 0.00001	0.00 ± 0.02	0.2(0.0)	2.27 ± 0.02	114.6	80 05	
2471 B	4.34599 ± 0.00007	112.55176 ± 0.00078	0.14 ± 0.08	1.8 (0.4)	0.31 ± 0.08	4.0	95	*

TOI	ρ	PA	$\Delta \pi$	sig-	$\mu_{\rm rel}$	sig-	cpm-	not in
	[arcsec]	[°]	[mas]	$\Delta \pi$	[mas/yr]	$\mu_{\rm rel}$	index	WDS
2486 B	1.63306 ± 0.00008	242.28326 ± 0.00304	0.30 ± 0.11	2.8 (0.4)	3.67 ± 0.11	34.4	84	*
2486 C	23.83109 ± 0.00005	39.23375 ± 0.00011	0.00 ± 0.06	0.0 (0.0)	1.75 ± 0.06	27.5	177	
2496 A	4.24378 ± 0.00006	298.02372 ± 0.00090	0.37 ± 0.08	4.6 (0.4)	2.25 ± 0.08	27.0	12	*
2520 A	70.20569 ± 0.00002	269.53229 ± 0.00002	0.01 ± 0.02	0.6 (0.1)	0.53 ± 0.02	22.4	297	
2522 B	48.17147 ± 0.00020	254.87391 ± 0.00027	0.55 ± 0.27	2.1 (0.8)	0.60 ± 0.24	2.5	49	*
2534 B	2.33130 ± 0.00004	78.20014 ± 0.00125	0.00 ± 0.07	0.0 (0.0)	0.69 ± 0.06	11.4	9.8	*
2539 B	1.60893 ± 0.00011	272.16657 ± 0.00443	0.03 ± 0.14	0.2 (0.0)	0.69 ± 0.19	3.6	38	*
2571 B	15.64317 ± 0.00023	151.87502 ± 0.00072	0.39 ± 0.34	1.2 (0.1)	1.11 ± 0.30	3.7	38	*
2580 B	4.23441 ± 0.00002	48.89656 ± 0.00025	0.02 ± 0.03	0.5 (0.1)	0.30 ± 0.03	11.3	78	*
2587 B	8.87944 ± 0.00002	112.32204 ± 0.00013	0.04 ± 0.03	1.3 (0.3)	0.48 ± 0.03	16.7	140	
2598 A	16.08553 ± 0.00002	93.41044 ± 0.00008	0.04 ± 0.03	1.3 (0.2)	1.06 ± 0.03	36.4	126	
2603 B	5.53640 ± 0.00007	15.09077 ± 0.00081	0.26 ± 0.09	2.9 (0.4)	1.30 ± 0.07	19.8	55	*
2603 C	6.32084 ± 0.00042	7.02202 ± 0.00785	0.77 ± 0.26	2.9 (0.8)	1.56 ± 0.64	2.4	46	*
2606 B	12.39178 ± 0.00029	205.35618 ± 0.00134	0.37 ± 0.32	1.2 (0.2)	0.24 ± 0.35	0.7	135	*
2610 B	4.55051 ± 0.00011	249.39280 ± 0.00147	0.10 ± 0.13	0.8 (0.2)	0.07 ± 0.15	0.5	392	*
2614 B	1.79613 ± 0.00003	315.28780 ± 0.00104	0.19 ± 0.04	5.2 (0.5)	0.48 ± 0.04	11.5	51	*
2616 B	6.60322 ± 0.00009	281.83857 ± 0.00075	0.11 ± 0.09	1.2 (1.2)	1.16 ± 0.12	9.5	45	*
2673 B	1.06763 ± 0.00006	271.10913 ± 0.01124	0.67 ± 0.16	4.2 (0.9)	1.66 ± 0.12	14.1	67	*

TABLE 4 continued

TABLE 4 continued

CTOI	ρ	PA	$\Delta \pi$	sig-	$\mu_{ m rel}$	sig-	cpm-	not in
	[arcsec]	[°]	[mas]	$\Delta\pi$	[mas/yr]	$\mu_{\rm rel}$	index	WDS
10697190 B	8.58586 ± 0.00001	262.32119 ± 0.00009	0.02 ± 0.02	0.8 (0.1)	1.83 ± 0.02	121.5	109	
24795168 B	6.66179 ± 0.00002	114.27036 ± 0.00016	0.04 ± 0.03	1.6 (0.3)	1.15 ± 0.02	52.2	140	\star
26493474 B	10.55666 ± 0.00196	326.18137 ± 0.00953	5.43 ± 2.58	2.1 (1.1)	1.78 ± 2.02	0.9	16	\star
28799599 B	7.78799 ± 0.00003	58.65316 ± 0.00017	0.00 ± 0.04	0.0 (0.0)	0.20 ± 0.04	5.1	165	\star
29953537 B	1.87013 ± 0.00006	20.22476 ± 0.00180	0.21 ± 0.07	3.0 (0.4)	2.45 ± 0.08	31.3	125	
37692356 B	3.54759 ± 0.00021	115.96436 ± 0.00265	0.07 ± 0.27	0.3 (0.1)	1.10 ± 0.28	3.9	41	\star
47625466 B	6.93147 ± 0.00013	80.12412 ± 0.00113	0.14 ± 0.14	1.0 (0.2)	1.17 ± 0.18	6.6	69	\star
49043968 B	4.24562 ± 0.00003	277.69634 ± 0.00051	0.02 ± 0.05	0.5 (0.2)	0.87 ± 0.05	17.8	113	*
51947865 B	2.50881 ± 0.00008	183.44253 ± 0.00256	0.52 ± 0.12	4.4 (0.6)	1.95 ± 0.10	20.1	15	
53682439 B	5.83662 ± 0.00006	319.31515 ± 0.00054	0.00 ± 0.08	0.1 (0.0)	1.21 ± 0.07	17.2	8.2	\star
56099207 B	2.60694 ± 0.00009	106.79274 ± 0.00159	0.88 ± 0.10	8.5 (1.1)	16.58 ± 0.12	135.4	7.8	*
59942318 A	94.31249 ± 0.00005	357.81924 ± 0.00003	0.27 ± 0.06	4.3 (0.6)	5.12 ± 0.07	72.5	93	
60111182 B	62.29159 ± 0.00006	323.11492 ± 0.00006	1.30 ± 0.09	14.4 (1.8)	0.40 ± 0.10	4.2	374	
71295401 B	9.53161 ± 0.00002	300.07336 ± 0.00017	0.01 ± 0.04	0.3 (0.0)	0.90 ± 0.04	24.9	19	*
74274839 B	4.56139 ± 0.00073	134.55490 ± 0.00914	1.37 ± 0.89	1.5 (0.5)	0.95 ± 1.15	0.8	16	*
85371626 B	12.75398 ± 0.00004	0.59925 ± 0.00021	0.08 ± 0.07	1.2 (0.5)	0.68 ± 0.06	11.4	276	*
97975207 B	2.18625 ± 0.00007	237.79515 ± 0.00170	0.12 ± 0.09	1.4 (0.2)	0.42 ± 0.07	5.9	62	*
121636363 B	38.26178 ± 0.00005	223.50763 ± 0.00008	0.04 ± 0.08	0.5 (0.3)	0.32 ± 0.07	4.8	217	*
121724183 B	9.83427 ± 0.00005	35.71304 ± 0.00028	0.03 ± 0.06	0.5 (0.2)	1.19 ± 0.06	18.8	64	*
147855066 A	1.12996 ± 0.00006	60.10960 ± 0.00359	0.09 ± 0.07	1.4 (0.2)	1.07 ± 0.08	13.2	15	
161478895 A	3.14140 ± 0.00006	143.89302 ± 0.00103	0.09 ± 0.06	1.5 (0.3)	1.41 ± 0.07	19.2	49	*
165110772 B	7.00774 ± 0.00010	266.88142 ± 0.00081	0.47 ± 0.14	3.3 (0.5)	0.95 ± 0.12	7.8	88	*
168903062 B	8.01274 ± 0.00021	231.72531 ± 0.00162	0.20 ± 0.27	0.8 (0.2)	1.03 ± 0.36	2.8	38	*
186941307 B	8.27975 ± 0.00005	134.23841 ± 0.00032	0.05 ± 0.05	0.9 (0.2)	0.66 ± 0.07	9.7	294	*

21

TABLE 4 continued

CTOI	ρ	PA	$\Delta \pi$	sig-	$\mu_{\rm rel}$	sig-	срт-	not in
	[arcsec]	[°]	[mas]	$\Delta\pi$	[mas/yr]	$\mu_{\rm rel}$	index	WDS
193754373 B	6.93115 ± 0.00019	356.73276 ± 0.00138	0.10 ± 0.20	0.5 (0.2)	0.25 ± 0.23	1.1	107	*
202152389 B	6.29959 ± 0.00002	220.48457 ± 0.00017	0.12 ± 0.04	3.3 (0.5)	1.83 ± 0.03	62.6	26	
202425357 B	12.68851 ± 0.00003	247.33135 ± 0.00012	0.15 ± 0.03	5.4 (0.6)	0.15 ± 0.03	4.6	225	*
235072851 B	3.75671 ± 0.00020	268.16361 ± 0.00392	0.14 ± 0.24	0.6 (0.1)	0.49 ± 0.37	1.3	52	*
240101705 B	46.86926 ± 0.00002	183.27788 ± 0.00002	0.01 ± 0.02	0.3 (0.1)	0.72 ± 0.02	31.0	170	
252908198 B	6.08826 ± 0.00004	284.17713 ± 0.00039	0.10 ± 0.07	1.6 (0.2)	1.29 ± 0.04	34.6	38	*
253553257 B	15.48076 ± 0.00016	164.73104 ± 0.00063	0.39 ± 0.18	2.1 (0.4)	0.09 ± 0.19	0.5	1161	*
253928535 B	2.88099 ± 0.00013	144.71791 ± 0.00276	0.15 ± 0.18	0.9 (0.6)	1.91 ± 0.15	12.9	21	*
265465927 B	4.61052 ± 0.00003	267.44783 ± 0.00049	0.01 ± 0.06	0.1 (0.1)	0.25 ± 0.05	4.9	67	*
274150793 A	141.05049 ± 0.00002	253.28009 ± 0.00001	0.04 ± 0.04	1.3 (0.3)	1.45 ± 0.03	50.6	50	
274150793 C	145.32227 ± 0.00005	253.22045 ± 0.00002	0.05 ± 0.07	0.8 (0.1)	3.27 ± 0.05	62.5	24	
278784173 B	1.37461 ± 0.00006	83.22174 ± 0.00273	0.18 ± 0.10	1.7 (0.3)	5.55 ± 0.08	66.9	33	*
279947414 B	1.74266 ± 0.00040	41.46992 ± 0.01178	0.80 ± 0.16	4.9 (1.2)	3.30 ± 0.59	5.6	12	*
285233653 A	8.92288 ± 0.00004	2.25318 ± 0.00024	0.34 ± 0.06	5.7 (0.6)	3.90 ± 0.05	73.0	15	
296863792 B	2.03919 ± 0.00002	266.10441 ± 0.00057	0.07 ± 0.02	3.1 (0.4)	0.96 ± 0.02	39.1	71	
312395707 B	12.32861 ± 0.00101	148.07103 ± 0.00437	0.44 ± 1.17	0.4 (0.4)	1.76 ± 1.52	1.2	34	*
332860211 B	18.93158 ± 0.00010	192.21415 ± 0.00034	0.27 ± 0.15	1.8 (1.6)	0.69 ± 0.13	5.4	68	*
349647697 B	2.24545 ± 0.00020	23.03549 ± 0.00441	0.09 ± 0.16	0.6 (0.1)	0.92 ± 0.26	3.5	18	*
360816296 B	3.52290 ± 0.00002	235.33902 ± 0.00031	0.00 ± 0.02	0.1 (0.0)	1.66 ± 0.02	69.9	62	
360816296 C	32.64454 ± 0.00014	218.62180 ± 0.00024	0.05 ± 0.16	0.3 (0.1)	1.44 ± 0.17	8.7	71	*
388431740 A	5.19634 ± 0.00001	48.12689 ± 0.00016	0.01 ± 0.02	0.6 (0.1)	2.25 ± 0.02	116.5	18	
400432230 B	9.68258 ± 0.00001	187.37463 ± 0.00007	0.03 ± 0.01	2.0 (0.3)	0.05 ± 0.02	2.8	621	
415399713 B	2.55160 ± 0.00003	309.95654 ± 0.00060	0.05 ± 0.04	1.3 (0.3)	1.75 ± 0.04	39.6	46	*
438727861 B	2.07378 ± 0.00018	58.06764 ± 0.00546	0.43 ± 0.30	1.4 (0.7)	1.19 ± 0.28	4.3	19	*
444335503 B	4.23239 ± 0.00005	164.78494 ± 0.00068	0.08 ± 0.07	1.1 (0.1)	35.35 ± 0.07	529.8	8.5	*
453060368 B	3.35598 ± 0.00010	249.45591 ± 0.00133	0.69 ± 0.12	5.8 (1.3)	1.54 ± 0.11	13.9	40	*
462206806 B	27.21211 ± 0.00011	92.21603 ± 0.00022	0.14 ± 0.13	1.1 (0.3)	0.61 ± 0.15	4.2	24	*

TABLE 5 This table lists the equatorial coordinates (α , δ for epoch 2016.0) of all detected co-moving companions (sorted by their identifiers) together with their derived absolute G-band magnitudes $M_{\rm G}$, projected separations, masses, and effective temperatures $T_{\rm eff}$. The flags for all companions, as defined in the text, are listed in the last column of this table.

TOI	α	δ	M _G	sep	mass	$T_{\rm eff}$	Flags
	[°]	[°]	[mag]	[au]	$[M_{\odot}]$	[K]	
131 B	353.83506929120	-64.55635823733	$10.69^{+0.13}_{-0.10}$	1281	$0.34^{+0.01}_{-0.01}$	3176^{+30}_{-9}	PRI BPRP
165 B	88.88499991326	-57.29093374265	$4.16^{+0.02}_{-0.11}$	509	$1.01^{+0.10}_{-0.11}$	6155_{-334}^{+394}	PRI BPRP
179 B	44.26056651327	-56.21612436983	$6.63^{+0.16}_{-0.16}$	3376	$0.72^{+0.02}_{-0.02}$	4547^{+95}_{-85}	inter BPRP
179 C	44.26046085252	-56.21636623578	$7.17^{+0.16}_{-0.16}$	3410	$0.68^{+0.01}_{-0.01}$	4245_{-58}^{+62}	inter BPRP
182 B	353.29421136762	-35.46173134111	$5.96^{+0.26}_{-0.15}$	946	$0.78^{+0.03}_{-0.05}$	5085^{+189}_{-159}	PRI BPRP
187 A	94.61959780033	-56.99993686376	$1.28^{+0.07}_{-0.11}$	9037	$2.03^{+0.21}_{-0.21}$	9480^{+767}_{-563}	PRI BPRP
235 B	46.19722330546	-73.39628155378	$5.37_{-0.14}^{+0.14}$	114	$0.90^{+0.02}_{-0.01}$	5365^{+61}_{-72}	inter
245 B	345.77865579481	-33.50056966904	$5.03^{+0.01}_{-0.25}$	203	$0.95^{+0.04}_{-0.08}$	5585^{+114}_{-72}	SHC2 BPRP
341 B	355.84510024227	-23.99726252657	$10.12_{-0.12}^{+0.10}$	1160	$0.36^{+0.01}_{-0.01}$	3416_{-20}^{+19}	inter BPRP
347 B	354.49047179318	-36.57127444656	$10.40^{+0.09}_{-0.13}$	808	$0.31_{-0.07}^{+0.07}$	$3375^{+1\overline{38}}_{-150}$	SHC2

TOI	α	δ	$M_{ m G}$	sep	mass	$T_{\rm eff}$	Flags
	[°]	[°]	[mag]	[au]	$[M_{\odot}]$	[K]	
349 A	12.27418412190	-52.04659320806	$3.13^{+0.25}_{-0.25}$	191	$1.37^{+0.09}_{-0.07}$	6648^{+183}_{-178}	inter BPRP
388 B	29.26413909749	0.76045392057	$11.01^{+0.27}_{-0.27}$	2261		. 122	BPRP WD
415 B	62.61696435483	-45.89824169421	$7.18^{+0.47}_{-0.26}$	846	$0.68^{+0.02}_{-0.04}$	4242^{+132}_{-194}	inter BPRP
570 B	136.95643697743	-51.86742847268	$10.54_{-0.23}^{+0.16}$	409	$\begin{array}{c} 0.68\substack{+0.02\\-0.04}\\ 0.31\substack{+0.03\\-0.02} \end{array}$	3334_{-31}^{+45}	inter
580 B	123.10664077511	-46.10840612639	$5.77^{+0.12}_{-0.06}$	1647	$\begin{array}{c} 0.31 \\ -0.02 \\ 0.83 \\ +0.01 \\ -0.02 \end{array}$	5123^{+23}_{-67}	inter BPRP
611 C	122.03508939682	-28.06623378294	$11.85_{-0.14}^{+0.14}$	231	$\begin{array}{c} 0.83\substack{+0.01\\-0.02}\\ 0.19\substack{+0.01\\-0.01} \end{array}$	3133^{+17}_{17}	inter BPRP
612 B	110.88254883642	-37.83555468005	$7.57^{+0.14}_{-0.23}$	596	$\begin{array}{c} 0.19^{+0.01}_{-0.01} \\ 0.63^{+0.11}_{-0.07} \end{array}$	4185_{-282}^{-17}	SHC2
621 B	134.71859304509	-43.45225193339	$8.56_{-0.27}^{+0.15}$	376	$0.51_{-0.05}^{+0.07}$	4185_{-282}^{+173} 3817_{-151}^{+173}	SHC2
642 B	104.05553703498	-20.05263759776		399			noGmag
649 B	102.22325179038	-13.52774915751	$4.73^{+0.02}_{-0.15}$	1148	$0.97\substack{+0.07\\-0.06}$	5763^{+150}_{-241}	SHC2 BPRP
703 B	57.99930995582	-59.88273153137	$10.53^{+0.09}_{-0.17}$	171	$0.34^{+0.04}_{-0.05}$	$22 < 1 \pm 143$	SHC2
728 B	146.89124208875	-7.33048114979	$6.52^{+0.08}_{-0.13}$	375	$0.70^{+0.05}_{-0.05}$	3261_{-128}^{+143} 4747_{-56}^{+159}	SHC2 BPRP
749 B	187.78236081207	-23.77359704465	$11.35^{+0.05}_{-0.64}$	297	$0.21^{+0.13}_{-0.07}$	3173^{+288}_{-281}	
772 B	190.19157436409	-21.87341271548	$11.72^{+0.03}_{-0.20}$	320	a = a + 0.02	$3149^{+4/}$	inter BPRP
862 B	124.29946071576	-65.65696644457	$2.90^{+0.06}$	185	$\begin{array}{c} 0.20^{+0.02}_{-0.01} \\ 1.46^{+0.01}_{-0.01} \end{array}$	6813_{-42}^{-4}	inter BPRP
911 B	262.33478130734	-38.64570568968	770+0.26	139	0.00+0.03	4016+128	inter
940 B	77.40410235806	-5.67144606728	$7 47 \pm 0.28$	445	$\begin{array}{c} 0.62^{+0.03}_{-0.03} \\ 0.65^{+0.02}_{-0.03} \end{array}$	1126+87	inter BPRP
947 B	78.31935016714	4.81008334518	$5.25^{+0.28}_{-0.17}$	767	$0.83_{-0.06}^{-0.05}$	4130_{-148} 5717_{-196}^{+162}	SHC2 BPRP
954 B	61.94160784669	-25.20839105430	$9.98^{+0.26}_{-0.26}$	558	$0.38^{+0.02}_{-0.03}$	3437^{+27}_{44}	inter BPRP
993 B	113.95986418433	-15.50013451953	9 47+0.33	1476	0.40 ± 0.02	3517_{-61}^{-44}	inter BPRP
1009 B	111.66935128222	-24.46151764395	$10.32^{+0.14}_{-0.15}$	3015	$\begin{array}{c} 0.42\substack{+0.02\\-0.03}\\ 0.34\substack{+0.02\\-0.02}\end{array}$	3377_{-27}^{-61}	inter BPRP
1059 B	269.71759571320	-60.92204246905	$15.07^{+0.13}$	604	$0.09^{+0.01}$	2644_{80}^{-27}	inter BPRP
1069 B	289.47853844957	-32.86133200505	$9.54^{+0.34}$	955	0.41 ± 0.02	3501^{+43}_{-52}	inter BPRP
1114 B	302.14842745483	-71.55245957874	$2.16^{+0.04}$	187	1.70 ± 0.02	7805^{+60}	inter BPRP
1140 B	264.96043632429	56.07866782395	$12.02^{+0.17}$	301	$0.19^{+0.08}$	3075^{+153}	SHC2
1142 B	290.70905905273	56.61510980402	-0.25	298	-0.06	-126	noGmag
1162 B	305.28975009272	41.46209540783	$4.00^{+0.02}_{-0.52}$	497	$1.00^{+0.32}_{-0.15}$	6058^{+829}_{-488}	BPRP
1163 B	294.09220336972	19.63906767984	$6.23^{+0.08}$	411	$1.00_{-0.15}^{+0.22}$ $0.73_{-0.18}^{+0.21}$	5006 ⁺⁹³⁹	
1179 B	187.05545231481	67.23945948793	$1043^{+0.10}$	189	$0.32^{+0.01}_{-0.01}$	3356^{+14}	inter BPRP
1189 B	292.22303442086	24.20138572376	$3.76^{+0.26}_{-0.07}$	268	$1.20^{+0.07}_{-0.05}$	6238^{+152}	inter BPRP
1211 B	31.17921664364	-73.12729389724	$1142^{+0.07}$	263	$0.22^{+0.03}$	3185^{+14}	inter
1261 B	268.01552575909	53.73104319669	$7.71^{+0.09}_{-0.12}$	336	$0.62^{+0.01}_{-0.01}$	4009^{+78}_{-32}	inter
1262 B	180.72487355783	74.06098124963	-0.12	142	-0.01	-32	noGmag
1265 B	292.24878655971	47.96954506560	$9.84^{+0.39}_{-0.29}$	1286	$0.39^{+0.03}_{-0.04}$	3452_{-57}^{+46}	inter BPRP
1351 A	286.74710369454	71.71237719390	$9.84_{-0.29}^{+0.03}$ $3.41_{-0.03}^{+0.03}$	206	1.20+0.01	6450^{+20}_{-20}	inter BPRP
1352 B	334.73902687533	61.14882081180	$4.24^{+0.25}_{-0.25}$	366	$1.29_{-0.01}$ $1.07_{-0.05}^{+0.08}$ $0.30_{-0.01}^{+0.01}$	5969 ⁺¹⁵⁴	inter
1366 B	337.69351267769	40.00218717137		2256	$0.30^{+0.01}$	3177^{+6}_{-48}	PRI BPRP
1473 B	15.59757200564	37.18475550319	$11.25^{+0.03}$	200	-20.01	3205_{-4}^{-48}	inter
1489 B	261.19793660605	61.42416050016	$0 1 = \pm 0.09$	1636	- · · · 0 01	a a a b 17	inter BPRP
1528 B	13.22184698736	60.89165033658		390	-1070	. 1000	inter BPRP
1528 B 1606 B	56.66083850915	27.47101901838	a ca 10.25	353	0.20	10118^{+1908}_{-1385} 6365^{+732}_{-438}	BPRP
1629 B	224.87195774670	46.96032344423	10001049	1038	a = -10.05		
1629 В 1654 В	287.66582723908	40.90032344423 66.76810568610	$10.09^{+0.49}_{-0.55}$ $3.87^{+0.03}_{-0.03}$	306	$1 10 \pm 0.01$	3422_{-96}^{+79} 6193_{-13}^{+13}	inter
			$5.87_{-0.03}$ $10.37_{-0.09}^{+0.12}$		$\begin{array}{c} 1.18 \substack{+0.01 \\ -0.01} \\ 0.33 \substack{+0.01 \\ -0.01} \end{array}$	3368^{+18}_{-23}	inter BPRP
1699 B	125.18869417710	46.20313489819		348	$0.33^{+0.01}_{-0.01}$	3308_{-23}^{-23}	inter
1783 B	287.68031625991	64.15343787214	$7.64^{+0.08}_{-0.13}$	124	$0.63^{+0.01}_{-0.01}$	$4055^{+\overline{67}}_{-52}$	inter
1792 B	151.71943969302	45.88337804719	$8.92^{+0.04}_{-0.21}$	98	$0.48^{+0.03}_{-0.01}$	3635_{-10}^{+57}	inter

TOI	α	δ	$M_{ m G}$	sep	mass	$T_{\rm eff}$	Flags
	[°]	[°]	[mag]	[au]	$[M_{\odot}]$	[K]	
1801 B	175.58742990597	23.05410164146	$10.29^{+0.30}_{-0.32}$	3245	$0.34_{-0.04}^{+0.04}$	3383^{+55}_{-59}	inter BPRP
1818 B	193.13001383321	34.90155855599	$10.22^{+0.31}_{-0.23}$	1613	$0.35^{+0.03}_{-0.04}$	3397^{+39}_{-60}	inter BPRP
1833 B	205.45567380379	-0.12886901073	$11.06_{-0.3}^{+0.29}$	1436	$0.25_{-0.03}^{+0.04}$	3236_{-43}^{+55}	inter BPRP
1894 B	100.79935980837	-78.28092248320	$4.03_{-0.07}^{+0.07}$	255	$\begin{array}{c} 0.25\substack{+0.04\\-0.03}\\ 1.15\substack{+0.02\\-0.02}\end{array}$	5236_{-43}^{+00} 6098_{-44}^{+44}	inter BPRP
1986 B	144.02479781428	-51.74469698540	$4.03_{-0.07}$ $3.89_{-0.43}^{+0.23}$	1128	$1.03^{+0.32}_{-0.16}$	6115_{-474}^{+851}	
2124 B	268.30433812030	37.21217019036	$8.76^{+0.41}_{-0.24}$	793	$0.48^{+0.18}_{-0.16}$	$3797_{-437}^{+\overline{8}5\overline{3}}$	
2428 B	53.83269302907	3.02841816061	$5.21^{+0.10}_{-0.10}$	167	$0.92^{+0.02}_{-0.02}$	5434_{-41}^{+41}	inter BPRP
2428 C	53.83214049869	3.02722132096	$8.44_{-0.1}^{+0.10}$	1195	$0.50^{+0.01}_{-0.01}$	3995^{+2}_{-75}	SHC2 BPRP
2430 B	46.55926526821	-9.81009915833	$4.76_{-0.45}^{+0.34}$	502	$0.94_{-0.11}^{+0.10}$	5772_{-298}^{-711}	SHC2
2444 A	42.26145001376	-16.55764371743	$6.14_{-0.13}^{+0.12}$	1925	$0.77_{-0.04}^{+0.03}$	4939_{-156}^{+245}	PRI BPRP
2459 A	82.11748041935	-39.37089466015	$5.85_{-0.10}^{+0.14}$	2653	$0.77_{-0.04}^{+0.03}$	5245^{+242}_{-217}	PRI BPRP
2471 B	66.51594898651	-12.51214237210	$7.87_{-0.25}^{+0.25}$	2062	$0.61_{-0.03}^{+0.03}$	5245_{-217}^{+242} 3963_{-88}^{+105}	inter BPRP
2486 B	59.85169681654	-36.47623340570	$11.97_{-0.34}^{+0.44}$	157	$0.17_{-0.06}^{-0.05}$	3963_{-88}^{+105} 3053_{-293}^{+249}	
2486 C	59.85740294934	-36.47089495211	$11.62_{-0.34}^{+0.44}$	2292			BPRP WD
2496 A	91.19491836884	-32.57964106925	$8.00^{+0.38}_{-0.50}$	832	$0.65^{+0.04}_{-0.01}$	3619^{+99}_{-96}	PRI BPRP
2520 A	106.82155675599	-11.43692752563	$5.34_{-0.12}^{+0.07}$	6120	$0.85^{+0.05}_{-0.05}$	5526^{+224}_{-219}	PRI BPRP
2522 B	107.10529860449	-12.15135925263	$5.34_{-0.12}^{+0.07}$ $14.19_{-0.23}^{+0.02}$	4079	$0.10^{+0.01}_{-0.01}$	2819_{-3}^{+30}	inter BPRP
2534 B	338.64579625642	-57.57029222136	$7.47^{+0.19}_{-0.13}$	924	$0.65^{+0.01}_{-0.02}$	4136_{-95}^{+47}	inter BPRP
2539 B	93.03792254274	-30.78791617267	$9.61^{+0.13}_{-0.36}$	617	$\begin{array}{c} 0.03 \\ -0.02 \\ 0.39 \\ +0.18 \\ -0.13 \end{array}$	3548^{+551}_{-330}	
2571 B	333.59533258084	32.48628418984	$9.61_{-0.36}^{+0.13}$ $6.16_{-0.29}^{+0.29}$	5701	$\begin{array}{c} 0.39^{+0.00}_{-0.13} \\ 0.73^{+0.04}_{-0.04} \end{array}$	5012^{+176}_{-89}	PRI BPRP
2580 B	62.20149017094	67.11729899564	$6.01^{+0.26}_{-0.24}$	1604	$0.75^{+0.05}_{-0.02}$	5092^{+149}_{-163}	SHC2 PRI BPRP
2587 B	115.93399563272	-1.07427328146	$5.69^{+0.03}_{-0.33}$	3334	$0.83_{-0.05}^{-0.02}$	5208^{+221}_{-155}	PRI BPRP
2598 A	91.23822338179	-1.13452279993	$2.53_{-0.38}^{+0.30}$	1735	$0.83_{-0.05}$ $1.42_{-0.17}^{+0.18}$	7060^{+629}_{-591}	PRI BPRP
2603 B	142.56709732108	-18.84157906921	$8.74_{-0.32}^{+0.05}$	1299	$0.49^{+0.01}_{-0.01}$	3746^{+25}_{-50}	PRI BPRP
2603 C	142.56690106225	-18.84132130472	$11.83_{-0.48}^{+0.06}$	1483	$0.20^{+0.01}_{-0.01}$	3135^{+58}_{-7}	inter
2606 B	132.29840833838	-60.33809171356	$10.99_{-0.06}^{+0.11}$	5558	$0.26^{+0.01}_{-0.01}$	3249_{-19}^{-11}	inter BPRP
2610 B	118.04812105221	-48.49904155489	$10.21_{-0.22}^{+0.22}$	1400	$0.35_{-0.03}^{+0.02}$	3399_{-43}^{-19}	inter BPRP
2614 B	17.19359374637	-78.17276461413	$10.21_{-0.22}^{+0.22}$ $4.93_{-0.48}^{+0.46}$	785	$0.87^{+0.25}_{-0.18}$	5705_{-869}^{-45}	
2616 B	34.55801079554	-64.80645748515	$9.75^{+0.02}_{-0.09}$	2670	$0.33_{-0.01}^{+0.02}$	3637^{+25}_{-38}	BPRP
2673 B	130.93184338221	-26.98081985175	$7.39_{-0.15}^{+0.14}$	106	$0.66^{+0.01}_{-0.01}$	3637_{-38}^{+5} 4165_{-51}^{+55}	inter

TABLE 5 continued

CTOI	α	δ	$M_{ m G}$	sep	mass	$T_{\rm eff}$	Flags
	[°]	[°]	[mag]	[au]	$[M_{\odot}]$	[K]	
10697190 B	29.02529072764	60.58044048564	$4.38^{+0.08}_{-0.18}$	1004	$1.00^{+0.10}_{-0.09}$	5985^{+316}_{-261}	PRI BPRP
24795168 B	350.17139236629	48.76358287262	$8.78^{+0.03}_{-0.24}$	853	$0.50^{+0.03}_{-0.01}$	3696^{+30}_{-124}	PRI BPRP
26493474 B	291.78794622807	48.79897893579	$12.98^{+0.21}_{-0.18}$	2692	$0.14^{+0.01}_{-0.01}$	2983^{+26}_{-30}	inter BPRP
28799599 B	68.48143488103	47.82965538390	$3.81^{+0.33}_{-0.33}$	2522	$1.10^{+0.15}_{-0.11}$	6085_{-433}^{+643}	PRI BPRP
29953537 B	133.64200019216	-45.48336249883	$10.51_{-0.10}^{+0.07}$	254	$0.30_{-0.11}^{+0.15}$	$3355^{+\overline{306}}_{-292}$	
37692356 B	135.74586059043	-25.88114465867	$11.74^{+0.16}_{-0.13}$	932	$0.20^{+0.01}_{-0.01}$	3146^{+16}_{-19}	inter BPRP
47625466 B	278.89975451279	52.88168066125	$11.75_{-0.10}^{+0.03}$	1542	$0.20^{+0.01}_{-0.01}$	3145_{-4}^{+12}	inter BPRP
49043968 B	164.34778281210	-29.99696475972	$7.67^{+0.12}_{-0.12}$	1604	$\begin{array}{c} 0.20_{-0.01} \\ 0.60_{-0.01}^{+0.01} \end{array}$	4159_{-2}^{+48}	SHC2 BPRP
51947865 B	138.75718946115	-20.12097815661	$3.46^{+0.10}_{-0.09}$	100	$1 1 4 \pm 0.39$	6265+1129	
53682439 B	103.30931791604	-27.17790114387	$8.43^{+0.05}_{-0.05}$	2892	$1.14_{-0.19}$ $0.60_{-0.05}^{+0.01}$	3403_{-11}^{+8}	BPRP
56099207 B	70.32830696603	-6.52422660267	$10.11_{-0.12}^{+0.03}$	241	$0.34_{-0.14}^{-0.03}$	3436_{-285}^{-11}	

| 25

CTOI	α	δ	$M_{ m G}$	sep	mass	$T_{\rm eff}$	Flags
	[°]	[°]	[mag]	[au]	$[M_{\odot}]$	[K]	
59942318 A	105.82128764500	12.45955008804	$\begin{array}{r} 6.68\substack{+0.14\\-0.18}\\7.48\substack{+0.24\\-0.35}\end{array}$	7492	$0.70^{+0.05}_{-0.01}$	4613^{+151}_{-160}	PRI BPRP
50111182 B	333.77408533651	-30.51317412167	$7.48^{+0.24}_{-0.35}$	9145	$\begin{array}{c} 0.70^{+0.05}_{-0.01} \\ 0.65^{+0.01}_{-0.01} \end{array}$	4613^{+151}_{-160} 4155^{+132}_{-96}	PRI BPRP
71295401 B	114.33567355753	67.53511372737	$7.48_{-0.35}^{+0.24}$ $8.02_{-0.35}^{+0.11}$	2382	$0.60^{+0.01}_{-0.01}$	3905_{-19}^{+21}	PRI BPRP
74274839 B	137.26280198184	-44.69534817293	10.77 ± 0.07	1515	$0.1 = \pm 0.01$	3014_{-10}^{+16}	inter BPR
35371626 B	52.93514038996	69.95870433075	$12.77_{-0.11}^{-0.11}$ $12.28_{-0.17}^{+0.09}$	998	$\begin{array}{c} 0.15_{-0.01} \\ 0.17_{-0.01}^{+0.01} \end{array}$	3081^{+21}_{-11}	inter BPR
97975207 B	199.85318155838	-29.59814243033	$7.88^{+0.04}_{-0.21}$	417	$0.55^{+0.05}_{-0.04}$	4100^{+171}_{-241}	BPRP
121636363 B	70.21672265027	-23.75531388677	$11.54_{-0.11}^{+0.07}$	6081	$0.23_{-0.04}^{+0.01}$	3079_{-10}^{+21}	BPRP
121724183 B	226.11099422600	-36.28310326885	$8.71^{+0.20}_{-0.18}$	1652	$0.49^{+0.01}$	a = 1 a 1 26	PRI BPRF
147855066 A	98.84193975439	-38.80878400949	$1.32_{-0.69}^{+0.44}$	221	$1.99_{-0.11}^{+0.01}$	$3748^{+20}_{-45} \\ 8868^{+1505}_{-374}$	inter BPF
161478895 A	73.30335336527	-44.39437979043	$10.62_{-0.32}^{+0.08}$	279		574	BPRP WD
165110772 B	323.00895983278	-37.76999790264	$10 - 70 \pm 0.08$	1281	$0.31^{+0.03}_{-0.01}$	3336^{+53}_{-16}	inter BPR
168903062 B	65.60220054066	-35.08810578380	$10.53^{+0.08}_{-0.27}$ $11.92^{+0.10}_{-0.11}$	2529	$0.19^{+0.01}_{-0.01}$	3124_{-12}^{-10}	inter BPF
186941307 B	33.78113704614	39.39000782682		792	0.20+0.01	2201+58	PRI BPRF
193754373 B	306.42192346639	45.97295089023	10.00 ± 0.10	3363	0.24 ± 0.03	3301_{-15}^{-15} 3381_{-45}^{+45}	inter BPR
202152389 B	4.58788654645	49.50835869542	$458^{+0.13}$	826	$\begin{array}{c} 0.34^{+0.03}_{-0.03} \\ 0.90^{+0.09}_{-0.06} \end{array}$	5979_{-289}^{-45}	PRI BPRF
202425357 B	226.10030293842	60.53487423271	$6.46^{+0.12}_{-0.10}$	4951	$0.75_{-0.02}^{+0.05}$	$4687^{+\overline{1}62}$	PRI BPRF
235072851 B	86.14264228240	-45.26848903193	$11 \ 14^{+0.02}$	1576	$0.24^{+0.01}_{-0.01}$	3222^{+4}_{-58}	inter BPF
240101705 B	100.79191934663	35.51910846590	$5.88^{+0.02}$	5748	$0.80^{+0.01}_{-0.02}$	$5098^{+\overline{200}}$	PRI BPRF
252908198 B	104.49042753623	52.55115098795	$888^{+0.05}$	933	$0.50^{+0.03}_{-0.01}$	3656_{-145}^{-145} 3666_{-54}^{+78}	PRI BPRF
253553257 B	280.78986578682	-40.24865487043	$1158^{+0.1}$	3284	$0.21^{+0.01}_{-0.01}$	3165_{-12}^{-34}	inter BPF
253928535 B	338.50560901464	-30.60565147480	$11.18^{+0.20}$	519	$0.23^{+0.01}$	3215^{+21}	inter BPF
265465927 B	320.91371953514	-62.92386181673	= -0.12	2059	$0.55^{+0.01}_{-0.03}$	4264^{+442}	BPRP
274150793 A	53.79235939102	5.71385507558	$7.78^{+0.00}_{-0.24}$ $3.33^{+0.22}_{-0.22}$	8732	$1.09^{+0.17}$	6315^{+401}_{-369}	PRI BPRF
274150793 C	53.79122945031	5.71347345769	$11.01^{+0.07}$	8997	$0.25^{+0.14}$	3249^{+282}	
278784173 B	335.73081890385	-37.52739581230	$1115^{+0.13}$	47	$0.24^{+0.02}$	3221^{+23}	inter
279947414 B	39.43164905049	80.26774459975	$11.34^{+0.09}$	356	0.21 ± 0.14	3173^{+302}_{-19}	
285233653 A	12.41491877584	60.75898561374	-0.1/	1085	$1.51^{+0.18}$	6774_{-423}^{-289}	PRI BPRF
296863792 B	141.82262739984	-50.35669085086	$2.08_{-0.11}^{+0.10}$ $2.16_{-0.42}^{+0.42}$	693	$1.56^{+0.26}$	7340^{+1127}	PRI BPRF
312395707 B	313.52240069821	48.83056264847	$14.09^{+0.03}$	2718	$0.11^{+0.01}_{-0.01}$	2832^{+28}_{-1046}	inter BPF
332860211 B	84.62494009330	-9.84267232960	-0.21	7483	-0.01	3254^{+76}_{-74}	SHC2 BPR
349647697 B	112.15578388464	-64.63595489989	$9.70_{-0.20}^{+0.20}$ $9.38_{-0.38}^{+0.30}$	378	$\begin{array}{c} 0.45^{+0.05}_{-0.17} \\ 0.43^{+0.08}_{-0.07} \end{array}$	3575^{+134}	SHC2
360816296 B	190.94673471479	-76.69666815977		984	0.95+0.09	5742^{+287}_{-228}	PRI BPRF
360816296 C	190.92562995224	-76.70319623915	0.08+0.24	9119	$0.38^{+0.01}$	2 4 2 7 + 17	inter BPF
388431740 A	355.05790452083	78.72174529968	$4.22^{+0.07}_{-0.15}$	962	$0.38_{-0.03}^{+0.01}$ $1.03_{-0.10}^{+0.06}$	5437_{-41}^{-41} 6223_{-273}^{+352}	PRI BPRF
400432230 B	295.38708444765	56.21513543548	$3.92_{-0.09}^{+0.15}$	4692	$1.03_{-0.10}$ $1.07_{-0.12}^{+0.12}$	6262_{-273}^{-273} 6262_{-337}^{+378}	PRI BPRF
415399713 B	62.85256086985	10.27766120682	6 36 ^{+0.06}	370	$0.72^{+0.03}$	4004±07	SHC2 BPR
438727861 B	201.45554821429	-53.25522890294	$11.12^{+0.02}$	526	0.25 ± 0.06	$\begin{array}{r} 4884_{-136}^{+97} \\ 3219_{-168}^{+179} \end{array}$	SHC2 BI II SHC2
444335503 B	5.97123190849	60.95992206996	7 58+0.38	227	$0.23_{-0.05}$ $0.64^{+0.02}$	4094^{+83}	inter BPF
44333303 В 453060368 В	145.89638974395	0.61470362205	9 67 ^{+0.04}	1190	$\begin{array}{c} 0.25 \\ -0.05 \\ 0.64 \\ -0.04 \\ 0.40 \\ -0.01 \\ -0.01 \\ \end{array}$	4094_{-149} 3470_{-4}^{+21}	inter BPR
462206806 B	145.89038974395	-55.66066417415	$9.07_{-0.09}$ $10.47_{-0.10}^{+0.08}$	9739	$0.40_{-0.01}$ $0.35_{-0.01}^{+0.05}$	3470_{-4} 3256_{-61}^{+82}	SHC2 BPR

TABLE 5 continued