Solving the Poisson equation using coupled Markov chains

Randal Douc^{*} (Telecom SudParis), Pierre E. Jacob[†] (ESSEC Business School),

Anthony Lee[‡] (University of Bristol) & Dootika Vats[§] (IIT Kanpur)

14th June 2022

Abstract

This article draws connections between unbiased estimators constructed from coupled Markov chains that meet exactly after a random number of iterations, and solutions of the Poisson equation. We first show how such pairs of chains can be employed to obtain unbiased estimators of pointwise evaluations of solutions of the Poisson equation. We then propose new estimators of the asymptotic variance of Markov chain ergodic averages. We formally study the proposed estimators under realistic assumptions on the meeting times of the coupled chains and on the existence of moments of test functions under the target distribution. We illustrate their behaviour in toy examples and in a more challenging setting of high-dimensional Bayesian regression.

Contents

1	Intr	roduction	2
	1.1	Central Limit Theorem and the Poisson equation	2
	1.2	Monte Carlo methods using the Poisson equation	3
2	Cοι	ipled chains and fishy functions	3
	2.1	Coupled Markov chains	3
	2.2	Unbiased approximation of fishy functions	4
	2.3	Recovering Glynn–Rhee estimators	6
3	Asy	mptotic variance estimation	7
	3.1	Ergodic Poisson asymptotic variance estimator	7
	3.2	Subsampled unbiased asymptotic variance estimator	8
	3.3	Implementation and improvements	10
4	The	eoretical results	11
	4.1	Assumption on the meeting time	11
	4.2	Unbiased approximation of fishy functions	14
	4.3	Unbiased approximation of $\pi(h)$	17
	4.4	Unbiased approximation of $\pi(h_0 \cdot g)$	22
	*rand	al.douc@telecom-sudparis.eu	

[†]pierre.jacob@essec.edu

[‡]anthony.lee@bristol.ac.uk

\$dootika@iitk.ac.in

	4.5	Subsampled unbiased asymptotic variance estimator	25
	4.6	Ergodic Poisson asymptotic variance estimator	26
5	Nu	nerical experiments	27
	5.1	Autoregressive process	27
	5.2	Comparing two MCMC algorithms	29
	5.3	High-dimensional Bayesian linear regression	31
6	Dis	cussion	32
Α	Unł	biased MCMC estimators	37
в	Cou	pling of MCMC algorithms	3 8
С	MC	MC for Bayesian linear regression with shrinkage prior	39
	C.1	Model	39
	C.2	Gibbs sampler	40
	C.3	Coupled Gibbs sampler	41
D	Pro	of of Theorem 14	42
Е	Ver	ifying the assumptions in the $AR(1)$ case	45

1 Introduction

1.1 Central Limit Theorem and the Poisson equation

Markov chain Monte Carlo (MCMC) methods form a convenient family of simulation techniques with many applications in statistics. With $(\mathbb{X}, \mathcal{X})$ a measurable space and π a probability measure of statistical interest, MCMC involves simulation of a discrete-time, time-homogeneous Markov chain $X = (X_t)_{t\geq 0}$, with a π -invariant Markov transition kernel P and some initial distribution π_0 . Letting $L^p(\pi) = \{f : \pi(|f|^p) < \infty\}$, where $\pi(f) = \int f(x)\pi(dx)$, the interest is to approximate $\pi(h)$ for some function $h \in L^1(\pi)$.

In particular, after simulating the chain until time t, one may approximate an integral of interest $\pi(h)$ via the average $t^{-1} \sum_{s=0}^{t-1} h(X_s)$. Under weak assumptions, such averages converge almost surely to $\pi(h)$ as $t \to \infty$, and under stronger but still realistic assumptions on π_0 , P and h that hold in many applications, they satisfy central limit theorems (CLTs),

$$\sqrt{t}\left(\frac{1}{t}\sum_{s=0}^{t-1}h(X_s) - \pi(h)\right) \xrightarrow{d} N(0, v(P, h)), \quad \text{as } t \to \infty,$$
(1.1)

where v(P, h) is the asymptotic variance associated with the Markov kernel P and the function h (see, e.g., Meyn & Tweedie 2009, Douc et al. 2018, Jones 2004). One standard route to proving a CLT is via a solution of the Poisson equation for h associated with P, i.e. any function g such that

$$(I - P)g = h - \pi(h) =: h_0, \tag{1.2}$$

where P is viewed as a Markov operator and I is the identity. In particular, if $h, g \in L^2(\pi)$ then (1.1) holds with initial distribution π by Douc et al. (2018, Theorem 21.2.5), and

$$v(P,h) = \mathbb{E}_{\pi} \left[\{ g(X_1) - Pg(X_0) \}^2 \right] = 2\pi (h_0 \cdot g) - \pi (h_0^2),$$
(1.3)

where \mathbb{E}_{π} indicates that $X_0 \sim \pi$. In the sequel, we focus on solutions $g = g_{\star} + c$, where $g_{\star} = \sum_{t=0}^{\infty} P^t h_0$, and this solution in (1.3) leads to the more familiar expression

$$v(P,h) = \operatorname{var}_{\pi}(h(X_0)) + 2\sum_{t=1}^{\infty} \operatorname{cov}_{\pi}(h(X_0), h(X_t)),$$
(1.4)

where the subscript π indicates that $X_0 \sim \pi$.

1.2 Monte Carlo methods using the Poisson equation

Despite its convenience for theoretical analysis, the Poisson equation is typically not analytically solvable for most Markov chains and functions of interest, and consistent approximations have been lacking. As a result, the asymptotic variance v(P, h) is commonly estimated using batch-means or spectral variance estimators (see, e.g., Flegal & Jones 2010, Vats et al. 2018, 2019, Chakraborty et al. 2019). On the other hand, inconsistent approximations of the solution of the Poisson equation have been proposed for the purpose of variance reduction via control variates. This involves replacing h by $h - \phi$ in an ergodic average, where $\phi \in L_0^1(\pi)$, so that $\pi(h - \phi) = \pi(h)$ and the limit of the MCMC estimator is unchanged, but the variance may be smaller with a judicious choice of ϕ . A convenient family of ϕ is $\{(I - P)f : f \in L^1(\pi)\}$ since $\phi \in L_0^1(\pi)$ by construction and indeed an optimal choice of f is g. Approximations of g have been considered for this purpose in, e.g., Andradóttir et al. (1993), Henderson (1997), Dellaportas & Kontoyiannis (2012), Mijatović & Vogrinc (2018), Alexopoulos et al. (2022).

We aim to contribute to methodological aspects of the Poisson equation, with a focus on asymptotic variance estimation via (1.3). We develop novel approximations of the solution g, which are unbiased under fairly weak conditions, using coupled Markov chains. Couplings have often been used as formal techniques to analyze the marginal convergence of Markov chains (e.g. Jerrum 1998), but many couplings are also implementable, with applications to exact sampling (Propp & Wilson 1996), unbiased estimation (Glynn & Rhee 2014), convergence diagnostics (Johnson 1996, Biswas et al. 2019), or variance reduction (Neal & Pinto 2001). Here we find new uses for couplings of MCMC algorithms: first we propose unbiased estimators of evaluations of the solution g, and then we use them to approximate (1.3) in combination with unbiased MCMC (Jacob et al. 2020), leading to estimators of v(P, h), which are unbiased and with finite variance under fairly mild conditions.

2 Coupled chains and fishy functions

2.1 Coupled Markov chains

For a given π -invariant Markov kernel P we consider the time-homogeneous, discrete-time Markov chain $(X,Y) = (X_t,Y_t)_{t\geq 0}$ with Markov kernel \bar{P} , which is a "faithful" coupling of P with itself

(Rosenthal 1997), i.e. it satisfies

$$\bar{P}(x,y;A\times\mathbb{X}) = P(x,A), \quad \bar{P}(x,y;\mathbb{X}\times A) = P(y,A), \qquad A\in\mathcal{X},$$
(2.1)

and $\overline{P}(x, x; \{(x', y') : x' = y'\}) = 1$ for all $x \in \mathbb{X}$. We observe that $X = (X_t)_{t \ge 0}$ and $Y = (Y_t)_{t \ge 0}$ are both time-homogeneous, discrete-time Markov chains with kernel P. We use subscripts to denote the distribution of (X_0, Y_0) . For example $\mathbb{P}_{x,y}$ is the law of (X, Y) when $(X_0, Y_0) = (x, y)$, and \mathbb{P}_{ν} indicates $(X_0, Y_0) \sim \nu$. When only one chain is referenced, e.g. X, we may similarly write \mathbb{P}_x and \mathbb{P}_{μ} to indicate $X_0 = x$ and $X_0 \sim \mu$, respectively. An important random variable when using coupled Markov chains is the meeting time,

$$\tau := \inf\{t \ge 0 : X_t = Y_t\},\tag{2.2}$$

which is the first time at which X and Y take the same value. Since \bar{P} is faithful, $X_t = Y_t$ with probability 1 for all times $t \ge \tau$. Johnson (1998), Jacob et al. (2020) and others have shown how to construct the coupled kernel \bar{P} for various MCMC algorithms, such that τ has finite expectation; see Appendix B for further information.

The main assumption throughout this paper is that τ has a finite κ th moment, $\kappa > 1$, when $(X_0, Y_0) \sim \pi \otimes \pi$, the product measure of π and itself.

Assumption 1. The Markov kernel P is π -irreducible and for some $\kappa > 1$, $\mathbb{E}_{\pi \otimes \pi}[\tau^{\kappa}] < \infty$.

The assumption implies a polynomially decaying survival function $\mathbb{P}_{x,y}(\tau > t)$ of order κ and, conversely, one may verify the assumption by showing that $\mathbb{P}_{x,y}(\tau > t)$ decays polynomially with order $s > \kappa$ with a dependence on (x, y) that is not too strong. The proof is provided in Section 4.1.

Proposition 2. If Assumption 1 holds then

$$\mathbb{P}_{x,y}(\tau > t) \le \mathbb{E}_{x,y}[\tau^{\kappa}](t+1)^{-\kappa},$$

and $\mathbb{E}_{x,y}[\tau^{\kappa}] < \infty$ for $\pi \otimes \pi$ -almost all (x, y). Conversely, if for some $s > \kappa$, there exists $\tilde{C} : \mathbb{X} \times \mathbb{X} \to \mathbb{R}$ with $\pi \otimes \pi(\tilde{C}) < \infty$ such that

$$\mathbb{P}_{x,y}(\tau > t) \le \tilde{C}(x,y)(t+1)^{-s},$$

then $\mathbb{E}_{\pi\otimes\pi}[\tau^{\kappa}] < \infty$.

2.2 Unbiased approximation of fishy functions

In the Markov chain setting, solutions of the Poisson equation for h, or fishy functions for brevity, have been studied extensively (see, e.g., Duflo 1970, Glynn & Meyn 1996, Glynn & Infanger 2022). It is known, for example, that fishy functions exist under fairly weak conditions. In this paper we focus on a particular, and more restrictive, core expression for the fishy function for h.

Definition 3. Let $h \in L^1(\pi)$, define $h_0 = h - \pi(h)$ and the function

$$g_{\star} := \sum_{t=0}^{\infty} P^t h_0.$$
 (2.3)

Although g_{\star} is not necessarily well-defined π -almost everywhere in general, Assumption 1 implies that for $p \geq 1$, $g_{\star} \in L^{p}(\pi)$ for $h \in L^{m}(\pi)$ when κ and m are sufficiently large in relation to p; see Theorem 13. If g_{\star} is well-defined, then it is straightforward to deduce that $(I - P)g_{\star} = h_0$, so that g_{\star} is indeed fishy. In addition, $g_{\star} + c$ is fishy for any constant $c \in \mathbb{R}$. Moreover, if $g_{\star} \in L^1(\pi)$ then $\pi(g_{\star}) = 0$, and by Douc et al. (Lemma 21.2.2, 2018) any other fishy function g is equal to g_{\star} up to an additive constant. We can now define a family of fishy functions that will play a central role in what follows.

Definition 4. For $y \in \mathbb{X}$, the function

$$g_y: x \mapsto g_\star(x) - g_\star(y), \tag{2.4}$$

is fishy if g_{\star} is well-defined, since $g_{\star}(y)$ is a constant. When y is fixed, in the sequel we may write g instead of g_y .

A priori, links between couplings of Markov chains and fishy functions may not appear as obvious. However, the definition of g_y lends itself naturally to unbiased approximation via coupled Markov chains.

Definition 5. For $x \in \mathbb{X}$, the proposed estimator of $g_y(x)$ is, with $(X_0, Y_0) = (x, y)$,

$$G_y(x) := \sum_{t=0}^{\tau-1} h(X_t) - h(Y_t), \qquad (2.5)$$

where (X, Y) and τ are defined in Section 2.1. In particular, the dependence of $G_y(x)$ on x and y is that the law of (X, Y) is $\mathbb{P}_{x,y}$ in (2.5), and so we may omit the subscript (x, y) when there is no ambiguity. We will also denote G_y by G below, in places where the explicit mention of y is unnecessary.

The simple intuition behind Definition 5 is that we can equivalently write

$$G_y(x) = \sum_{t=0}^{\infty} h(X_t) - h(Y_t) = \sum_{t=0}^{\infty} h_0(X_t) - h_0(Y_t),$$

and upon justifying the interchange of expectation and infinite sum as we do in Section 4.2, then

$$\mathbb{E}\left[G_{y}(x)\right] = \sum_{t=0}^{\infty} P^{t} h_{0}(x) - \sum_{t=0}^{\infty} P^{t} h_{0}(y) = g_{\star}(x) - g_{\star}(y).$$

The random variable $G_y(x)$ may be simulated using Algorithm 2.1 with L = 0. Under conditions presented in Section 4.2, we have $\mathbb{E}[G_y(x)] = g_y(x)$ for π -almost all x and y, and we provide bounds on moments of $|G_y(x)|$. The cost of sampling $G_y(x)$ is the cost of running a pair of chains until they meet, which is typically comparable to twice the cost of running one chain for the same number of steps, i.e. $2\mathbb{E}_{x,y}[\tau]$ on average.

As a generalization of Definition 5 we might sample $Y_0 \sim \nu$, for an arbitrary distribution ν , and then generate $G_{Y_0}(x)$ given Y_0 , which, under adequate assumptions, would be unbiased for the fishy function

$$g_{\nu}: x \mapsto g_{\star}(x) - \nu(g_{\star}). \tag{2.6}$$

Algorithm 2.1 Simulation of coupled lagged chains.

Input: initial states x, y, Markov kernel P, coupled kernel \overline{P} , lag $L \ge 0$.

- 1. Set $X_0 = x$, $Y_0 = y$.
- 2. If $L \ge 1$, for $t = 1, \ldots, L$, sample X_t from $P(X_{t-1}, \cdot)$.
- 3. For $t \ge L$, sample (X_{t+1}, Y_{t-L+1}) from $\bar{P}((X_t, Y_{t-L}), \cdot)$ until $X_{t+1} = Y_{t-L+1}$.

Output: coupled chains and the meeting time defined as the smallest t at which $X_t = Y_{t-L}$.

Remark 6. The above reasoning demonstrates how one can approximate the difference between two fishy function evaluations. In contrast, to unbiasedly approximate $g_{\star}(x)$ we would need to estimate $g_{\nu}(x)$ and $\pi(g_{\nu})$ in an unbiased manner, for an arbitrary distribution ν , and taking their difference.

An alternative estimator to Definition 5 could employ a random "truncation" variable as in Glynn & Rhee (2014) or Agapiou et al. (2018). This would allow the use of coupled chains that do not exactly meet, as long as the distance between them goes to zero fast enough. We do not pursue this generalization here.

2.3 Recovering Glynn–Rhee estimators

Through the Poisson equation we can also recover the unbiased estimation techniques of Glynn & Rhee (2014), Jacob et al. (2020). We observe that we may rearrange (1.2) as

$$\pi(h) = h(x) + Pg(x) - g(x), \qquad x \in \mathbb{X},$$
(2.7)

where the left-hand side does not depend on x and g is any fishy function for h. It then seems natural to estimate $\pi(h)$ by estimating the terms on the right-hand side. With $g = g_{\star}$ we may write

$$\pi(h) = h(x) + \sum_{t=0}^{\infty} P^{t+1}h(x) - P^t h(x), \qquad (2.8)$$

where the right-hand side is a familiar quantity in the light of Glynn & Rhee (2014). In particular, one may define a lag 1 process $(X_t, Y_t)_{t\geq 0}$, starting from $X_0 = Y_0 = x$, then sampling $X_1 \sim P(X_0, \cdot)$, and iteratively sampling $(X_{t+1}, Y_t) \sim \overline{P}((X_t, Y_{t-1}), \cdot)$ for $t \geq 1$, where \overline{P} is as defined in Section 2.1. Such (X, Y) process is characterized by a lag L = 1 such that $(X_{t+L}, Y_t)_{t\geq 0}$ is Markov and $X_{t+L} = Y_t$ almost surely for all t large enough. Since $P^th(x)$ is the expectation of both $h(X_t)$ and $h(Y_t)$, the estimator $X_0 + \sum_{t=0}^{\infty} \{h(X_{t+1}) - h(Y_t)\}$ may be unbiased for $\pi(h)$ under suitable assumptions.

This same perspective on (2.7) suggests that for any $x \in \mathbb{X}$ we may define the equivalent and notationally convenient approximation $h(x) + G_x(X_1)$, where $X_1 \sim P(x, \cdot)$, and it is clear that if $\mathbb{E}[G_{y'}(x')] = g_{y'}(x')$ for π -almost all x' and y' = x, then

$$\mathbb{E}_x \left[h(x) + G_x(X_1) \right] = h(x) + \mathbb{E}_x \left[g_x(X_1) \right]$$
$$= h(x) + \mathbb{E}_x \left[g_\star(X_1) \right] - g_\star(x)$$
$$= h(x) + Pg_\star(x) - g_\star(x)$$
$$= \pi(h).$$

The initialization of the chains can be generalized from a point mass at $x \in \mathbb{X}$ to any probability

distribution π_0 . Indeed, a re-arranged and integrated Poisson equation is

$$\pi(h) = \pi_0(h) + \pi_0 P(g) - \pi_0(g), \tag{2.9}$$

and this suggests the following estimator of $\pi(h)$, with essentially the same justification as above.

Definition 7. For $h \in L^1(\pi)$, denote the approximation of $\pi(h)$ by

$$H = h(X'_0) + G_{Y'_0}(X'_1), (2.10)$$

where marginally $X'_0 \sim \mu$, $Y'_0 \sim \mu$ and $X'_1 \sim \mu P$ for some probability measure μ . We denote by γ the joint probability measure for (X'_1, Y'_0) , since this features in our analysis, noting that this is a coupling of μP and μ .

The estimator in Definition 7 is identical to the estimator denoted by $H_0(X, Y)$ in Jacob et al. (2020) if one chooses $X'_1 \sim P(X'_0, \cdot)$ and (X'_0, Y'_0) is drawn from some coupling of $\mu = \pi_0$ with itself. By changing the initial distributions, Definition 7 also admits the estimators in Jacob et al. (2020) denoted by $H_k(X, Y)$ for some $k \in \mathbb{N}$, and the estimators $H_{k:m}(X, Y)$ are obtained as averages of $H_k(X, Y)$ over a range of values of k. Unbiased estimators based on chains coupled with a lag L > 1(Vanetti & Doucet 2020) can be retrieved similarly, by considering the Poisson equation associated with the iterated Markov kernel P^L .

In Section 4.3 we show that $\mathbb{E}[H] = \pi(h)$ under weak conditions, and we provide bounds on moments of |H| that are instrumental to analyzing the asymptotic variance estimators that we develop in Section 3. We also show that finiteness of moments of |H| can be transferred also to k-offset and L-lagged estimators with $L \geq 1$. Appendix A provides background on Glynn–Rhee estimators and their variants.

Remark 8. There were already known links between bias of MCMC estimators and fishy functions. Kontoyiannis & Dellaportas (2009, Section 4) observe that the average $t^{-1} \sum_{s=0}^{t-1} h(X_s)$ has expectation $t^{-1} \sum_{s=0}^{t-1} P^s h(x_0)$ given $X_0 = x$, thus $g_*(x)$ represents the leading term in the asymptotic bias:

$$g_{\star}(x) = \lim_{t \to \infty} t \left\{ \mathbb{E}_x \left[t^{-1} \sum_{s=0}^{t-1} h(X_s) \right] - \pi(h) \right\}.$$
 (2.11)

Hence, if $g_{\star} \in L_0^1(\pi)$ and an approximation of $g = g_{\star} + c$ is available, we may use the identity $g_{\star} = g - \pi(g)$ to approximate g_{\star} . On the other hand, even without accounting for c, the behaviour of g may be informative about the asymptotic bias, e.g. how g(x) changes as |x| increases, as illustrated in Section 5.2.

3 Asymptotic variance estimation

3.1 Ergodic Poisson asymptotic variance estimator

We consider the task of estimating the asymptotic variance in the CLT, v(P, h) in (1.3). Various techniques have been proposed to estimate v(P, h) from one or multiple MCMC runs (e.g. Flegal & Jones 2010, Vats et al. 2018, Chakraborty et al. 2019), and existing estimators are consistent when the length of each chain goes to infinity. Here we employ coupled Markov chains, as generated by Algorithm 2.1, to define new estimators of v(P,h): we start with a consistent but biased estimator before introducing unbiased estimators in the next section. We first re-express (1.3) as

$$v(P,h) = -v(\pi,h) + 2\pi((h-\pi(h)) \cdot g), \qquad (3.1)$$

where $v(\pi, h)$ is the variance of h(X) under $X \sim \pi$. Expectations with respect to π can be consistently estimated from long MCMC runs. Using t steps after burn-in we define the empirical measure $\pi^{\text{MC}} = t^{-1} \sum_{s=0}^{t-1} \delta_{X_s}$. We can thus approximate $\pi(h)$ and $v(\pi, h)$ using the empirical mean and variance, denoted by $\pi^{\text{MC}}(h)$ and $v^{\text{MC}}(h)$, and these are typically consistent as $t \to \infty$.

The difficulty is in the term $\pi((h - \pi(h)) \cdot g)$ in (3.1), since g cannot be evaluated exactly. We employ unbiased estimators G(x) in Definition 5 in place of evaluations g(x). This leads to the following estimator of v(P, h), which we call the ergodic Poisson asymptotic variance estimator (EPAVE),

$$\hat{v}(P,h) = -v^{\mathrm{MC}}(h) + \frac{2}{t} \sum_{s=0}^{t-1} (h(X_s) - \pi^{\mathrm{MC}}(h)) \cdot G(X_s),$$
(3.2)

where each $G(X_s)$ is conditionally independent of all others given (X_0, \ldots, X_{t-1}) . In Section 4.6, we show that this estimator is strongly consistent and satisfies a \sqrt{t} -CLT under Assumption 1 and moment assumptions on h. The proposed EPAVE might be practically relevant, but in this paper we view it as an intermediate step toward the estimators of Section 3.2, which have the advantage of being unbiased. *Remark* 9. We can compute (3.2) online by keeping track of the sums

$$\sum_{s} h(X_s), \sum_{s} h(X_s)^2, \sum_{s} G(X_s), \sum_{s} h(X_s)G(X_s).$$

We can also modulate the relative cost of estimating the fishy function evaluations in (3.2) by generating $G(X_s)$ only for some of the times, e.g. when $s \mod D = 0$ for some $D \in \mathbb{N}$, which amounts to a thinning strategy and can be beneficial (Owen 2017).

3.2 Subsampled unbiased asymptotic variance estimator

Starting again from (3.1), we propose an unbiased estimator of v(P,h) by combining unbiased estimators G(x) of g(x) with unbiased Glynn–Rhee approximations of π (Glynn & Rhee 2014, Jacob et al. 2020), reviewed in Appendix A. We thus assume that we can generate random signed measures $\hat{\pi} = \sum_{n=1}^{N} \omega_n \delta_{Z_n}$, where N is a random integer, $(\omega_n)_{n=1}^{N}$ are \mathbb{R} -valued random weights, and $(Z_n)_{n=1}^{N}$ are \mathbb{X} -valued random variables. The random measure $\hat{\pi}$ is such that $\mathbb{E}[\hat{\pi}(h)] = \mathbb{E}[\sum_{n=1}^{N} \omega_n h(Z_n)] = \pi(h)$ for a class of test functions h, where the expectation is with respect to coupled lagged Markov chains as generated by Algorithm 2.1, with X_0, Y_0 initialized from an arbitrary coupling of π_0 with itself. Combining these measures $\hat{\pi}$ with G(x) in (2.5), each term in (3.1) can be estimated without bias, as we next describe. First, unbiased estimators of $v(\pi, h) = \mathbb{V}_{\pi}[h(X)]$ can be obtained using two independent unbiased measures $\hat{\pi}^{(1)}$ and $\hat{\pi}^{(2)}$, by computing

$$\hat{v}(\pi,h) = \frac{1}{2} \{ \hat{\pi}^{(1)}(h^2) + \hat{\pi}^{(2)}(h^2) \} - \hat{\pi}^{(1)}(h) \times \hat{\pi}^{(2)}(h).$$
(3.3)

Unbiased estimation of the term $\pi((h - \pi(h)) \cdot g)$ in (3.1) is more involved. We first provide an informal reasoning that motivates the proposed estimator given below in (3.5) and described in pseudo-

code in Algorithm 3.1. A formal justification, including bounds on the moments of the proposed estimator, is postponed to Section 4.5. Consider the problem of estimating $\pi(h \cdot g)$ without bias, and assume that we can generate unbiased measures $\hat{\pi} = \sum_{n=1}^{N} \omega_n \delta_{Z_n}$ of π and estimators G(x) with expectation equal to g(x) for all x. Then we can generate $\sum_{n=1}^{N} \omega_n h(Z_n) \cdot G(Z_n)$, where all $(G(Z_n))_{n=1}^N$ are conditionally independent of one another given (Z_n) . Conditioning on $\hat{\pi}$, we have

$$\mathbb{E}\left[\sum_{n=1}^{N}\omega_n h(Z_n) \cdot G(Z_n) \middle| \hat{\pi}\right] = \sum_{n=1}^{N}\omega_n h(Z_n) \cdot g(Z_n) = \hat{\pi}(h \cdot g),$$

and then taking the expectation with respect to $\hat{\pi}$ yields $\pi(h \cdot g)$, under adequate assumptions on $h \cdot g$. However, the variable $\sum_{n=1}^{N} \omega_n h(Z_n) \cdot G(Z_n)$ requires estimators of the fishy function for all N locations, and N could be large. Alternatively, after generating $\hat{\pi}$ we can sample an index $\ell \in \{1, \ldots, N\}$ according to a Categorical distribution with strictly positive probabilities $\xi = (\xi_1, \ldots, \xi_N)$, and given Z_ℓ we can generate $G(Z_\ell)$. Then we observe that, conditioning on $\hat{\pi}$, integrating out the randomness in $G(Z_\ell)$ given Z_ℓ , and then the randomness in ℓ ,

$$\mathbb{E}\left[\omega_{\ell} \frac{h(Z_{\ell})G(Z_{\ell})}{\xi_{\ell}} \middle| \hat{\pi}\right] = \mathbb{E}\left[\mathbb{E}\left[\omega_{\ell} \frac{h(Z_{\ell})G(Z_{\ell})}{\xi_{\ell}} \middle| \ell, \hat{\pi}\right] \middle| \hat{\pi}\right]$$
$$= \mathbb{E}\left[\omega_{\ell} \frac{h(Z_{\ell})g(Z_{\ell})}{\xi_{\ell}} \middle| \hat{\pi}\right]$$
$$= \sum_{k=1}^{N} \omega_{k} \frac{h(Z_{k})g(Z_{k})}{\xi_{k}} \xi_{k}$$
$$= \hat{\pi}(h \cdot g),$$

and therefore $\omega_{\ell}h(Z_{\ell}) \cdot G(Z_{\ell})/\xi_{\ell}$ is an unbiased estimator of $\pi(h \cdot g)$ that requires only one estimation of g at Z_{ℓ} . The estimator proposed below employs $R \geq 1$ estimators of the fishy function for each signed measure $\hat{\pi}$, where R is a tuning parameter, and the choice of selection probabilities ξ is discussed in Section 3.3.

We can finally introduce the proposed estimator, which empirical performance is illustrated in Section 5. We write $\hat{\pi}^{(j)}$ as $\sum_{n=1}^{N^{(j)}} \omega_n^{(j)} \delta_{Z_n^{(j)}}$ for $j \in \{1, 2\}$. Given $\hat{\pi}^{(j)}$, we sample integers $\ell^{(r,j)} \in \{1, \ldots, N^{(j)}\}$ with probabilities $(\xi_1^{(j)}, \ldots, \xi_{N^{(j)}}^{(j)})$, independently for $r \in \{1, \ldots, R\}$. Noting that each $(h(x) - \pi(h))g(x)$ is the expectation of $(h(x) - \hat{\pi}^{(j)}(h))G(x)$ given x, we obtain

$$\pi((h-\pi(h))\cdot g) = \mathbb{E}\left[\frac{1}{2R}\sum_{i\neq j\in\{1,2\}}\sum_{r=1}^{R}\frac{\omega_{\ell^{(r,j)}}^{(j)}}{\xi_{\ell^{(r,j)}}^{(j)}}(h(Z_{\ell^{(r,j)}}^{(j)}) - \hat{\pi}^{(i)}(h))G(Z_{\ell^{(r,j)}}^{(j)})\right].$$
(3.4)

Our proposed unbiased estimator of v(P,h) is thus

$$\hat{v}(P,h) = -\hat{v}(\pi,h) + \frac{1}{R} \sum_{i \neq j \in \{1,2\}} \sum_{r=1}^{R} \frac{\omega_{\ell^{(r,j)}}^{(j)}}{\xi_{\ell^{(r,j)}}^{(j)}} (h(Z_{\ell^{(r,j)}}^{(j)}) - \hat{\pi}^{(i)}(h)) G(Z_{\ell^{(r,j)}}^{(j)}),$$
(3.5)

and its generation is described in Algorithm 3.1. The total cost of $\hat{v}(P, h)$ will typically be dominated by the cost of obtaining two signed measures $\hat{\pi}^{(j)}$ for $j \in \{1, 2\}$ and 2R estimators of evaluations of g. We call $\hat{v}(P, h)$ the subsampled unbiased asymptotic variance estimator (SUAVE). In Section 4.5, we show that under Assumption 1, $\hat{v}(P, h)$ is unbiased and has p finite moments whenever h has sufficiently many moments. For simplicity the proof assumes that $\xi_k^{(j)} = 1/N^{(j)}$ for all $k \in \{1, \dots, N^{(j)}\}$.

Algorithm 3.1 Subsampled unbiased asymptotic variance estimator (SUAVE).

Input: generator of unbiased signed measures $\hat{\pi}$, generator of unbiased fishy function estimators G, method to compute selection probabilities ξ , integer R.

1. Obtain two independent unbiased signed measures, $\hat{\pi}^{(j)} = \sum_{n=1}^{N^{(j)}} \omega_n^{(j)} \delta_{Z_n^{(j)}}$ for $j \in \{1, 2\}$.

- 2. Compute $\hat{v}(\pi, h)$ as in (3.3).
- 3. For $j \in \{1, 2\}$,
 - (a) Compute selection probabilities $(\xi_1^{(j)}, \ldots, \xi_{N(j)}^{(j)})$.
 - (b) Draw $\ell^{(r,j)}$ among $\{1, \dots, N^{(j)}\}$ with probabilities $(\xi_1^{(j)}, \dots, \xi_{N^{(j)}}^{(j)})$, for $r \in \{1, \dots, R\}$.
 - (c) Evaluate $h(Z_{\ell^{(r,j)}}^{(j)})$ and generate estimator $G(Z_{\ell^{(r,j)}}^{(j)})$ in (2.5), for $r \in \{1, \ldots, R\}$.
- 4. Return $\hat{v}(P,h)$ as in (3.5).

Remark 10. Parallel processors can be employed to generate M independent copies $(\hat{v}^{(m)}(P,h))_{m=1}^{M}$ of $\hat{v}(P,h)$, and their average $v^{\parallel}(P,h)$ constitutes the proposed approximation of v(P,h). If each $\hat{v}^{(m)}(P,h)$ has finite variance and finite expected cost, then $v^{\parallel}(P,h)$ is unbiased, consistent as $M \to \infty$ and with a variance of order M^{-1} . We refer to Section 3.3 in Jacob et al. (2020) for comments and references on averaging unbiased estimators generated in parallel.

3.3 Implementation and improvements

The proposed estimator relies on unbiased signed measures $\hat{\pi}$ of π . In the notation of Appendix A, for all experiments below we generate lagged chains, record the meeting times, and choose L and k as large quantiles of the meeting times. Then we choose m as a multiple of k such as 5k, following the suggestions in Jacob et al. (2020).

To implement SUAVE we need to choose selection probabilities $\xi = (\xi_1, \ldots, \xi_{N^{(j)}})$ given $N^{(j)}$, the number of atoms in the signed measure $\hat{\pi}^{(j)}$. We set these probabilities to $1/N^{(j)}$ as a default choice. We can also try to minimize the variance of the resulting estimators with respect to ξ . This requires information on the variance of G. Indeed, if we condition on the realizations of $\hat{\pi}^{(j)}$, $j \in \{1, 2\}$, then the variance of the term

$$\frac{\omega_{\ell^{(r,j)}}^{(j)}}{\xi_{\ell^{(r,j)}}^{(j)}} (h(Z_{\ell^{(r,j)}}^{(j)}) - \hat{\pi}^{(i)}(h)) G(Z_{\ell^{(r,j)}}^{(j)}), \quad \text{where} \quad \ell^{(r,j)} \sim \text{Categorical}(\xi_1^{(j)}, \dots, \xi_{N^{(j)}}^{(j)}), \tag{3.6}$$

is minimized over ξ as follows. Since its expectation is independent of ξ , we can equivalently minimize its second moment, thus we define

$$\alpha_n = \{\omega_n^{(j)}(h(Z_n^{(j)}) - \hat{\pi}^{(i)}(h))\}^2 \mathbb{E}\left[G(Z_n^{(j)})^2 | Z_n^{(j)}\right],$$

$$\xi_n^{\star} = \frac{\sqrt{\alpha_n}}{\sum_{n'=1}^{N^{(j)}} \sqrt{\alpha_{n'}}}, \quad n = 1, \dots, N^{(j)}.$$
(3.7)

The use of ξ^{\star} leads to a second moment equal to $(\sum_{n=1}^{N^{(j)}} \sqrt{\alpha_n})^2$, but for any ξ such that $\sum_{n=1}^{N^{(j)}} \xi_n = 1$, the Cauchy–Schwarz inequality implies $\sum_{n=1}^{N^{(j)}} \alpha_n / \xi_n \ge (\sum_{n=1}^{N^{(j)}} \sqrt{\alpha_n})^2$. Therefore ξ^{\star} in (3.7) results in

the smallest variance of the term in (3.6). It might sometimes be possible to approximate $\mathbb{E}[G(z)^2]$ as a function of z using pilot runs. We investigate this with numerical experiments in Section 5.2.

We also need to choose R, where 2R is the number of states in \mathbb{X} at which the fishy function g is estimated. Throughout Section 5 we observe gains in efficiency when using R greater than 1. We can guide the choice of R numerically by minimizing inefficiency defined as the product of expected cost and variance, which can be approximated using empirical averages of M independent copies $(\hat{v}^{(m)}(P,h))_{m=1}^{M}$. We note that when we run SUAVE with a given choice of R, we can easily output estimators corresponding to any smaller value of R at no extra cost, which is helpful for the assessment of the impact of R.

A naive implementation of SUAVE with Algorithm 3.1 could incur a large memory cost when each state in X is large, as in high-dimensional regression (Biswas et al. 2022) or phylogenetic inference (Kelly et al. 2021). Indeed storing all the atoms of the generated signed measures might be cumbersome. However, for SUAVE we only need to select within each measure R atoms at which to evaluate h and to estimate g; see Line 3c in Algorithm 3.1. We can address the memory issue by setting $\xi_k^{(j)} = 1/N^{(j)}$ for all k and by using reservoir sampling (Vitter 1985). This technique allows to sample $\ell^{(r,j)}$ uniformly in $\{1, \ldots, N^{(j)}\}$, R times independently, without knowing $N^{(j)}$ in advance and keeping only R objects in memory.

We mention methodological variations that we do not investigate further in this manuscript.

- 1. Instead of sampling R atoms from each signed measure with replacement, we can sample without replacement.
- 2. The 2*R* estimators *G* employed in (3.5) could be generated jointly instead of independently. In particular, we can couple 2*R* chains starting from $(Z_{\ell^{(r,j)}})_{r=1}^R$, $j \in \{1,2\}$, and a single chain starting from *y*: in other words, we can simulate a coupling of 2R+1 chains instead of simulating a coupling of two chains 2R times.
- 3. As discussed around (2.6) we can either choose $y \in \mathbb{X}$ in the definition of g and G, and keep y constant throughout the simulations as we do in Section 5, or we can draw y from some distribution ν before each fishy function estimation.

4 Theoretical results

4.1 Assumption on the meeting time

We first prove Proposition 2, which can be used to verify that Assumption 1 holds.

Proof of Proposition 2. The first part follows by Markov's inequality:

$$\mathbb{P}_{x,y}(\tau > t) = \mathbb{P}_{x,y}\left[\tau^{\kappa} \ge (t+1)^{\kappa}\right] \le \mathbb{E}_{x,y}[\tau^{\kappa}](t+1)^{-\kappa}.$$

For the second part, we have $\mathbb{P}_{x,y}(\tau < \infty) = 1$. For $\tau < \infty$,

$$\sum_{t=0}^{\infty} \left\{ (t+1)^p - t^p \right\} \mathbb{I}(\tau > t) = \sum_{t=0}^{\infty} t^p \mathbb{I}(\tau = t).$$

Taylor's theorem gives

$$(t+1)^p \le t^p + p(t+1)^{p-1}, \qquad t \ge 0, \quad p \ge 1,$$

and so

$$\mathbb{E}_{x,y}\left[\tau^{\kappa}\right] = \sum_{t=0}^{\infty} \left\{ (t+1)^{\kappa} - t^{\kappa} \right\} \mathbb{P}_{x,y}(\tau > t)$$
$$\leq \kappa \sum_{t=0}^{\infty} (t+1)^{\kappa-1} \mathbb{P}_{x,y}(\tau > t)$$
$$= \tilde{C}(x,y) \kappa \sum_{t=0}^{\infty} (t+1)^{\kappa-1-s}$$
$$= \tilde{C}(x,y) \kappa \zeta (1+s-\kappa),$$

where $\zeta(r) = \sum_{n=1}^{\infty} n^{-r}$, which is finite if r > 1, from which we may conclude.

The following sufficient condition for $g_{\star} \in L^{p}(\pi)$ is used to ensure that g_{\star} is well-defined under Assumption 1 when h has sufficiently many moments.

Proposition 11 (Douc et al. 2018, Prop. 21.2.3). Let P be a Markov kernel with unique invariant distribution π . Let $h_0 \in L_0^p(\pi)$ for some $p \ge 1$. If

$$\sum_{t=0}^{\infty} \left\| P^t h_0 \right\|_{L^p(\pi)} < \infty,$$

then $g_{\star} = \sum_{t=0}^{\infty} P^t h_0$ is fishy for h_0 and $g_{\star} \in L^p(\pi)$.

We consider here what Assumption 1 implies about the corresponding P and its fishy functions. First, we observe that this assumption implies that P is aperiodic, and also ergodic of degree 2 (as defined e.g. in Nummelin 1984, Section 6.4), which implies e.g. that a CLT holds for ergodic averages of bounded functions.

Proposition 12. If Assumption 1 holds then

$$\int \pi(\mathrm{d}x) \left\| P^t(x,\cdot) - \pi \right\|_{\mathrm{TV}} \le \mathbb{E}_{\pi \otimes \pi}[\tau^{\kappa}](t+1)^{-\kappa}, \tag{4.1}$$

and P is aperiodic and ergodic of degree 2.

Proof. Using Proposition 2,

$$\begin{aligned} \left\| P^{t}(x,\cdot) - \pi \right\|_{\mathrm{TV}} &= \left\| P^{t}(x,\cdot) - \pi P^{t} \right\|_{\mathrm{TV}} \\ &\leq \int \pi(\mathrm{d}y) \mathbb{P}_{x,y}(\tau > t) \\ &\leq (t+1)^{-\kappa} \mathbb{E}_{x,\pi}[\tau^{\kappa}], \end{aligned}$$
(4.2)

and since Assumption 1 provides $\kappa > 1$ and $\mathbb{E}_{x,\pi}[\tau^{\kappa}] < \infty$ for π -almost all x, $\lim_{t\to\infty} ||P^t(x,\cdot) - \pi||_{\mathrm{TV}} = 0$ for π -almost all x and so P is aperiodic by Douc et al. (2018, Lemma 9.3.9). We also observe that (4.2) implies (4.1) and since $\kappa > 1$ we have

$$\sum_{t=0}^{\infty} \int \pi(\mathrm{d}x) \left\| P^t(x, \cdot) - \pi \right\|_{\mathrm{TV}} < \infty$$

and P is ergodic of degree 2 by Chen (1999, Theorem II.4.1).

We now turn to the implication of Assumption 1 on properties of g_{\star} . In particular, we see that $\kappa > p$ with sufficiently many moments of h implies that $g_{\star} \in L^{p}(\pi)$.

Theorem 13. Under Assumption 1, let $h \in L_0^m(\pi)$ for some $m > \kappa/(\kappa - 1)$. For $p \ge 1$ such that $\frac{1}{p} > \frac{1}{m} + \frac{1}{\kappa}$, $g_{\star} \in L_0^p(\pi)$.

Proof. For arbitrary $t \in \mathbb{N}$, since $\pi(h) = 0$ and $\pi P^t = \pi$,

$$\begin{aligned} \left| P^{t}h(x) \right| &= \left| \mathbb{E}_{x,\pi} \left[h(X_{t}) - h(Y_{t}) \right] \right| \\ &\leq \mathbb{E}_{x,\pi} \left[\mathbb{I}(\tau > t) \left\{ \left| h(X_{t}) \right| + \left| h(Y_{t}) \right| \right\} \right], \end{aligned}$$

and hence by Jensen's inequality and $(a+b)^p \leq 2^{p-1}(a^p+b^p)$ for $a, b \geq 0$,

$$\begin{split} |P^{t}h(x)|^{p} &\leq \mathbb{E}_{x,\pi} \left[\mathbb{I}(\tau > t) \left\{ |h(X_{t})| + |h(Y_{t})| \right\} \right]^{p} \\ &\leq \mathbb{E}_{x,\pi} \left[\mathbb{I}(\tau > t) \left\{ |h(X_{t})| + |h(Y_{t})| \right\}^{p} \right] \\ &\leq 2^{p-1} \mathbb{E}_{x,\pi} \left[\mathbb{I}(\tau > t) \left\{ |h(X_{t})|^{p} + |h(Y_{t})|^{p} \right\} \right]. \end{split}$$

Using Hölder's inequality with $\delta = p/m$, which is in (0, 1) by assumption,

$$\begin{aligned} \left\| P^{t}h \right\|_{L^{p}(\pi)}^{p} &= \int \pi(\mathrm{d}x) \left| P^{t}h(x) \right|^{p} \\ &\leq 2^{p-1} \mathbb{E}_{\pi \otimes \pi} \left[\mathbb{I}(\tau > t) \left\{ \left| h(X_{t}) \right|^{p} + \left| h(Y_{t}) \right|^{p} \right\} \right] \\ &\leq 2^{p} \mathbb{P}_{\pi \otimes \pi}(\tau > t)^{1-\delta} \mathbb{E}_{\pi} \left[\left| h(X_{t}) \right|^{\frac{p}{\delta}} \right]^{\delta} \\ &= 2^{p} \mathbb{P}_{\pi \otimes \pi}(\tau > t)^{1-\frac{p}{m}} \pi(\left| h \right|^{m})^{\frac{p}{m}}. \end{aligned}$$

Since $\kappa(m-p)/(mp) > 1$ by assumption, using Proposition 2,

$$\sum_{t \ge 0} \left\| P^t h \right\|_{L^p(\pi)} \le 2 \left\| h \right\|_{L^m(\pi)} \sum_{t \ge 0} \mathbb{P}_{\pi \otimes \pi}(\tau > t)^{\frac{m-p}{m_p}} < \infty,$$

and we conclude by appealing to Proposition 11.

As is well known, it is not necessary that $g_{\star} \in L_0^2(\pi)$ for a CLT to hold. Theorem 14 states that the CLT holds under Assumption 1 and that the asymptotic variance v(P, h) is given by the expression that we approximate in Section 3. The proof in Appendix D relies heavily on the strategy of Douc et al. (2018, Section 21.4.1) but features g_{\star} more prominently, and uses the CLT condition from Maxwell & Woodroofe (2000) rather than Douc et al. (2018, Theorem 21.4.1).

Theorem 14. Under Assumption 1, let $h \in L^m(\pi)$ for some $m > 2\kappa/(\kappa - 1)$. Then $g_* \in L_0^1(\pi)$, $h_0 \cdot g_* \in L^1(\pi)$ and the CLT (1.1) holds for π -almost all X_0 with $v(P,h) = 2\pi(h_0 \cdot g_*) - \pi(h_0^2) < \infty$.

Remark 15. The results above rely only on the existence of meeting times with polynomial survival functions, so one can deduce that they hold for any Markov kernel P such that $||P^t(x, \cdot) - \pi||_{\text{TV}} \leq M(x)(t+1)^{-s}$ with $s > \kappa$ and $\pi(M) < \infty$, since then

$$\left\|P^{t}(x,\cdot) - P^{t}(y,\cdot)\right\|_{\mathrm{TV}} \le \{M(x) + M(y)\}(t+1)^{-s}.$$

Conversely, for such a Markov kernel there exists a possibly non-Markovian coupling that would satisfy Assumption 1 (see, e.g., Griffeath 1975), but we do not pursue this here.

4.2 Unbiased approximation of fishy functions

The following technical lemma will be useful to obtain bounds on the moments of the fishy function estimator in Definition 5.

Lemma 16. Let (U_i) , (V_i) be sequences of random variables, N a non-negative, integer-valued and almost surely finite random variable, and $p \ge 1$. Then for any $\delta_0, \delta_1 \in (0, 1)$ with $\delta_0 + \delta_1 < 1$,

$$\mathbb{E}\left[\left|\sum_{i=0}^{N-1} U_i + V_i\right|^p\right] \le D_{\delta_0,\delta_1,p} \mathbb{E}\left[N^{\frac{p}{\delta_0}}\right]^{1-\delta_1} \left\{\sup_{k\ge 0} \mathbb{E}\left[|U_k|^{\frac{p}{\delta_1}}\right]^{\delta_1} + \sup_{k\ge 0} \mathbb{E}\left[|V_k|^{\frac{p}{\delta_1}}\right]^{\delta_1}\right\},$$

where $D_{\delta_0,\delta_1,p} = 2^{p-1} \sum_{n=1}^{\infty} n^{-\gamma}, \ \gamma = 1 + p\left(\frac{1-\delta_1}{\delta_0} - 1\right) > 1.$

Proof. We have

$$\mathbb{E}\left[\left|\sum_{i=0}^{N-1} U_i + V_i\right|^p\right] = \mathbb{E}\left[N^p \left|\sum_{i=0}^{N-1} \frac{U_i + V_i}{N}\right|^p\right]$$
$$\leq \mathbb{E}\left[N^{p-1} \sum_{i=0}^{N-1} |U_i + V_i|^p\right]$$
$$\leq 2^{p-1} \left\{\mathbb{E}\left[N^{p-1} \sum_{i=0}^{N-1} |U_i|^p\right] + \mathbb{E}\left[N^{p-1} \sum_{i=0}^{N-1} |V_i|^p\right]\right\},\$$

where we have used Jensen's inequality and $|a + b|^p \leq 2^{p-1}(|a|^p + |b|^p)$ for $a, b \in \mathbb{R}$. Now, for $\gamma > 1$ and $\delta \in (0, 1)$ we have

$$\mathbb{E}\left[N^{p-1}\sum_{i=0}^{N-1}|U_i|^p\right] = \sum_{i=0}^{\infty} \mathbb{E}\left[N^{p-1}\mathbb{I}(N>i)|U_i|^p\right]$$
$$\leq \sum_{i=0}^{\infty} \mathbb{E}\left[N^{p-1}\left(\frac{N}{i+1}\right)^{\gamma}|U_i|^p\right]$$
$$\leq \sum_{i=0}^{\infty}\frac{1}{(i+1)^{\gamma}}\mathbb{E}\left[N^{\frac{p-1+\gamma}{\delta}}\right]^{\delta}\mathbb{E}\left[|U_i|^{\frac{p}{1-\delta}}\right]^{1-\delta}$$

Fixing $p/\delta_0 = (p-1+\gamma)/\delta$ we find $\gamma = p(\delta/\delta_0 - 1) + 1$ and for $\gamma > 1$ we require $\delta > \delta_0$, and we may take $\delta_1 = 1 - \delta$. Applying the same argument to the term involving (V_i) , we may conclude.

The following lemma employs dominated convergence to justify the interchange of expectation of infinite sum and thereby ensure that $G_y(x)$ is indeed an unbiased estimator of $g_y(x)$.

Lemma 17. Under Assumption 1, let $h \in L^m(\pi)$ for some $m > \kappa/(\kappa - 1)$. For π -almost all x and y, if $\mathbb{P}_{x,y}(\tau < \infty) = 1$ and

$$\mathbb{E}_{x,y}\left[\sum_{t=0}^{\tau-1} |h(X_t)| + |h(Y_t)|\right] < \infty,$$
(4.3)

then $\mathbb{E}[G_y(x)] = g_y(x).$

Proof. Fix x and y, let $G_n = \sum_{t=0}^n h(X_t) - h(Y_t)$ with $(X_0, Y_0) = (x, y)$. Then

$$\mathbb{E}_{x,y}[G_n] = \sum_{t=0}^n P^t h(x) - P^t h(y) = \sum_{t=0}^n P^t h_0(x) - P^t h_0(y).$$

Since $m > \kappa/(\kappa - 1)$, Theorem 13 provides that $g_{\star} \in L_0^1(\pi)$, and hence for π -almost all x and y we have

$$\lim_{n \to \infty} \mathbb{E}_{x,y} \left[G_n \right] = g_\star(x) - g_\star(y) = g_y(x).$$

Since $\mathbb{P}_{x,y}(\tau < \infty) = 1$ we have $G_n \to G_y(x) \mathbb{P}_{x,y}$ -almost surely as $n \to \infty$, so $\mathbb{E}[G_y(x)] = \mathbb{E}_{x,y}[\lim_{n\to\infty} G_n]$. For any $n \in \mathbb{N}$,

$$|G_n| \le \sum_{t=0}^{\tau-1} |h(X_t)| + |h(Y_t)|,$$

and so the assumed integrability of the right-hand side implies, by dominated convergence, that

$$\mathbb{E}\left[G_{y}(x)\right] = \mathbb{E}_{x,y}\left[\lim_{n \to \infty} G_{n}\right] = \lim_{n \to \infty} \mathbb{E}_{x,y}\left[G_{n}\right] = g_{y}(x).$$

The following lemma is used several times to ensure that expectations of functions of X_t are uniformly bounded in t under reasonable conditions. In the first case, the conclusion is a result of stability properties of π -invariant Markov chains at almost all points, while in the second case regularity is imposed by ensuring that μ cannot place too much probability in possibly problematic regions; for example it guarantees that $\phi \in L^1(\mu)$.

Lemma 18. Let $0 \le \phi \in L^1(\pi)$. Under Assumption 1,

1. for π -almost all x

$$\sup_{t\geq 0} \mathbb{E}_x \left[\phi(X_t)\right] < \infty$$

2. if $\mu \ll \pi$ is a probability measure such that $d\mu/d\pi \leq M < \infty$, then

$$\sup_{t\geq 0} \mathbb{E}_{\mu} \left[\phi(X_t) \right] \leq M \pi(\phi).$$

Proof. By assumption, P is π -irreducible and from Proposition 12 it is aperiodic. Since $\pi(\phi) < \infty$, we may define $f = 1 + \phi \ge 1$ and $\pi(f) < \infty$. By the *f*-norm ergodic theorem (Meyn & Tweedie 2009, Theorem 14.0.1), for π -almost all x, $P^t f(x)$ is finite for all $t \ge 0$ and

$$\lim_{t \to \infty} \left\| P^t(x, \cdot) - \pi \right\|_f = 0,$$

where

$$||P^{t}(x,\cdot) - \pi||_{f} = \sup_{g:|g| \le f} |P^{t}g(x) - \pi(g)|.$$

Since $\phi = |\phi| \le f$,

$$P^t \phi(x) \le \pi(\phi) + \left\| P^t(x, \cdot) - \pi \right\|_f,$$

it follows that for π -almost all x,

$$\lim_{t \to \infty} \mathbb{E}_x \left[\phi(X_t) \right] = \lim_{t \to \infty} P^t \phi(x) = \pi(\phi) < \infty,$$

and hence $\sup_{t>0} \mathbb{E}_x [\phi(X_t)] < \infty$. For the second part, we have

$$\mathbb{E}_{\mu} \left[\phi(X_t) \right] = \mu P^t(\phi)$$

= $\int \mu(\mathrm{d}x) P^t(x, \mathrm{d}y) \phi(y)$
= $\int \pi(\mathrm{d}x) \frac{\mathrm{d}\mu}{\mathrm{d}\pi}(x) P^t(x, \mathrm{d}y) \phi(y)$
 $\leq M \pi P^t(\phi)$
= $M \pi(\phi),$

which concludes the proof.

The following theorem provides sufficient conditions for the estimator $G_y(x)$ to be unbiased and have finite *p*th moments.

Lemma 19. Under Assumption 1, let $h \in L^m(\pi)$ for some $m > \kappa/(\kappa - 1)$. Let $\psi(h, m, \nu) = \sup_{t\geq 0} \mathbb{E}_{\nu} [|h(X_t)|^m]$, γ be a probability measure, and let $\gamma_1 = \gamma(\cdot, \mathbb{X})$ and $\gamma_2 = \gamma(\mathbb{X}, \cdot)$ satisfy $\gamma_1, \gamma_2 \ll \pi$. If $\mathbb{E}_{\gamma}[\tau^{\kappa}]$, $\psi(h, m, \gamma_1)$ and $\psi(h, m, \gamma_2)$ are all finite then $\mathbb{E}_{\gamma}[G_{Y_0}(X_0)] = \gamma_1(g_{\star}) - \gamma_2(g_{\star})$, and for $p \geq 1$ such that $\frac{1}{p} > \frac{1}{m} + \frac{1}{\kappa}$,

$$\mathbb{E}_{\gamma}\left[|G_{Y_{0}}(X_{0})|^{p}\right] \leq 2^{p-1}\zeta(\kappa, m, p)\mathbb{E}_{\gamma}[\tau^{\kappa}]^{1-\frac{p}{m}}\left\{\psi(h, m, \gamma_{1})^{\frac{p}{m}} + \psi(h, m, \gamma_{2})^{\frac{p}{m}}\right\} < \infty,$$
(4.4)

where $\zeta(\kappa, m, p) = \sum_{n=1}^{\infty} n^{-s} < \infty$ with $s = 1 + (\kappa m - p\kappa - pm)/m$.

Proof. With $(X_0, Y_0) \sim \gamma$, let

$$\bar{G} = \sum_{t=0}^{\tau-1} |h(X_t)| + |h(Y_t)| \ge |G_{Y_0}(X_0)|$$

If $p \ge 1$ and $\frac{1}{p} > \frac{1}{m} + \frac{1}{\kappa}$, $\delta_0 = p/\kappa$ and $\delta_1 = p/m$ are in (0, 1) with $\delta_0 + \delta_1 < 1$, and $1 + p\left(\frac{1-\delta_1}{\delta_0} - 1\right) > 1$. We may therefore use Lemma 16 with $U_t = |h(X_t)|$ and $V_t = |h(Y_t)|$ to deduce that

$$\mathbb{E}_{\gamma}\left[\left|\bar{G}\right|^{p}\right] \leq 2^{p-1}\zeta(\kappa,m,p)\mathbb{E}_{\gamma}[\tau^{\kappa}]^{1-\frac{p}{m}}\left\{\sup_{t\geq 0}\mathbb{E}_{\gamma_{1}}\left[\left|h(X_{t})\right|^{m}\right]^{\frac{p}{m}}+\sup_{t\geq 0}\mathbb{E}_{\gamma_{2}}\left[\left|h(Y_{t})\right|^{m}\right]^{\frac{p}{m}}\right\},$$

from which (4.4) follows. For the lack-of-bias property, $m > \kappa/(\kappa - 1)$ implies $1 > \frac{1}{m} + \frac{1}{\kappa}$, so the RHS of (4.4) is finite for p = 1, and (4.3) holds for γ -almost all (x, y). Since $\mathbb{E}_{\gamma}[\tau^{\kappa}] < \infty$ implies $\mathbb{P}_{x,y}(\tau < \infty)$ for γ -almost all (x, y), we deduce by Lemma 17 that $\mathbb{E}[G_y(x)] = g_y(x)$ for γ -almost all (x, y). It follows that

$$\mathbb{E}_{\gamma} \left[\mathbb{E} \left[G_{Y_0}(X_0) \mid \sigma(X_0, Y_0) \right] \right] = \mathbb{E}_{\gamma} \left[g_{\star}(X_0) - g_{\star}(Y_0) \right] = \gamma_1(g_{\star}) - \gamma_2(g_{\star}).$$

Remark 20. Since $G_y(x)$ is invariant to additive shifts of h, one may optimize the bound in Lemma 19 by replacing $\psi(h, m, \gamma_i)$ with $\inf_{c \in \mathbb{R}} \psi(h - c, m, \gamma_i)$.

Theorem 21. Under Assumption 1, let $h \in L^m(\pi)$ for some $m > \kappa/(\kappa - 1)$. Let $p \ge 1$ satisfy $\frac{1}{p} > \frac{1}{m} + \frac{1}{\kappa}$, and ζ and ψ be as defined in Lemma 19. Let γ be a probability measure with $\gamma_1 = \gamma(\cdot, \mathbb{X})$ and $\gamma_2 = \gamma(\mathbb{X}, \cdot)$.

- 1. For π -almost all x and π -almost all y, if $\gamma_1 = \delta_x$ and $\gamma_2 = \delta_y$ and $\mathbb{E}_{x,y}[\tau^{\kappa}] < \infty$ then (4.4) is finite and $\mathbb{E}[G_y(x)] = g_{\star}(x) g_{\star}(y)$.
- 2. For $\pi \otimes \pi$ -almost all (x, y), if $\gamma_1 = \delta_x$ and $\gamma_2 = \delta_y$ then (4.4) is finite and $\mathbb{E}[G_y(x)] = g_\star(x) g_\star(y)$.
- 3. For π -almost all y, if $\gamma_1 \ll \pi$, $d\gamma_1/d\pi \leq M$ and $\gamma_2 = \delta_y$,

$$\mathbb{E}_{\gamma}\left[\left|G_{Y_{0}}(X_{0})\right|^{p}\right] \leq 2^{p-1}\zeta(\kappa, m, p)\mathbb{E}_{\gamma}[\tau^{\kappa}]^{1-\frac{p}{m}}\left\{M^{\frac{p}{m}}\pi(\left|h\right|^{m})^{\frac{p}{m}} + \psi(h, m, \delta_{y})^{\frac{p}{m}}\right\} < \infty,$$

and $\mathbb{E}_{\gamma}[G_{Y_0}(X_0)] = \gamma_1(g_{\star}) - g_{\star}(y).$

4. If $\gamma_i \ll \pi$, $d\gamma_i/d\pi \leq M$ for $i \in \{1,2\}$ and $\mathbb{E}_{\gamma}[\tau^{\kappa}] < \infty$ then

$$\mathbb{E}_{\gamma}\left[|G_{Y_{0}}(X_{0})|^{p}\right] \leq 2^{p} M^{\frac{p}{m}} \zeta(\kappa, m, p) \mathbb{E}_{\gamma}[\tau^{\kappa}]^{1-\frac{p}{m}} \pi(|h|^{m})^{\frac{p}{m}} < \infty,$$

and $\mathbb{E}_{\gamma}[G_{Y_0}(X_0)] = \gamma_1(g_{\star}) - \gamma_2(g_{\star}).$

Proof. All of the parts are deduced from Lemma 19. For the first part, $\psi(h, m, \delta_z)$ is finite for π -almost all z by Lemma 18. For the second part, we add to this that $\mathbb{E}_{x,y}[\tau^{\kappa}] < \infty$ for $\pi \otimes \pi$ -almost all (x, y) by Assumption 1. For the third part, $\psi(h, m, \delta_y)$ is finite for π -almost all y and $\psi(h, m, \gamma_1) \leq M\pi(|h|^m)$ by Lemma 18, while $\mathbb{E}_{\gamma_1, y}[\tau^{\kappa}] \leq M \int \pi(\mathrm{d}x) \mathbb{E}_{x, y}[\tau^{\kappa}] < \infty$ for π -almost all y by Assumption 1. For the fourth part, we add to this that $\psi(h, m, \gamma_2) \leq M\pi(|h|^m)$ by Lemma 18.

4.3 Unbiased approximation of $\pi(h)$

We next demonstrate that the approximation in Definition 7 is indeed unbiased and has finite pth moments under suitable conditions. The proof of Theorem 24 is an application of Theorem 21 and its statement can be compared with Middleton et al. (2020, Theorem 1), which treats the case p = 2, for which we essentially arrive at the same condition for κ and m. The lack-of-bias condition here is less demanding, and we deduce finiteness of higher moments of H for m sufficiently large.

In Propositions 28–29 we establish that the properties obtained for H may be deduced also for averages of lagged and offset estimators that are used in practice following Jacob et al. (2020). We use such unbiased estimators as part of the proposed asymptotic variance estimator SUAVE of Section 3.2. Finally, in Proposition 30 we show that subsampled estimators are also unbiased and have finite *p*th moments under the same conditions, because subsampling is an important aspect of SUAVE that controls its computational cost.

The following lemma guarantees that if an "independent initialization" is used, and $d\mu/d\pi \leq M$, then $\mathbb{E}_{\gamma}[\tau^{\kappa}] < \infty$ is guaranteed by Assumption 1, and similarly lack-of-bias results for γ -almost all (x, y) may be deduced from lack-of-bias results for $\pi \otimes \pi$ -almost all (x, y) **Lemma 22.** Let $\gamma = \mu P \otimes \mu$ with P a π -invariant Markov kernel. Then if $d\mu/d\pi \leq M$ then $d\mu P/d\pi \leq M$ and $d\gamma/d(\pi \otimes \pi) \leq M^2$.

Proof. For $A \in \mathcal{X}$,

$$\mu P(A) = \int \mu(\mathrm{d}x) P(x, A) \le M \int \pi(\mathrm{d}x) P(x, A) = M \pi(A),$$

from which we may deduce that $d\mu P/d\pi \leq M$. It then follows that for $A, B \in \mathcal{X}$,

$$(\mu P \otimes \mu)(A \times B) = \int \mu P(A)\mu(B) \le M^2(\pi \otimes \pi)(A \times B),$$

from which we may conclude.

Lemma 23. If $h, g_{\star} \in L^{1}(\pi)$ and $\mathbb{E}[G_{y}(x)] = g_{y}(x)$ for γ -almost all (x, y), then

$$\mathbb{E}\left[H\right] = \mathbb{E}\left[h(X'_0) + G_{Y'_0}(X'_1)\right] = \pi(h).$$

Proof. We have

$$\mathbb{E}[H] = \mathbb{E}[h(X'_{0}) + G_{Y'_{0}}(X'_{1})]$$

= $\mathbb{E}[h(X'_{0})] + \mathbb{E}[G_{Y'_{0}}(X'_{1})]$
= $\mathbb{E}[h(X'_{0})] + \mathbb{E}[g_{\star}(X'_{1}) - g_{\star}(Y'_{0})]$
= $\mu(h) + \mu P(g_{\star}) - \mu(g_{\star})$
= $\mu(h) - \mu(h - \pi(h))$
= $\pi(h).$

-		

Theorem 24. Under Assumption 1, let $d\mu/d\pi \leq M$, $\mathbb{E}_{\gamma}[\tau^{\kappa}] < \infty$, $h \in L^{m}(\pi)$ for some $m > \kappa/(\kappa-1)$. With H defined in Definition 7, $\mathbb{E}[H] = \pi(h)$, and for $p \geq 1$ such that $\frac{1}{p} > \frac{1}{m} + \frac{1}{\kappa}$,

$$\mathbb{E}\left[\left|H\right|^{p}\right] \leq 2^{p-1}M\zeta(\kappa, m, p) \left\|h\right\|_{L^{m}(\pi)}^{p} \left\{1 + 2^{p}M^{\frac{p}{m}-1}\mathbb{E}_{\gamma}[\tau^{\kappa}]^{1-\frac{p}{m}}\right\} < \infty,$$
(4.5)

where $\zeta(\kappa, m, p)$ is defined in Lemma 19.

Proof. Since $m > \kappa/(\kappa - 1)$ and $\mathbb{E}_{\gamma}[\tau^{\kappa}] < \infty$, Theorem 21 gives $\mathbb{E}[G_y(x)] = g_y(x)$ for γ -almost all (x, y) and Lemma 23 then implies that $\mathbb{E}[H] = \pi(h)$. Using $(a + b)^p \leq 2^{p-1}(a^p + b^p)$ for $a, b \geq 0$, and applying Theorem 21, we obtain

$$\mathbb{E}\left[|H|^{p}\right] \leq 2^{p-1} \left\{ \mathbb{E}\left[|h(X'_{0})|^{p}\right] + \mathbb{E}\left[\left|G_{Y'_{0}}(X'_{1})\right|^{p}\right] \right\}.$$

$$\leq 2^{p-1}\mathbb{E}\left[|h(X'_{0})|^{p}\right] + 2^{2p-1}M^{\frac{p}{m}}\zeta(\kappa,m,p)\mathbb{E}_{\gamma}[\tau^{\kappa}]^{1-\frac{p}{m}}\pi(|h|^{m})^{\frac{p}{m}}.$$

We observe that if $d\mu/d\pi \leq M$ then $\mu(|h|^p) \leq M\pi(|h|^p) \leq M\pi(|h|^m)^{\frac{p}{m}}$, and noting that $1 \leq \zeta(\kappa, m, p)$, we deduce (4.5).

Remark 25. By Theorem 24 it is sufficient that $\kappa > 2$ and $m > 2\kappa/(\kappa - 2)$ for H to have a finite variance. On the other hand, Theorem 14 implies that a CLT holds for h if $\kappa > 1$ and $m > 2\kappa/(\kappa - 1)$, which is weaker. In particular, the stronger condition for Theorem 24 is because finite second moment of the unbiased estimator is shown via finite second moment of the approximation of g_{\star} , and this requires that $g_{\star} \in L^2_0(\pi)$.

For variance reduction purposes, it might be preferable not to use H but instead an unbiased estimator with k-offset and a lag of L between the chains, as described in Appendix A. We show here that the previous results continue to hold for these estimators.

Definition 26. The *L*-lagged and *k*-offset approximation of $\pi(h)$ is

$$H_k^{(L)} = h(X_k') + \sum_{j=1}^{\infty} h(X_{k+jL}') - h(Y_{k+(j-1)L}'),$$

where $k \in \mathbb{N}$, $L \in \mathbb{N}$, $(X'_{t+L}, Y'_t)_{t\geq 0}$ is a time-homogeneous Markov chain with Markov kernel \bar{P} , and $(X'_t)_{t=0}^L$ is a Markov chain with transition kernel P and initial distribution π_0 and $Y'_0 \sim \pi_0$ independent of $(X'_{0:L})$. In particular, $(X'_L, Y'_0) \sim \gamma^{(L)} = \pi_0 P^L \otimes \pi_0$.

Remark 27. The approximation may be viewed as the sum of $h(X'_k)$ and an unbiased approximation $G_{Y'_k}^{(L)}(X'_{k+L})$ of $g_{Y'_k}^{(L)}(X'_{k+L}) = g_{\star}^{(L)}(X'_{k+L}) - g_{\star}^{(L)}(Y'_k)$, where $g_{\star}^{(L)}$ is the mean-zero solution of the Poisson equation for (P^L, h) , i.e.

$$(I - P^L)g_{\star}^{(L)} = h - \pi(h).$$

If $g_{\star}^{(L)} \in L^p(\pi)$ then, noting that

$$(I - P^L)g_{\star}^{(L)} = (I - P)(\sum_{k=0}^{L-1} P^k)g_{\star}^{(L)},$$

we obtain $g_{\star}^{(1)} = (\sum_{k=0}^{L-1} P^k) g_{\star}^{(L)} \in L^p(\pi)$, since P is a bounded linear operator in $L^p(\pi)$.

The following shows that Theorem 24 holds for general $L \ge 1$ and $k \ge 0$, and in fact increasing either of these decreases the upper bound on the moments of the estimator.

Proposition 28. Under Assumption 1, let $h \in L^m(\pi)$ for some $m > \kappa/(\kappa - 1)$, $d\pi_0/d\pi \le M$. For any $L \ge 1$, $k \ge 0$, $\mathbb{E}[H_k^{(L)}] = \pi(h)$ and for $p \ge 1$ such that $\frac{1}{p} > \frac{1}{m} + \frac{1}{\kappa}$,

$$\mathbb{E}\left[\left|H_{k}^{(L)}\right|^{p}\right] \leq 2^{p-1}M\zeta(\kappa,m,p)\left\|h\right\|_{L^{m}(\pi)}^{p}\left\{1+2^{p}M^{1-\frac{p}{m}}\mathbb{E}_{\pi\otimes\pi}\left[\left(1\wedge\frac{\tau-k}{L}\right)^{\kappa}\right]^{1-\frac{p}{m}}\right\} < \infty, \quad (4.6)$$

where $\tau = \inf\{t \ge 0 : X_t = Y_t\}$ for the Markov chain (X, Y) with Markov kernel \overline{P} .

Proof. Recall that $a \vee b$ stands for the maximum and $a \wedge b$ for the minimum of a and b. Since \overline{P}^L is a coupling of P^L with itself and P^L is π -invariant, we seek to apply Theorem 24 to the approximation

$$h(X'_k) + G^{(L)}_{Y'_k}(X'_{k+L}),$$

where the second term is obtained by considering a chain $(X^{(L,k)}, Y^{(L,k)})$ with Markov transition kernel \bar{P}^L , with $(X_0^{(L,k)}, Y_0^{(L,k)}) \sim \gamma_k^{(L)}$, where $\gamma_k^{(L)} = \gamma^{(L)} \bar{P}^k = (\pi_0 P^L \otimes \pi_0) \bar{P}^k$. This is analogous to

the coupled chain described in Section 2.1 which is used in Definition 5. We define

$$\tau_{L,k} = \inf\{t \ge 0 : X_t^{(L,k)} = Y_t^{(L,k)}\},\$$

and we seek to verify that Assumption 1 holds for $\tau_{L,k}$ and obtain a finite bound for $\mathbb{E}_{\gamma_k^{(L)}}^{(L)} \left[\tau_{L,k}^{\kappa} \right]$, where $\mathbb{E}^{(L)}$ denotes expectation w.r.t. to the law of $(X^{(L,k)}, Y^{(L,k)})$. In Theorem 24, we take $\mu = \pi_0 P^k$.

If we define (X, Y) with Markov transition kernel \overline{P} and $(X_0, Y_0) \sim \gamma^{(L)}$, and define $\tau = \inf\{t \ge 0 : X_t = Y_t\}$, we observe that $(X^{(L,k)}, Y^{(L,k)})$ may be taken as a skeleton of this chain, i.e.

$$(X_t^{(L,k)}, Y_t^{(L,k)}) \stackrel{d}{=} (X_{k+tL}, Y_{k+tL}), \qquad t \ge 0.$$

Therefore, we may deduce that

$$au_{L,k} \stackrel{d}{=} 0 \vee \left[\frac{\tau - k}{L} \right],$$

and therefore $\mathbb{E}_{\pi\otimes\pi}[\tau^{\kappa}] < \infty$ implies $\mathbb{E}_{\pi\otimes\pi}^{(L)}\left[\tau_{L,k}^{\kappa}\right] < \infty$. By Lemma 22, we have $d\mu/d\pi = d\pi_0 P^k/d\pi \le M$ and $d\gamma^{(L)}/d(\pi\otimes\pi) \le M^2$, and hence

$$\mathbb{E}_{\gamma_k^{(L)}}^{(L)}\left[\tau_{L,k}^{\kappa}\right] = \mathbb{E}_{\gamma^{(L)}}\left[\left(0 \vee \left\lceil \frac{\tau-k}{L} \right\rceil\right)^{\kappa}\right] \le M^2 \mathbb{E}_{\pi \otimes \pi}\left[\left(0 \vee \left\lceil \frac{\tau-k}{L} \right\rceil\right)^{\kappa}\right].$$

It follows from (4.5) that for $p \ge 1$ such that $\frac{1}{p} > \frac{1}{m} + \frac{1}{\kappa}$,

$$\begin{split} \mathbb{E}\left[\left|H_{k}^{(L)}\right|^{p}\right] &\leq 2^{p-1}M\zeta(\kappa,m,p) \left\|h\right\|_{L^{m}(\pi)}^{p} \left\{1+2^{p}M^{\frac{p}{m}-1}\mathbb{E}_{\gamma^{(L)}}^{(L)}[\tau_{L,k}^{\kappa}]^{1-\frac{p}{m}}\right\} \\ &\leq 2^{p-1}M\zeta(\kappa,m,p) \left\|h\right\|_{L^{m}(\pi)}^{p} \left\{1+2^{p}M^{1-\frac{p}{m}}\mathbb{E}_{\pi\otimes\pi}\left[\left(1\wedge\frac{\tau-k}{L}\right)^{\kappa}\right]^{1-\frac{p}{m}}\right\} \\ &<\infty, \end{split}$$

and that $m > \kappa/(\kappa - 1)$ is sufficient for $\mathbb{E}[H_k^{(L)}] = \pi(h)$.

The following shows that the unbiased signed measure used in Section 3 and described in Appendix A is indeed unbiased for functions with suitably large moments when κ is large enough, and that moments of averaged unbiased estimators are finite under the same conditions as for H.

Proposition 29. Under Assumption 1, let $h \in L^m(\pi)$ for some $m > \kappa/(\kappa-1)$, $d\pi_0/d\pi \le M$, $k, \ell \in \mathbb{N}$ with $k \le \ell$, and define $H_{k:\ell}^{(L)} = \frac{1}{\ell-k+1} \sum_{t=k}^{\ell} H_t^{(L)}$. Then $\mathbb{E}[H_{k:\ell}^{(L)}] = \pi(h)$ and for $p \ge 1$ such that $\frac{1}{p} > \frac{1}{m} + \frac{1}{\kappa}$,

$$\mathbb{E}\left[\left|H_{k:\ell}^{(L)}\right|^{p}\right] \leq 2^{p-1}M\zeta(\kappa,m,p)\left\|h\right\|_{L^{m}(\pi)}^{p}\left\{1+2^{p}M^{1-\frac{p}{m}}\mathbb{E}_{\pi\otimes\pi}\left[\left(1\wedge\frac{\tau-k}{L}\right)^{\kappa}\right]^{1-\frac{p}{m}}\right\} < \infty.$$

Proof. By Proposition 28, if $m > \kappa/(\kappa - 1) > 1$ then $\mathbb{E}[H_t^{(L)}] = \pi(h)$ for all $t \in \{k, \dots, \ell\}$ and so $\mathbb{E}[H_{k:\ell}^{(L)}] = \pi(h)$. Using Minkowski's inequality, we have

$$\mathbb{E}\left[\left|H_{k:\ell}^{(L)}\right|^{p}\right]^{\frac{1}{p}} = \frac{1}{\ell-k+1}\mathbb{E}\left[\left|\sum_{t=k}^{\ell}H_{t}^{(L)}\right|^{p}\right]^{\frac{1}{p}} \le \frac{1}{\ell-k+1}\sum_{t=k}^{\ell}\mathbb{E}\left[\left|H_{t}^{(L)}\right|^{p}\right]^{\frac{1}{p}},$$

from which we may conclude using the fact that the upper bound in (4.6) is non-increasing in k. \Box

We now demonstrate that estimators associated with subsampling the unbiased signed measure $\hat{\pi}$ described in Appendix A are unbiased and have finite *p*th moments under the same conditions as the standard estimator.

Proposition 30. Under Assumption 1, let $h \in L^m(\pi)$ for some $m > \kappa/(\kappa-1)$, $d\pi_0/d\pi \le M$, $k, \ell \in \mathbb{N}$ with $k \le \ell$, and $\hat{\pi} = \sum_{i=1}^N \omega_i \delta_{Z_i}$ be the unbiased signed measure associated with $H_{k:\ell}^{(L)}$ in Proposition 29:

$$\frac{1}{\ell - k + 1} \sum_{t=k}^{\ell} \delta_{X'_t} + \sum_{t=k+L}^{\tau^{(L)} - 1} \min\left\{1, \frac{\lceil (t-k)/L \rceil}{\ell - k + 1}\right\} \left\{\delta_{X'_t} - \delta_{Y'_{t-L}}\right\},$$

where $\tau^{(L)} = \inf\{t \ge L : X'_t = Y'_{t-L}\}$. Define for some $R \ge 1$,

$$S_R = \frac{1}{R} \sum_{i=1}^R N\omega_{K_i} h(Z_{K_i}),$$

where K_1, \ldots, K_R are independent Uniform $\{1, \ldots, N\}$ random variables. Then $\mathbb{E}[S_R] = \pi(h)$ and for $p \ge 1$ such that $\frac{1}{p} > \frac{1}{m} + \frac{1}{\kappa}$,

$$\mathbb{E}\left[\left|S_{R}\right|^{p}\right] \leq \mathbb{E}\left[\left|N\right|^{\kappa}\right]^{1-\frac{p}{m}} M^{\frac{p}{m}} \left\|h\right\|_{L^{m}(\pi)}^{p} \left\{\sum_{i=1}^{\infty} \frac{1}{i^{1+\varepsilon}}\right\}^{1-\frac{p}{\kappa}} < \infty,$$

where $\varepsilon = \frac{\kappa}{m(\kappa-p)} \cdot (\kappa m - \kappa p - mp).$

Proof. The signed measure $\hat{\pi}$ is such that $\hat{\pi}(h) = H_{k:\ell}^{(L)}$. Hence Proposition 29 may be applied to show that $\mathbb{E}[\hat{\pi}(h)] = \pi(h)$ when $m > \kappa/(\kappa - 1)$. It follows that

$$\mathbb{E}[S_R] = \mathbb{E}\left[\mathbb{E}[S_R \mid \hat{\pi}(h)]\right] = \mathbb{E}\left[\hat{\pi}(h)\right] = \pi(h).$$

To determine that $\mathbb{E}[|S_R|^p] < \infty$ for $1 \ge \frac{1}{p} > \frac{1}{m} + \frac{1}{\kappa}$ we define $S_1 = N\omega_K h(Z_K)$ where $K \sim$ Uniform $\{1, \ldots, N\}$. Then S_R is less than S_1 in the convex order, i.e. $S_R \le_{\mathrm{cx}} S_1$ (see, e.g., Shaked & Shanthikumar 2007) for any $R \ge 2$ since one may define S_1 by drawing $K \sim \frac{1}{R} \sum_{i=1}^{R} \delta_{K_i}$ and it is then clear that $\mathbb{E}[S_1 \mid \sigma(K_{1:R}, \omega_{1:N}, Z_{1:N})] = S_R$. It follows that $\mathbb{E}[|S_R|^p] \le \mathbb{E}[|S_1|^p]$ since $x \mapsto |x|^p$ is convex for $p \ge 1$. Since $\hat{\pi}$ is defined so that $\max_{i \in \{1,\ldots,N\}} |\omega_i| \le 1$ and $N \le \ell - k + 1 + 2\tau^{(L)}$, we have by Hölder's inequality

$$\mathbb{E}\left[\left|S_{1}\right|^{p}\right] = \mathbb{E}\left[\left|N\omega_{K}h(Z_{K})\right|^{p}\right] \leq \mathbb{E}\left[\left|N\right|^{\kappa}\right]^{\frac{p}{\kappa}} \mathbb{E}\left[\left|h(Z_{K})\right|^{\frac{\kappa p}{\kappa-p}}\right]^{1-\frac{p}{\kappa}},$$

and since $\mathbb{E}\left[|N|^{\kappa}\right] < \infty$ by Assumption 1 it remains to show that $\mathbb{E}\left[|h(Z_K)|^{\frac{\kappa_p}{\kappa-p}}\right] < \infty$. Now, since

 $\mathbb{P}(K = i \mid \sigma(N, Z_1, \dots, Z_N)) \le i^{-1}$ for all $i \ge 1$, and taking any $\varepsilon > 0$, we obtain for $q = \kappa p/(\kappa - p)$,

$$\mathbb{E}\left[\left|h(Z_{K})\right|^{q}\right] = \sum_{i=1}^{\infty} \mathbb{E}\left[\mathbb{I}(K=i)\left|h(Z_{i})\right|^{q}\right]$$
$$= \sum_{i=1}^{\infty} \mathbb{E}\left[\mathbb{I}(N \ge i, K=i)\left|h(Z_{i})\right|^{q}\right]$$
$$\leq \sum_{i=1}^{\infty} \frac{1}{i} \mathbb{E}\left[\mathbb{I}(N \ge i)\left|h(Z_{i})\right|^{q}\right]$$
$$\leq \sum_{i=1}^{\infty} \frac{1}{i} \mathbb{E}\left[\left(\frac{N}{i}\right)^{\varepsilon}\left|h(Z_{i})\right|^{q}\right]$$
$$\leq \mathbb{E}\left[N^{\kappa}\right]^{\frac{\varepsilon}{\kappa}} \sum_{i=1}^{\infty} \frac{1}{i^{1+\varepsilon}} \mathbb{E}\left[\left|h(Z_{i})\right|^{\frac{\kappa q}{\kappa-\varepsilon}}\right]^{1-\frac{\varepsilon}{\kappa}}.$$

For $\frac{1}{p} > \frac{1}{m} + \frac{1}{\kappa}$, it follows that we may take $\varepsilon = \kappa(m-q)/m$ so that $\kappa q/(\kappa-\varepsilon) = m$. Moreover, since $Z_i \sim \pi_0 P^t$ for some $t \in \mathbb{N}$, $\mathbb{E}[|h(Z_i)|^m] \leq M\pi(|h|^m)$ by Lemma 18 and so using the fact that $(1 - \frac{\varepsilon}{\kappa})(1 - \frac{p}{\kappa}) = \frac{p}{m}$, we obtain

$$\mathbb{E}\left[\left|h(Z_{K})\right|^{q}\right] \leq \mathbb{E}\left[\left|N\right|^{\kappa}\right]^{\frac{p}{\kappa}} \left\{\mathbb{E}\left[N^{\kappa}\right]^{\frac{\varepsilon}{\kappa}} M^{1-\frac{\varepsilon}{\kappa}} \pi(\left|h\right|^{m})^{1-\frac{\varepsilon}{\kappa}} \sum_{i=1}^{\infty} \frac{1}{i^{1+\varepsilon}}\right\}^{1-\frac{p}{\kappa}} \\ = \mathbb{E}\left[\left|N\right|^{\kappa}\right]^{1-\frac{p}{m}} M^{\frac{p}{m}} \left\|h\right\|_{L^{m}(\pi)}^{p} \left\{\sum_{i=1}^{\infty} \frac{1}{i^{1+\varepsilon}}\right\}^{1-\frac{p}{\kappa}},$$

which is finite.

4.4 Unbiased approximation of $\pi(h_0 \cdot g)$

We now look at combinations of unbiased fishy function estimation and unbiased estimation of $\pi(h)$. This will involve estimators $G_y(x)$ at several points x drawn randomly. We first define an alternative representation that will avoid some ambiguity in the following developments. We define a probability measure Q such that, with $U \sim Q$,

$$g_y(x,U) \stackrel{a}{=} G_y(x),$$

and we define an extended distribution $\check{\pi}(dx, du) = \pi(dx)Q(du)$ with $\check{\pi}$ -invariant Markov kernel T(x, u; dy, dv) = P(x, dy)Q(dv), and coupled Markov kernel

$$\bar{T}(x, u, y, v; \mathrm{d}x', \mathrm{d}u', \mathrm{d}y', \mathrm{d}v') = \bar{P}(x, y; \mathrm{d}x', \mathrm{d}y')Q(\mathrm{d}u') \cdot \left\{\mathbb{I}(x' = y')\delta_{u'}(\mathrm{d}v') + \mathbb{I}(x' \neq y')Q(\mathrm{d}v')\right\}.$$

An interpretation of this Markov kernel is that if $(X', U', Y', V') \sim \overline{T}(x, y, u, v; \cdot)$ then $(X', Y') \sim \overline{P}(x, y; \cdot)$ and if X' = Y' then $V' = U' \sim Q$ but if $X' \neq Y'$ then $U', V' \sim Q$ independently.

We use \check{G}^f to indicate that $\check{G}^f_{y,v}(x,u)$ is an unbiased approximation of the fishy function for T and f as opposed to P and h, i.e. such that

$$\mathbb{E}\left[\check{G}_{y,v}^{f}(x,u)\right] = \check{g}_{y,v}^{f}(x,u) := \check{g}_{\star}^{f}(x,u) - \check{g}_{\star}^{f}(y,v)$$

where $\check{g}^f_{\star}(x,u) := \sum_{t=0}^{\infty} T^t f_0(x,u)$, with $f_0 := f - \check{\pi}(f)$, is the fishy function for T and f in $L^1_0(\check{\pi})$.

The Markov chain (X, U, Y, V) has the same meeting time as the Markov chain (X, Y) by construction, so Assumption 1 holds for this chain with π replaced by $\check{\pi}$. Similarly if $d\mu/d\pi \leq M$ then with $\check{\mu} = \mu \otimes Q$ and $\check{\pi} = \pi \otimes Q$ we have $d\check{\mu}/d\check{\pi} \leq M$. Hence, we may apply Theorem 24 to deduce that an unbiased estimator of $\check{\pi}(\phi)$ satisfies $\mathbb{E}[\Phi] = \check{\pi}(\phi)$ and that $\mathbb{E}[|\Phi|^p] < \infty$ if $\phi \in L^m(\check{\pi})$ and $1 \geq \frac{1}{p} > \frac{1}{\kappa} + \frac{1}{m}$.

The following two lemmas provide conditions for $g_y \in L^q(\check{\pi})$ and $h \cdot g_y \in L^s(\check{\pi})$, which are used to analyze both the MCMC estimator of v(P, h) of Section 3.1 and the unbiased estimators of Section 3.2.

Lemma 31. Let $h \in L^m(\pi)$ for some m > 1. Under Assumption 1, for π -almost all $y, g_y \in L^q(\check{\pi})$ for $q \ge 1$ such that $\frac{1}{q} > \frac{1}{m} + \frac{1}{\kappa}$.

Proof. Taking $\gamma = \pi \otimes \delta_y$ in Theorem 21 we obtain that, for π -almost all y,

$$\check{\pi}(|g|^{q}) = \mathbb{E}_{\pi}\left[|G_{y}(X_{0})|^{q}\right] \leq 2^{q-1}\zeta(\kappa, m, q)\mathbb{E}_{\pi, y}[\tau^{\kappa}]^{1-\frac{q}{m}}\left\{\|h\|_{L^{m}(\pi)}^{q} + \psi(h, m, \delta_{y})^{\frac{q}{m}}\right\} < \infty.$$

Lemma 32. Let $h \in L^m(\pi)$ for some m > 1. Under Assumption 1, with $\phi_1(x, u) = h(x)g_y(x, u)$, for π -almost all $y, \phi_1 \in L^s(\check{\pi})$ for $s \ge 1$ such that $\frac{1}{s} > \frac{2}{m} + \frac{1}{\kappa}$.

Proof. Let f(x, u) = h(x). By Hölder's inequality with $\delta \in (0, 1)$,

$$\check{\pi}(|\phi_1|^s) \leq \check{\pi}(|f|^{\frac{s}{\delta}})^\delta \check{\pi}(|g|^{\frac{s}{1-\delta}})^{1-\delta} = \pi(|h|^{\frac{s}{\delta}})^\delta \check{\pi}(|g|^{\frac{s}{1-\delta}})^{1-\delta}.$$

With $q = s/(1-\delta)$, we deduce by Lemma 31 that if $\frac{1}{q} > \frac{1}{m} + \frac{1}{\kappa}$ then $\check{\pi}(|g_y|^q) < \infty$ for π -almost all y. On the other hand, if $s < m\delta$, then $\pi(|h|^{\frac{s}{\delta}}) < \infty$. Taking $\delta = \kappa/(2\kappa + m)$ we find that $m\delta = (1-\delta)(\frac{1}{m} + \frac{1}{\kappa})^{-1}$, and this implies that $\frac{1}{s} > \frac{2}{m} + \frac{1}{\kappa}$ is sufficient for $\check{\pi}(|\phi_1|^s) < \infty$.

Definition 33 (Basic estimator of $\pi(h_0 \cdot g_y)$). Let $H = H_{k:\ell}^{(L)}$ be an unbiased estimator of $\pi(h)$ as defined in Proposition 29, with $d\pi_0/d\pi \leq M$. Then, with random variables independent to those used to define H, let

$$\Phi = \phi(X'_0, U'_0) + \check{G}^{\phi}_{(Y'_0, V'_0)}(X'_1, U'_1), \qquad (4.7)$$

where $d\mu/d\pi \leq M$, $X'_0 \sim \mu$ and $(X'_1, Y'_0) \sim \gamma = \mu P \otimes \mu$ marginally, $U'_0, V'_0, U'_1 \sim Q$ independently and $\phi(x, u) = (h(x) - H) \cdot g_y(x, u)$.

The choice of γ in Definition 33 ensures that $\mathbb{E}_{\gamma}[\tau^{\kappa}] < \infty$ under Assumption 1. The following proposition shows that Φ is indeed an unbiased estimator of $\pi(h_0 \cdot g_y)$, and that it has a *p*th moment if κ and *m* are sufficiently large.

Proposition 34. Under Assumption 1 with $\kappa > 2$, let $h \in L^m(\pi)$ for some $m > 2\kappa/(\kappa - 2)$. With Φ defined in Definition 33, for π -almost all y:

- 1. $\mathbb{E}[\Phi] = \pi(h_0 \cdot g_y).$
- 2. For $p \ge 1$ such that $\frac{1}{p} > \frac{2}{\kappa} + \frac{2}{m}$, $\mathbb{E}[|\Phi|^p] < \infty$.

Proof. To apply Theorem 24 we determine $s \ge 1$ such that $\phi_H \in L^s(\check{\pi})$. Let $\phi_1(x, u) = h(x)g_y(x, u)$ and $\phi_{2,c}(x, u) = cg_y(x, u)$, so that $\phi_H = \phi_1 - \phi_{2,H}$. We find that for $s \ge 1$,

$$\check{\pi}(|\phi_{H}|^{s}) \leq 2^{s-1} \left\{ \check{\pi}(|\phi_{1}|^{s}) + \check{\pi}(|\phi_{2,H}|^{s}) \right\} \leq 2^{s-1} \left\{ \check{\pi}(|\phi_{1}|^{s}) + |H|^{s} \check{\pi}(|g_{y}|^{s}) \right\}.$$

By Lemma 31, $\check{\pi}(|g_y|^s) < \infty$ if $\frac{1}{s} > \frac{1}{m} + \frac{1}{\kappa}$. By Lemma 32, $\check{\pi}(|\phi_1|^s) < \infty$ if $\frac{1}{s} > \frac{2}{m} + \frac{1}{\kappa}$. Hence, $\phi_H \in L^s(\check{\pi})$ for $\frac{1}{s} > \frac{2}{m} + \frac{1}{\kappa}$. By Theorem 24 we have $\mathbb{E}\left[|\Phi|^p \mid H\right] < \infty$ if $\frac{1}{p} > \frac{1}{s} + \frac{1}{\kappa}$, and combining $\frac{1}{s} > \frac{2}{m} + \frac{1}{\kappa}$ with $\frac{1}{p} > \frac{1}{s} + \frac{1}{\kappa}$ we obtain

$$\frac{1}{p} - \frac{1}{\kappa} > \frac{1}{s} > \frac{2}{m} + \frac{1}{\kappa} \iff \frac{1}{p} > \frac{2}{m} + \frac{2}{\kappa}$$

It follows that if $\frac{1}{p} > \frac{2}{m} + \frac{2}{\kappa}$ then there exists $s \in [1, (\frac{2}{m} + \frac{1}{\kappa})^{-1})$ such that

$$\mathbb{E}\left[\left|\Phi\right|^{p} \mid H\right] \leq 2^{p-1} M\zeta(\kappa, s, p) \left\|\phi_{H}\right\|_{L^{s}(\check{\pi})}^{p} \left\{1 + 2^{p} M^{\frac{p}{s}-1} \mathbb{E}_{\gamma}[\tau^{\kappa}]^{1-\frac{p}{s}}\right\} < \infty.$$

We may then deduce that

$$\mathbb{E}\left[\left|\Phi\right|^{p}\right] = \mathbb{E}\left[\mathbb{E}\left[\left|\Phi\right|^{p} \mid H\right]\right] \le 2^{p-1}M\zeta(\kappa, s, p)\left\{1 + 2^{p}M^{\frac{p}{s}-1}\mathbb{E}_{\gamma}[\tau^{\kappa}]^{1-\frac{p}{s}}\right\}\mathbb{E}\left[\left\|\phi_{H}\right\|_{L^{s}(\check{\pi})}^{p}\right],$$

for which it remains to show that the final expectation on the right-hand side is finite. We have

$$\mathbb{E}\left[\|\phi_{H}\|_{L^{s}(\check{\pi})}^{p}\right] \leq 2^{p} \mathbb{E}\left[\{\check{\pi}(|\phi_{1}|^{s}) + |H|^{s} \check{\pi}(|g_{y}|^{s})\}^{\frac{p}{s}}\right]$$
$$\leq 2^{p}\left\{\check{\pi}(|\phi_{1}|^{s})^{\frac{p}{s}} + \mathbb{E}\left[|H|^{p}\right]\check{\pi}(|g_{y}|^{s})^{\frac{p}{s}}\right\}.$$

and $\mathbb{E}\left[|H|^{p}\right] < \infty$ by Proposition 29 if $\frac{1}{p} > \frac{1}{m} + \frac{1}{\kappa}$, which imposes no additional constraints on p or s. Hence, we may conclude that for $\frac{1}{p} > \frac{2}{m} + \frac{2}{\kappa}$, $\mathbb{E}\left[|\Phi|^{p}\right] < \infty$. For the lack-of-bias property, we consider p = 1 and if $m > 2\kappa/(\kappa - 2)$ then, by Theorem 24,

$$\mathbb{E}[\Phi \mid H] = \check{\pi}(\phi_H) = \pi(h \cdot g_y) - H\pi(g_y),$$

and since $\mathbb{E}[H] = \pi(h)$, we may conclude.

Theorem 35. Under Assumption 1 with $\kappa > 2$, let $h \in L^m(\pi)$ for some $m > 2\kappa/(\kappa - 2)$. Let $H = H_{k:\ell}^{(L)}$ be an unbiased estimator of $\pi(h)$ as defined in Proposition 29, with $d\pi_0/d\pi \leq M$. Let $\phi_H(x, u) = (h(x) - H)g_y(x, u)$, and S_R be as in Proposition 30 with the unbiased signed measure approximating $\check{\pi}$ involving random variables independent to those used to define H. Then for π -almost all y:

1.
$$\mathbb{E}[S_R] = \pi(h_0 \cdot g_y)$$

2. For $p \ge 1$ such that $\frac{1}{p} > \frac{2}{m} + \frac{2}{\kappa}$, $\mathbb{E}[|S_R|^p] < \infty$.

Proof. To apply Proposition 30 we determine $s \ge 1$ such that $\phi_H \in L^s(\check{\pi})$. By the same argument as in the proof of Proposition 34, we find that $\phi_H \in L^s(\check{\pi})$ for $\frac{1}{s} > \frac{2}{m} + \frac{1}{\kappa}$. By Proposition 30 we have $\mathbb{E}[|S_R|^p \mid H] < \infty$ if $\frac{1}{p} > \frac{1}{s} + \frac{1}{\kappa}$, and as in the proof Proposition 34 this leads to the constraint

 $\frac{1}{p} > \frac{2}{m} + \frac{2}{\kappa}$. It follows that if $\frac{1}{p} > \frac{2}{m} + \frac{2}{\kappa}$ then there exists $s \in \left(\frac{\kappa p}{\kappa - p}, \left(\frac{2}{m} + \frac{1}{\kappa}\right)^{-1}\right)$ such that

$$\mathbb{E}\left[\left|S_{R}\right|^{p}\mid H\right] \leq \mathbb{E}\left[\left|N\right|^{\kappa}\right]^{1-\frac{p}{s}}M^{\frac{p}{s}}\left\|\phi_{H}\right\|_{L^{s}(\check{\pi})}^{p}\left\{\sum_{i=1}^{\infty}\frac{1}{i^{1+\varepsilon}}\right\}^{1-\frac{p}{\kappa}} < \infty,$$

where $\varepsilon = \frac{\kappa}{s(\kappa-p)} \cdot (\kappa s - \kappa p - sp)$. If $\mathbb{E}\left[\|\phi_H\|_{L^s(\check{\pi})}^p\right] < \infty$ then $\mathbb{E}\left[|S_R|^p\right] = \mathbb{E}\left[\mathbb{E}\left[|S_R|^p \mid H\right]\right] < \infty$. We may deduce that $\mathbb{E}\left[\|\phi_H\|_{L^s(\check{\pi})}^p\right] < \infty$ from the same argument as in the proof of Proposition 34. Hence, we may conclude that for $\frac{1}{p} > \frac{2}{m} + \frac{2}{\kappa}$, $\mathbb{E}\left[|S_R|^p\right] < \infty$. For the lack-of-bias property, we consider p = 1 and, if $m > 2\kappa/(\kappa - 2)$ then, by Proposition 29,

$$\mathbb{E}[S_R \mid H] = \check{\pi}(\phi_H) = \pi(h \cdot g_y) - H\pi(g_y),$$

and since $\mathbb{E}[H] = \pi(h)$, we may conclude.

4.5 Subsampled unbiased asymptotic variance estimator

We show that the basic and subsampled unbiased asymptotic variance estimators are indeed unbiased, and have finite pth moments under the same conditions.

Definition 36. Let H_1 and H_2 be two independent unbiased estimators of $\pi(h)$ and S be a unbiased estimator of $\pi(h^2)$, all of the type described in Proposition 29. Let Φ be as in Definition 33 and define

$$V = -(S - H_1 H_2) + 2\Phi,$$

or similarly for any integer $R \ge 1$ let S_R be as in Theorem 35 and define

$$V_R = -(S - H_1 H_2) + 2S_R.$$

Lemma 37. Under Assumption 1, let $h \in L^m(\pi)$ for some $m > 2\kappa/(\kappa - 1)$. Let H_1 , H_2 and S be as in Definition 36. Then

- 1. $\mathbb{E}[S H_1 H_2] = \pi(h^2) \pi(h)^2 = v(\pi, h).$
- 2. For $p \ge 1$ such that $\frac{1}{p} > \frac{2}{m} + \frac{1}{\kappa}$, $\mathbb{E}[|S H_1 H_2|^p] < \infty$.

Proof. We note that if $h \in L^m(\pi)$ then $h^2 \in L^{m/2}(\pi)$. Hence, we deduce by Proposition 29 that if $m/2 > \kappa/(\kappa - 1)$, i.e. $m > 2\kappa/(\kappa - 1)$ then $\mathbb{E}[S] = \pi(h^2)$ and also $\mathbb{E}[H_1H_2] = \mathbb{E}[H_1]\mathbb{E}[H_2] = \pi(h)^2$. By Minkowski's inequality, for $p \ge 1$:

$$\mathbb{E}\left[|S - H_1 H_2|^p\right]^{\frac{1}{p}} \le \mathbb{E}\left[|S|^p\right]^{\frac{1}{p}} + \mathbb{E}\left[|H_1 H_2|^p\right]^{\frac{1}{p}} \\ = \mathbb{E}\left[|S|^p\right]^{\frac{1}{p}} + \mathbb{E}\left[|H_1|^p\right]^{\frac{1}{p}} \mathbb{E}\left[|H_2|^p\right]^{\frac{1}{p}}$$

and the terms on the right-hand side are finite by Proposition 29 if $\frac{1}{p} > \frac{2}{m} + \frac{1}{\kappa}$.

Theorem 38. Under Assumption 1, let $h \in L^m(\pi)$ for some $m > 2\kappa/(\kappa - 2)$. Let V and V_R be as in Definition 36 with $R \ge 1$. For π -almost all y:

1. $\mathbb{E}[V] = v(P,h)$ and $\mathbb{E}[V_R] = v(P,h)$.

2. For $p \ge 1$ such that $\frac{1}{p} > \frac{2}{m} + \frac{2}{\kappa}$, $\mathbb{E}[|V|^p] < \infty$ and $\mathbb{E}[|V_R|^p] < \infty$.

Proof. By Lemma 37, $\mathbb{E}[S - H_1H_2] = v(\pi, h)$ if $m > 2\kappa/(\kappa - 2)$ and $\mathbb{E}[|S - H_1H_2|^p] < \infty$ for the range of p given. By Proposition 34 and Theorem 35, for π -almost all y, $\mathbb{E}[\Phi] = \mathbb{E}[S_R] = \pi(h_0 \cdot g_y)$ if $m > 2\kappa/(\kappa - 2)$ and $\mathbb{E}[|\Phi|^p]$ and $\mathbb{E}[|S_R|^p]$ are both finite for the range of p given. Hence, for $m > 2\kappa/(\kappa - 2)$ we have $\mathbb{E}[V] = \mathbb{E}[V_R] = v(P, h)$ and we may conclude the finiteness of $\mathbb{E}[|V|^p]$ and $\mathbb{E}[|V_R|^p]$ by Minkowski's inequality.

Remark 39. By Minkowski's inequality we may similarly conclude that any average of estimators of the form given in Definition 36 also has lack-of-bias and moments implied by Theorem 38, and hence that the results apply to (3.5) when $\xi_k^{(j)} = 1/N^{(j)}$ for $k \in \{1, \ldots, N^{(j)}\}$.

Remark 40. If Assumption 1 holds for all $\kappa \geq 1$ (respectively $m \geq 1$), one requires only slightly more than 2 moments of h (respectively τ) to estimate the asymptotic variance consistently and slightly more than 4 moments of h (respectively τ) to approximate the asymptotic variance with a variance in O(1/M), if M is the number of independent unbiased estimators averaged. This seems close to tight, since 4 moments of h are required for the sample variance to have a finite variance in the simpler setting of independent and identically distributed random variables.

4.6 Ergodic Poisson asymptotic variance estimator

The asymptotic variance estimator in (3.2) can be analyzed using somewhat standard convergence theorems. For the CLT in particular, it is helpful to view the Markov chain on the extended space introduced in Section 4.4.

Proposition 41. Under Assumption 1, let X be a Markov chain with Markov kernel P, and $h \in L^m(\pi)$ with $m > 2\kappa/(\kappa - 1)$. For π -almost all X_0 , the CLT holds for h and for π -almost all y, $v(P,h) = -v(\pi,h) + 2\pi(h_0 \cdot g_y)$. The estimator (3.2) with $G = G_y$, satisfies $\hat{v}(P,h) \rightarrow_{a.s.} v(P,h)$ as $t \rightarrow \infty$.

Proof. We have

$$v^{\mathrm{MC}}(h) = \frac{1}{t} \sum_{s=0}^{t-1} h(X_i)^2 - \left\{ \frac{1}{t} \sum_{s=0}^{t-1} h(X_i) \right\}^2,$$

and these terms converge almost surely to $\pi(h^2)$ and $\pi(h)^2$, respectively, as $t \to \infty$ by the Markov chain law of large numbers (see, e.g., Douc et al. 2018, Theorem 5.2.9) and continuous mapping, and hence $v^{\text{MC}}(h) \to_{\text{a.s.}} \pi(h^2) - \pi(h)^2 = \text{var}_{\pi}(h)$. Now consider

$$\frac{1}{t}\sum_{s=0}^{t-1} \left\{ h(X_s) - \pi^{\mathrm{MC}}(h) \right\} G_y(X_s) = \frac{1}{t}\sum_{s=0}^{t-1} h(X_s) G_y(X_s) - \frac{1}{t}\sum_{s=0}^{t-1} \pi^{\mathrm{MC}}(h) G_y(X_s).$$

The assumptions guarantee by Theorem 14 that for π -almost all $y, h \cdot g_y \in L^1(\pi)$ and since $\mathbb{E}[G_y(x)] = g_y(x)$ for π -almost all x by Theorem 21, the first term on the right-hand side converges almost surely to $\pi(h \cdot g_y)$ by the Markov chain law of large numbers, while similarly for the second term we have $\pi^{\mathrm{MC}}(h) \rightarrow_{\mathrm{a.s.}} \pi(h)$ and $\frac{1}{t} \sum_{s=0}^{t-1} G_y(X_s) \rightarrow_{\mathrm{a.s.}} \pi(g_y)$, so the second term converges almost surely to $\pi(h)\pi(g_y)$. Hence, the left-hand side converges almost surely to $\pi(h_0 \cdot g_y)$, and we conclude.

Theorem 42. Under Assumption 1, let X be a Markov chain with Markov kernel P, and $h \in L^m(\pi)$ with $m > 4\kappa/(\kappa - 3)$. For π -almost all X_0 , the estimator (3.2) with $G = G_y$ satisfies a \sqrt{t} -CLT for π -almost all y.

Proof. Define $f = (f_1, \ldots, f_4)$ with $f_1 : (x, u) \mapsto h(x), f_2 : (x, u) \mapsto h(x)^2, f_3 = f_1 \cdot g_y$ and $f_4 = g_y$. We observe that

$$\hat{v}_t(P,h) = \check{\pi}_t(f_1)^2 - \pi_t(f_2) + 2\check{\pi}_t(f_3) - 2\pi_t(f_1)\check{\pi}_t(f_4),$$

where $\check{\pi}_t = \frac{1}{t} \sum_{i=0}^{t-1} \delta_{(X_i,U_i)}$ is the empirical measure of the Markov chain introduced in Section 4.4. Hence, we define

$$Z_t = (\check{\pi}_t(f_1), \check{\pi}_t(f_2), \check{\pi}_t(f_3), \check{\pi}_t(f_4)),$$

and $\mu_Z = \check{\pi}(f) = (\pi(h), \pi(h^2), \pi(h \cdot g_y), \pi(g_y))$. For each $i \in \{1, \ldots, 4\}$, we need to check that $f_i \in L^s(\check{\pi})$ for appropriately large s. We find $f_1 \in L^s(\check{\pi})$ for $s \leq m, f_2 \in L^s(\check{\pi})$ for $s \leq m/2$, $f_3 \in L^s(\check{\pi})$ for $s < (\frac{2}{m} + \frac{1}{\kappa})^{-1}$ by Lemma 32 and $f_4 \in L^s(\pi)$ for $s < (\frac{1}{m} + \frac{1}{\kappa})^{-1}$ by Lemma 31. It follows that all of these are in $L^s(\check{\pi})$ if $s < (\frac{2}{m} + \frac{1}{\kappa})^{-1}$. The CLT then holds for all f_i individually, i.e. there exists $\sigma_i^2 < \infty$ such that

$$\sqrt{t}(Z_{t,i} - \check{\pi}(f_i)) = \sqrt{t}(\check{\pi}_t(f_i) - \check{\pi}(f_i)) \to_d N(0, \sigma_i^2)$$

if $s > 2\kappa/(\kappa - 1)$ by Theorem 14, and combining these inequalities leads to the condition $\kappa > 3$ and $m > 4\kappa/(\kappa - 3)$. Using the Cramér–Wold device, we may then deduce that $\sqrt{n}(Z_n - \mu_Z) \rightarrow_d N(0, \Sigma)$, where

$$\Sigma_{ij} = \operatorname{cov}_{\pi}(f_i, f_j) + \sum_{t=1}^{\infty} \operatorname{cov}_{\pi}(f_i(X_0), f_j(X_t)) + \operatorname{cov}_{\pi}(f_j(X_0), f_i(X_t)) < \infty.$$

Taking $\phi(z) = z_1^2 - z_2 + 2z_3 - 2z_1z_4$, we obtain $\phi(\mu_Z) = v(P, h)$ and by the delta method,

$$\sqrt{t}(\hat{v}_t(P,h) - v(P,h)) = \sqrt{n}(\phi(Z_n) - \phi(\mu_Z)) \rightarrow_d N(0,\sigma^2),$$

where $\sigma^2 = \nabla \phi(\mu_Z)^T \Sigma \nabla \phi(\mu_Z) < \infty$.

5 Numerical experiments

Through numerical experiments we investigate some distinctive features of the proposed estimators.

5.1 Autoregressive process

We start with the autoregressive process $X_t = \phi X_{t-1} + W_t$, where $W_t \sim \text{Normal}(0, 1)$. We set $\phi = 0.99$. The initial distribution is $\pi_0 = \text{Normal}(0, 4^2)$. The target distribution is $\text{Normal}(0, (1 - \phi^2)^{-1})$, and for $h: x \mapsto x$ the asymptotic variance is $v(P, h) = (1 - \phi)^2$. We use a reflection-maximal coupling to define the coupled kernel \overline{P} , see Appendix B. Using coupling-based diagnostics (Biswas et al. 2019) we find evidence that the chain converges to stationarity in less than 500 iterations, and we choose k = 500, L = 250, m = 2500 for unbiased MCMC approximations. The state $y \in \mathbb{X} = \mathbb{R}$, used to define $g = g_y$ in (2.4), is set as y = 0.

We start by estimating the fishy function g(x) using G in (2.5), for a grid of values of x, and using 10³ estimators per value of x. Figure 5.1a shows the estimated fishy function, while Figure 5.1b shows the estimated second moment of G(x) as a function of x. The figures are obtained with the

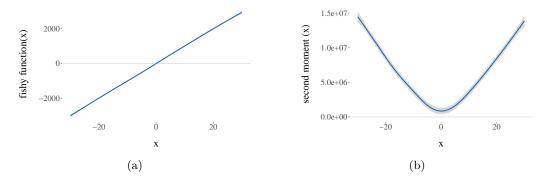


Figure 5.1: Estimation of g(x) (left) and of second moment of the estimator, $\mathbb{E}[G(x)^2]$ (right) in the AR(1) example.

R	estimate $v^{\parallel}(P,h)$	$2 \times \hat{\sigma}$	$\cos t$	fishy cost	variance of $\hat{v}(P,h)$	inefficiency
1	10014	405	5253	162	4.1e+08	$2.2e{+}12$
10	9979	137	6721	1630	4.7e+07	$3.2e{+}11$
50	10040	77	13269	8179	1.5e+07	2.0e+11
100	10051	64	21470	16379	1.0e+07	$2.2e{+}11$

Table 5.1: Unbiased estimation of the asymptotic variance v(P, h), here equal to 10^4 , in the AR(1) example.

stat_smooth function of ggplot2 (Wickham 2016) that fits a generalized additive model using the mgcv package (Wood 2017) and shows the fitted values in full line and a sequence of 95% confidence intervals in a gray ribbon.

The performance of the proposed estimator of v(P,h) is shown in Table 5.1. This is obtained for various values of R (1st column), and $M = 10^4$ independent replicates. The estimates $v^{\parallel}(P,h) = M^{-1} \sum_{m=1}^{M} \hat{v}^{(m)}(P,h)$ are in the second column; here the estimand v(P,h) is equal to 10^4 . The third column provides twice the standard error of $v^{\parallel}(P,h)$, so that the second column \pm the third gives a 95% confidence interval, using the CLT approximation. The fourth column shows the average cost per estimate $\hat{v}(P,h)$, in units of "Markov transition". The fifth column shows the part of the average cost coming from fishy function estimators; it increases linearly with R. The penultimate column shows the variance of each $\hat{v}(P,h)$, which decreases with R but with diminishing returns, and the last column reports the variance multiplied by the average cost, which is known as the inefficiency (Glynn & Whitt 1992). From the last column, increasing R improves the efficiency with diminishing returns. Overall we find that we can get accurate estimates of v(P,h) with parallel runs that each costs about 5000 - 20000 units, depending on the choice of R, and we emphasize the strong efficiency gains in increasing R from 1 to 10 or more.

We compare the proposed method to two families of estimators: "batch means" and "spectral variance" estimators from the mcmcse package (Flegal et al. 2020). These estimators are based on batch sizes determined with the method of Liu et al. (2022). For each class of methods, we try three values of the lugsail parameter, $r \in \{1, 2, 3\}$. We compute these estimators of v(P, h) using chains of lengths in $\{10^4, 10^5, 10^6\}$, and different numbers of parallel chains in $\{4, 8\}$. We base all the results shown here on 400 independent trajectories, thus we obtain 100 independent estimators each based on four chains, and 50 independent estimators each based on eight chains. For each method, we report the estimate, the bias, the mean squared error (MSE), and the total cost equal to number of chains multiplied by the time horizon. Finally, we report the MSE that would be achieved by our proposed

r	# chains	length	estimate	cost	bias	MSE	MSE proposed
1	4	1e + 04	8426	4e+04	-1574	4.9e + 06	9.4e + 06
1	4	1e+05	9259	4e + 05	-741	1.2e+06	8.0e+05
1	4	1e+06	9737	4e + 06	-263	1.9e+05	7.9e + 04
1	8	1e+04	8822	8e+04	-1178	3.0e+06	4.3e + 06
1	8	1e+05	9374	8e+05	-626	6.8e + 05	4.0e+05
1	8	1e+06	9869	8e+06	-131	1.2e+05	4.0e+04
2	4	1e+04	9639	4e+04	-361	5.8e + 06	9.4e+06
2	4	1e+05	9853	4e + 05	-147	1.5e+06	8.0e+05
2	4	1e + 06	10024	4e + 06	24	$3.3e{+}05$	7.9e + 04
2	8	1e + 04	9917	8e+04	-83	4.1e+06	4.3e + 06
2	8	1e + 05	9768	8e + 05	-232	9.2e + 05	4.0e + 05
2	8	1e + 06	10190	8e+06	190	2.6e + 05	4.0e + 04
3	4	1e + 04	10726	4e + 04	726	7.4e + 06	9.4e + 06
3	4	1e+05	10472	4e + 05	472	2.1e+06	8.0e+05
3	4	1e + 06	10324	4e + 06	324	4.9e+05	7.9e + 04
3	8	1e + 04	10850	8e+04	850	5.8e + 06	4.3e + 06
3	8	1e+05	10302	8e+05	302	1.0e+06	4.0e+05
3	8	1e + 06	10417	8e+06	417	4.6e + 05	4.0e+04

Table 5.2: Batch means estimation of the asymptotic variance v(P, h), here equal to 10^4 , in the AR(1) example.

method, using R = 10 (second row of Table 5.1), when generating a number of independent replicates such that the total costs are matched; in Tables 5.2 and 5.3 we refer to this as "MSE proposed", and it can be compared to "MSE".

Table 5.2 presents the results for batch means estimators. We see that r = 1 leads to negativelybiased estimators, while r = 3 leads to positively biased estimators, as anticipated. From the comparison of the MSEs in the last two columns of Table 5.2, we see that the proposed estimator is at least competitive with batch means estimators in this example.

We repeat the same experiments with spectral variance estimation, with the same high-level conclusions; see Table 5.3. We recall that batch means and spectral variance estimators do not in general converge at the Monte Carlo \sqrt{t} rate, where t is the length of the trajectory; see Chakraborty et al. (2019) for batch means estimators. For example, in the tables we see that using 8 chains instead of 4 systematically doubles the cost but does not always halve the MSE. Likewise, multiplying the time horizon by 10 incurs a deterministic ten-fold increase in cost but the MSE is not systematically divided by 10. This contrasts with the proposed method, where averaging $c \ge 1$ times more independent estimators will precisely decrease the variance by c, while the expected cost will be essentially multiplied by c, with the caveat that, when running stochastic simulations on parallel processors, the user might need to wait for the slowest runs to complete in order to avoid biases; see Section 3.3 in Jacob et al. (2020).

5.2 Comparing two MCMC algorithms

Here we consider two MCMC algorithms targeting the same distribution. We wish to determine which algorithm leads to the smallest asymptotic variance. We also illustrate the effect of the selection probabilities ξ following the considerations of Section 3.3.

The target is the posterior distribution in a Cauchy location model, with a Normal prior on the location parameter denoted by θ . We observe n = 3 measurements $z_1 = -8, z_2 = +8, z_3 = +17$,

r	# chains	length	estimate	cost	bias	MSE	MSE proposed
1	4	1e+04	8125	4e+04	-1875	4.7e + 06	9.4e+06
1	4	1e+05	9471	4e + 05	-529	5.8e + 05	8.0e+05
1	4	1e+06	9920	4e + 06	-80	7.4e+04	7.9e+04
1	8	1e+04	8186	8e+04	-1814	3.8e+06	4.3e+06
1	8	1e+05	9484	8e+05	-516	4.0e+05	4.0e+05
1	8	1e+06	9923	8e+06	-77	3.9e+04	4.0e+04
2	4	1e+04	10028	4e + 04	28	2.3e+06	9.4e + 06
2	4	1e+05	10439	4e + 05	439	7.8e+05	8.0e+05
2	4	1e+06	10219	4e + 06	219	1.9e+05	7.9e+04
2	8	1e+04	10125	8e+04	125	1.1e+06	4.3e+06
2	8	1e+05	10459	8e + 05	459	4.8e+05	4.0e+05
2	8	1e+06	10224	8e+06	224	1.2e+05	4.0e+04
3	4	1e+04	11317	4e + 04	1317	4.6e + 06	9.4e + 06
3	4	1e+05	11439	4e + 05	1439	2.8e+06	8.0e+05
3	4	1e+06	10640	4e + 06	640	5.9e + 05	7.9e+04
3	8	1e+04	11426	8e+04	1426	3.3e+06	4.3e+06
3	8	1e+05	11461	8e + 05	1461	2.5e+06	4.0e+05
3	8	1e+06	10645	8e+06	645	5.1e+05	4.0e+04

Table 5.3: Spectral variance estimation of the asymptotic variance v(P, h), here equal to 10^4 , in the AR(1) example.

assumed to be realizations of $\operatorname{Cauchy}(\theta, 1)$. The prior on θ is $\operatorname{Normal}(0, 100)$. We consider the test function $h: x \mapsto x$. The first algorithm considered here is the Gibbs sampler described in Robert (1995), alternating between Exponential and Normal draws:

$$\eta_i | \theta \sim \text{Exponential} \left(\frac{1 + (\theta - z_i)^2}{2} \right) \quad \forall i = 1, \dots, n$$
$$\theta' | \eta_1, \dots, \eta_n \sim \text{Normal} \left(\frac{\sum_{i=1}^n \eta_i z_i}{\sum_{i=1}^n \eta_i + \sigma^{-2}}, \frac{1}{\sum_{i=1}^n \eta_i + \sigma^{-2}} \right),$$

where $\sigma^2 = 100$ is the prior variance. The coupling of this Gibbs sampler is done using common random numbers for the η -variables, and a maximal coupling for the update of θ ; see Appendix B. The second algorithm is a Metropolis–Rosenbluth–Teller–Hastings (MRTH) algorithm with Normal proposal, with standard deviation 10. Its coupling employs a reflection-maximal coupling of the proposals. The state y used to define $g = g_y$ in (2.4) is set to zero. The initial distribution, for both chains, is set to $\pi_0 = \text{Normal}(0, 1)$. Using coupling-based diagnostics, both MCMC algorithms appear to converge in less than 100 iterations and we set k = L = 100 and m = 500.

Figure 5.2a shows the estimated fishy functions for the two algorithms (Gibbs in blue, MRTH in gold), and Figure 5.2b shows the estimated second moments, for a grid of values of x and using 10^3 independent repeats of G(x) for each x. Here the fishy functions g are very different for both algorithms. The fact that g seems uniformly bounded in x for the Gibbs sampler suggests that the asymptotic bias of the associated MCMC ergodic averages could be bounded independently of the initialization, while the situation seems markedly different for MRTH.

Still using the grid of x-values and 10^3 independent estimates per x, we fit generalized additive models (Wood 2017) for the function $x \mapsto \mathbb{E}[G(x)^2]$ for any $x \in \mathbb{R}$, in order to approximate the optimal selection probabilities ξ in (3.7). We then run the proposed estimators of v(P,h), for both algorithms, with R = 5 and $M = 10^3$ independent replicates, using either uniform or optimal selection

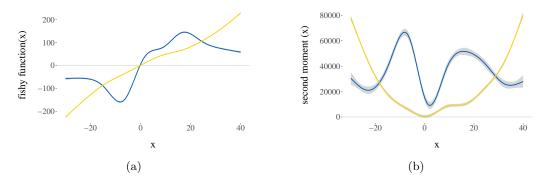


Figure 5.2: Estimation of g(x) (left) and of second moment of the estimator, $\mathbb{E}[G(x)^2]$ (right) in the Cauchy-Normal example, Gibbs in blue, MRTH in yellow.

algorithm	ξ	$v^{\parallel}(P,h)$	$2 \times \hat{\sigma}$	cost	variance of $\hat{v}(P,h)$
Gibbs	uniform	886	62	1188	9.7e + 05
Gibbs	optimal	886	41	1225	4.1e+05
MRTH	uniform	320	31	1110	2.4e+05
MRTH	optimal	329	15	1110	5.4e + 04

Table 5.4: Estimators of v(P, h) for two MCMC algorithms targeting the posterior distribution in the Cauchy-Normal example, using either optimal or uniform selection probabilities ξ .

probabilities. The results are shown in Table 5.4. We see that the use of optimal ξ provides a sizable reduction of variance. We note that the estimates, along with the reported standard errors, are precise enough for us to rank the two asymptotic variances with confidence.

5.3 High-dimensional Bayesian linear regression

We consider a more challenging example, with a linear regression of n = 71 responses on p = 4088predictors of the riboflavin data set (Bühlmann et al. 2014). The model, MCMC algorithm and its coupling are taken from Biswas et al. (2022) and a self-contained description is provided in Appendix C; essentially we use a shrinkage prior on the coefficients (e.g. Bhadra et al. 2019) and the target distribution is the posterior distribution of the regression coefficients along with the global precision, the local precisions, and the variance of the observation noise. The state space is of dimension 2p+2 = 8178. This example motivates the implementation of reservoir sampling to select the states at which to estimate the fishy function, as described in Section 3.3.

Based on preliminary runs, we choose the test function $h: x \mapsto \beta_{2564}$, which is a coordinate of the regression coefficients with a clearly bimodal marginal posterior distribution. Figure 5.3a shows three independent traces of $h(X_t)$ over the first 1000 iterations. Figure 5.3b presents a histogram of β_{2564} , obtained from 10 independent chains run for 50,000 iterations each and discarding 1000 iterations as burn-in. Figure 5.3c shows upper bounds on $|\pi_t - \pi|_{\rm TV}$ obtained with the method of Biswas et al. (2019), using a lag L = 1000 and 10^3 independent meeting times. From this we choose k = L = 1000 and m = 5k.

To define $g = g_y$, we draw y once from the prior, and keep it fixed. We generate $M = 10^3$ independent estimates of v(P,h), for $R \in \{1, 2, 5, 10\}$. The results are summarized in Table 5.5. The estimator $v^{\parallel}(P,h)$ has a relatively small standard error, and we observe tangible gains in efficiency when increasing R.

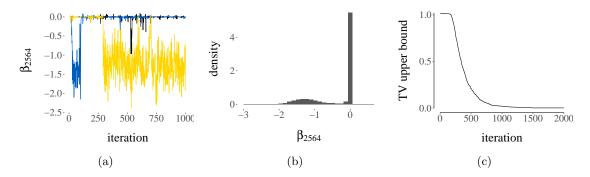


Figure 5.3: Experiments with a Gibbs sampler for high-dimensional Bayesian linear regression. Left: trace of the component β_{2564} of three chains, in different colours, from iteration 10 to 1000. Middle: histogram of β_{2564} , obtained from independent MCMC runs. Right: upper bounds on the total variation distance between the marginal distribution of the chain and the target distribution.

R	$v^{\parallel}(P,h)$	$2 \times \hat{\sigma}$	cost	fishy cost	variance of $\hat{v}(P,h)$	inefficiency
1	82.4	10.3	12335.8	1543.6	2.6e+04	3.2e+08
2	85.6	7.5	13902.6	3110.3	1.4e+04	2.0e+08
5	83.0	4.9	18526.9	7734.6	6.1e+03	1.1e+08
10	81.7	3.5	26333.1	15540.8	3.0e+03	8.0e+07

Table 5.5: Unbiased estimation of the asymptotic variance v(P, h), in the high-dimensional Bayesian linear regression example.

An appeal of the proposed estimator of v(P, h) is that it facilitates efficiency comparisons between unbiased and standard MCMC estimators. This comparison is central in Glynn & Rhee (2014), Agapiou et al. (2018), Jacob et al. (2020) and related works. Indeed, removing the bias is only useful if the incurred loss in efficiency is reasonable. Typically the efficiency comparison involves long runs of MCMC to compute v(P, h). Using the proposed technique all estimators necessary for this efficiency comparison are consistent in the limit of the number of parallel replicates, and can thus benefit largely from parallel processing. In the present example, unbiased MCMC estimators of $\pi(h)$ obtained with k = L = 1000 and m = 5k have a variance around 0.04, an expected cost around 5400, an inefficiency around 214, which is about 2.5 times larger than the inefficiency of MCMC, found to be around 82 according to Table 5.5. As argued in Jacob et al. (2020), that relative inefficiency could be reduced by increasing k and m. Thanks to the proposed SUAVE, we can anticipate that the inefficiency could be reduced by a factor of 2.5 with increased k and m, without running any longer chains.

6 Discussion

When a Markov chain admits an accessible atom α , a solution of the Poisson equation (e.g. Glynn & Meyn 1996) is $g(x) = \mathbb{E}_x \left[\sum_{k=0}^{\sigma_{\alpha}} h_0(X_k)\right]$, where $\sigma_{\alpha} = \inf\{n \ge 0 : X_n \in \alpha\}$. This allows approximation of g pointwise by simulation if one can identify entries into α and one can approximate $h_0 = h - \pi(h)$ pointwise. The approach we took in this article is different in that it does not rely on identifying atoms, and hence may be applicable in scenarios where this regenerative approximation is not implementable. For example, proper atoms may not exist for a given general state space Markov chain, and identification of hitting times of an atom for a suitable split chain as in Mykland et al. (1995) is not always feasible. While it is often possible to define a modified Markov chain that admits an easily identified, accessible atom (Brockwell & Kadane 2005, Lee et al. 2014), the corresponding solution of the Poisson equation may not be similar to that of the original chain. Note also that, when atoms can be identified, one would often use regenerative simulation to approximate the asymptotic variance (Hobert et al. 2002), which can be expressed as $v(P,h) = \pi(\alpha)\mathbb{E}_{\alpha}\left[\left\{\sum_{k=1}^{\tau_{\alpha}} h_0(X_k)\right\}^2\right]$ (see, e.g., Bednorz et al. 2008).

Coupling techniques have been extensively used to study distances between a Markov chain at time t and its limiting distribution. Couplings yield upper bounds on these distances and on the resulting mixing time, and these bounds are rarely sharp. Therefore, without matching lower bounds, coupling techniques cannot determine whether an algorithm converges faster than another. On the other hand, the proposed coupling-based asymptotic variance estimators are unbiased, even with sub-optimal couplings, under conditions such as those presented in Section 4. Thus, with sufficient computing resources we can determine which algorithm leads to the smallest asymptotic variance.

Our experiments suggest that the proposed estimators of v(P, h) are practical and competitive. They only apply to settings where the requisite couplings are available, so that the proposed methods demand more from the user, compared to batch means and spectral methods. On the other hand, the proposed estimators are unbiased, with the important consequence that averages of independent copies achieves the Monte Carlo rate of convergence. This compares favourably to batch means estimators, for which, under general assumptions, convergence occurs at rate $\sqrt{a_n}$, where a_n is the number of batches, and a_n is often chosen as $a_n = n^{1/2}$ or $a_n = n^{2/3}$ where n is the length of the chain (see Theorem 2.1, Chakraborty et al. 2019).

As with other works on unbiased MCMC, it is worth emphasizing that the performance depends on both the MCMC algorithm under consideration, its initialization and its coupling. We refer to the bimodal target in Section 5.1 of Jacob et al. (2020) for a situation where multimodality in the target distribution combined with a poor design of the MCMC sampler leads misleading estimates in finite samples, despite the lack of bias and the finite variance.

Appendix A contains reminders on unbiased MCMC, Appendix B contains reminders on couplings of standard MCMC algorithms, and Appendix C provides details on the Gibbs sampler for highdimensional Bayesian regression in Section 5.3. Appendix D houses the proof of Theorem 14 and Appendix E verifies Assumption 1 for the AR(1) process considered in Section 5.1. Code to reproduce the figures of this article can be found at: https://github.com/pierrejacob/unbiasedpoisson/.

Acknowledgments. Research of AL supported by EPSRC grant 'CoSInES (COmputational Statistical INference for Engineering and Security)' (EP/R034710/1).

References

- Agapiou, S., Roberts, G. O. & Vollmer, S. J. (2018), 'Unbiased Monte Carlo: Posterior estimation for intractable/infinite-dimensional models', *Bernoulli* 24(3), 1726–1786. 6, 32, 37
- Alexopoulos, A., Dellaportas, P. & Titsias, M. K. (2022), 'Variance reduction for Metropolis–Hastings samplers', arXiv preprint arXiv:2203.02268.3
- Andradóttir, S., Heyman, D. P. & Ott, T. J. (1993), 'Variance reduction through smoothing and control variates for Markov chain simulations', ACM Transactions on Modeling and Computer Simulation (TOMACS) 3(3), 167–189. 3

- Bednorz, W., Latuszynski, K. & Latala, R. (2008), 'A regeneration proof of the central limit theorem for uniformly ergodic markov chains', *Electronic Communications in Probability* 13, 85–98. 33
- Bhadra, A., Datta, J., Polson, N. G. & Willard, B. (2019), 'Lasso meets horseshoe: A survey', Statistical Science 34(3), 405–427. 31
- Bhattacharya, A., Chakraborty, A. & Mallick, B. K. (2016), 'Fast sampling with Gaussian scale mixture priors in high-dimensional regression', *Biometrika* p. asw042. 41
- Biswas, N., Bhattacharya, A., Jacob, P. E. & Johndrow, J. E. (2022), 'Coupling-based convergence assessment of some Gibbs samplers for high-dimensional Bayesian regression with shrinkage priors', *Journal of the Royal Statistical Society: Series B (Statistical Methodology)* n/a(n/a). 11, 31, 39, 41
- Biswas, N., Jacob, P. E. & Vanetti, P. (2019), Estimating convergence of Markov chains with L-lag couplings, in 'Advances in Neural Information Processing Systems', pp. 7389–7399. 3, 27, 31, 38
- Bou-Rabee, N., Eberle, A. & Zimmer, R. (2020), 'Coupling and convergence for Hamiltonian Monte Carlo', The Annals of Applied Probability 30(3), 1209–1250. 39
- Brockwell, A. E. & Kadane, J. B. (2005), 'Identification of regeneration times in MCMC simulation, with application to adaptive schemes', *Journal of Computational and Graphical Statistics* 14(2), 436– 458. 32
- Bühlmann, P., Kalisch, M. & Meier, L. (2014), 'High-dimensional statistics with a view toward applications in biology', Annual Review of Statistics and Its Application 1, 255–278. 31
- Chakraborty, S., Bhattacharya, S. K. & Khare, K. (2019), 'Estimating accuracy of the MCMC variance estimator: a central limit theorem for batch means estimators', *arXiv preprint arXiv:1911.00915*. 3, 7, 29, 33
- Chen, X. (1999), Limit theorems for functionals of ergodic Markov chains with general state space, Vol. 139 of Memoirs of the American Mathematical Society, American Mathematical Society. 13
- Craiu, R. V. & Meng, X.-L. (2022), 'Double happiness: enhancing the coupled gains of l-lag coupling via control variates', *Statistica Sinica* 32, 1–22. 38
- Dellaportas, P. & Kontoyiannis, I. (2012), 'Control variates for estimation based on reversible Markov chain Monte Carlo samplers', Journal of the Royal Statistical Society: Series B (Statistical Methodology) 74(1), 133–161. 3
- Devroye, L., Mehrabian, A. & Reddad, T. (2018), 'The total variation distance between highdimensional gaussians', arXiv preprint arXiv:1810.08693. 51
- Douc, R., Moulines, E., Priouret, P. & Soulier, P. (2018), Markov chains, Springer International Publishing. 2, 3, 5, 12, 13, 26, 43, 44, 45
- Duflo, M. (1970), 'Opérateurs potentiels des chaînes et des processus de Markov irréductibles', Bulletin de la Société Mathématique de France 98, 127–164. 4
- Flegal, J. M., Hughes, J., Vats, D. & Dai, N. (2020), mcmcse: Monte Carlo Standard Errors for MCMC, Riverside, CA, Denver, CO, Coventry, UK, and Minneapolis, MN. R package version 1.4-1. 28

- Flegal, J. M. & Jones, G. L. (2010), 'Batch means and spectral variance estimators in Markov chain Monte Carlo', The Annals of Statistics 38(2), 1034–1070. 3, 7
- Gerber, M. & Lee, A. (2020), 'Discussion on the paper by Jacob, O'Leary, and Atchadé', Journal of the Royal Statistical Society: Series B (Statistical Methodology) 82(3), 584–585. 38
- Glynn, P. W. & Infanger, A. (2022), 'Solving Poisson's equation: Existence, uniqueness, martingale structure, and CLT', arXiv preprint arXiv:2202.10404.
- Glynn, P. W. & Meyn, S. P. (1996), 'A Liapounov bound for solutions of the Poisson equation', The Annals of Probability pp. 916–931. 4, 32
- Glynn, P. W. & Rhee, C.-H. (2014), 'Exact estimation for Markov chain equilibrium expectations', Journal of Applied Probability 51(A), 377–389. 3, 6, 8, 32, 37
- Glynn, P. W. & Whitt, W. (1992), 'The asymptotic efficiency of simulation estimators', Operations Research 40(3), 505–520. 28, 38
- Griffeath, D. (1975), 'A maximal coupling for markov chains', Zeitschrift f
 ür Wahrscheinlichkeitstheorie und verwandte Gebiete 31(2), 95–106. 14
- Hastings, W. K. (1970), 'Monte Carlo sampling methods using Markov chains and their applications', Biometrika 57(1), 97–109. 38
- Henderson, S. G. (1997), Variance reduction via an approximating Markov process, PhD thesis, Stanford University. 3
- Hobert, J. P., Jones, G. L., Presnell, B. & Rosenthal, J. S. (2002), 'On the applicability of regenerative simulation in markov chain monte carlo', *Biometrika* **89**(4), 731–743. 33
- Jacob, P. E., O'Leary, J. & Atchadé, Y. F. (2020), 'Unbiased Markov chain Monte Carlo methods with couplings', Journal of the Royal Statistical Society Series B (with discussion) 82(3), 543–600. 3, 4, 6, 7, 8, 10, 17, 29, 32, 33, 37
- Jerrum, M. (1998), Mathematical foundations of the Markov chain Monte Carlo method, *in* 'Probabilistic methods for algorithmic discrete mathematics', Springer, pp. 116–165. 3
- Johndrow, J., Orenstein, P. & Bhattacharya, A. (2020), 'Scalable approximate MCMC algorithms for the horseshoe prior', *Journal of Machine Learning Research* 21(73). 39
- Johnson, V. E. (1996), 'Studying convergence of Markov chain Monte Carlo algorithms using coupled sample paths', *Journal of the American Statistical Association* **91**(433), 154–166. 3
- Johnson, V. E. (1998), 'A coupling-regeneration scheme for diagnosing convergence in Markov chain Monte Carlo algorithms', Journal of the American Statistical Association 93(441), 238–248. 4, 38
- Jones, G. L. (2004), 'On the Markov chain central limit theorem', Probability surveys 1, 299–320. 2
- Kelly, L. J., Ryder, R. J. & Clarté, G. (2021), 'Lagged couplings diagnose Markov chain Monte Carlo phylogenetic inference', arXiv preprint arXiv:2108.13328. 11
- Kontoyiannis, I. & Dellaportas, P. (2009), 'Notes on using control variates for estimation with reversible MCMC samplers', arXiv preprint arXiv:0907.4160.7

- Lee, A., Doucet, A. & Łatuszyński, K. (2014), 'Perfect simulation using atomic regeneration with application to sequential Monte Carlo', *arXiv preprint arXiv:1407.5770*. 32
- Liu, Y., Vats, D. & Flegal, J. M. (2022), 'Batch size selection for variance estimators in MCMC', Method. Comput. Appl. Prob. 24(1), 65–93.
 URL: https://doi.org/10.1007/s11009-020-09841-7 28
- Maxwell, M. & Woodroofe, M. (2000), 'Central limit theorems for additive functionals of markov chains', The Annals of Probability 28(2), 713–724. 13, 45
- Metropolis, N., Rosenbluth, A., Rosenbluth, M., Teller, A. & Teller, E. (1953), 'Equations of state calculations by fast computing machines', J. Chem. Phys. 21(6), 1087–1092. 38
- Meyn, S. & Tweedie, R. (2009), Markov chains and stochastic stability, 2 edn, Cambridge University Press. 2, 15
- Middleton, L., Deligiannidis, G., Doucet, A. & Jacob, P. E. (2020), 'Unbiased Markov chain Monte Carlo for intractable target distributions', *Electronic Journal of Statistics* 14(2), 2842–2891. 17, 37, 45
- Mijatović, A. & Vogrinc, J. (2018), 'On the Poisson equation for Metropolis–Hastings chains', *Bernoulli* **24**(3), 2401–2428. **3**
- Mykland, P., Tierney, L. & Yu, B. (1995), 'Regeneration in Markov chain samplers', Journal of the American Statistical Association **90**(429), 233–241. **3**2
- Neal, R. M. & Pinto, R. L. (2001), Improving Markov chain Monte Carlo estimators by coupling to an approximating chain, Technical report, Department of Statistics, University of Toronto. 3
- Nummelin, E. (1984), General irreducible Markov chains and non-negative operators, number 83, Cambridge University Press. 12
- Owen, A. B. (2017), 'Statistically efficient thinning of a Markov chain sampler', Journal of Computational and Graphical Statistics (just-accepted). 8
- Propp, J. G. & Wilson, D. B. (1996), 'Exact sampling with coupled Markov chains and applications to statistical mechanics', *Random structures and Algorithms* 9(1-2), 223–252. 3
- Robert, C. P. (1995), 'Convergence control methods for Markov chain Monte Carlo algorithms', Statistical Science 10(3), 231–253. 30
- Rosenthal, J. S. (1997), 'Faithful couplings of Markov chains: now equals forever', Advances in Applied Mathematics 18(3), 372 – 381. 4
- Shaked, M. & Shanthikumar, J. G. (2007), Stochastic orders, Springer. 21
- Thorisson, H. (2000), Coupling, stationarity, and regeneration, Vol. 14, Springer New York. 38
- Vanetti, P. & Doucet, A. (2020), 'Discussion on the paper by Jacob, O'Leary, and Atchadé', Journal of the Royal Statistical Society: Series B (Statistical Methodology) 82(3), 584–585. 7
- Vats, D., Flegal, J. M. & Jones, G. L. (2018), 'Strong consistency of multivariate spectral variance estimators in Markov chain Monte Carlo', *Bernoulli* 24(3), 1860–1909. 3, 7

- Vats, D., Flegal, J. M. & Jones, G. L. (2019), 'Multivariate output analysis for markov chain monte carlo', *Biometrika* 106(2), 321–337. 3
- Vitter, J. S. (1985), 'Random sampling with a reservoir', ACM Transactions on Mathematical Software (TOMS) 11(1), 37–57. 11
- Wang, G., O'Leary, J. & Jacob, P. E. (2021), Maximal couplings of the metropolis-hastings algorithm, in 'International Conference on Artificial Intelligence and Statistics', PMLR, pp. 1225–1233. 38
- Wickham, H. (2016), ggplot2: Elegant Graphics for Data Analysis, Springer-Verlag New York. URL: https://ggplot2.tidyverse.org 28
- Wood, S. (2017), Generalized Additive Models: An Introduction with R, 2 edn, Chapman and Hall/CRC. 28, 30

A Unbiased MCMC estimators

Glynn & Rhee (2014) show how coupled Markov chains can be employed to construct unbiased estimators of stationary expectations. These estimators were considered in the Monte Carlo setting by Agapiou et al. (2018). We recall here the variations presented in Jacob et al. (2020) and follow-up works, that rely on a coupled Markov kernel \bar{P} that induces meetings of the two chains.

Specifically, we construct the chains with a time lag $L \in \mathbb{N}$, which is a tuning parameter. The construction is as in Algorithm 2.1. We also introduce a "starting time" $k \in \mathbb{N}$, a "prospective end time" m, with $k \leq m$, which are tuning parameters. Under assumptions provided in Section 4.3 (see also Jacob et al. 2020, Middleton et al. 2020), the following random variable is an unbiased estimator of $\pi(h)$:

$$H_k^{(L)} = h(X_k) + \sum_{j=1}^{\infty} \{h(X_{k+jL}) - h(Y_{k+(j-1)L})\}.$$
 (A.1)

Consider a range of integers k, \ldots, m for $k \leq m$ and associated estimators $H_k^{(L)}, \ldots, H_m^{(L)}$ obtained from the same trajectories $(X_t, Y_t)_{t\geq 0}$. All of these estimators $(H_t^{(L)})_{t=k}^m$ are unbiased, so their average is unbiased and reads

$$H_{k:m}^{(L)} = \frac{1}{m-k+1} \sum_{t=k}^{m} H_t^{(L)}.$$

With some rearrangement and using the formula (A.1), we obtain an alternative representation,

$$H_{k:m}^{(L)} = \frac{1}{m-k+1} \sum_{t=k}^{m} h(X_t) + BC_{k:m}^{(L)},$$
(A.2)

where $BC_{k:m}^{(L)}$ refers to a "bias correction",

$$BC_{k:m}^{(L)} = \sum_{t=k+L}^{\tau^{(L)}-1} \min\left\{1, \frac{\lceil (t-k)/L \rceil}{m-k+1}\right\} \{h(X_t) - h(Y_{t-L})\}.$$
(A.3)

Instead of the above expressions that involve a test function h, we can consider the signed measure

$$\hat{\pi}(dx) = \frac{1}{m-k+1} \sum_{t=k}^{m} \delta_{X_t}(dx) + \sum_{t=k+L}^{\tau^{(L)}-1} \min\left\{1, \frac{\lceil (t-k)/L \rceil}{m-k+1}\right\} \left\{\delta_{X_t} - \delta_{Y_{t-L}}\right\} (dx),$$
(A.4)

as an unbiased approximation of π .

If we count the cost of sampling from the kernel P as one unit, and the cost of sampling from P as one unit if the chains have met already, and two units otherwise, then the random cost of obtaining (A.2), or (A.4), equals $\max(L, m + L - \tau^{(L)}) + 2(\tau^{(L)} - L)$ units.

The above unbiased estimators are to be generated independently in parallel, and averaged to obtain a final approximation of π . Since they are unbiased, the mean squared error is equal to the variance. To compare unbiased estimators with different cost, e.g. to compare different configurations of the tuning parameters k, m, L, we can compute the asymptotic inefficiency defined as the expected cost multiplied by the variance, as described in Glynn & Whitt (1992); the lower value, the better.

A by-product of the above estimator is an upper bound on $|\pi_t - \pi|_{\text{TV}}$ (Biswas et al. 2019), given by

$$\pi_t - \pi|_{\rm TV} \le \mathbb{E}\left[\max\left(0, \left\lceil \frac{\tau^{(L)} - L - t}{L} \right\rceil\right)\right].$$
(A.5)

The upper bound can be estimated using independent replications of the meeting time $\tau^{(L)}$. We can use this bound to choose "burn-in" values, by choosing t such that the estimated upper bound is small. See Craiu & Meng (2022) for an improved upper bound.

B Coupling of MCMC algorithms

For completeness we describe how Metropolis–Rosenbluth–Teller–Hastings (MRTH) algorithms (Metropolis et al. 1953, Hastings 1970) can be coupled in such a way that exact meetings occur. Various relevant considerations are presented in Wang et al. (2021).

Algorithm B.1 describes a simple way of coupling $P(X, \cdot)$ and $P(Y, \cdot)$ where P is the transition associated with MRTH, with proposal transition q and acceptance rate α_{MRTH} . A maximal coupling of two distributions $\mu(dx)$ and $\nu(dy)$ refers to a joint distribution $\gamma(dx, dy)$ with marginals μ and ν , and such that $\mathbb{P}(X = Y)$ is maximized over all such joint distributions. Algorithm B.1 describes a Markov kernel $\overline{P}((X, Y), \cdot)$, that can be employed to generate a pair of chains (X_t) and (Y_t) such that the chains meet at a random time.

Algorithm B.1	A coupled	l Metropolis-	–Rosenbluth–Teller–Hastings kernel	

- 1. Sample (X^{\star}, Y^{\star}) from a maximal coupling of $q(X, \cdot)$ and $q(Y, \cdot)$.
- 2. Sample $U \sim \text{Uniform}(0, 1)$.
- 3. If $U < \alpha_{\text{MRTH}}(X, X^*)$, set $X' = X^*$, otherwise X' = X.
- 4. If $U < \alpha_{\text{MRTH}}(Y, Y^{\star})$, set $Y' = Y^{\star}$, otherwise Y' = Y.
- 5. Return (X', Y').

To fully describe the procedure we provide details on how to sample from maximal couplings of $q(x, \cdot)$ and $q(y, \cdot)$. An algorithm, mentioned in Section 4.5 of Thorisson (2000), and called γ -coupling

in Johnson (1998), is described in Algorithm B.2. The algorithm requires the ability to sample from μ and ν . Note that the cost of executing Algorithm B.2 is random, its expectation is independent of μ and ν , and its variance goes to infinity as $|\mu - \nu|_{\rm TV} \rightarrow 0$. A variant of the algorithm for which the variance is bounded for all μ, ν is described in Gerber & Lee (2020).

Algorithm B.2 Sampling from a maximal coupling of μ and ν .

- 1. Sample $X \sim \mu$.
- 2. Sample $W \sim \text{Uniform}(0, 1)$.
- 3. If $W \leq \nu(X)/\mu(X)$, set Y = X.
- 4. Otherwise, sample $Y^* \sim \nu$ and $W^* \sim \text{Uniform}(0,1)$ until $W^* > \mu(Y^*)/\nu(Y^*)$, and set $Y = Y^*$.
- 5. Return (X, Y).

When μ and ν are Normal distributions with the same variance, an alternative maximal coupling procedure is described in Algorithm B.3; it was proposed in Bou-Rabee et al. (2020). Its cost is deterministic and independent of μ and ν . In the algorithmic description, φ refers to the probability density function of the standard Normal distribution.

Algorithm B.3 Reflection-maximal coupling of Normal (μ_1, Σ) and Normal (μ_2, Σ) .

- 1. Let $z = \Sigma^{-1/2}(\mu_1 \mu_2)$ and e = z/|z|.
- 2. Sample $\dot{X} \sim \mathcal{N}(0_d, I_d)$, and $W \sim \text{Uniform}(0, 1)$.
- 3. If $\varphi(\dot{X})W \leq \varphi(\dot{X}+z)$, set $\dot{Y} = \dot{X}+z$; else set $\dot{Y} = \dot{X}-2(e^T\dot{X})e$.
- 4. Set $X = \Sigma^{1/2} \dot{X} + \mu_1, Y = \Sigma^{1/2} \dot{Y} + \mu_2$, and return (X, Y).

In the case of univariate Normal distributions Normal(μ_1, σ^2) and Normal(μ_2, σ^2), the procedure simplifies to Algorithm B.4. We used Algorithm B.4 to couple AR(1) processes in Section 5.1.

Algorithm B.4 Reflection-maximal coupling of (univariate) Normal(μ_1, σ^2) and Normal(μ_2, σ^2).

- 1. Let $z = (\mu_1 \mu_2)/\sigma$.
- 2. Sample $\dot{X} \sim \text{Normal}(0, 1)$, and $W \sim \text{Uniform}(0, 1)$.
- 3. Set $X = \mu_1 + \sigma \dot{X}$.
- 4. If $W < \varphi(z + \dot{X})/\varphi(\dot{X})$, set Y = X; else set $Y = \mu_2 \sigma \dot{X}$.
- 5. Return (X, Y).

C MCMC for Bayesian linear regression with shrinkage prior

We provide details for the numerical experiments of Section 5.3. The example is taken from Biswas et al. (2022), where the authors consider couplings of the Gibbs sampler of Johndrow et al. (2020).

We provide here a short and self-contained description of one particular version of the Gibbs sampler and its coupling; many more algorithmic considerations can be found in Biswas et al. (2022).

C.1 Model

The context is that of linear regression, with n individuals and p covariates, with $p \gg n$. The generative model is described below, where Y is the outcome, X the vector of explanatory variables, $\beta \in \mathbb{R}^p$ the regression coefficients, $\sigma^2 \in \mathbb{R}_+$ the observation noise, ξ is called the global precision and η_j is the local precision associated with β_j for $j \in \{1, \ldots, p\}$,

$$Y \sim \text{Normal}(X\beta, \sigma^2 I_n),$$

$$\sigma^2 \sim \text{InverseGamma}(a_0/2, b_0/2),$$

$$\xi^{-1/2} \sim \text{Cauchy}(0, 1)^+,$$

for $j = 1, \dots, p$ $\beta_j \sim \text{Normal}(0, \sigma^2/\xi\eta_j), \quad \eta_j^{-1/2} \sim t(\nu)^+.$

The distribution $t(\nu)^+$ refers to the Student t-distribution with ν degrees of freedom, truncated on $(0,\infty)$, with density $x \mapsto (1+x^2/\nu)^{-(\nu+1)/2} \mathbb{1}(x \in (0,\infty))$ up to a multiplicative constant. The hyperparameters are set as $a_0 = 1, b_0 = 1, \nu = 2$. In our experiments we initialize Markov chains from the prior distribution.

C.2 Gibbs sampler

The main steps of the Gibbs sampler under consideration are as follows.

- For j = 1, ..., p, sample each η_j given β, ξ, σ^2 using slice sampling.
- Given η , sample β, ξ, σ^2 :
 - ξ given η using an MRTH step,
 - $-~\sigma^2$ given η,ξ from an Inverse Gamma distribution,
 - $-\beta$ given η, ξ, σ^2 from a p-dimensional Normal distribution.

Overall the computational complexity is of the order of n^2p operations per iteration, therefore it can be used with large p and moderate values of n. Details on each step can be found below.

 η -update. The conditional distribution of η given the rest has density

$$\pi(\eta|\beta,\sigma^{2},\xi) \propto \prod_{j=1}^{p} \frac{e^{-m_{j}\eta_{j}}}{\eta_{j}^{\frac{1-\nu}{2}}(1+\nu\eta_{j})^{\frac{\nu+1}{2}}} \quad \text{where } m_{j} = \frac{\xi\beta_{j}^{2}}{2\sigma^{2}},$$

which we can target with the slice sampler described in Algorithm C.1, applied independently componentwise.

 ξ -update. The conditional distribution of ξ given η has density

$$\pi(\xi|\eta \propto L(y|\xi,\eta)\pi_{\xi}(\xi),$$

Algorithm C.1 Iteration of slice sampling targeting $\eta_j \mapsto (\eta_j^{\frac{1-\nu}{2}}(1+\nu\eta_j)^{\frac{\nu+1}{2}})^{-1}e^{-m_j\eta_j}$ on $(0,\infty)$.

- 1. Sample $V \sim \text{Uniform}(0, 1)$.
- 2. Sample $U_j | \eta_j \sim \text{Uniform}(0, (1 + \nu \eta_j)^{-\frac{\nu+1}{2}})$ by setting $U_j = V \times (1 + \nu \eta_j)^{-\frac{\nu+1}{2}}$.
- 3. Sample $\eta_j | U_j$ from the distribution with unnormalized density $\eta_j \mapsto \eta_j^{s-1} e^{-m_j \eta_j}$ on $(0, T_j)$, with $T_j = (U_j^{-2/(1+\nu)} 1)/\nu$ and $s = (1+\nu)/2$. This can be done by sampling $U^* \sim \text{Uniform}(0, 1)$ and setting

$$\eta_j = \frac{1}{m_j} \gamma_s^{-1} \left(\gamma_s(m_j T_j) U^* \right)$$

where $\gamma_s(x) := \Gamma(s)^{-1} \int_0^x t^{s-1} e^{-t} dt \in [0,1]$ is the cdf of the Gamma(s,1) distribution.

where $L(y|\xi,\eta)$ is the marginal likelihood of the observations given ξ and η , and π_{ξ} is the prior density for ξ . We sample $\xi|\eta$ using a Metropolis–Rosenbluth–Teller–Hastings scheme. Given the current value of ξ , propose $\log(\xi^*) \sim \text{Normal}(\log(\xi), \sigma_{\text{MRTH}}^2)$, where we set $\sigma_{\text{MRTH}} = 0.8$. Then calculate the ratio

$$q = \frac{L(y|\xi^*, \eta)\pi_{\xi}(\xi^*)\xi^*}{L(y|\xi, \eta)\pi_{\xi}(\xi)\xi}$$

using

$$\log(L(y|\xi,\eta)) = -\frac{1}{2}\log(|M_{\xi,\eta}|) - \frac{a_0 + n}{2}\log(b_0 + y^T M_{\xi,\eta}^{-1}y).$$

where $M_{\xi,\eta} := I_n + \xi^{-1} X \operatorname{Diag}(\eta^{-1}) X^T$. Set $\xi := \xi^*$ with probability $\min(1, q)$, otherwise keep ξ unchanged.

 σ^2 -update. Using the same notation $M_{\xi,\eta} = I_n + \xi^{-1} X \operatorname{Diag}(\eta^{-1}) X^T$, the conditional distribution of σ^2 given ξ, η is Inverse Gamma:

$$\sigma^2 | \xi, \eta \sim \text{InverseGamma}\left(\frac{a_0 + n}{2}, \frac{y^T M_{\xi,\eta}^{-1} y + b_0}{2}\right).$$

 β -update. With the notation $\Sigma = X^T X + \xi \text{Diag}(\eta)$, the distribution of β given the rest is Normal with mean $\Sigma^{-1} X^T y$ and covariance matrix $\sigma^2 \Sigma^{-1}$. We can sample from such Normals in a cost of order $n^2 p$ using Algorithm C.2, as described in Bhattacharya et al. (2016).

Algorithm C.2 Sampling from Normal $((X^TX + \xi \text{Diag}(\eta))^{-1}X^Ty, \sigma^2(X^TX + \xi \text{Diag}(\eta))^{-1}).$

- 1. Sample $r \sim \text{Normal}(0, I_p), \delta \sim \text{Normal}(0, I_n)$
- 2. Compute $u = \frac{1}{\sqrt{\xi\eta}}r$, $v = Xu + \delta$.

3. Compute $v^* = M^{-1}(\frac{y}{\sigma} - v)$ where $M = I_n + (\xi)^{-1} X \operatorname{Diag}(\eta^{-1}) X^T$.

- 4. Define U as X^T with the *j*-th row divided by $\xi \eta_j$.
- 5. Return $\beta = \sigma(u + Uv^*)$.

C.3 Coupled Gibbs sampler

We consider only one of the variants in Biswas et al. (2022), which is not necessarily the most efficient but achieves good performance in the experiments of Section 5.3 and is simpler than the "two-scale" coupling described in Biswas et al. (2022). We describe how to couple each update, with the first chain in state $\eta, \xi, \sigma^2, \beta$ and the second in state $\tilde{\eta}, \tilde{\xi}, \tilde{\sigma}^2, \tilde{\beta}$.

 η -update. We consider two strategies to couple the slice sampling updates of η_j , as described in Algorithm C.1.

- 1. We can use a common uniform V in the first step of Algorithm C.1, to define U_j for the first chain and \tilde{U}_j for the second. Then we can sample from a maximal coupling of the distributions of $\eta_j | U_j$ and $\tilde{\eta}_j | \tilde{U}_j$, using Algorithm B.2. This strategy results in a non-zero probability for the event $\{\eta_j = \tilde{\eta}_j\}$.
- 2. We can use a common uniform V in the first step of Algorithm C.1, and then a common uniform U^* in the third step. This is a pure "common random numbers" (CRN) strategy.

We adopt a "switch-to-CRN" strategy: we scan the components $j \in \{1, \ldots, p\}$, and sample $\eta_j, \tilde{\eta}_j$ using the maximal coupling strategy above. If any component fails to meet, we switch to the CRN strategy for the remaining components.

 ξ -update. To update $\xi, \tilde{\xi}$, we draw the proposals in the MRTH step using a maximal coupling as in Algorithm B.2. We then employ a common uniform variable for the two acceptance steps.

 σ^2 -update. To sample $\sigma^2, \tilde{\sigma}^2$, we employ a maximal coupling of Inverse Gamma distributions implemented using Algorithm B.2.

 β -update. We use a CRN strategy, which amounts to using the same draws r, δ in the first step of Algorithm C.2 to sample both β and $\tilde{\beta}$.

D Proof of Theorem 14

Lemma 43 ([Rio, 1993, Theorem 1.1]). Let X and Y be integrable random variables such that

$$\alpha = \sup_{A,B} \mathbb{P}(X \in A, Y \in B) - \mathbb{P}(X \in A)\mathbb{P}(Y \in B) = \sup_{A,B} \operatorname{cov}(\mathbf{1}_A(X), \mathbf{1}_B(Y)),$$

where the supremum is over all measurable sets. Then

$$|\operatorname{cov}(X,Y)| \le 2\int_0^{2\alpha} Q_X(u)Q_Y(u)\mathrm{d}u \le 4\int_0^\alpha Q_X(u)Q_Y(u)\mathrm{d}u,$$

where for a random variable Z, Q_Z is the tail quantile function of |Z|, i.e. $Q_Z(u) = \inf\{t : \mathbb{P}(|Z| > t) \le u\}$.

Lemma 44. Assume that, for all $k \in \mathbb{N}$,

$$\int \pi(\mathrm{d}x) \left\| P^k(x,\cdot) - \pi \right\|_{\mathrm{TV}} \le \rho_k.$$

Then for g, h measurable functions, and A, B measurable sets,

$$|\operatorname{cov}(\mathbf{1}_A(g(X_0)), \mathbf{1}_B(h(X_k)))| \le \rho_k$$

Proof. Denote the preimage of B under h as $h^{-1}(B) = \{x : h(x) \in B\}$. We have

$$\begin{aligned} &|\mathbb{P}_{\pi}(g(X_{0}) \in A, h(X_{k}) \in B) - \mathbb{P}_{\pi}(g(X_{0}) \in A)\mathbb{P}_{\pi}(h(X_{k}) \in B)| \\ &= |\mathbb{E}_{\pi}\left[\mathbf{1}_{A}(g(X_{0}))\mathbb{E}\left[\{\mathbf{1}_{B}(h(X_{k})) - \mathbb{P}_{\pi}(h(X_{k}) \in B)\} \mid \sigma(X_{0})\right]\right]| \\ &= |\mathbb{E}_{\pi}\left[\mathbf{1}_{A}(g(X_{0}))\left\{P^{k}(X_{0}, h^{-1}(B)) - \pi(h^{-1}(B))\right\}\right]| \\ &\leq \mathbb{E}_{\pi}\left[|P^{k}(X_{0}, h^{-1}(B)) - \pi(h^{-1}(B))|\right] \\ &\leq \mathbb{E}_{\pi}\left[||P^{k}(X_{0}, \cdot) - \pi||_{\mathrm{TV}}\right] \\ &\leq \rho_{k}. \end{aligned}$$

Lemma 45. Assume that

$$\int \pi(\mathrm{d}x) \|P^n(x,\cdot) - \pi\|_{\mathrm{TV}} \le \rho_n \le 1, \qquad n \in \mathbb{N}.$$

Then with h such that $\pi(h) = 0$, and $k, \ell \in \mathbb{N}$,

$$\left|\pi(P^{\ell}h \cdot P^{k}h)\right| \le 4 \int_{0}^{\rho_{\ell} \wedge \rho_{k}} Q_{0}(u)^{2} \mathrm{d}u.$$

where Q_0 is the tail quantile function of $|h(X_0)|$.

Proof. We follow the same strategy as in Douc et al. (2018, Lemma 21.4.3). By Lemma 44 with $g = P^{\ell}h$, we obtain

$$\alpha(g(X_0), h(X_k)) \le \rho_k$$

for use in Lemma 43. It follows that

$$\begin{aligned} \left| \pi(P^{\ell}h \cdot P^{k}h) \right| &= \left| \operatorname{cov}(g(X_{0}), h(X_{k})) \right| \\ &\leq 2 \int_{0}^{2\rho_{k}} Q_{g(X_{0})}(u) Q_{h(X_{k})}(u) \mathrm{d}u \\ &\leq 4 \int_{0}^{\rho_{k}} Q_{g(X_{0})}(u) Q_{h(X_{k})}(u) \mathrm{d}u \end{aligned}$$

where Q_Z is the tail quantile function of |Z|. Since $h(X_k)$ has the same distribution as $h(X_0)$, $Q_{h(X_k)} = Q_0$. On the other hand by Douc et al. (2018, Lemma 21.A.3) we have $\int_0^a Q_{g(X_0)}(u)^2 du \leq \int_0^a Q_0(u)^2 du$.

Hence, by Cauchy–Schwarz, we have

$$\begin{aligned} \left| \pi (P^{\ell} h \cdot P^{k} h) \right| &\leq 4 \int_{0}^{\rho_{k}} Q_{g(X_{0})}(u) Q_{h(X_{k})}(u) \mathrm{d}u \\ &\leq 4 \left\{ \int_{0}^{\rho_{k}} Q_{g(X_{0})}(u)^{2} \mathrm{d}u \right\}^{1/2} \left\{ \int_{0}^{\rho_{k}} Q_{0}(u)^{2} \mathrm{d}u \right\}^{1/2} \\ &\leq 4 \int_{0}^{\rho_{k}} Q_{0}(u)^{2} \mathrm{d}u. \end{aligned}$$

By interchanging the use of k and ℓ , we obtain the final bound.

The following Lemma is similar to Douc et al. (2018, Theorem 21.4.4).

Lemma 46. Assume that

$$\int \pi(\mathrm{d}x) \|P^n(x,\cdot) - \pi\|_{\mathrm{TV}} \le \rho_n \le 1, \qquad n \in \mathbb{N},$$

and let $h \in L_0^m(\pi)$. Then

1. $\left|\pi(P^{k}h \cdot P^{\ell}h)\right| \leq 4 \left\|h\right\|_{L^{m}(\pi)}^{2} \frac{m}{m-2} \left(\rho_{k} \wedge \rho_{\ell}\right)^{\frac{m-2}{m}}.$ 2. If $g_{\star} \in L_{0}^{1}(\pi)$ and $\sum_{k=0}^{\infty} \rho_{k}^{\frac{m-2}{m}} < \infty$, then $\pi(h \cdot g_{\star}) < \infty$.

Proof. We have by Markov's inequality

$$\mathbb{P}_{\pi}(|h(X_0)| > t) \le \pi(|h|^m)/t^m,$$

from which we may deduce that $Q_0(u) \leq \|h\|_{L^m(\pi)} \, u^{-1/m}$ and so

$$\int_0^a Q_0(u)^2 \mathrm{d}u \le \|h\|_{L^m(\pi)}^2 \, \frac{m}{m-2} a^{\frac{m-2}{m}}.$$

By Lemma 45, it follows that

$$\left| \pi (P^k h \cdot P^\ell h) \right| \le 4 \int_0^{\rho_k \wedge \rho_\ell} Q_0(u)^2 \mathrm{d}u \le 4 \|h\|_{L^m(\pi)}^2 \frac{m}{m-2} \left(\rho_k \wedge \rho_\ell\right)^{\frac{m-2}{m}}.$$

Moreover, if $g_{\star} \in L_0^1(\pi)$,

$$\pi(h \cdot g_{\star}) = \sum_{k=0}^{\infty} \pi(h \cdot P^{k}h)$$
$$\leq \sum_{k=0}^{\infty} |\pi(h \cdot P^{k}h)|$$
$$\leq 4 \|h\|_{L^{p}(\pi)}^{2} \frac{m}{m-2} \sum_{k=0}^{\infty} \rho_{k}^{\frac{m-2}{m}},$$

from which we may conclude.

Proof of Theorem 14. Without loss of generality, assume $\pi(h) = 0$. By Theorem 13, we have $g_{\star} \in L_0^1(\pi)$ since $\kappa > 1$ and $m > 2\kappa/(\kappa - 1) > \kappa/(\kappa - 1)$. Then, by Proposition 12 and Lemma 46 we obtain

 $\pi(h \cdot g_{\star}) < \infty$. For the CLT, we appeal to Maxwell & Woodroofe (2000), for which it is sufficient to show that

$$\sum_{n\geq 1} n^{-3/2} \|V_n h\|_{L^2(\pi)} < \infty, \tag{D.1}$$

where $V_n f = \sum_{k=0}^{n-1} P^k f$, and v(P,h) is then equal to $\lim_{n\to\infty} n^{-1} \mathbb{E}_{\pi} \left[\left\{ \sum_{i=1}^n h_0(X_i) \right\}^2 \right]$. Now, since $g_{\star} \in L_0^1(\pi)$ we have $V_n h_0 = \sum_{k=0}^{n-1} P^k (I-P) g_{\star} = g_{\star} - P^n g_{\star}$, and we find using Lemma 46,

$$\begin{aligned} \|V_n(h)\|_{L^2(\pi)}^2 &= \int \pi(\mathrm{d}x) \left\{g_\star(x) - P^n g_\star(x)\right\}^2 \\ &= \int \pi(\mathrm{d}x) \left\{\sum_{k=0}^{n-1} P^k h(x)\right\}^2 \\ &= \int \pi(\mathrm{d}x) \sum_{k=0}^{n-1} \sum_{\ell=0}^{n-1} P^k h(x) P^\ell h(x) \\ &\leq \sum_{k=0}^{n-1} \sum_{\ell=0}^{n-1} \left|\int \pi(\mathrm{d}x) P^k h(x) P^\ell h(x)\right| \\ &\leq 4 \|h\|_{L^m(\pi)}^2 \frac{m}{m-2} \sum_{k=0}^{n-1} \sum_{\ell=0}^{n-1} (\rho_k \wedge \rho_\ell)^{\frac{m-2}{m}} \\ &\leq 4 \|h\|_{L^m(\pi)}^2 \frac{m}{m-2} \sum_{k=0}^{n-1} \sum_{\ell=0}^{n-1} a_k \wedge a_\ell, \end{aligned}$$

where we define $a_k = \min\{1, \mathbb{E}_{\pi \otimes \pi}[\tau^{\kappa}]^{\frac{m-2}{m}}(k+1)^{-\kappa \frac{m-2}{m}}\}$ by Proposition 12. Since (a_k) is non-increasing, we may deduce that

$$\sum_{k=0}^{n-1} \sum_{\ell=0}^{n-1} a_k \wedge a_\ell = \sum_{k=0}^{n-1} (2k+1)a_k.$$

It follows that

$$\sum_{k=0}^{n-1} (2k+1)a_k \le 2\sum_{k=0}^{n-1} (k+1)a_k \le 2\mathbb{E}_{\pi\otimes\pi}[\tau^{\kappa}]^{\frac{m-2}{m}} \sum_{k=0}^{n-1} (k+1)^{1-\kappa\frac{m-2}{m}},$$

and this is $O(n^{1-2\epsilon})$ for some $\epsilon > 0$ since $m > 2\kappa/(\kappa-1)$. Hence, $\|V_nh\|_{L^2(\pi)} = O(n^{1/2-\epsilon})$ and (D.1) is satisfied. Since $\pi(h_0 \cdot g_\star) < \infty$, this implies that $\lim_{n\to\infty} n^{-1}\mathbb{E}\left[\left\{\sum_{i=1}^n h_0(X_i)\right\}^2\right] = \pi(h_0 \cdot g_\star) - \pi(h_0^2)$ by Douc et al. (2018, Lemma 21.2.7), and we conclude.

E Verifying the assumptions in the AR(1) case

Assumption 1 may be verified abstractly using polynomial drift and minorization via the argument in Middleton et al. (2020, Theorem 2) by strengthening their Assumption 5 to include $\pi(V) < \infty$. We demonstrate here how one can verify Assumption 1 directly in the AR(1) example, for which we find that Assumption 1 holds with any $\kappa > 1$ since the survival function decays geometrically.

A Markov chain X is an AR $(1, \phi, \sigma^2)$ chain if for a sequence of independent Normal(0, 1) random variables $Z = (Z_n)$, $X_n = \phi X_{n-1} + \sigma Z_n$ for all $n \ge 1$. We shall assume here that $\phi \in (0, 1)$. We use the reflection-maximal coupling in Algorithm B.4 to construct a Markovian coupling of two AR $(1, \phi, \sigma^2)$

chains X and Y started from x_0 and y_0 , respectively. For convenience in this section, we describe the reflection-maximal coupling of Normal (x, σ^2) and Normal (y, σ^2) as follows:

- 1. Set $z \leftarrow (x y)/\sigma$.
- 2. Sample $W \sim \text{Normal}(0, 1)$.
- 3. Sample $B \sim \text{Bernoulli}(1 \wedge \frac{\varphi(z+W)}{\varphi(W)})$, where φ is the standard Normal probability density function.
- 4. If B = 1, output $(x + \sigma W, x + \sigma W)$.
- 5. If B = 0, output $(x + \sigma W, y \sigma W)$.

Algorithm E.1 Simulating pairs of AR $(1, \phi, \sigma^2)$ chains with reflection-maximal coupling.

- 1. Set $X_0 \leftarrow x_0, Y_0 \leftarrow y_0$.
- 2. For n = 1, 2, ... sample (X_n, Y_n) from the reflection-maximal coupling of Normal $(\phi X_{n-1}, \sigma^2)$ and Normal $(\phi Y_{n-1}, \sigma^2)$.

Lemma 47. For Algorithm E.1, the meeting time $\tau = \inf\{n \ge 1 : X_n = Y_n\}$ satisfies

$$\mathbb{P}_{x_0,y_0}(\tau > n) = \mathbb{E}_{d_0}\left[\prod_{i=0}^{n-1} G(D_i, D_{i+1})\right],\,$$

where $D = (D_n)$ is an AR $(1, \phi, 1)$ chain with $d_0 = (x_0 - y_0)/(2\sigma)$ and $G(x, x') = (1 - \exp\{-2\phi x x'\})_+$.

Proof. We consider the following equivalent construction of X and Y as in Algorithm E.1. Let (W_n) be a sequence of independent Normal(0, 1) random variables. Set $X_0 = x_0$ and define

$$X_n = \phi X_{n-1} + \sigma W_n, \qquad n \ge 1,$$

and then let $Y'_0 = y_0$ and define

$$Y'_n = \phi Y'_{n-1} - \sigma W_n, \qquad n \ge 1.$$

We can then define (B_n) to be a sequence of conditionally independent Bernoulli random variables with

$$B_n \sim \text{Bernoulli} \left(1 \land g(X_{n-1}, Y_{n-1}, W_n) \right),$$

where $g(x, y, w) = \varphi \left(\phi \frac{(x-y)}{\sigma} + w \right) / \varphi(w)$. X is the Markov chain described by the algorithm, while Y' is the Markov chain associated with the Y chain when the Bernoulli random variables B_n take the value 0 for all n. In particular, if $\tau = \inf\{n \ge 1 : B_n = 1\}$ then $Y_n = Y'_n$ for $n \in \{0, \ldots, \tau - 1\}$ and $Y_n = X_n$ for $n \ge \tau$. Hence, the meeting time τ can be determined by analyzing the X and Y' chains, and in particular

$$\mathbb{P}_{x_0,y_0}(\tau > n) = \mathbb{E}_{x_0,y_0}\left[\prod_{i=0}^{n-1} (1 - 1 \land g(X_i, Y_i, W_{i+1}))\right] = \mathbb{P}_{d_0}(\tau > n).$$

Now define $D_n = (X_n - Y'_n)/(2\sigma)$. We notice that this is an AR $(1, \phi, 1)$ chain with

$$D_n = \phi D_{n-1} + W_n$$

and that we may re-express the conditional distribution of B_n as

$$B_n \sim \text{Bernoulli}\left(1 \wedge \frac{\varphi\left(2\phi D_{n-1} + W_n\right)}{\varphi(W_n)}\right),$$

where

$$\frac{\varphi \left(2\phi D_{n-1} + W_n\right)}{\varphi(W_n)} = \exp\left\{-2\phi D_{n-1}(\phi D_{n-1} + W_n)\right\} \\ = \exp\left\{-2\phi D_{n-1}D_n\right\}.$$

It follows that, with $d_0 = (x_0 - y_0)/(2\sigma)$,

$$\mathbb{P}_{x_0,y_0}(\tau > n) = \mathbb{P}_{x_0,y_0} (B_1 = 0, \dots, B_n = 0)$$

= $\mathbb{P}_{d_0} (B_1 = 0, \dots, B_n = 0)$
= $\mathbb{E}_{d_0} \left[\prod_{i=1}^n (1 - \exp\{-2\phi D_{i-1} D_i\})_+ \right]$
= $\mathbb{E}_{d_0} \left[\prod_{i=0}^{n-1} G(D_i, D_{i+1}) \right].$

This equivalence suggests the relevance of that expectation with respect to an AR $(1, \phi, 1)$ chain, which we bound below. The proof is delayed to the end of this appendix as it requires several intermediate results.

Proposition 48. Let X be $AR(1, \phi, 1)$ and P its corresponding Markov kernel. Then

$$\mathbb{E}_{x}\left[\prod_{i=0}^{n-1} G(X_{i}, X_{i+1})\right] \leq \left(\frac{2}{\tilde{\beta}} + |x| + 3\right) \left\{\tilde{\beta}^{\frac{\log(\phi)}{\log(\tilde{\beta}) + \log(\phi)}}\right\}^{n},$$

where $\tilde{\beta} = \beta^{\delta}$, with $\beta = (1 + \phi^2)/2$, $b = 2 - \phi^2$, $h = 1 - \frac{1}{\sqrt{2}} \exp\left\{-\frac{3\phi^2}{1 - \phi^2}\right\}$, $\delta = \frac{\log h}{\log h + \log \beta - \log b}$.

Combining Lemma 47 with Proposition 48, we obtain the following.

Corollary 49. For Algorithm E.1, the meeting time $\tau = \inf\{n \ge 1 : X_n = Y_n\}$ satisfies

$$\mathbb{P}_{x_0,y_0}(\tau > n) = \tilde{C}(x,y)\bar{\beta}^n,$$

where with the same constants as in Proposition 48, $\tilde{C}(x,y) = \frac{2}{\tilde{\beta}} + |\frac{x-y}{2\sigma}| + 3$ and $\bar{\beta} = \tilde{\beta}^{\frac{\log(\phi)}{\log(\tilde{\beta}) + \log(\phi)}}$, and satisfies $\pi \otimes \pi(\tilde{C}) < \infty$.

We see that the dependence on σ and |x - y| is fairly mild. On the other hand, if one calculates the dependence of $\bar{\beta}$ on ϕ , one finds that it deteriorates quickly as $\phi \nearrow 1$, even though it remains less than 1. In contrast, numerical experiments suggest that the true geometric rate is in fact ϕ , but we are not aware of a proof technique that is able to capture such a rate. Indeed, the calculations we have used to provide a rigorous bound are similar to those used to provide quantitative convergence rates for Markov chains more generally and these are often loose in practice.

Lemma 50. Let X be a Markov chain with Markov kernel P. Assume there exists $V \ge 1$, $(\beta, b) \in (0,1) \times [1,\infty)$ such that for some set $C \subset \mathbb{X}$,

$$PV(x) \le \beta V(x) \mathbf{1}_{C^{\complement}}(x) + bV(x) \mathbf{1}_{C}(x),$$

where C^{\complement} is the complement $\mathbb{X} \setminus C$. Then for $G : \mathbb{X} \times \mathbb{X} \to [0, 1]$,

$$A_n = \mathbb{E}_x \left[\prod_{i=0}^{n-1} G(X_i, X_{i+1}) \right] \le V(x)^{\delta} \beta^{\delta n} \le V(x) \beta^{\delta n},$$

where we may take $\delta = \log h/(\log h + \log \beta - \log b) \in (0,1)$ for any $(0,1) \ni h \ge \sup_{x \in C} \mathbb{E}_x [G(x, X_1)]$. *Proof.* By Hölder's inequality and the assumptions we have for any $\delta \in (0,1)$,

$$P\left\{G(x,\cdot)^{1-\delta}V(\cdot)^{\delta}\right\}(x) \leq \left\{PG(x,\cdot)(x)\right\}^{1-\delta}\left\{PV(x)\right\}^{\delta}$$
$$\leq \mathbf{1}_{C^{\mathfrak{g}}}(x)\beta^{\delta}V(x)^{\delta} + \mathbf{1}_{C}(x)h^{1-\delta}b^{\delta}V(x)^{\delta}$$
$$= \beta^{\delta}V(x)^{\delta},$$

where the equality is due to the specific choice of δ . Now, since $0 \leq G \leq 1$ and $V \geq 1$, we have

$$A_n \leq \mathbb{E}_x \left[\left\{ \prod_{i=0}^{n-1} G(X_i, X_{i+1})^{1-\delta} \right\} V(X_n)^{\delta} \right] =: B_n.$$

It follows that

$$B_{n} = \mathbb{E}_{x} \left[\left\{ \prod_{i=0}^{n-2} G(X_{i}, X_{i+1})^{1-\delta} \right\} P \left\{ G(X_{n-1}, \cdot)^{1-\delta} V(\cdot)^{\delta} \right\} (X_{n-1}) \right]$$
$$\leq \mathbb{E}_{x} \left[\left\{ \prod_{i=0}^{n-2} G(X_{i}, X_{i+1})^{1-\delta} \right\} \beta^{\delta} V(X_{n-1})^{\delta} \right]$$
$$= \beta^{\delta} B_{n-1},$$

and hence that $A_n \leq \beta^{n\delta} V(x)^{\delta}$.

Proposition 51. Let X be $AR(1, \phi, 1)$ and P its corresponding Markov kernel. Then

$$PV(x) \le \beta V(x) \mathbf{1}_{C^{\mathsf{G}}}(x) + bV(x) \mathbf{1}_{C}(x),$$

where $V(x) = 1 + (1 - \phi^2) x^2$, $\beta = (1 + \phi^2)/2$, $C = \left\{ x : x^2 \le \frac{3}{1 - \phi^2} \right\}$, $b = 2 - \phi^2$, and $\sup_{x \in C} \mathbb{E}_x[G(x, X_1)] \le h = 1 - \frac{1}{\sqrt{2}} \exp\left\{ -\frac{3\phi^2}{1 - \phi^2} \right\}.$ Hence,

$$\mathbb{E}_x\left[\prod_{i=0}^{n-1} G(X_i, X_{i+1})\right] \le V(x)\tilde{\beta}^n,$$

where

$$\delta = \frac{\log h}{\log h + \log \beta - \log b} \in (0, 1), \qquad \tilde{\beta} = \beta^{\delta}.$$

Proof. Let $a = 1 - \phi^2$. We have

$$PV(x) = 1 + a\mathbb{E}\left[\left(\phi x + W\right)^2\right]$$
$$= 1 + a\phi^2 x^2 + a$$
$$= \phi^2 V(x) + 1 - \phi^2 + a.$$

Now take $\beta = (1 + \phi^2)/2$. Then we find

$$PV(x) \le \beta V(x) \mathbf{1}_{C^{\complement}}(x) + bV(x) \mathbf{1}_{C}(x),$$

where

$$C = \left\{ x : x^2 \le \frac{3}{1 - \phi^2} \right\},$$

and $b = 1 + a = 2 - \phi^2$. With $G(x, x') = (1 - \exp{\{-2\phi x x'\}})_+$, we find

$$\mathbb{E}_{x}[G(x, X_{1})] = \int \left\{ 1 - \frac{\varphi(2\phi x + w)}{\varphi(w)} \right\}_{+} \varphi(w) dw$$
$$= \int \left\{ \varphi(w) - \varphi(2\phi x + w) \right\}_{+} dw$$
$$= \|\operatorname{Normal}(0, 1) - \operatorname{Normal}(-2\phi x, 1)\|_{\mathrm{TV}}$$
$$= 2\Phi(\phi|x|) - 1$$
$$\leq 1 - \frac{1}{\sqrt{2}} \exp\left\{ - (\phi x)^{2} \right\},$$

and so we may take

$$h = \sup\left\{1 - \frac{1}{\sqrt{2}} \exp\left\{-(\phi x)^2\right\} : x^2 \le \frac{3}{1 - \phi^2}\right\}$$
$$= 1 - \frac{1}{\sqrt{2}} \exp\left\{-\frac{3\phi^2}{1 - \phi^2}\right\}.$$

We conclude by Lemma 50.

In combination with Lemma 47, we obtain the following.

Corollary 52. For Algorithm E.1, the meeting time $\tau = \inf\{n \ge 1 : X_n = Y_n\}$ satisfies

$$\mathbb{P}_{x_0,y_0}(\tau > n) = \tilde{C}(x,y)\tilde{\beta}^n$$

where $\tilde{\beta} \in (0,1)$ is as in Proposition 51, and $\tilde{C}(x,y) = 1 + (1-\phi^2) \left(\frac{x_0-y_0}{2\sigma}\right)^2$ satisfies $\pi \otimes \pi(\tilde{C}) < \infty$.

In the above, the dependence of \tilde{C} on $(x_0 - y_0)^2$ is suboptimal, and we can improve this via the the following result.

Lemma 53. Let X be a Markov chain and

$$\mathbb{P}_{\nu}(\tau > n) = \mathbb{E}_{\nu}\left[\prod_{i=0}^{n-1} G(X_i, X_{i+1})\right], \qquad n \in \mathbb{N},$$

for some $G: \mathbb{X}^2 \to [0,1]$. Then for any distribution $\mu, m \in \mathbb{N}$ and $k \in \{0, \ldots, m\}$,

$$\mathbb{P}_x(\tau > m) \le \mathbb{P}_\mu(\tau > m - k) + 2 \left\| P^k(x, \cdot) - \mu \right\|_{\mathrm{TV}}.$$

Proof. Let $k \in \{0, \ldots, m\}$. With $\mu_k(\cdot) = P^k(x, \cdot)$, we have

$$\mathbb{P}_x(\tau > m) = \mathbb{E}_x \left[\prod_{i=0}^{m-1} G(X_i, X_{i+1}) \right]$$
$$\leq \mathbb{E}_x \left[\prod_{i=k}^{m-1} G(X_i, X_{i+1}) \right]$$
$$= \mathbb{P}_{\mu_k}(\tau > m-k).$$

Now $f = x \mapsto \mathbb{P}_x(\tau > m - k)$ takes values in [0, 1], and

$$\mathbb{P}_{\nu}(\tau > m - k) = \int \nu(\mathrm{d}x) \mathbb{P}_{x}(\tau > m - k) = \nu(f).$$

Hence, by the definition of TV:

$$\|\mu - \nu\|_{\mathrm{TV}} = \frac{1}{2} \sup_{f:\mathbb{R}\to [-1,1]} |\mu(f) - \nu(f)|,$$

we conclude that

$$\mathbb{P}_x(\tau > m) \le \mathbb{P}_{\mu_k}(\tau > m - k) \le \mathbb{P}_\mu(\tau > m - k) + 2 \left\| \mu_k - \mu \right\|_{\mathrm{TV}}.$$

Corollary 54. Assume that for all $n \in \mathbb{N}$, $\|P^n(x, \cdot) - \mu\|_{\mathrm{TV}} \leq C_1 \alpha^n$ and $\mathbb{P}_{\mu}(\tau > n) \leq C_2 \beta^n$. Then

$$\mathbb{P}_x(\tau > n) \le \left(\frac{C_2}{\beta} + 2C_1\right) \left\{\beta^{\frac{\log(\alpha)}{\log(\beta) + \log(\alpha)}}\right\}^n,$$

where $\gamma = \beta^{\frac{\log(\alpha)}{\log(\beta) + \log(\alpha)}}$ and $\mathbb{P}_{\nu}(\tau > n)$ is as in Lemma 53.

Proof. Lemma 53 provides that

$$\mathbb{P}_{x}(\tau > n) \leq \mathbb{P}_{\mu}(\tau > n - k) + 2 \left\| P^{k}(x, \cdot) - \mu \right\|_{\mathrm{TV}}$$
$$= C_{2}\beta^{n-k} + 2C_{1}\alpha^{k},$$

and it remains to choose k appropriately. Let

$$k_{\star} = n \frac{\log(\beta)}{\log(\beta) + \log(\alpha)},$$

which may not be an integer. If we take $k = \lfloor k_{\star} \rfloor \ge k_{\star}$, we have $n - k \ge n - k_{\star} - 1$. Hence we have

$$\begin{split} \mathbb{P}_x(\tau > n) &\leq C_2 \beta^{n-k_\star - 1} + 2C_1 \alpha^{k_\star} \\ &\leq \frac{C_2}{\beta} \beta^{n-k_\star} + 2C_1 \alpha^{k_\star} \\ &= \left(\frac{C_2}{\beta} + 2C_1\right) \left\{ \beta^{\frac{\log(\alpha)}{\log(\beta) + \log(\alpha)}} \right\}^n. \end{split}$$

Proof of Proposition 48. We denote $\mu_n = P^n(x, \cdot) = \text{Normal}(\phi^n x, \frac{1-\phi^{2n}}{1-\phi^2})$ and we take μ to be the stationary distribution Normal $(0, \frac{1}{1-\phi^2})$. Then we can compute

$$\|\mu_k - \mu\|_{\text{TV}} \le \frac{3}{2}\phi^{2k} + \frac{\phi^k |x|}{2}\sqrt{1 - \phi^2} \\ \le \frac{|x| + 3}{2}\phi^k,$$

where we have used Devroye et al. (2018, Theorem 1.3) in the first line. From Proposition 51, we find that

$$\mathbb{P}_x(\tau > n) \le V(x)\tilde{\beta}^n$$

where $V(x) = 1 + (1 - \phi^2)x^2$ and since

$$\mathbb{P}_{\mu}(\tau > n) = \int \mu(\mathrm{d}x) \mathbb{P}_{x}(\tau > n) \le \mu(V)\tilde{\beta}^{n} = 2\tilde{\beta}^{n},$$

we may deduce that $\mathbb{P}_{\mu}(\tau > n) \leq 2\tilde{\beta}^n$. Hence, we obtain by Corollary 54,

$$\mathbb{P}_x(\tau > n) \le \left(\frac{2}{\tilde{\beta}} + |x| + 3\right) \left\{ \tilde{\beta}^{\frac{\log(\phi)}{\log(\tilde{\beta}) + \log(\phi)}} \right\}^n.$$

and obtain the final bound.