# Formulating Few-shot Fine-tuning Towards Language Model Pre-training: A Pilot Study on Named Entity Recognition

Zihan Wang Kewen Zhao Zilong Wang Jingbo Shang University of California, San Diego {ziw224, k4zhao, zlwang, jshang}@ucsd.edu

#### Abstract

Fine-tuning pre-trained language models has recently become a common practice in building NLP models for various tasks, especially few-shot tasks. We argue that under the fewshot setting, formulating fine-tuning closer to the pre-training objectives shall be able to unleash more benefits from the pre-trained language models. In this work, we take fewshot named entity recognition (NER) for a pilot study, where existing fine-tuning strategies are much different from pre-training. We propose a novel few-shot fine-tuning framework for NER, FFF-NER. Specifically, we introduce three new types of tokens, "is-entity", "which-type" and bracket, so we can formulate the NER fine-tuning as (masked) token prediction or generation, depending on the choice of pre-trained language models. In our experiments, we apply FFF-NER to fine-tune both BERT and BART for few-shot NER on several benchmark datasets and observe significant improvements over existing fine-tuning strategies, including sequence labeling, prototype meta-learning, and prompt-based approaches. We further perform a series of ablation studies, showing few-shot NER performance is strongly correlated with the similarity between fine-tuning and pre-training.

#### 1 Introduction

Pre-trained language models (Peters et al., 2018; Devlin et al., 2019; Liu et al., 2019; Lewis et al., 2020) have the ability to capture extensive semantic and syntactic information in text. Such prior understanding of language offers a solid foundation to downstream tasks, therefore, fine-tuning language models has recently been widely applied in various NLP tasks, especially when the taskspecific annotations are limited (a.k.a. few-shot setting) (Radford et al., 2019; Brown et al., 2020).

While many few-shot strategies have been explored, there is no established systematic principle on designing these strategies. Intuitively, given the same amount of task-specific annotations, when fine-tuning aligns well with pre-training, it is more likely to unleash more beneficial information from the pre-trained language models. Therefore, we raise a hypothesis that the performance of few-shot fine-tuning is directly tied to the similarity between the fine-tuning task and the pre-training task.

To verify this hypothesis, we take the named entity recognition (NER) task for a pilot study, because the common fine-tuning strategies for NER are much different from pupolar pre-training tasks. Specifically, the most common fine-tuning paradigm for NER is to train a sequence labeling model on top of a pre-trained language model for each token in a sentence, simultaneously decide whether it belongs to an entity, and the type of the entity<sup>1</sup>. Taking the commonly used BERT as an example, its pre-training goal is to disambiguate some masked tokens by predicting the correct word (masked language modeling). While in BIO sequence labeling, each word is to decide two different pieces of information (span & type) through a single prediction.

Following our hypothesis, we propose a fewshot fine-tuning framework for NER, FFF-NER as shown in Figure 1. At the core is decoupling span detection and type prediction, since they are essentially two quite different tasks, which is not easy to learn altogether in few-shot fine-tuning. We introduce two new types of tokens that we dub as "is-entity" and "which-type" to perform the two tasks individually. With the help of these two types of tokens, we consider each instance not a single sentence but a sentence-span pair and ask the model to predict whether the span is an entity and, if it is, the type of the entity. The two tokens are placed around the span. By introducing another new type of tokens, bracket, around the span and two special tokens, the sentence highlights the span in consider-

<sup>&</sup>lt;sup>1</sup>Commonly used schemas are BIO and BIOES (Ramshaw and Marcus, 1995; Ratinov and Roth, 2009).

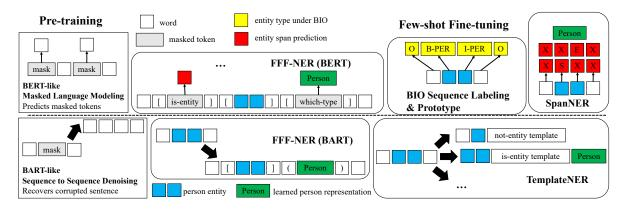


Figure 1: Two pre-training strategies (masked language modeling and sequence to sequence denoising) and different few-shot fine-tuning frameworks based on them. Our FFF-NER has different designs for different pre-trained models, but share the same principle of simulating the pre-training task.

ation and treats the special tokens as meta-data-like information. The goal of the fine-tuning task is then to classify the corresponding "*is-entity*" and "*which-type*" representation for each span.

Our FFF-NER framework is formulated in a pre-training agnostic way, and here we elaborate how it can be adapted to two popular pre-training tasks, (masked) token prediction and generation. For BERT trained with masked language modeling, we use the masked tokens as the two special tokens and ask the model to perform binary classification on *"is-entity"* and a multi-class classification on *"which-type"*. For BART trained with sequence to sequence denoising, the two tokens are virtual — we treat the formulated sentence with *brackets* and special tokens as the target sentence, and the original sentence as a noised one with entity information removed. The model is to decode the target sentence with entity information.

We conduct experiments on the recently proposed few-shot NER benchmark (Huang et al., 2021) and show that FFF-NER can achieve significant improvements over the state-of-the-art methods, including sequence labeling, prototype meta-learning models, and prompt-based approaches. It is worth mentioning that several recent NER methods (Cui et al., 2021; Yang and Katiyar, 2020; Wang et al., 2021) while naming the datasets the same, have different experimental settings and dataset/data-split selections. Therefore, for a fair comparison, we have carefully re-evaluated them under the same setting.

Our extensive ablation studies have further verified the correlation between the NER performance and the similarity between fine-tuning and pretraining. Focusing on the masked language modeling pre-training task, the key efforts that we made in FFF-NER to close the gap between pre-training and fine-tuning (i.e., the usage of *mask*, *brackets*, *"is-entity*", and *"which-type*" tokens) are all crucial to the NER performance.

All these empirical results are in favor of our hypothesis, shedding insights on design principles for fine-tuning strategies. Remarkably, in the entity linking task, there is an existing model GENRE (Cao et al., 2021) sharing the same design principle as FFF-NER by formulating BART fine-tuning as a token generation task. This can be viewed as a sibling of FFF-NER, serving as another strong evidence in favor of our hypothesis. Our contributions are summarized as follows.

- We hypothesize the similarity between the pretraining task and the fine-tuning task plays a vital role in the few-shot fine-tuning in NLP — the higher the similarity, the better its performance.
- Our pilot study on few-shot NER shows favorable results for our hypothesis. Specifically, we propose a fine-tuning framework for few-shot NER FFF-NER, which outperforms sequence labeling, protocol methods, and prompt-based learning models on the five benchmark datasets for few-shot NER. Our ablation studies further show distancing the pre-training and fine-tuning tasks leads to performance decrease.
- We enrich the standard few-shot NER benchmark by including more state-of-the-art methods.

**Reproducibility.** We will release our code on  $GitHub^2$ .

<sup>&</sup>lt;sup>2</sup>https://github.com/ZihanWangKi/fffner

## 2 Related Works

### 2.1 Named Entity Recognition

It has been shown that traditional fine-tuning methods that work in full supervision might not work well in few-shot learning scenarios (Wang et al., 2021), as is the case in BIO sequence labeling and MRCNER (Li et al., 2020). Several works have been proposed based on templates or prototypical networks targeting low resource NER (Cui et al., 2021; Yang and Katiyar, 2020; Wang et al., 2021). However, there lacks a general principle for fewshot NER. In this work, we claim that the similarity between the fine-tuning task and pre-training task can help few-shot learning and prove empirically with our pre-training tailored few-shot fine-tuning design and several ablations.

### 2.2 Prompt Learning

Recently, a resource-less way of downstream tasks, prompt learning (Liu et al., 2021)<sup>3</sup>, has gained interest. By stirring knowledge from pre-trained language models with manually designed templates, the GPT model (Radford et al., 2019; Brown et al., 2020) can achieve decent performance on downstream tasks. Our idea goes along the same line, where we argue that the similarity to the pre-training task can help the model better transfer knowledge from pre-training to the fine-tuning task. We show that simple templates might not work well for sequence-to-sequence denoising trained models (Cui et al., 2021), as they are much different from the pre-training task.

#### **3** Preliminaries

#### 3.1 Problem Definition

The task of Named Entity Recognition is to extract the n-grams in the text that are named entities and label them a type from the set of predefined entity types. Formally, given a sequence of words  $w_1, w_2, \ldots, w_n$  of length n, the goal is to identify the spans  $w_l, w_{l+1}, \ldots, w_r$  where  $l \leq r$  that is an entity, and assign it an entity type c from a set of pre-defined entity types C (e.g.,  $C = \{\text{Person, Location, etc}\}$ ). In this work, we sometimes use  $l \ldots r$  to denote the span for simplicity.

**Metric.** The most widely used metric for NER is the (span-based, micro)  $F_1$  score. It considers

all typed spans in the ground truth and from the model's prediction and calculates its  $F_1$  score on retrieving the whole entities.

**Few-shot.** There are different definitions of Fewshot learning for NER. In this work, we focus on the N-way K-shot setting (Huang et al., 2021), where we consider all N = |C| entity types and for each entity type, randomly pick K sentences with supervision that contains the particular entity type. This is to make a fair comparison with the traditional sequence labeling methods since full supervision of sentences is crucial. Undoubtedly, while we select N \* K sentences as supervision, the total number of entity spans in the sentences can be greater than N \* K. Therefore, it is important to evaluate all models on the same randomly selected sets of sentences.

### 3.2 Pre-trained Language Model

The use of a pre-trained language model has become ubiquitous in NLP. By training with selfsupervision, often through disambiguating corrupted sentences, pre-trained language models can obtain a general understanding of the text.

**BERT** (Devlin et al., 2019) is a transformer (Vaswani et al., 2017) encoder model trained with masked language modeling. After replacing some tokens with a special mask token, the model attempts to recover the original tokens. Thus, BERT can leverage the nearby context of the mask token to predict its origin.

**BART** (Lewis et al., 2020) is a transformer encoder-decoder model trained with sequence to sequence denoising. The whole sentence is corrupted by replacing segments with masks, and the model is to recover the original uncorrupted sentence. A BART can predict the complete, clean sentence given a partial sentence.

### 4 Our Framework FFF-NER

In this section, we introduce our framework FFF-NER, and specifically talk about how to adapt it for a masked language modeling and sequence to sequence pre-trained model.

#### 4.1 Task Formation

Our goal is to design a fine-tuning task equivalent to named entity recognition and similar to pretraining, where the goal is to disambiguate sentences. We consider each possible span in a sentence and predict whether it is an entity and, if it is,

<sup>&</sup>lt;sup>3</sup>Precisely, the Manual Template Engineering one.

the type of it. The major difference from our task to a traditional sequence labeling task is that we decouple the span detection and entity prediction problems.

We introduce two tokens, "is-entity" and "whichtype" for span detection and type prediction. For a particular sentence and a span specified in the sentence, we insert the two tokens around the span and brackets around the two tokens and the span. As an illustration, suppose the sentence in consideration is

#### Tom lives in Los Angeles

and the span is "Los Angeles", then our task translates (by inserting 6 brackets and 2 special tokens) the sentence into

Tom lives in [ is-entity ] [ Los Angeles ] [ which-type ]

The brackets "highlight" the two special tokens and the span in the sentence, which are important for understanding whether the span is an entity and the type of it. The brackets may also hint that the special tokens should be treated as meta-data, instead of normal text.

Different pre-trained language models will have slightly different training objectives and prediction strategies based on such a task formation. We will focus on the two popular pre-trained language models, BERT and BART, and talk about integrating them with the framework.

### 4.2 BERT Instantiation

We first talk about BERT, an encoder model pretrained with masked language modeling.

**Model Architecture.** We use the BERT model to encode the translated sentence. Then, the last layer representations for the two special tokens are extracted, and each is fed through a classification head to retrieve the class logits for both span detection and type prediction. The pre-trained model is also tuned (i.e., the parameters are not frozen), as in many fine-tuning approaches. We use the mask token for both "is-entity" and "which-type".

**Training.** We train the model to detect whether the span is an entity and predict the entity type for each span sentence pair. We consider a negative sampling approach to treat the given entities as positive instances and all the other spans as potential negative ones. Specifically, for each sentence  $W = w_1, w_2, \ldots, w_n$  with typed entity spans  $\mathcal{E}_W = \{(l_1, r_1, t_1), (l_2, r_2, t_2), \ldots, (s_e, r_e, t_e)\}$  that are given as supervision, we consider a "positive" loss for the sentence and a certain entity span

$$\mathcal{L}^{\text{pos}} = \mathcal{L}(\text{is-entity}) + \mathcal{L}(\text{which-type}),$$

where  $\mathcal{L}(\text{is-entity})$  is the cross-entropy loss for the binary prediction problem of classifying the "is-entity" token, and  $\mathcal{L}(\text{which-type})$  is the crossentropy loss for the multi-class prediction problem of classifying the exact type. The "negative" loss is learned on spans that are not entities. For the sentence W, there are  $|W| + {|W| \choose 2} - |\mathcal{E}_W|$  spans that are not entities. We consider sampling a subset  $\mathcal{D}_W$ of negative spans for each sentence every epoch. The sample can change every epoch, which gives high coverage over all the negative spans. Then, for each negative span, the loss is

$$\mathcal{L}^{\text{neg}} = \mathcal{L}(\text{is-entity})$$

Here, we only consider the is-entity loss since there is no entity type for the sampled negative span.

During training in each epoch, we first sample all the negative samples along with the positive ones, treat it as the dataset to train on in the epoch, and perform regular (mini-)batch gradient descent on the dataset with the loss.

$$\mathcal{L} = \mathcal{L}^{\text{pos}} + \mathcal{L}^{\text{neg}}.$$

Negative Sampling for Training. Here, we detail the sampling process and the intuitions behind it. For each sentence, we consider all spans that are not an entity and assign each span a probability that it should be sampled. The exact probability is based on the overlap between the span and entities. Formally, if the span contains words  $w_l, w_{l+1}, \ldots, w_r$ , and among these r-l+1 words, c of them are within an entity in the sentence, the probability for the span being sampled is proportional to  $exp(\frac{c}{r-l+1})$ . The probability of each sample is determined based on the following intuition: the hard instances to predict are those that look like an entity. Therefore, we calculate the overlap between the span and the entities, normalized by the length of the span to assign a priority score for each span. Simply treating this score (after normalizing to a distribution) as the probabilities to sample will cause the sampling process never to pick spans that have no intersection with entities since their priority score is 0. So, we transform the percentage into an exponential scale and normalize thereafter to form a probability distribution.

The exact number of negative samples to pick can affect the overall training. Picking a too large number will cause an extreme imbalance of the positive instances to the negative ones, and picking a too small number can cause insufficient training. We take a holistic approach where the number of negative samples depends on the length of the sentence and the number of entities given as supervision in it. Intuitively, the longer the sentence is, the more negative spans we need to pick to at least cover every token that appears in it. And the more entities in the sentence, the more negative spans we need to pick to cover overlapping non-entities with the entities. We consider these two measurements separately.

Talking about sentence length, we consider  $\alpha * |W|$  negative samples where  $\alpha$  is a hyperparameter (think as a small constant). This is based on a statistical calculation where  $O(|W| \log |W|)$  randomly sampled spans can cover each word with high probability, and an empirical reasoning that since sentences are short, even after removing the log factor, the sampled spans still can cover almost all words in expectation.

We then take a simple approach where we *project* entities as virtual words that increases the length of the sequence; then, we can fall back to the formula proposed for the sentence lengths. Based on statistics in the CoNLL (Sang and Meulder, 2003) training set, the ratio of tokens to the number of entities is about 10 : 1. We count each entity as 10 words and select  $\alpha * 10 * |\mathcal{E}_W|$  negative samples for this dimension.

Finally, we sum up these two numbers as the negative samples for each sentence. We empirically show that this choice works well, and through sensitivity studies, the choice of  $\alpha$  is not significant to performance changes.

**Predicting.** During prediction, we enumerate through all spans in the sentence and extract the probability of it being classified as an entity  $p_{l,r}$  (from the "is-entity" token), along with the type (the class that has the maximum probability on *which-type* token). Ideally, all the spans with  $p_{l,r} \ge 0.5$  should be disjoint since all our positive instance training is performed on non-overlapping spans from a non-nested NER dataset. However, training is hard to be perfect, especially in few-shot scenarios. Therefore, we need a strategy to resolve the overlapping predicted spans.

We consider the most straightforward way to

resolve overlaps: greedily assign spans based on their probability and ignore overlapping ones with lower probability. Formally, we consider all spans (l, r) with  $p_{l,r} \ge 0.5$  and sort them with the largest probability one first. Then, we pick the spans one by one and add them to the final predicted entity list, given that the span does not overlap with an already picked span, in which case we ignore it and move on to the next span.

**Time Complexity.** One drawback of such a design is the increased time complexity. Compared to a sequence labeling method which needs one forward pass to predict entities of the whole sentence, our requires potentially  $n + \binom{n}{2}$  passes. However, the complexity isn't that high for the following reasons:

- If one has prior knowledge on how long the entity could be, they can only consider spans with at most that length and avoid the quadratic dependency on the sequence length.
- In few-shot learning, the training set is small, so the increase in training time is insignificant.

#### 4.3 BART Instantiation

MLM pre-training is not the only type of model that can be tuned under our setting. We talk about instantiating our framework with an encoder-decoder model pre-trained with sequence to sequence denoising, BART.

**GENRE.** We slightly modify an existing model GENRE (Cao et al., 2021), which was proposed for entity linking, to a NER setting. We show that it can be classified as following our design principle.

In simple terms, GENRE asks the model to decode, for a raw input sentence, our formulated sentence as in the framework. The main difference is that GENRE does not utilize the "is-entity" token, as they rely on the brackets to specify the start and the end of the span. Since the focus is on nonoverlapping entity prediction, and GENRE follows a uni-direction decoding strategy, it can decode all entities in a sentence at once. As an example, if the input sentence is

#### Tom lives in Los Angeles

then, a correctly decoded sentence is

[ Tom ] ( Person ) lives in [ Los Angeles ] ( Location )

There is also a slight difference in using curly brackets to predict entity type.

Dataset	LC	Р	FFF-NER
CoNLL	53.5	58.4	<b>67.90</b> (±3.95)
Onto	57.7	53.3	<b>66.40</b> (±1.62)
WikiGold	47.0	51.1	<b>61.42</b> (±8.82)
WNUT17	25.7	29.5	30.48 (±3.69)
MIT Movie	51.3	38.0	<b>60.32</b> (±1.12)
MIT Restaurant	48.7	44.1	<b>51.99</b> (±2.33)
SNIPS	79.2	75.0	<b>83.43</b> (±1.44)
ATIS	90.8	84.2	<b>92.75</b> (±0.99)
Multiwoz	12.3	21.9	<b>47.56</b> (±8.46)
I2B2	36.0	32.0	<b>49.37</b> (±5.08)
Average	50.2	48.8	61.15

Table 1: Experiments on N-way 5 shot NER on all datasets in Huang et al. (2021) for our model. LC stands for a sequence labeling method, P stands for prototypical network, and FFF-NER is a BERT-base-uncased model trained with our framework. We bold the best scores that are statistically significant when compared with others at a 0.05 significance level.

During training, GENRE trains to decode the correct sentence by generating the sentence with extra brackets and entity types (as the example above), which is much like in its pre-training stage (BART needs to fill in missing tokens in the encoder input). During predicting, a Trie is considered to enforce the decoded sentence to be valid (e.g., we cannot have two consecutive left brackets). For more details, we refer the readers to their original paper (Cao et al., 2021).

### **5** Experiments

#### 5.1 Compared Methods

We compare with several publicly available low-resource NER models.

**Roberta-base** is a sequence labeling model build on the official roberta-base (Liu et al., 2019). It is a baseline result reported in Huang et al. (2021). We also use BERT models and experiment with **BERT-{base, large}-{uncased, cased}**.

**Nearest Neighbor** is a baseline prototype method reported in Huang et al. (2021) that assigns each token representation to the nearest label representation, learned by the examples in the training set in a prototypical network (Snell et al., 2017).

**StructShot** (Yang and Katiyar, 2020) extends Nearest Neighbor to consider label transitions as in a Conditional Random Field (Lafferty et al., 2001). **TemplateNER** (Cui et al., 2021) considers templates that are human selected formatted like "X is a Y entity ." and "X is not a named entity ." where X is the span to consider and Y is the ground truth entity during training. It uses BART to decode the template for each sentence span pair.

SpanNER (Wang et al., 2021) is a method that also breaks span detection and type prediction into two tasks. For each token, they simultaneously predict whether it is a start of span and an end, similar to question answering. Then, they utilize class descriptions from annotation guidelines or Wikipedia to construct a class representation and align the detected spans with a customized attention mechanism. In some sense, their ideology follows our framework, as an important step in our framework is also decoupling span detection and type prediction. However, many of their model designs still differ from the backbone pre-trained model BERT (e.g., asking each token to perform span predictions, averaging span representations to find the closest class representation).

### 5.2 Experimental Settings

For the four BERT sequence labeling models, we use the implementation of sequence labeling in Huggingface (Wolf et al., 2020; Huggingface, 2022), and tune the number of epochs to use.

We reproduce the other compared methods as their performance is not reported on the standard few-shot setting/standard datasets or splits in Huang et al. (2021). When reproducing, we use the large models, except when explicitly mentioned, and follow all the other original hyper-parameters except (1) Increasing the sequence length when necessary, (2) Decreasing the batch size if the GPU memory does not fit, and (3) Tuning the number of training epochs and learning rate if performance is not desirable.

Our masked language modeling based FFF-NER is built with Pytorch Lightning (PyTorchLightning, 2022). We try to follow all hyper-parameter settings (optimizer, learning rate, etc.) as close as Huggingface's sequence labeling.

Our sequence-to-sequence-based FFF-NER utilizes GENRE (Cao et al., 2021). We replace abbreviations of classes with formal English for it to decode. We follow almost the same set of hyperparameters, except for training steps.

All experiments all conducted on RTX A6000 and RTX 8000 GPUs. For exact hyperparameter settings, please refer to the Appendix.

Framework	Language Model	CoNLL	Onto	WNUT17	MIT Movie	MIT Restaurant
Seq Labeling	Roberta-base <sup>†</sup>	53.5	57.7	25.7	51.3	48.7
	BERT-base-uncased	52.92 (±4.55)	56.66 (±0.85)	21.53 (±4.81)	47.29 (±1.32)	45.64 (±2.30)
	BERT-base-cased	51.04 (±3.94)	60.71 (±1.11)	20.18 (±5.43)	44.98 (±1.48)	39.07 (±2.73)
	BERT-large-uncased	53.50 (±4.40)	59.65 (±1.87)	28.03 (±5.08)	52.84 (±2.00)	47.33 (±1.91)
	BERT-large-cased	52.23 (±3.90)	64.03 (±1.28)	26.76 (±4.30)	48.31 (±2.93)	43.08 (±1.98)
Prototype	Roberta-base <sup>†</sup>	58.4	53.3	29.5	38.0	44.1
StructShot	BERT-large-cased	50.55 (±7.75)	69.80 (±1.19)	27.32 (±3.01)	56.58 (±2.01)	45.62 (±3.39)
SpanNER	BERT-base-uncased	58.95 (±4.15)	67.89 (±1.33)	22.18 (±4.63)	55.79 (±1.22)	52.08 (±2.46)
	BERT-large-uncased	57.93 (±3.99)	68.40 (±1.39)	20.72 (±6.58)	57.81 (±2.29)	50.10 (±1.06)
FFF-NER	BERT-base-uncased	67.90 (±3.95)	66.40 (±1.62)	30.48 (±3.69)	60.32 (±1.12)	51.99 (±2.33)
	BERT-large-uncased	69.23 (±3.90)	69.43 (±1.30)	34.96 (±5.07)	61.31 (±2.12)	55.01 (±2.71)
TemplateNER	BART-large	61.46 (±6.46)	N/A	11.20 (±1.09)	41.80 (±1.36)	N/A
FFF-NER	BART-base	58.86 (±1.78)	56.12 (±0.87)	26.98 (±1.64)	52.45 (±2.01)	43.34 (±1.41)
	BART-large	71.00 (±2.67)	64.40 (±2.88)	41.48 (±1.58)	53.25 (±1.99)	51.00 (±1.52)

Table 2: Experiments on N-way 5 shot NER on 5 datasets. The average performance over ten different folds of seed shots are given, and the standard deviation is given in parentheses. <sup>†</sup> indicates results borrowed from Huang et al. (2021), they did not report standard deviations. N/A indicates the performance is far behind other methods, and we suspect that extensive dataset-specific template/hyperparameter tuning is necessary. We discuss the difference in SpanNER's reported numbers and our reproduced numbers in the Appendix.

# 5.3 Datasets

We mainly experiment on five of the ten datasets in Huang et al. (2021). The reasons of choosing these five datasets are: (1) SpanNER (Wang et al., 2021) require descriptions that were not gathered for the other five datasets (2) These five datasets are commonly used and cover various domains (news, general, social media, reviews). We do include a study of our framework on all of the ten datasets. For each dataset, we run on the standard ten splits from Huang et al. (2021) whenever possible and report both the average and standard deviation.

### 5.4 Performance of FFF-NER

In Table 1 we show the performance of our framework on a BERT-based-uncased model on all ten datasets in Huang et al. (2021) and compare with the two baselines that do not require extra data: sequence labeling and prototype. We see that our model performs statistically significantly better than the compared methods on every dataset except WNUT17. We also note that our overall performance on the ten datasets exceeds the best method reported in Huang et al. (2021) (LC + NSP + ST) with a average performance of 58.5, that first uses a large-scale noisy fine-grained entity recognition dataset to adapt the pre-trained language model, and then applies self-training on the unlabeled portion of the training set.

Framework	CoNLL	MIT Restaurant
Sequence Labeling	52.92 (±4.55)	45.64 (±2.30)
FFF-NER	$67.90(\pm 3.95)$	51.99 (±2.33)
Not mask	$64.08(\pm 3.62)$	52.71 (±3.47)
No brackets	60.18 (±3.42)	42.73 (±4.21)
Span & type together	53.20 (±7.96)	33.79 (±6.87)

Table 3: Ablations of FFF-NER to that distances the fine-tuning task from pre-training. We use a BERT-base-uncased model.

In Table 2 we show the full table containing our method and all the compared methods on the five datasets performing 5-shot NER, differentiating by the underlying pre-trained language model. Notably, each baseline performed pretty well on some of the datasets, especially SpanNER, which we attribute to its unanimous design of decomposing span detection and type prediction. However, none of them showed consistent improvement across all datasets like ours. When looking at the absolute scores, our large methods are statistically significantly better than the compared methods on all datasets except Onto.

### 5.5 Ablations of FFF-NER

Here, we strengthen our claim that the improvement of our task comes from the design of the fine-tuning task being similar to the pre-training task. We consider three variants of our framework

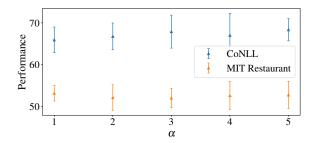


Figure 2: Sensitivity study using on CoNLL and MIT Restaurant using BERT-base-uncased. Average performance and standard deviation are shown.

design for masked language modeling and show the results in Table 3.

**Not mask** replaces the mask token used for the two special tokens with the actual tokens "span" and "type". We can see that the performance drops by a portion on the two datasets (significant on CoNLL). We attribute this to the fact that there is less difference from a mask token to an actual token for pre-trained language models since masked language modeling is also trained on non-mask tokens for 20% of the training time (Devlin et al., 2019). However, the slight decrease in performance still indicates that using the mask token is better.

**No brackets** removes all six brackets when formulating the input sentence. Since we have the two mask tokens around the span, the input sentence is distinct for different spans. However, the performance drops by a large margin. At first, this may sound intriguing since the sentence without brackets looks more like natural text. We provide a possible explanation: with the original setting with brackets, the sentence seems like annotating a span with some meta-data, while without brackets, the model is tempted to predict the mask token as if it is conducting masked language modeling.

**Span & type together** removes the "is-entity" token and integrates the span detection and type prediction task. The "which-type" token now needs to perform two tasks simultaneously, much like in sequence labeling. The performance on the two datasets drops drastically: on CoNLL, the performance is similar to that of sequence labeling, and on MIT Restaurant, the performance is even lower.

#### 5.6 Sensitivity Study of FFF-NER

We study the choice of the number of negative spans to sample in Figure 2. In our framework, we sample  $\alpha * (|W| + |\mathcal{E}_W| * 10)$  negative spans for each sentence, and  $\alpha$  is chosen to be 3 across all datasets. While we fix the use of 10, we analyze

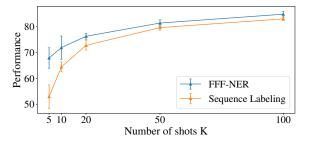


Figure 3: Analysis of our FFF-NER when the number of shots vary on the CoNLL dataset using BERT-base-uncased. Average performance and standard deviation are shown. A sequence labeling model is also shown for comparison.

how the performance varies with different choices of  $\alpha$ . We can see that overall, the performance is pretty steady even when we use two times smaller number of samples ( $\alpha = 1$ ) or almost one time more number of samples ( $\alpha = 5$ ). Therefore, we believe that one does not need extensive hyperparameter selection on  $\alpha$ .

### 5.7 Performance vs Shots

We also study how our framework works with more supervision. In Figure 3 we increase the number of shots K from the default 5 shots to as many as 100 shots. A clear trend is that the advantages of our framework vanish as the number of shots increases. We also train FFF-NER with BERT-base-uncased on the full CoNLL dataset, achieving a performance of 95.57 on the dev set and 92.06 on the test set. This result is slightly less but close to a sequence labeling BERT model. The vanishing performance in highresource scenarios aligns with our common sense — the gap between pre-training and fine-tuning can be overcome when there is large amounts of supervision. Overall, our framework is still capable of handling large amounts of supervision, albeit designed for few-shot cases.

### 6 Conclusions

In this work, we draw attention to an intuitive principle for few-shot fine-tuning designs: the closer the fine-tuning task is to the pre-trained language model, the better the performance will be. We empirically prove this by designing a few-shot finetuning framework for NER, FFF-NER. Our framework is not constrained to a specific architecture of language models and can be easily extended to distinct pre-trained models, including BERT and BART. Our model outperforms existing fine-tuning strategies on the standard benchmark for few-shot NER, including sequence labeling, prototype metalearning, and prompt-based approaches. Through a series of ablations, we also show that if we manually remove ingredients in our framework that make the fine-tuning task similar to pre-training, the performance drops.

We see future works in two directions. One is to incorporate label semantics into the BERT based FFF-NER, so less supervision is necessary. The other is to verify our principle of few-shot finetuning on other different downstream tasks.

### **Ethical Considerations**

The work presented in this paper deals with design principles in the few-shot scenario. We present experiments on Named Entity Recognition, which do not pose ethical concerns. Further, we will also open source our code. Our framework makes it possible for training NER models with small amounts of supervision, which makes NER tools more accessible to every ordinary people, so we are on the positive side on ethical consideration.

### 7 Acknowledgement

We thank Yaqing Wang for providing entity descriptions used in SpanNER. Our work is sponsored in part by National Science Foundation Convergence Accelerator under award OIA-2040727 as well as generous gifts from Google, Adobe, and Teradata. Any opinions, findings, and conclusions or recommendations expressed herein are those of the authors and should not be interpreted as necessarily representing the views, either expressed or implied, of the U.S. Government. The U.S. Government is authorized to reproduce and distribute reprints for government purposes not withstanding any copyright annotation hereon.

### References

Tom B. Brown, Benjamin Mann, Nick Ryder, Melanie Subbiah, Jared Kaplan, Prafulla Dhariwal, Arvind Neelakantan, Pranav Shyam, Girish Sastry, Amanda Askell, Sandhini Agarwal, Ariel Herbert-Voss, Gretchen Krueger, Tom Henighan, Rewon Child, Aditya Ramesh, Daniel M. Ziegler, Jeffrey Wu, Clemens Winter, Christopher Hesse, Mark Chen, Eric Sigler, Mateusz Litwin, Scott Gray, Benjamin Chess, Jack Clark, Christopher Berner, Sam Mc-Candlish, Alec Radford, Ilya Sutskever, and Dario Amodei. 2020. Language models are few-shot learners. In Advances in Neural Information Processing Systems 33: Annual Conference on Neural Information Processing Systems 2020, NeurIPS 2020, December 6-12, 2020, virtual.

- Nicola De Cao, Gautier Izacard, Sebastian Riedel, and Fabio Petroni. 2021. Autoregressive entity retrieval. In 9th International Conference on Learning Representations, ICLR 2021, Virtual Event, Austria, May 3-7, 2021. OpenReview.net.
- Leyang Cui, Yu Wu, Jian Liu, Sen Yang, and Yue Zhang. 2021. Template-based named entity recognition using BART. In *Findings of the Association for Computational Linguistics: ACL/IJCNLP 2021, Online Event, August 1-6, 2021,* volume ACL/IJCNLP 2021 of *Findings of ACL*, pages 1835–1845. Association for Computational Linguistics.
- Jacob Devlin, Ming-Wei Chang, Kenton Lee, and Kristina Toutanova. 2019. BERT: pre-training of deep bidirectional transformers for language understanding. In Proceedings of the 2019 Conference of the North American Chapter of the Association for Computational Linguistics: Human Language Technologies, NAACL-HLT 2019, Minneapolis, MN, USA, June 2-7, 2019, Volume 1 (Long and Short Papers), pages 4171–4186. Association for Computational Linguistics.
- Jiaxin Huang, Chunyuan Li, Krishan Subudhi, Damien Jose, Shobana Balakrishnan, Weizhu Chen, Baolin Peng, Jianfeng Gao, and Jiawei Han. 2021. Fewshot named entity recognition: An empirical baseline study. In Proceedings of the 2021 Conference on Empirical Methods in Natural Language Processing, EMNLP 2021, Virtual Event / Punta Cana, Dominican Republic, 7-11 November, 2021, pages 10408–10423. Association for Computational Linguistics.
- Huggingface. 2022. https://github.com/ huggingface/transformers/tree/ master/examples/pytorch.
- John D. Lafferty, Andrew McCallum, and Fernando C. N. Pereira. 2001. Conditional random fields: Probabilistic models for segmenting and labeling sequence data. In Proceedings of the Eighteenth International Conference on Machine Learning (ICML 2001), Williams College, Williamstown, MA, USA, June 28 - July 1, 2001, pages 282–289. Morgan Kaufmann.
- Mike Lewis, Yinhan Liu, Naman Goyal, Marjan Ghazvininejad, Abdelrahman Mohamed, Omer Levy, Veselin Stoyanov, and Luke Zettlemoyer. 2020. BART: denoising sequence-to-sequence pretraining for natural language generation, translation, and comprehension. In Proceedings of the 58th Annual Meeting of the Association for Computational Linguistics, ACL 2020, Online, July 5-10, 2020, pages 7871–7880. Association for Computational Linguistics.
- Xiaoya Li, Jingrong Feng, Yuxian Meng, Qinghong Han, Fei Wu, and Jiwei Li. 2020. A unified MRC

framework for named entity recognition. In *Proceedings of the 58th Annual Meeting of the Association for Computational Linguistics, ACL 2020, Online, July 5-10, 2020*, pages 5849–5859. Association for Computational Linguistics.

- Pengfei Liu, Weizhe Yuan, Jinlan Fu, Zhengbao Jiang, Hiroaki Hayashi, and Graham Neubig. 2021. Pretrain, prompt, and predict: A systematic survey of prompting methods in natural language processing. *CoRR*, abs/2107.13586.
- Yinhan Liu, Myle Ott, Naman Goyal, Jingfei Du, Mandar Joshi, Danqi Chen, Omer Levy, Mike Lewis, Luke Zettlemoyer, and Veselin Stoyanov. 2019. Roberta: A robustly optimized BERT pretraining approach. *CoRR*, abs/1907.11692.
- Matthew E. Peters, Mark Neumann, Mohit Iyyer, Matt Gardner, Christopher Clark, Kenton Lee, and Luke Zettlemoyer. 2018. Deep contextualized word representations. In Proceedings of the 2018 Conference of the North American Chapter of the Association for Computational Linguistics: Human Language Technologies, NAACL-HLT 2018, New Orleans, Louisiana, USA, June 1-6, 2018, Volume 1 (Long Papers), pages 2227–2237. Association for Computational Linguistics.
- PyTorchLightning. 2022. https://github.com/ PyTorchLightning/pytorch-lightning.
- Alec Radford, Jeffrey Wu, Rewon Child, David Luan, Dario Amodei, Ilya Sutskever, et al. 2019. Language models are unsupervised multitask learners. *OpenAI blog*, 1(8):9.
- Lance A. Ramshaw and Mitch Marcus. 1995. Text chunking using transformation-based learning. In *Third Workshop on Very Large Corpora, VLC@ACL* 1995, Cambridge, Massachusetts, USA, June 30, 1995.
- Lev-Arie Ratinov and Dan Roth. 2009. Design challenges and misconceptions in named entity recognition. In Proceedings of the Thirteenth Conference on Computational Natural Language Learning, CoNLL 2009, Boulder, Colorado, USA, June 4-5, 2009, pages 147–155. ACL.
- Erik F. Tjong Kim Sang and Fien De Meulder. 2003. Introduction to the conll-2003 shared task: Language-independent named entity recognition. In Proceedings of the Seventh Conference on Natural Language Learning, CoNLL 2003, Held in cooperation with HLT-NAACL 2003, Edmonton, Canada, May 31 - June 1, 2003, pages 142–147. ACL.
- Jake Snell, Kevin Swersky, and Richard S. Zemel. 2017. Prototypical networks for few-shot learning. In Advances in Neural Information Processing Systems 30: Annual Conference on Neural Information Processing Systems 2017, December 4-9, 2017, Long Beach, CA, USA, pages 4077–4087.

- Ashish Vaswani, Noam Shazeer, Niki Parmar, Jakob Uszkoreit, Llion Jones, Aidan N. Gomez, Lukasz Kaiser, and Illia Polosukhin. 2017. Attention is all you need. In Advances in Neural Information Processing Systems 30: Annual Conference on Neural Information Processing Systems 2017, December 4-9, 2017, Long Beach, CA, USA, pages 5998–6008.
- Yaqing Wang, Haoda Chu, Chao Zhang, and Jing Gao. 2021. Learning from language description: Low-shot named entity recognition via decomposed framework. In *Findings of the Association for Computational Linguistics: EMNLP 2021, Virtual Event* / Punta Cana, Dominican Republic, 16-20 November, 2021, pages 1618–1630. Association for Computational Linguistics.
- Thomas Wolf, Lysandre Debut, Victor Sanh, Julien Chaumond, Clement Delangue, Anthony Moi, Pierric Cistac, Tim Rault, Rémi Louf, Morgan Funtowicz, Joe Davison, Sam Shleifer, Patrick von Platen, Clara Ma, Yacine Jernite, Julien Plu, Canwen Xu, Teven Le Scao, Sylvain Gugger, Mariama Drame, Quentin Lhoest, and Alexander M. Rush. 2020. Transformers: State-of-the-art natural language processing. In Proceedings of the 2020 Conference on Empirical Methods in Natural Language Processing: System Demonstrations, EMNLP 2020 - Demos, Online, November 16-20, 2020, pages 38–45. Association for Computational Linguistics.
- Yi Yang and Arzoo Katiyar. 2020. Simple and effective few-shot named entity recognition with structured nearest neighbor learning. In Proceedings of the 2020 Conference on Empirical Methods in Natural Language Processing, EMNLP 2020, Online, November 16-20, 2020, pages 6365–6375. Association for Computational Linguistics.

# A FFF-NER for MLM

We include some pseudo code pieces to help understand the whole framework when applied to masked language modeling based pre-training language model.

Algorithm 1: CreateInput: Sentence W and entities  $\mathcal{E}_W$ . $\overline{\mathcal{E}}_W$  = all spans not in  $\mathcal{E}_W$ .if is predicting thenReturn Formulated Input for<br/> $(W, e), \forall e \in \mathcal{E}_W \cup \overline{\mathcal{E}}_W$ .else $S(\overline{\mathcal{E}}_W)$  = sampled  $\overline{\mathcal{E}}_W$ .Return Formulated Input for<br/> $(W, e), \forall e \in \mathcal{E}_W \cup S(\overline{\mathcal{E}}_W)$ .

### Algorithm 2: Training

 $\begin{array}{c|c} \textbf{Input: Few-shot Training Dataset } D_{train}, \\ \textbf{Model } \mathcal{M}. \\ \textbf{for } each epoch \textbf{do} \\ \hline \overline{D_{train}} = \emptyset \\ \textbf{for } each (W, \mathcal{E}_{\mathcal{W}}) \ in \ D_{train} \textbf{do} \\ \hline \overline{D_{train}} = \overline{D_{train}} \cup Create(W, \mathcal{E}_{\mathcal{W}}) \\ \hline \text{Train } \mathcal{M} \ on \ \overline{D_{train}}. \\ \textbf{Return } \mathcal{M} \end{array}$ 

## Algorithm 3: Predicting

**Input**: Evaluation Dataset  $D_{eval}$ , Model  $\mathcal{M}$ . Final predictions  $\mathcal{P} = \emptyset$  **for** each  $(W, \mathcal{E}_W)$  in  $D_{eval}$  **do**   $| preds = \mathcal{M}(Create(W, \mathcal{E}_W)).$   $\mathcal{P} = \mathcal{P} \cup$  Resolve predictions preds. **Return**  $\mathcal{P}$ 

### **B** Dataset Statistics and License

We refer the readers to the benchmark paper that standardized the datasets (Huang et al., 2021).

# **C** Hyperparameters

We show the hyper-parameters we use for training the sequence labeling model and FFF-NER based on BERT in Table 4 for both base and large models. We note that there are some exceptions on learning rates for our framework. For the base models when experimenting with 100 shots, we set the learning rate to 0.00001; for the fully supervised training, we set the learning rate to 0.000002. For the large

	Sequence Labeling	FFF-NER-BERT		
Epochs	100/300 (base/large)	30		
Optimizer	AdamW			
Learning Rate	0.00002			
Scheduler	Linear, no warmup			
Batch Size	32			
Dropout	0.1			
α	N/A	3		

Table 4: Hyper-parameters for sequence labeling and FFF-NER-BERT, for all experiments in the paper.  $^{\dagger}$  there is some exceptions for the learning rate, explained in text in Section C.

models on the Onto dataset, we set the learning rate to 0.00001.

### **D** Training Time

The total training time for all our models, including the reproduced methods and the initial experiments, is estimated to be around 800 GPU hours.

### **E** SpanNER Difference

Our reproduction of SpanNER on CoNLL2003 and MitMovie with 5-shot supervision is quite different from their original numbers. There are a few reasons behind this:

- The dataset, particularly the labeling schema, of MiTMovie is different, while they used the same dataset names.
- The choice of 5-shot supervision is likely different due to randomness. We followed the exact same splits in Huang et al. (2021).
- We reported average and std performance across 10 different random 5-shot supervision, while SpanNER reported average and std performance across 5 different model random initializations. The high variance we reported indicates that different choice of splits can lead to drastically different performance.

We believe that our choice of following Huang et al. (2021) has two advantages. First, this setting (datasets and data splits) is open-sourced and can be compared with future work more easily. Second, the averaging across random splits makes the result more stable since it accounts for the larger portion of variance.