Disentangling Active and Passive Cosponsorship in the U.S. Congress

Giuseppe Russo'

russog@ethz.ch

Christoph Gote* cgote@ethz.ch

Laurence Brandenberger* lbrandenberger@ethz.ch Sophia Schlosser* sschlosser@ethz.ch

Frank Schweitzer*

fschweitzer@ethz.ch

* Chair of Systems Design, ETH Zurich, Weinbergstrasse 56/58, 8092 Zurich, Switzerland

Abstract

In the U.S. Congress, legislators can use active and passive cosponsorship to support bills. We show that these two types of cosponsorship are driven by two different motivations: the backing of political colleagues and the backing of the bill's content. To this end, we develop an Encoder+RGCN based model that learns legislator representations from bill texts and speech transcripts. These representations predict active and passive cosponsorship with an F1-score of 0.88. Applying our representations to predict voting decisions, we show that they are interpretable and generalize to unseen tasks.

1 Introduction

Expressing political support through the cosponsorship of bills is essential for the proper execution of congressional activities. In the US Congress, legislators can draft bills and introduce them to the congress floor, after which they are referred to a committee for assessment. Once a legislative draft passes the committee, it is discussed in the plenary. Here, legislators defend their stance and debate the bill's merits. Finally, a bill is voted on. Throughout the entire process—from a bills' conception until the final vote—legislators have the possibility to cosponsor the bill.

The act of cosponsoring a bill is a strong signal of support of a legislator towards that bill's stance on a political topic. Legislators use these signals to understand which political topics are relevant right now and how their colleagues position themselves on the topic. Thus, cosponsorship has been extensively studied. Some studies examine the signaling power of cosponsorship signatures [21, 49] and their effect on the passing of a bill at the final vote [6, 12, 41, 51]. Other studies focus on understanding alliance dynamics between legislators [15, 22, 23, 28].

In the US Congress, cosponsorship is differentiated between *active* and *passive*. As illustrated in Figure 1, the timing of cosponsorship determines this differentiation. Active cosponsorship entails involvement—together with the legislator introducing the bill (*sponsor*)—in the bill's creation in its initial stages. In contrast, passive cosponsorship is be issued after the introduction of a bill to the Congress floor.

So far, most studies analyzing cosponsorship have not differentiated between active and passive cosponsorship. These two actions have been distinguished with respect to their effort required. Active cosponsorship can be considered as a more resource-intense form of support, given that legislators can be involved in the drafting

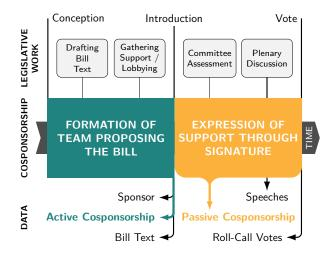


Figure 1: Distinction between active and passive cosponsorship in time and their relation to the legislative work. Active cosponsorship \blacksquare occurs at the initial phase, before the bill is introduced. Passive cosponsorship \blacksquare occurs during the deliberation phase of the bill.

process of a bill and help gather support. In turn, passive cosponsorship is viewed as less resource-intense with a minimal effort to sign the bill [15]. However, no studies so far have examined the underlying motivations that drive a legislator to actively or passively cosponsor a bill. Given the importance of cosponsorship as a signal of support for a bill during a legislative process, we believe that it is crucial to understand not only why a legislator cosponsors a bill, but to understand why a legislator opts for an active or a passive cosponsorship.

This work shows that active and passive cosponsorship is driven by two different motivations. Active cosponsorship is people-centric and primarily signals the backing of the *sponsor* of the bill. In contrast, passive cosponsorship is driven by backing a bill's *content*. We summarize our approach to obtain these insights in Figure 2. Our contributions are as follows:

- ► We create a curated data set containing information on all bills and speeches from the 112th to 115th U.S. Congress.
- ▶ We develop a BERT+LSTM based encoder [19]. Acknowledging that written and spoken language have different characteristics, we separately process bill texts and transcripts of legislator speeches to obtain embeddings capturing their content.
- ► We propose a Relational Graph Convolutional Network (RGCN) that learns legislator representations accounting for (i) the speeches they give, (ii) the bills they sponsor and cosponsor, and (iii) the other legislators they cite in their speeches.
- ► In a binary classification task, we use these representations to predict active/passive cosponsorship with an F1-score of 88%. Our representations show that active cosponsorship should be interpreted as a backing of the sponsor of a bill. Passive cosponsorship should be interpreted as a backing of the content of a bill.

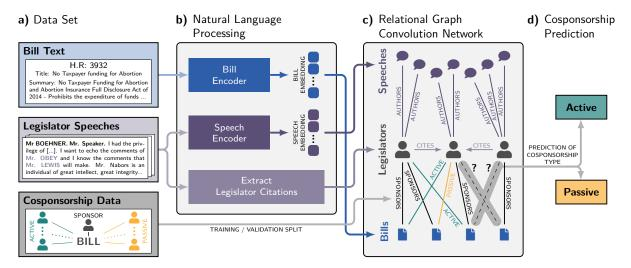


Figure 2: Overview of our Model. **a)** Our data contains bill texts, legislator speeches, and cosponsorship data for all bills from the 112th to 115th U.S. Congress. **b)** We use Natural language processing to obtain contextual embeddings of bills and speeches and to extract a citation network between legislators. **c)** We develop a Relational Graph Convolutional Network (RGCN) is trained based on a subset of the cosponsorship relations. **d)** The trained RGCN predicts active and passive cosponsorship relations in the validation and test data.

► Our representations can be used as proxies for legislators' ideology. Specifically, we show that they separate legislators matching both party and caucus memberships. In addition, they match task-specific state-of-the-art models for voting prediction without requiring additional training. Hence, our legislator representations are interpretable and generalize to unseen tasks.

2 Data

For our study, we collect fine-grained data on all bills and legislators from the 112th to 115th U.S. Congress. Our data set contains (i) metadata for all legislators, (ii) bill texts, (iii) transcripts of all speeches mapped to the corresponding legislator, (iv) disambiguated data capturing which legislators sponsored and actively or passively cosponsored each bill, and (v) the resulting roll-call votes for all bills. We provide detailed summary statistics for our data set Appendix A.

Legislator Metadata. We obtain the BioGuide ID, first name, last name, gender, age, party affiliation, state, and district of all legislators from voteview.com, a curated database containing basic data related to the U.S. Congress.

Bill Text. As mentioned above, legislators introduce bills to propose laws or amend existing ones in order to further their agenda. We acquire IDs, titles, and introduction dates of bills using the API of propublica.org, a non-profit organization that collects and provides access to congressional documents. We further collect summaries

of the bill's content, which the API provides for around 95% of all cases. For bills where no summary is available, we use the full-body texts instead. As we create our data set to study active and passive cosponsorship, we discard all bills for which no cosponsorship links were recorded. Overall, our data set contains information on over 50,000 bills.

Legislator Speeches. Legislators take the floor to advocate or oppose bills. In these speeches, they communicate their agenda to their colleagues in order to persuade them to vote for (or against) a bill. We obtain transcripts of congressional speeches by scraping CONGTESS.gov, the official website of the U.S. Congress. The transcripts are archived in so-called *daily editions*, which are effectively concatenations of all speeches from a day written verbatim. All congressional speeches start with a formal introduction of the legislator giving the speech and the session's chairperson, e.g., "Mr. POE of Texas. Mrs. President." or "Mr. BOEHNER. Mr. Speaker" (cf. Figure 2a). Using this pattern, we can split the daily editions and recover the individual speeches and speakers as follows: First, we tag names and geopolitical entities (e.g., "of Texas") using the Named Entity Recognition model from SpaCy¹ with [PERSON] and [GPE] tags, respectively. Second, we tag all salutations (e.g., Mrs/Mr) and institutional roles (e.g., Speaker, President) with [SAL] and [ROLE]. In doing so, the start of speeches is tagged either as [SAL]+[PERSON]+[SAL]+[ROLE] or [SAL]+[PERSON]+[GPE]+[SAL]+[ROLE]. The [PERSON] tag further identifies the legislator giving the speech.

With this simple procedure, we map roughly 93% of the speeches to the correct legislator. We perform manual data cleaning on the speeches excluding subsets for three reasons: (i) Speeches for which we cannot determine an author are predominantly given by a legislator representing a committee or an office. When legislators speak on behalf of an office or committee, the opinion expressed in the speech not necessarily corresponds to their personal opinion. (ii) We found many speeches with less than 10 sentences that only contain procedural information. (iii) Similarly, very long speeches with more than 500 sentences are usually of a commemorative nature, paying tribute to or praising a person, an institution, or an event. Both (ii) and (iii) convey no information on the legislators' stances. Excluding these speeches from our data set, we obtain a total of over 120,000 speech transcripts. Finally, as shown in Figure 2a, legislators frequently cite each other in speeches. To detect citations in a speech,

we first collect all entities that SpaCy tags as [PERSON]. To distinguish instances in which speeches cite other legislators compared to third parties, we utilize the fact that in daily editions, the names of legislators are always written in upper case. We match the names of legislators to their BioGuide IDs, resulting in a citation network.

Cosponsorship Data. We identify the sponsor of all bills using the API of propublica.org. In addition, the API provides the names of the legislators who cosponsored a bill and when this cosponsorship occurred. We automatically match the cosponsors' names to their BioGuide ID. In cases where automated matching was not possible—e.g., because legislators signed with their nicknames—we resorted to manual matching. As discussed in Section 1, we assign cosponsorship their official label. Cosponsorships recorded at the bill's introduction are *active*, and those recorded after its introduction are *passive*.

¹spacy.io/api/entityrecognizer

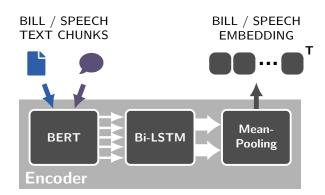


Figure 3: Overview of our Encoder: The bill/speech chunks are embedded by BERT. The Bi-LSTM computes an aggregated embedding for speeches/bills, and the mean pooling layer reduces their dimensionality.

Roll-Call Votes. Roll-call votes are records of how legislators voted on bills. We scrape these data using the Python package of Pujari and Goldwasser [37], yielding over 1.5 million votes, which we match to the corresponding legislator and bill IDs.

3 Methodology

Our model to classify cosponsorship decisions based on the legislator and bill data described in the previous section consists of two main elements—an Encoder and a Relational Graph Convolutional Network (RGCN). The Encoder computes high dimensional representations of legislators' bills and speeches based on their texts and transcripts, respectively. These representations are used by an RGCN and a downstream Feed-Forward Neural Network (FFNN) allowing us to predict how (i.e., active or passive) a cosponsor supports a bill.

3.1 Encoder

The aim of our Encoder is to compute textual embeddings for bills and speeches while preserving the contextual information contained in the texts and transcripts of these documents. When developing such an encoder, we have to solve the problem that both bills and speeches have lengths exceeding the embedding capabilities of state-of-the-art language models [2, 10]. In our case, the average number of words for bills and speeches is 2239.43 and 8129.23, respectively. We, therefore, propose the Encoder architecture shown in Figure 3 in which we split the original bills/speech documents *D* into 512-word chunks C_i , i.e., $D = \{C_1, C_2, ..., C_T\}$. Subsequently, we use BERT [11] to compute embedding vectors C_i^{bert} for each chunk C_i . We then use a Bi-directional Long-Short-Term-Memory (Bi-LSTM) neural network [19] to combine the individual BERT embeddings. The Bi-LSTM processes the BERT embeddings of a document's chunks both in a forward and a backward direction, aggregating them to two hidden states \vec{h}_T and \vec{h}_T . In a final step, we concatenate and mean-pool them to obtain the final document embedding $f = [\vec{h}_T; \vec{h}_T]$.

Vocabulary and grammar of written and spoken language can differ considerably [1, 3]. To account for this, we train separate Encoder instances for the bill texts and speech transcripts (see *Bill* and *Speech Encoder* in Figure 2).

3.2 Relational Graph Convolutional Network

Our bill and speech encoders yield embeddings for all bills and speeches, respectively. To model the *relations* of legislators with these bills and speeches, we use a multi-relational heterogeneous graph $\mathcal{G} = (\mathcal{V}, \mathcal{E})$.

- ▶ $\mathcal{V} = \{S, L, B\}$ is the set of all nodes where *S* is the set of speeches, *L* is the set of legislators and *B* is the set of bills. The bill and speech nodes are initialized with the embeddings computed by the encoders. Legislator nodes are initialized with a hot-one encoding of their metadata (see Section 2).
- ▶ \mathcal{E} is the set of edges. All edges $(u, v, r) \in \mathcal{E}$ have a source u, a target v, and a relation type $r \in \mathcal{R}$. The set of possible relations $\mathcal{R} = \{R_1, R_2, R_3, R_4, R_5\}$ contains: R_1 authorship of speech; R_2 citation of legislator (directed); R_3 sponsorship of bill; R_4 active cosponsorship of bill; R_5 passive cosponsorship of bill.

Based on this heterogeneous graph, we employ a two-layer RGCN [40]. RGCNs are graph neural networks specifically designed to learn representations for multi-relational data. With each layer, the RGCN iteratively updates the initial embeddings of nodes based on their neighborhood, while accounting for the type of relation with the neighbors. This means that for each node $v \in V$, our RGCN computes its embedding $e_v^{(k+1)}$ in its convolutional layer (k + 1) as

$$e_{\upsilon}^{(k+1)} = \sigma \left(\sum_{r \in \mathcal{R}} \sum_{j \in \mathcal{N}_{\upsilon}^r} \frac{W_r^{(k)} e_j^k}{c_{\upsilon,r}} + W_0^k e_{\upsilon}^k \right),$$

where \mathcal{N}_{v}^{r} is the set of neighbors of node v connected by relation of type r, σ is the activation function, $c_{v,r}$ is a normalization constant, and W_{r} and W_{0} denote the relation specific transformations used by the RGCN during the training. As suggested by Schlichtkrull *et al.* [40], we set $c_{v,r} = |\mathcal{N}_{v}^{r}|$. As a result, our RGCN yields holistic representations of legislators based on the speeches they give, the bills they sponsor and cosponsor, and the other legislators they cite in speeches.

3.3 Model Training

We train our model by minimizing the joint loss function \mathcal{L}_{tot} of three tasks:

$$\mathcal{L}_{\text{tot}} = \lambda_1 \mathcal{L}_{\text{cosp}} + \lambda_2 \mathcal{L}_{\text{auth}} + \lambda_3 \mathcal{L}_{\text{cit}},$$

where $\lambda_1 = 0.8$ and $\lambda_2 = \lambda_3 = 0.1$. \mathcal{L}_{cosp} relates to our primary task of predicting active and passive cosponsorship. \mathcal{L}_{auth} and \mathcal{L}_{cit} are the losses from *authorship prediction* and *citation prediction*, two additional self-supervised tasks that we use to improve our model's representation of legislators. An overview of the three tasks, which we detail in the paragraphs below, is shown in Figure 4. We provide summary statistics for training and validation data and report the results of the self-supervised tasks in Appendix B. We assess how the two self-supervised tasks influence our prediction performance in an ablation study (see Appendix C.1).

Cosponsorship Classification. The primary task of our model is to predict whether a legislator's cosponsorship for a bill is *active* or *passive*. Active and passive cosponsorship are mutually exclusive. This means that a legislator $l \in L$ in the set of cosponsors C(b) of a bill $b \in B$, must be either an active cosponsor, $l \in C_A(b)$, or a

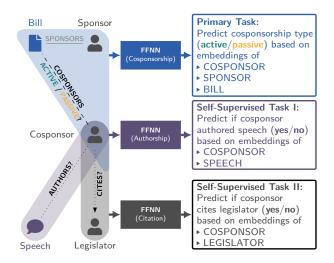


Figure 4: Overview of our classification tasks: In the primary task, we predict active and passive cosponsorship. In the self-supervised tasks, we predict if the cosponsor is the author of a speech and if the cosponsor cited another colleague in their speeches.

passive cosponsor, $l \in C_{\mathcal{P}}(b)$. Therefore, we can formalize active/passive cosponsorship classification as computing the probability that *l* is in the set of active cosponsors $C_{\mathcal{A}}(b)$ of bill *b*, given the bill *b*, the bill's sponsor S(b), and the knowledge that *l* is a cosponsor of the bill.

$$p_{\mathcal{A}} = p(l \in C_{\mathcal{A}}(b) | b, \mathcal{S}(b), l \in C(b))$$

To compute p_A , we concatenate the node embeddings of the legislator l, the bill b and the bill's sponsor S(b). We use concatenated embeddings as input for an FFNN with softmax which returns p_A . We use a binary cross-entropy loss to train the model for this classification task:

$$\mathcal{L}_{\text{cosp}} = -(y_{\mathcal{A}} \log p_{\mathcal{A}} + y_{\mathcal{P}} \log(1 - p_{\mathcal{A}})),$$

where y_A and y_P are binary vectors indicating if the true cosponsorship is active or passive, respectively.

Authorship Prediction. With our primary task, we aim to distinguish between active and passive cosponsorship based on the embeddings of legislators and the cosponsored bill. To ensure that our model appropriately learns the nuances between the speeches of different legislators, we introduce our first self-supervised task, authorship prediction. For this task, we first sample a speech *s* every time a legislator *l* cosponsors a bill. To obtain an equal representation of positive and negative classes, we bias our sampling such that, with a probability of 50%, *s* was given by *l*. In a binary classification task, we then use an FFNN that takes the embeddings of the cosponsor *l* and the speech *s* as inputs and computes the probability p_{auth} that *l* is the author of *s*. We evaluate the performance of our classifier using the binary cross-entropy loss $\mathcal{L}_{\text{auth}}$, where y_{auth} is 1 if legislator *l* is the speaker of the speech *s*, is zero otherwise.

$$\mathcal{L}_{\text{auth}} = -y_{\text{auth}} \log p_{\text{auth}} - (1 - y_{\text{auth}}) \log(1 - p_{\text{auth}})$$

Citation Prediction. With our second self-supervised task, we ensure that our model learns the social relationships between legislators expressed in the citations of other legislators in their speeches. To this end, we sample a legislator l_o every time a legislator l_c cosponsors a bill. We again bias our sampling such that, with a probability of 50%, l_c cites l_o . We use a third FFNN, which outputs the probability p_{cit} that l_c cited l_o . To train the model, we use again a binary cross-entropy loss \mathcal{L}_{cit} , where y_{cit} is 1 if l_c cited l_o and 0 otherwise.

$$\mathcal{L}_{\text{cit}} = -y_{\text{cit}} \log p(y_{\text{cit}}) - (1 - y_{\text{cit}}) \log(1 - p(y_{\text{cit}}))$$

4 Experimental Setup

Data Set Splits. We perform a time-based splitting of our full data set for each Congress. Specifically, we consider the first 60% of each Congress period as training data, the subsequent 20% as validation data, and the final 20% as test data. For active and passive cosponsorship classification, this yields, a total of 370,000 training observations, and 120,000 validation and testing samples, each.

Implementation Details. We use BERT (bert-base-uncased) from the HugginFace library [50]. We fine-tune our two language models (LMs) for 5 epochs, following the indication provided by Devlin *et al.* [10]. The dimension of the BERT embeddings is set to 768. We use the implementation of Bi-LSTM from PyTorch [34]. We set the hidden states dimension of the Bi-LSTM to 384. Finally, the mean pooling layer at the end of the encoder outputs the initial node embeddings whose dimension is set to 128. To implement the RGCN, we use the DGL library [48]. We use 2 layers for the RGCN as motivated by model performance (reported in Appendix B). The hidden layer sizes of the two convolutional layers are 128 and 64, respectively. Additionally, we use three different one-layer FFNNs with a softmax activation function for our three tasks (cosponsorship, author and citation prediction). These FFNNs have dimensions 192, 128, and 128, respectively. To train the model, we use AdamW [29] as optimizer. We tested the following learning rates for the AdamW: $\{10^{-1}, 10^{-2}, 10^{-3}, 10^{-4}\}$. We obtain the best results with a learning rate of 10^{-4} . Additionally, we train our model with a batch size of 64. We add dropout regularization [42] and early stopping to prevent the model from over-fitting. We stop the training after 8 epochs.

Baselines. We test our model against seven baselines (*B1* to *B7*) which predict active and passive cosponsorship based on different representations of the bill, its sponsor, and the cosponsor. The first two baselines differ only in the way legislators are represented. In *B1 Ideology*, legislators are represented by their ideology scores computed according to Gerrish and Blei [16]. Instead, *B2 Metadata* represents legislators using their metadata introduced in Section 2. In both cases, bills are captured by their topic (e.g., healthcare) and the predictions are made using a Random-Forest-Classifier. Analogous to Section 3.3, all other baselines make predictions using an FFNN. To this end, *B3 GloVe* represents each bill based on the top 200 unigrams they contain and legislators using the top 200

Congress	Ideology	Metadata	GloVe	Encoder	Encoder + Metadata	GCN	RGCN	Encoder + RGCN
112	0.735 ± 0.02	0.739 ± 0.04	0.773 ± 0.05	0.832 ± 0.03	0.829 ± 0.05	0.749 ± 0.05	0.784 ± 0.04	0.874±0.05
113	0.756 ± 0.04	0.732 ± 0.07	0.767 ± 0.03	0.839 ± 0.05	0.845 ± 0.06	0.755 ± 0.03	0.799 ± 0.04	0.892±0.03
114	0.745 ± 0.03	0.741 ± 0.06	0.758 ± 0.04	0.843 ± 0.05	0.861 ± 0.06	0.763 ± 0.04	0.801 ± 0.03	0.882 ± 0.04
115	0.751 ± 0.03	0.726 ± 0.05	0.777 ± 0.04	0.846 ± 0.02	0.853 ± 0.04	0.792 ± 0.05	0.816 ± 0.05	$\textbf{0.889}{\scriptstyle \pm 0.04}$
Avg	0.746 ± 0.03	0.734 ± 0.05	0.768 ± 0.04	0.840 ± 0.03	0.847 ± 0.05	0.765 ± 0.04	0.800 ± 0.05	$0.884 {\scriptstyle \pm 0.04}$

Table 1: F1-score (±s.d.) for our model (bold) and baselines for active and passive cosponsorship classification.

unigrams in their speeches using GLOVE-840B-300D [36] pre-trained word vectors. *B4 Encoder* instead obtains bill and speech representations using our Encoder introduced in Section 3.1. To obtain representations for legislators, we then average the representations or their speeches. Baseline *B5 Encoder + Metadata* uses the identical approach, but extends legislator representations using their corresponding metadata. Our final two baseline models operate on the multi-relational heterogeneous graph introduced in Section 3.2. As these baselines do not consider textual information from our Encoder, the representations for legislators and bills are initialized randomly, and the speech nodes are excluded. Based on this graph, *B6 GCN* learns representations for legislators and bills using a Graph Convolution Network (GCN) [55]. Instead, *B7 RGCN* uses an RGCN accounts for the multiple types of relations existing in the data.

5 Results

Model Performance. We used the model specified in Section 3 and compare it to the baselines introduced in Section 4 for our primary task of active and passive cosponsorship prediction. Summarizing our findings, our model yields a high prediction performance with an F1-score of 0.88. This was only possible because we incorporate contextual language and relational features of legislators and information about the bills they support to predict cosponsorship decisions. The results reported in Table 1 demonstrate that our model outperforms all seven baselines. Our model has better performance than the *B1 Ideology* and the *B2 Metadata*, which relies on simple legislator characteristics, of 14% and 15% respectively. This means that simple characteristics of legislators cannot sufficiently explain their cosponsorship behavior. Adding contextual information, *B4 Encoder* increases the prediction performance over *B1* and *B2* by roughly the 10%. This points to a topical alignment between the speeches of legislators and the bills they cosponsor. By combining the RGCN with the *Encoder*, our model utilizes both language and relational information (citation, authorship and cosponsorship), resulting in an F1-score of 0.88. To conclude, the combination of textual and relational information proves to be key for an accurate prediction of cosponsorship decisions.

Active vs. Passive Cosponsorship. Our model learns representations for both legislators and bills in order to predict active and passive cosponsorship. Figure 5a illustrates that representations of *active* cosponsors of a bill have a higher average cosine similarity with the representation of the *sponsor* of the bill. This means that active cosponsorship is used to back a person, i.e., the sponsor. Representations of *passive* cosponsors, on the other hand,

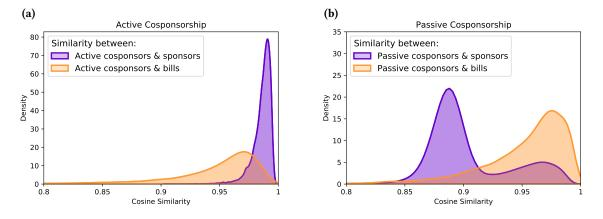


Figure 5: Density of cosine similarity between cosponsor representations and sponsor **a** or bill **b** representation. Panel (a) shows active cosponsors. Panel (b) shows passive cosponsors.

have a higher average cosine similarity with the representations of the *bills* (see Figure 5b). To summarize our findings, we can explain the difference between active and passive consponsorship by distinguishing between two different motivations, namely backing political colleagues or backing a bill's content. As such, information about active cosponsorship can provide further insights into political alliances, whereas information about passive cosponsorship can be useful in studying agenda setting and campaigning.

Interpretation of Legislator Representations. Our legislator representations can be further used to study other legislative activities, such as voting. We can interpret the representations of legislators as a proxy of their ideology (similar to [26]). In Figure 6 we plot a two-dimensional projection (using TSNE, [30]) of our legislator representations. We find a clear split between Republican and Democrat legislators. Interestingly, Republican and Democrat party leaders are located at the center of their respective party. Moreover, we highlight the so-called "Blue Dog Caucus", the group of conservative Democrats who our representations correctly place between Republicans and Democrats.

In a final experiment, we use an additional FFNN with representations of legislators and bills to predict the vote of a legislator on a bill ("yea", "nay"). The information contained in our representations allows us to predict roll-call votes without training, matching the performance of models specifically trained for voting prediction (see details in Table 6). These qualitative and quantitative results show that our legislator representations are meaningful as a proxy for ideology and can be used outside cosponsorship prediction, opening doors for future tasks in the study of legislative behavior.

6 Related Work

The analysis of cosponsorship decisions has been widely studied by experts of political science, e.g., [8, 27, 31]. Research on cosponsorship often focuses on three aspects: the agenda-setting dynamics of bill introductions and

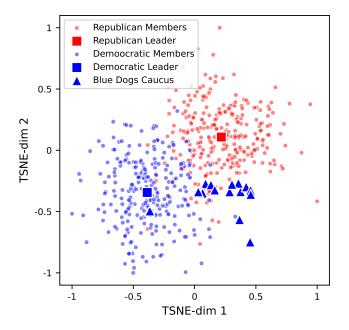


Figure 6: 2D projection of the legislator representations. As shown, our representation of Legislators splits them correctly along party lines (,). Party leaders are found in the center of their respective party clusters. We also find that members of the "Blue Dogs Caucus" are correctly positioned between the two parties.

cosponsorship [21, 24], how cosponsorship affects bill passage [6, 12, 41, 49, 51], and alliances between legislators [4, 5, 15, 22, 23, 28].

Despite political science research directly linking cosponsorship to the texts of bills and speeches in congress, cosponsorship has so far received little to no attention from the NLP community. However, recent advances of natural language processing [10, 38, 47, 56] provides tools to address numerous social science questions related to legal [45, 46, 53], conflicts [9, 43] and political studies [14, 18, 33, 39]. Among these studies, the prediction of roll-call votes has received great attention. For example, Eidelman *et al.* [13] propose a model to predict voting behavior using bill texts and sponsorship information and find that the addition of the textual information of the bill improves voting predictions drastically. Similarly, Gerrish and Blei [17] improve upon voting prediction by proposing a *congress model* that proxies ideological positions of legislators by linking legislative sentiment to bill texts. This model has been extended to further improve predictions of roll-call votes [7, 20, 25, 26, 32, 35, 44, 52].

7 Conclusion

In this work, we developed an Encoder+RGCN based model that learns holistic representations of legislators, accounting for the bills they sponsor and cosponsor, the speeches they give, and other legislators they cite. This representation enabled us to predict the type of cosponsorship support legislators give to colleagues with high accuracy. Specifically, we differentiated between *active* cosponsorship, which is given before the official

introduction of the bill to the Congress floor, and *passive* cosponsorship, which is given afterwards. So far, the political science literature has distinguished these forms of cosponsorship in terms of their resource-intensity [15] and their alliance formation dynamics [4]. However, we showed that legislators in the U.S. Congress use active and passive cosponsorship for two fundamentally different aims: active cosponsorship is used to back a colleague and passive cosponsorship serves to back a bills' agenda.

Studying the transferability of our representations to other legislative activities, we showed that the resulting legislator embeddings can be used to proxy their ideological positions. Specifically, our representations separate legislators, matching not only their party affiliation but even their caucus membership. Finally, in an application of zero-shot learning, we showed that our representations match task-specific state-of-the-art methods when predicting the outcomes of roll-call votes *without* requiring any additional training. Hence, our legislator representations are interpretable and generalize well to unseen tasks.

Our results have important implications for both the study of cosponsorship and future studies of U.S. legislative activities. For cosponsorship, when aiming to study the relations between legislators, data on *active* cosponsorship should be used. In turn, to study agenda support among legislators, the information contained in *passive* cosponsorship is most meaningful. In future research, our holistic representations of U.S. legislators allow for deeper insights into how ideology affects alliance formation, agenda setting and political influencing.

References

- Akinnaso, F. N. (1982). On the differences between spoken and written language. *Language and speech* 25(2), 97–125.
- [2] Beltagy, I.; Peters, M. E.; Cohan, A. (2020). Longformer: The long-document transformer. *arXiv preprint arXiv:2004.05150*.
- [3] Biber, D. (1991). Variation across speech and writing. Cambridge University Press.
- [4] Brandenberger, L. (2018). Trading Favors Examining the Temporal Dynamics of Reciprocity in Congressional Collaborations Using Relational Event Models. *Social Networks* 54, 238–253.
- [5] Brandenberger, L.; Casiraghi, G.; Andres, G.; Schweighofer, S.; Schweitzer, F. (2022). Comparing Online and Offline Political Support. Swiss Political Science Review Online First, 1–35.
- [6] Browne, W. P. (1985). Multiple sponsorship and bill success in US state legislatures. *Legislative Studies Quarterly*, 483–488.
- [7] Budhwar, A.; Kuboi, T.; Dekhtyar, A.; Khosmood, F. (2018). Predicting the vote using legislative speech. In: Proceedings of the 19th annual international conference on digital government research: governance in the data age. pp. 1–10.
- [8] Campbell, J. E. (1982). Cosponsoring legislation in the US Congress. Legislative Studies Quarterly 7, 415-422.

- [9] Cui, S.; Yu, B.; Liu, T.; Zhang, Z.; Wang, X.; Shi, J. (2020). Edge-Enhanced Graph Convolution Networks for Event Detection with Syntactic Relation. In: *Findings of the Association for Computational Linguistics: EMNLP* 2020. Online: Association for Computational Linguistics, pp. 2329–2339.
- [10] Devlin, J.; Chang, M.-W.; Lee, K.; Toutanova, K. (2018). Bert: Pre-training of deep bidirectional transformers for language understanding. arXiv preprint arXiv:1810.04805.
- [11] Devlin, J.; Chang, M. W.; Lee, K.; Toutanova, K. (2019). BERT: Pre-training of deep bidirectional transformers for language understanding. In: NAACL HLT 2019 - 2019 Conference of the North American Chapter of the Association for Computational Linguistics: Human Language Technologies - Proceedings of the Conference. ISBN 9781950737130.
- [12] Dockendorff, A. (2021). Why are some parliamentarians' bills more likely to progress? Sponsorship as a signal. *The British Journal of Politics and International Relations* **23(1)**, 139–157.
- [13] Eidelman, V.; Kornilova, A.; Argyle, D. (2018). How predictable is your state? leveraging lexical and contextual information for predicting legislative floor action at the state level. *ArXiv PrePrint: 1806.05284*, 1–16.
- [14] Falck, F.; Marstaller, J.; Stoehr, N.; Maucher, S.; Ren, J.; Thalhammer, A.; Rettinger, A.; Studer, R. (2020). Measuring proximity between newspapers and political parties: the sentiment political compass. *Policy & internet* 12(3), 367–399.
- [15] Fowler, J. H. (2006). Connecting the Congress: A study of cosponsorship networks. *Political Analysis* 14(4), 456–487.
- [16] Gerrish, S. M.; Blei, D. M. (2011). Predicting legislative roll calls from text. In: *Proceedings of the 28th International Conference on Machine Learning, ICML 2011.*
- [17] Gerrish, S. M.; Blei, D. M. (2011). Predicting legislative roll calls from text. In: *Proceedings of the 28th International Conference on Machine Learning, ICML 2011.* ISBN 9781450306195.
- [18] Glavaš, G.; Nanni, F.; Ponzetto, S. P. (2017). Unsupervised cross-lingual scaling of political texts. In: *European semantic web conference*. Association for Computational Linguistics, pp. 593–607.
- [19] Hochreiter, S.; Schmidhuber, J. (1997). Long short-term memory. Neural computation 9(8), 1735–1780.
- [20] Karimi, H.; Derr, T.; Brookhouse, A.; Tang, J. (2019). Multi-factor congressional vote prediction. In: Proceedings of the 2019 IEEE/ACM International Conference on Advances in Social Networks Analysis and Mining, ASONAM 2019. ISBN 9781450368681.
- [21] Kessler, D.; Krehbiel, K. (1996). Dynamics of cosponsorship. American Political Science Review 90(03), 555–566.
- [22] Kirkland, J. H. (2011). The relational determinants of legislative outcomes: Strong and weak ties between legislators. *The Journal of Politics* **73(3)**, 887–898.

- [23] Kirkland, J. H.; Gross, J. H. (2014). Measurement and theory in legislative networks: The evolving topology of Congressional collaboration. *Social Networks* **36**, 97–109.
- [24] Koger, G. (2003). Position taking and cosponsorship in the US House. *Legislative Studies Quarterly* **28(2)**, 225–246.
- [25] Kornilova, A.; Argyle, D.; Eidelman, V. (2018). Party Matters: Enhancing Legislative Embeddings with Author Attributes for Vote Prediction. In: *Proceedings of the 56th Annual Meeting of the Association for Computational Linguistics (Volume 2: Short Papers)*. Melbourne, Australia: Association for Computational Linguistics, pp. 510–515.
- [26] Kraft, P. E.; Jain, H.; Rush, A. M. (2016). An embedding model for predicting roll-call votes. In: EMNLP 2016 -Conference on Empirical Methods in Natural Language Processing, Proceedings. ISBN 9781945626258.
- [27] Krehbiel, K. (1995). Cosponsors and Wafflers from A to Z. American Journal of Political Science, 906–923.
- [28] Lee, S. H.; Magallanes, J. M.; Porter, M. A. (2017). Time-dependent community structure in legislation cosponsorship networks in the Congress of the Republic of Peru. *Journal of Complex Networks* 5(1), 127–144.
- [29] Loshchilov, I.; Hutter, F. (2017). Decoupled weight decay regularization. arXiv preprint arXiv:1711.05101.
- [30] Van der Maaten, L.; Hinton, G. (2008). Visualizing data using t-SNE. *Journal of machine learning research* **9(11)**.
- [31] Mayhew, D. R. (2004). Congress: The electoral connection. Yale university press.
- [32] Mou, X.; Wei, Z.; Chen, L.; Ning, S.; He, Y.; Jiang, C.; Huang, X.-J. (2021). Align Voting Behavior with Public Statements for Legislator Representation Learning. In: Proceedings of the 59th Annual Meeting of the Association for Computational Linguistics and the 11th International Joint Conference on Natural Language Processing (Volume 1: Long Papers). pp. 1236–1246.
- [33] Nguyen, V.-A.; Boyd-Graber, J.; Resnik, P.; Miler, K. (2015). Tea party in the house: A hierarchical ideal point topic model and its application to republican legislators in the 112th congress. In: Proceedings of the 53rd Annual Meeting of the Association for Computational Linguistics and the 7th International Joint Conference on Natural Language Processing (Volume 1: Long Papers). pp. 1438–1448.
- [34] Paszke, A.; Gross, S.; Massa, F.; Lerer, A.; Bradbury, J.; Chanan, G.; Killeen, T.; Lin, Z.; Gimelshein, N.; Antiga, L.; *et al.* (2019). Pytorch: An imperative style, high-performance deep learning library. *Advances in neural information processing systems* 32.
- [35] Patil, P.; Myer, K.; Zala, R.; Singh, A.; Mysore, S.; McCallum, A.; Benton, A.; Stent, A. (2019). Roll call vote prediction with knowledge augmented models. In: *CoNLL 2019 - 23rd Conference on Computational Natural Language Learning, Proceedings of the Conference.* ISBN 9781950737727.

- [36] Pennington, J.; Socher, R.; Manning, C. D. (2014). GloVe: Global vectors for word representation. In: EMNLP 2014 - 2014 Conference on Empirical Methods in Natural Language Processing, Proceedings of the Conference. ISBN 9781937284961.
- [37] Pujari, R.; Goldwasser, D. (2021). Understanding Politics via Contextualized Discourse Processing. In: Proceedings of the 2021 Conference on Empirical Methods in Natural Language Processing. Online and Punta Cana, Dominican Republic: Association for Computational Linguistics, pp. 1353–1367.
- [38] Russo, G.; Hollenstein, N.; Musat, C.; Zhang, C. (2020). Control, generate, augment: A scalable framework for multi-attribute text generation. *arXiv preprint arXiv:2004.14983*.
- [39] Schein, A. (2019). Allocative poisson factorization for computational social science. *arXiv preprint arXiv:2104.12133*.
- [40] Schlichtkrull, M.; Kipf, T. N.; Bloem, P.; Berg, R. v. d.; Titov, I.; Welling, M. (2018). Modeling relational data with graph convolutional networks. In: *European semantic web conference*. Springer, pp. 593–607.
- [41] Sciarini, P.; Fischer, M.; Gava, R.; Varone, F. (2021). The influence of co-sponsorship on MPs' agenda-setting success. *West European Politics* **44(2)**, 327–353.
- [42] Srivastava, N.; Hinton, G.; Krizhevsky, A.; Sutskever, I.; Salakhutdinov, R. (2014). Dropout: a simple way to prevent neural networks from overfitting. *The journal of machine learning research* **15(1)**, 1929–1958.
- [43] Stoehr, N.; Hennigen, L. T.; Ahbab, S.; West, R.; Cotterell, R. (2021). Classifying Dyads for Militarized Conflict Analysis. arXiv preprint arXiv:2109.12860.
- [44] Vafa, K.; Naidu, S.; Blei, D. M. (2020). Text-based ideal points. arXiv preprint arXiv:2005.04232.
- [45] Valvoda, J.; Pimentel, T.; Stoehr, N.; Cotterell, R.; Teufel, S. (2021). What about the precedent: An informationtheoretic analysis of common law. arXiv preprint arXiv:2104.12133.
- [46] Valvoda, J.; Ray, O.; Satoh, K. (2018). Using agreement statements to identify majority opinion in UKHL case law. In: *Legal Knowledge and Information Systems*, IOS Press. pp. 141–150.
- [47] Vaswani, A.; Shazeer, N.; Parmar, N.; Uszkoreit, J.; Jones, L.; Gomez, A. N.; Kaiser, Ł.; Polosukhin, I. (2017). Attention is all you need. Advances in neural information processing systems 30.
- [48] Wang, M.; Zheng, D.; Ye, Z.; Gan, Q.; Li, M.; Song, X.; Zhou, J.; Ma, C.; Yu, L.; Gai, Y.; Xiao, T.; He, T.; Karypis, G.; Li, J.; Zhang, Z. (2019). Deep Graph Library: A Graph-Centric, Highly-Performant Package for Graph Neural Networks. arXiv preprint arXiv:1909.01315.
- [49] Wilson, R. K.; Young, C. D. (1997). Cosponsorship in the US Congress. Legislative Studies Quarterly, 25-43.
- [50] Wolf, T.; Debut, L.; Sanh, V.; Chaumond, J.; Delangue, C.; Moi, A.; Cistac, P.; Rault, T.; Louf, R.; Funtowicz, M.; *et al.* (2019). Huggingface's transformers: State-of-the-art natural language processing. *arXiv preprint arXiv:1910.03771*.

- [51] Woon, J. (2008). Bill sponsorship in Congress: the moderating effect of agenda positions on legislative proposals. *The Journal of Politics* **70(1)**, 201–216.
- [52] Xiang, W.; Wang, B. (2019). A Survey of Event Extraction from Text. IEEE Access 7, 173111–173137.
- [53] Xu, N.; Wang, P.; Chen, L.; Pan, L.; Wang, X.; Zhao, J. (2020). Distinguish confusing law articles for legal judgment prediction. arXiv preprint arXiv:2004.02557.
- [54] Yang, Y.; Lin, X.; Lin, G.; Huang, Z.; Jiang, C.; Wei, Z. (2020). Joint Representation Learning of Legislator and Legislation for Roll Call Prediction. In: *IJCAI*. pp. 1424–1430.
- [55] Zhang, S.; Tong, H.; Xu, J.; Maciejewski, R. (2019). Graph convolutional networks: a comprehensive review. *Computational Social Networks* **6(1)**, 1–23.
- [56] Zhao, J.; Wang, T.; Yatskar, M.; Cotterell, R.; Ordonez, V.; Chang, K.-W. (2019). Gender bias in contextualized word embeddings. arXiv preprint arXiv:1904.03310.

Democrats

Republican

115

114

Congress

A Data

In this section, we decide to provide additional information about our collected data. We provide a summary statistics of our dataset in Table 2

A.1 Cosponsoring

In this section, we provide additional information about all the data we used. We collected all bills that were supported by more than 10 cosponsors. In particular, we collected all the bills of the following categories: (i) House/Senate Resolution, (ii) House/Senate Joint Resolution, (iii) House/Senate Concurrent Resolution.

Active and Passive Cosponsoring. To show that the party affiliation does not affect significantly the distribution of active and passive labels, we provide in Figure 7 an analysis of the distribution of the two labels. We notice that there is a higher tendency of Republicans to cosponsor both actively and passively.

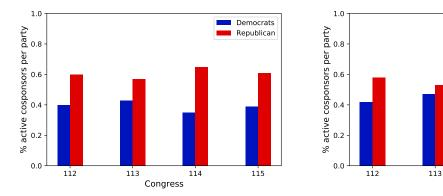


Figure 7: Distribution of active (left) and passive (right) cosponsorship across parties.

Finally, in Table 3, we provide statistics about the number of speeches and how they are distributed among legislators. We also provide a visualization of the number of bills proposed by Republicans and Democrats during the four Congresses in Figure 8.

B Training Results

As discussed in Section 3.3, we use authorship and citation prediction as two additional self-supervised tasks to train our model. Here, we discuss some details about the implementation of these two tasks. In particular, we first discuss how the data are generated and second how the model performs on these tasks.

Authorship Prediction. For this particular task, we first sample a speech *s* every time a legislator *l* cosponsor a bill. This speech is sampled with 30% chance from the speeches that *l* gave and with 70% chance from other speeches not given by *l*. Following this procedure, we generate our positive and negative training samples for each

Russo, et al. Disentangling Active and Passive Cosponsorship in the U.S. Congress

Congress	#Bill	#Active	#Passive
112	14042	68113	78507
113	12852	63176	82657
114	14550	77746	82149
115	15754	78751	85308

Table 2: Summary statistics of bills and cosponsorship signatures.

Congress	#Speeches (total)	#Speeches (avg. per MP)	Speech length (avg. # words)
112	32189	60.16	224.82
113	36623	68.47	225.41
114	30121	56.30	218.10
115	31579	59.02	223.64

Table 3: Summary statistics of congressional speeches.

legislator. These data are split into training, validation and test sets using the same splitting scheme (60-20-20) used for the primary tasks of cosponsorship prediction (see Section 3.3). We test the performance of our model on the training and validation set and compare it with the performance yield by the Encoder representations only. These results are shown in Table 4.

Citation Prediction. Similar to the authorship prediction task, we sample a legislator l_o every time a legislator l_c cosponsors a bill. This legislator l_o is sampled with a 50% chance from the legislators that l_c cited in their speeches. Additionally, we substitute the name of the cited legislator l_o with the token <LEG> in all the speeches of legislator l_c . As before, we applied a 60-20-20 split to the data that we generated with this procedure. Table 4 provides the results from the performance of our model on the training and validation set and a comparison with the performance from the encoder representations only.

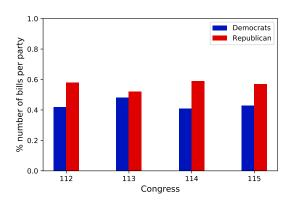


Figure 8: Distribution of the number of bills across parties for the 112th-115th congresses.

Model	Training	Validation	Test		
Authorship Prediction					
Encoder	0.881	0.875	0.873		
Our model	0.932	0.921	0.911		
Citation Prediction					
Encoder	0.667	0.652	0.639		
Our model	0.699	0.685	0.665		

Table 4: F1-scores for training, validation and testing separated for the two learning tasks. For each task, we compare our model (Encoder + RGCN) against the encoder representations.

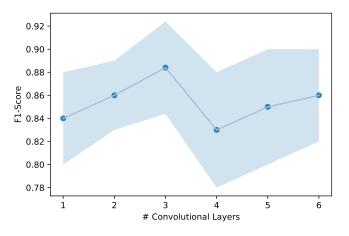


Figure 9: Model performance of our model w.r.t to the number of convolutional layers.

C Results

C.1 Ablation Study

We conduct an ablation study by testing how our two self-supervised tasks, authorship prediction and citation prediction, affect our overall prediction performance. The model trained without the two self-supervised tasks achieves a F1-score of 0.85 (see Table 5). By including authorship prediction only, the F1-score increase to 0.87. By including citation prediction only, the same accuracy is achieved. Including both tasks together, our model results in the highest F1-score of 0.88.

C.2 Predicting Roll-Call Votes

As discussed in Section 5, we use the representations learnt by our model to predict other legislative decisions. In particular, we focused on the prediction of roll-call votes, which are votes expressed by a legislator on a bill ("yea", "nay"). To perform this task, we train a three layer FFNN with ReLu as activation function and dropout

Russo, et al. Disentangling Active and Passive Cosponsorship in the U.S. Congress

Congress	$\mathcal{L}_{\mathrm{cosp}}$	\mathcal{L}_{tot} - \mathcal{L}_{auth}	\mathcal{L}_{tot} - \mathcal{L}_{cit}	$\mathcal{L}_{ ext{tot}}$
112	0.841	0.855	0.858	0.874
113	0.847	0.875	0.871	0.892
114	0.864	0.878	0.869	0.882
115	0.861	0.871	0.871	0.889
Avg	0.853	0.870	0.867	0.884

Table 5: Ablation Study of the loss functions \mathcal{L}_{cosp} (cosponsorship), \mathcal{L}_{auth} (authorship) and \mathcal{L}_{cit} (citations) for the 112th-115th congresses.

Congress	Maj	IV	CNN+ Meta	LSTM+ GCN	Ours
112	0.787	0.869	0.885	0.895	0.907
113	0.765	0.878	0.879	0.884	0.890
114	0.774	0.872	0.878	0.892	0.889
115	0.772	0.875	0.880	0.883	0.887
Avg	0.774	0.873	0.879	0.886	0.893

Table 6: F1-scores for roll-call vote predictions. We compare our results (our representations + FFNN) to four baselines: (i) *Majority (Maj)*, (ii) *Ideal-Vectors (IV)* [26], (iii) *CNN+Meta* [25], and (iv) *LSTM+GCN* [54].

regularization set to 0.2. The FFNN takes as input the embeddings of the bill and of the legislator voting on that specific bill. To avoid leakage of information, we predict the voting decisions on bills that were not cosponsored by the legislator voting. We compare the results of this model with four models directly trained for the task of voting predictions: (i) *Majority (Maj)* is a baseline which assumes all legislators vote yea. (ii) *Ideal-Vectors (IV)* are multidimensional ideal vectors for legislators based on bill texts obtained following the method of Kraft *et al.* [26]. (iii) *CNN+meta* is based on CNN and adds the percentage of sponsors of different parties as bill's authorship information [25]. (iv) *LSTM+GCN* uses LSTM to encode legislation and applies a GCN to update representations of legislators [54]. Table 6 shows that our model achieves an F1-score of 0.89.