Mondrian Forest for Data Stream Classification Under Memory Constraints

Martin Khannouz and Tristan Glatard Department of Computer Science and Software Engineering Concordia University, Montreal, Quebec, Canada

Abstract—Supervised learning algorithms generally assume the availability of enough memory to store their data model during the training and test phases. However, in the Internet of Things, this assumption is unrealistic when data comes in the form of infinite data streams, or when learning algorithms are deployed on devices with reduced amounts of memory. In this paper, we adapt the online Mondrian forest classification algorithm to work with memory constraints on data streams. In particular, we design five out-of-memory strategies to update Mondrian trees with new data points when the memory limit is reached. Moreover, we design trimming mechanisms to make Mondrian trees more robust to concept drifts under memory constraints. We evaluate our algorithms on a variety of real and simulated datasets, and we conclude with recommendations on their use in different situations: the Extend Node strategy appears as the best out-of-memory strategy in all configurations, whereas different trimming mechanisms should be adopted depending on whether a concept drift is expected. All our methods are implemented in the OrpailleCC open-source library and are ready to be used on embedded systems and connected objects.

Index Terms—Mondrian Forest, Trimming, Concept Drift, Data Stream, Memory Constraints.

I. INTRODUCTION

Supervised classification algorithms mostly assume the availability of abundant memory to store data and models. This is an issue when processing data streams — which are infinite sequences by definition — or when using memory-limited devices as is commonly the case in the Internet of Things. This paper studies how the Mondrian forest, a popular online classification method, can be adapted to work with data streams and memory constraints.

Although online and data stream classification methods both assume that the dataset is available as a sequence of elements, data stream methods assume that the dataset is infinite whereas online methods consider that it is large but still bounded in size. Consequently, online methods usually store the processed elements for future access whereas data stream methods do not.

Under memory constraints, a data stream classification model that has reached its memory limit faces two issues: (1) how to update the model when new data points become available, which we denote as the <u>out-of-memory</u> strategy, and (2) how to adapt to concept drifts. The mechanisms described in this paper address these two issues in the Mondrian forest.

The Mondrian forest is an ensemble tree-based online learning method with comparable performance to offline Random Forest [1]. Previous experiments highlighted the Mondrian forest sensitivity to the amount of available memory [2], which motivates their extension to memory-constrained environments. In practice, existing implementations [3], [4] of the Mondrian forest all assume enough memory and crash when memory is not available.

The concept drift is a common problem in data streams that occurs when the distribution of features changes throughout the stream. By design, the Mondrian forest is not equipped to adapt to concept drifts as its trees cannot be prunned, trimmed, or modified. This is not an issue in online classification or when enough memory is available since the trees can grow new branches to accommodate changes in feature distributions. However, in a memory-constrained environment, the memory limit prevents the growth of new branches. Therefore, the Mondrian forest needs a mechanism to free memory to accomodate the growth of new tree nodes. Such a mechanism might also be useful for stable data streams as it would replace less accurate nodes with better performing ones.

This paper makes the following contributions:

- 1) We adapt the Mondrian forest for data streams;
- We present five out-of-memory strategies for the Mondrian forest under memory constraints;
- We present three node trimming mechanisms to make Mondrian forest adaptive to concept drits;
- We evaluate our strategies on six simulated and real datasets.

II. MATERIALS AND METHODS

All the methods presented in this section are implemented in the OrpailleCC framework [5]. The scripts to reproduce our experiments are available on GitHub at https://github.com/big -data-lab-team/benchmark-har-data-stream.

A. Mondrian Forest

The Mondrian forest [1] is an ensemble method that combines Mondrian trees. Each tree in the forest recursively splits the feature space, similar to a regular decision tree. However, the feature used in the split and the value of the split are picked randomly. The probability to select a feature is proportional to its range, and the value for the split is uniformly selected in the range of the feature. In contrast with other decision trees, the Mondrian tree does not split leaves to introduce new nodes. Instead, it introduces a new parent and a sibling to the node where the split occurs. The original node and its descendant are not modified and no data point is moved to that new sibling beside the data point that initialized the split. This approach allows the Mondrian tree to introduce new branches to internal nodes. This training algorithm does not rely on labels to build the tree, however, each node maintains counters for each label seen. Therefore, labels can be delayed, but are needed before the prediction. In addition to the counters, each node keeps track of the range of its feature that represents a box that containing all data points. A data point can create a new branch only if it is sorted to a node and it falls outside of the node's box.

B. Mondrian Forest for Data Stream Classification

The implementation of Mondrian forest presented in [1], [3] is online because trees rely on potentially all the previously seen data points to grow new branches. To support data streams, the Mondrian forest has to access data points only once as the dataset is assumed to be infinite in size. Algorithm 1, adapted from reference [1], describes our data-stream implementation. Function update box updates the node's box using the data point's features. Function update counters updates the label counters assigned to the node. Function is_enough_memory returns true if there is enough memory to run extend_tree. Function distance_to_box compute the distance between a data point and the node's box and it returns zero if the data point fall inside the box. Function random_bool randomly select a boolean that is more likely to be true the farther the data point is from the node's box. This function always return false if the distance is zero. Finally, function extend_tree extends the tree by introducing a new parent and a new sibling to the current node.

To make a prediction, a node assigns a score to each label. This score uses the node's counters, the parent's scores, and the score generated by an hypothetical split. The successive scores of the nodes encountered by the test data point are combined together to create the tree score. Finally, the scores of the trees are averaged to get the forest's score. The prediction is the label with the highest score.

Mondrian trees can be tuned using three parameters: the base count, the discount factor, and the budget. The base count is a default score given to the root's parent. The discount factor controls the contribution of a node to the score of its children. A discount factor closer to one makes the prediction of a node closer to the prediction of its parent. Finally, the budget controls the tree depth. A small budget makes nodes virtually closer to each other, and thus, less likely to introduce new splits.

C. Out-of-memory Strategies in the Mondrian Tree

A memory-constrained Mondrian forest needs to determine what to do with data points when the memory limit is reached. We designed five out-of-memory strategies for this purpose. These strategies specify how the statistics, namely the counters and the box limits, should be updated when training nodes. They are implemented in functions update_box and update_counters called at lines 11 and 12 in Algorithm 1. Table II summarizes these strategies.

```
Data: x = a data point
```

Data: l = label of the data point **Data:** node = current node containing attributes in Table I

1 Function train_node(x, l, node) is

```
2
      m = is_enough_memory();
      distance = node.distance_to_box(x);
3
4
      if distance is positive then
          r = random_bool(node, node.parent, distance);
5
          if r and m then
6
 7
              extend_tree(node, node.parent, x, 1);
              return;
 8
9
          end
      end
10
      update_box(node, x, r, m);
11
      update counters(node, l, r, m);
12
      if !node.is leaf() then
13
          if x[node.split_feature] < node.split_value then
14
              train node(x, l, node.right);
15
          else
16
              train_node(x, l, node.left);
17
18
          end
19
      end
20 end
```

Algorithm 1: Recursive function to train a node in the data stream Mondrian forest. This function is called on each root node of the forest when a new labeled data point arrives. The implementation of functions update_box and update_counters called at lines 11 and 12 vary depending on the out-of-memory strategy adopted (see Section II-C). Table II summarizes these strategies. Table I describes the attributes of the node data structure.

Attributes	Description			
parent	Node's parent or empty for the root.			
split_feature	Feature used for the split.			
split_value	Value used for the split.			
right	Right child of the node.			
left	Left child of the node.			
counters	An array counting labels			
lower_bound	An array saving the minimum value for each feature			
upper_bound	An array saving the maximum value for each feature			
prev_lower_bound	Same as lower_bound but saving the previous minimum			
prev_upper_bound	Same as upper_bound but saving the previous maximum			
TABLE I. Summ	TABLE I: Summary of the node structure used in Algorithm 1			

TABLE I: Summary of the node structure used in Algorithm 1.

The **Stopped** strategy discards any subsequent data point when the memory limit is reached. It is the most straightforward method as it only uses the model created so far. In this strategy, functions update_box and update_counters are no-ops. The Stopped strategy has the advantage of not corrupting the node's box with outlier data points that would have required a split earlier in the tree. However, it also drops a lot of data after the model reached the memory limit.

The **Extend Node** strategy disables the creation of new nodes when the memory limit is reached. Each data point is passed down the tree and no splits are created. However, the counters and the box of each node are updated. In Algorithm 1, functions update_box and update_counters work as if there were no split, thus updating counters and nodes as

Method	update_counters	update_box
Stopped	_	_
Extend Node	Always	Always
Partial Update	Only if no split is triggered	Only if no split is triggered
Count Only	Always	

<u>Ghost</u> Update until a split is triggered Update until a split is triggered TABLE II: Summary of the proposed out-of-memory strategies. update_counters and update_box refer to the functions in Algorithm 1. —: no-op.

if r was always false. Compared to the Stopped method, the Extend Node one includes all the data points in the model. However, since the tree structure does not change, outlier data points may extensively increase node's boxes and as a result Mondrian trees tend to have large boxes, which is 1) detrimental to classification performance, and 2) prevents further tree creation since the distance to the node's box is unlikely to be positive when computing m at line 4 of Algorithm 1.

The **Partial Update** strategy discards the points that would have created a split if enough memory was available, and updates the model with the other ones. This strategy discards fewer data points than in the Stopped method while it is less sensitive to outlier data points than the Extend Node method. In Algorithm 1, functions update_box and update_counters update statistics as in the original implementation, except when a split is triggered (r = true). In that case, all modifications done previously are canceled. Algorithm 2 and 3 describe functions update_counters and update_box in more details.

The **Count Only** strategy never updates node boxes and simply updates the counters with every new data point. In Algorithm 1, the function update_box is a no-op, while the function update_counters works as in the original implementation. This strategy is less sensitive to outliers than the Extend Node method and it discards less data points than Partial Update. However, it may create nodes that count data points outside of their box, thus nodes that do not properly describe the data distribution.

The **Ghost** strategy is similar to Partial Update for data points that do not create a split (r = false). In case of a split (r = true), the data point is dropped, however, in contrast with the Partial Update method, the changes applied between the node parent and the root are not canceled. This allows internal nodes to keep some information about data points that would have introduced a split, which preserves some information from the discarded data points.

D. Concept Drift Adaptation for Mondrian Forest under Memory Constraint

In this section, we propose methods to adapt Mondrian forests to concept drifts under memory constraints. We design and compare mechanisms to free up some memory by trimming tree leaves, and resume the growth of the forest after an out-of-memory strategy was applied. More specifically, we propose three methods to select a tree leaf for trimming: (1) Random trimming, (2) Data Count, and (3) Fading Count. In all cases, the trimming mechanism is called periodically on all trees when the memory limit is reached.

Data: node = current node containing attributes Table I

- **Data:** l = label of the data point
- **Data:** r = true if a split has been introduced.
- **Data:** m = true if there is enough memory to run extend_tree.
- 1 Function update_counters(node, l, r, m) is
- 2 node.counters[1] += 1;
- **if** m is false and r is true **then**
 - while node.parent is not root do
 - node.counters[1] -= 1;
 - node = node.parent
- 7 end
- 8 end

9 end

4

5

6

Algorithm 2: Partial Update algorithm for function update_counters.

	Data: node = current node containing attributes Table I
Ι	Data: $x =$ the data point
Ι	Data: r = true if a split has been introduced.
Ι	Data: m = true if there is enough memory to run
	extend_tree.
1 I	Function update_box(node, x, r, m) is
2	foreach $\underline{f} \in all \ features \ do$
3	node.prev_lower_bound[f] =
	node.lower_bound[f];
4	node.prev_upper_bound[f] =
	node.upper_bound[f];
5	node.lower_bound[f] = $min(x[f],$
	node.lower_bound[f]);
6	node.upper_bound[f] = $min(x[f],$
	node.upper_bound[f]);
7	end
8	if m is false and r is true then
9	while node.parent is not root do
10	foreach $f \in all$ features do
11	node.lower_bound[f] =
	node.prev_lower_bound[f];
12	node.upper_bound[f] =
	node.prev_upper_bound[f];
13	end
14	node = node.parent
15	end
16	end

17 end

Algorithm 3: Partial Update algorithm for function update_box.

The **Random** method, used as baseline, selects a leaf to trim with uniform probability. The **Count** method selects the leaf with the lowest data point counter: it assumes that leaves with few data points are less critical for the classification than leaves with many data points. The exception to this would be leaves that have been recently created. To address this issue, the **Fading count** method applies a fading factor to the leaf counters: when a new data point arrives in a leaf, the leaf counter c is updated to $c = 1 + c \times f$, where f is the fading factor. The other leaves get their counter updated to $c = c \times f$. As a result, leaves that haven't received data points recently are more prone to be discarded.

For all methods, the selected leaf is not trimmed if it contains more data points than a configurable threshold. This threshold prevents the trimming of an important leaf. The trimming mechanism is triggered every hundred data points when the memory limit is reached.

Once leaves have been trimmed, new nodes are available for the forest to resume its growth. The forest can extend according to the original algorithm, meaning that only new data points with features outside of the node boxes can create a split. However, with the Extend Node and Ghost strategies, this method creates leaves containing mostly outliers since node boxes have extensively increased when memory was full. This scenario is problematic because these new leaves might be even less used than the trimmed ones.

To address this issue, we propose to split the tree leaves that may have expanded as a result of the memory limitation in the Extend Node and Ghost strategies. The splitting of tree leaves is defined from two points: a new data point, and a split helper (Figure 1). The split is triggered in the tree leaf that contains the new data point, along a dimension defined using the split helper. We propose two variants of the splitting method corresponding to different definitions of the split helpers: in variant Split AVG, the split helper is the fading average data point, whereas in Split Barycenter, it is the weighted average of the leaves. The split dimension is randomly picked amongst the dimensions along which the split helper features are included within the leaf box. The split value along this dimension (green region in Figure 1) is randomly picked between the data point feature value and the split helper feature value along this dimension. The counters in the original leaf are proportionally split between the new leaves. The idea behind the split helper is to create new leaves in the parts of the tree that already contain a lot of data points.

E. Datasets

We used six datasets to evaluate our proposed methods: three synthetic datasets to mimic real-world situations and to make comparisons with and without concept drifts, and two real Human Activity Recognition datasets.

1) Banos et al: The Banos et al dataset $[6]^1$ is a human activity dataset with 17 participants and 9 sensors per participant. Each sensor samples a 3D acceleration, gyroscope, and magnetic field, as well as the orientation in a quaternion format, producing a total of 13 values. Sensors are sampled at

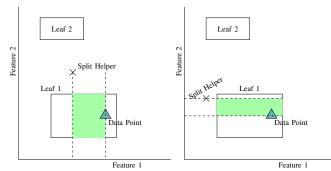


Fig. 1: A two-feature example of the split definition. In each scenario, rectangles represent leaf boxes, the triangle is the new data point, and the cross is the split helper. The green area indicates the range of values where the new split will be created. The split helper is arbitrarily placed to illustrate different situations.

50 Hz, and each sample is associated with one of 33 activities. In addition to the 33 activities, an extra activity labeled 0 indicates no specific activity.

We pre-processed the Banos *et al* dataset as in [6], using non-overlapping windows of one second (50 samples), and using only the 6 axes (acceleration and gyroscope) of the right forearm sensor. We computed the average and standard deviation over the window as features for each axis. We assigned the most frequent label to the window. The resulting data points were shuffled uniformly.

In addition, we constructed another dataset from Banos *et al*, in which we simulated a concept drift by shifting the activity labels in the second half of the data stream.

2) *Recofit:* The Recofit dataset [7], [8] is a human activity dataset containing 94 participants. Similar to the Banos *et al* dataset, the activity labeled 0 indicates no specific activity. Since many of these activities were similar, we merged some of them together based on the table in [9].

We pre-processed the dataset similarly to the Banos *et al* dataset, using non-overlapping windows of one second, and only using 6 axes (acceleration and gyroscope) from one sensor. From these 6 axes, we used the average and the standard deviation over the window as features. We assigned the most frequent label to the window.

3) MOA Datasets: We generated two synthetic datasets using Massive Online Analysis [10] (MOA) is a Java framework to compare data stream classifiers. In addition to classification algorithms, MOA provides many tools to read and generate datasets. We generate two synthetic datasets (MOA commands available here) using the RandomRBF algorithm, a stable dataset, and a dataset with a drift. Both datasets have 12 features and 33 labels, similar to the Banos *et al* dataset. We generated 20,000 data points for each of these synthetic datasets.

4) Covtype: The Covtype dataset² is a tree dataset. Each data point is a tree described by 54 features including ten quantitative variables and 44 binary variables. The 581,012 data points are labeled with one of the seven forest cover types and these labels are highly imbalanced. In particular, two labels represent 85% of the dataset.

F. Evaluation Metric

We evaluated our methods using a prequential fading macro F1-score. We focused on the F1 score because most datasets are imbalanced. We used the prequential version of the F1 score to evaluate classification on data stream [11]. We used a fading factor to minimize the impact of old data points, especially data points at the beginning or data points saw before a drift occur. To obtain this fading F1 score, we multiplied the confusion matrix with the fading factor before incrementing the cell in the confusion matrix.

III. RESULTS

Our experiments evaluated the out-of-memory and adaptation strategies presented previously. We evaluated both sets of methods separately. Unless specified otherwise, we allocated 600 KB of memory for the forest, which allowed for 940 to 1600 nodes in the forest depending on the number of features, labels, and trees. As a comparison, the Raspberry Pi Pico has 256 KB of memory and the Arduino has between 2 KB (Uno) and 8 KB (MEGA 2560).

A. Baselines

Figure 2 shows the F1 score obtained at the end of each dataset as a function of the number of trees in the forest. The experiment includes the methods described in Section II-C — executed wih a memory limit of 0.6 MB — as well as the online Mondrian forest and the Data Stream Mondrian forest with 2 GB of memory for reference. The limit of 2 GB is reached for the Covtype and Recofit datasets, and the Data Stream Mondrian 2 GB method applies the extend node method in that situation. The Online Mondrian is the Python implementation available on GitHub [3] that we modified to output the F1 score.

The Online Mondrian reaches state-of-the-art performances in the real datasets [12], [13], [14], [9]. The Data Stream Mondrian 2 GB achieves similar performances for the Banos et al dataset and RandomRBF stable. However it is significativly lower with the Recofit dataset, the RandomRBF with drift, and the Covtype dataset. These differences are explained by three factors: the 2 GB limit is reached for the Recofit and Covtype datasets; the Online Mondrian is evaluated with a holdout set randomly selected from the dataset whereas the Data Stream Mondrian is evaluated with a prequential method (as is commonly done in data streams); the Online Mondrian can access to previous data points while the Data Stream Mondrian cannot. The Online Mondrian is given here as a reference for comparison, however, it should not be directly compared to the Data Stream Mondrian as these methods operate in different contexts.

The Stopped method, the default reference for evaluation under memory constraints, has by far the lowest F1 score, which demonstrates the usefulness of our out-of-memory strategies. The impact of memory limitation is clear and can be seen by the substantial performance edge of Data Stream Mondrian 2 GB over the other methods.

			Δ F1	
Dataset	Method Name	Min	Mean	Max
RandomRBF stable	Count Only	.29	.64	.73
	Extend Node	.29	.64	.73
	Ghost	.29	.63	.73
	Partial Update	.29	.64	.73
RandomRBF drift	Count Only	.03	.05	.06
	Extend Node	.03	.05	.07
	Ghost	.03	.05	.07
	Partial Update	.03	.05	.07
Banos et al	Count Only	.28	.43	.51
	Extend Node	.40	.50	.56
	Ghost	.29	.44	.51
	Partial Update	.30	.41	.49
Banos et al (drift)	Count Only	.10	.17	.21
	Extend Node	.13	.20	.26
	Ghost	.10	.18	.25
	Partial Update	.17	.26	.32
Covtype	Count Only	.02	.04	.08
	Extend Node	.03	.13	.21
	Ghost	.00	.08	.16
	Partial Update	.00	.07	.16
Recofit	Count Only	.03	.04	.08
	Extend Node	.05	.10	.18
	Ghost	.03	.07	.16
	Partial Update	.03	.06	.11

TABLE III: Δ F1 score compared to Stopped Mondrian. Minimum, maximum, and average scores are computed across all tree numbers.

B. Out-of-memory strategies

Figure 2 shows that for the stable and drift RandomRBF datasets all our proposed out-of-memory strategies achieve similar F1 scores — clearly better than the default Stopped method. Since none of these methods take concept drifts into account, the RandomRBF with drift exhibit F1 scores lower than RandomRBF stable by roughly 0.65.

In the four other datasets, the Extend Node method consistently stands above the other ones except for the Banos *et al* with drift dataset where the Partial Update method achieves the best F1 score. This is due to a faster recovery of the nodes' counters after the drift. The other three methods, Count Only, Ghost, and Partial Update, tend to have similar F1 scores. The Extend Node makes the best of two factors. First, it does not drop any data points compare to Partial Update or Count Only. Second, since it extends the boxes, future data points fall within the box and receive the prediction of the corresponding leaf, whereas the Count Only and the Ghost methods soften the leaf prediction depending on the data point distance with the box.

The difference in F1 score between the Stopped Mondrian and the other methods is reported in Table III. The difference is computed for all numbers of trees and we report the minimum, the mean, and the maximum. On average, the Extend Node has the best improvement over Stopped Mondrian with an average improvement in F1-score of 0.27, a minimum of 0.03, and a maximum of 0.73.

Finally, we note on Figure 2 that the F1 score generally decreases when the number of trees increases. This deterioration occurs due to the trade-off between the number of trees and the trees' size. Indeed, since the memory bound is



6

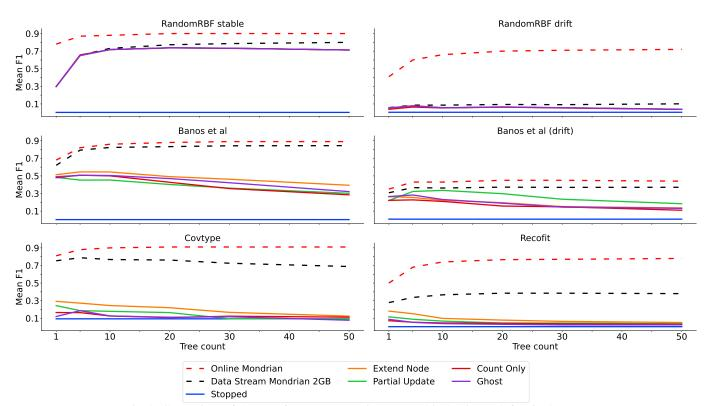


Fig. 2: Comparison of the out-of-memory strategies proposed in Section II-C for six datasets.

shared by all trees, the more trees there are, the shallower they must be, making them more prone to underfit. This does not happen when enough memory is available because in such cases, trees do not influence each other's size. This is why the Mondrian 2GB reaches plateaus instead of decreasing. Therefore, under memory constraint, the number of trees has a significant impact on the performance.

From these results, we conclude that the Extend Node should be the default strategy to follow when the Mondrian forest reaches the memory limit.

C. Concept Drift Adaptation for Mondrian Forest under Memory Constraint

Figure 3 shows the F1 score for the three proposed leaf trimming strategies. All trimming strategies were evaluated with the Extend Node out-of-memory strategy as it outperforms the other out-of-memory strategies per our previous experiment. In the case of concept drift (RandomRBF drift, Banos *et al* drift), the random trimming method outperforms the other ones whereas for the stable datasets (RandomRBF, Banos *et al*, Covtype, Recofit), no trimming appears to be the best strategy.

Figure 4 shows the F1 score for the three splitting methods (no split, Split AVG, and Split Barycenter) combined with random trimming and extend node as the out-of-memory strategy. With the two drift datasets, the three methods perform better than not trimming. With RandomRBF stable, the two splitting methods perform better than not trimming with 5 and 10 trees. Finally, with Banos *et al*, Recofit, and Covtype datasets, not trimming is generally better than randomly trimming. On Figure 4, we note that for the RandomRBF stable with 5 and 10 trees, the split methods get their F1 score higher than No Trim and Mondrian 2GB. Their F1 scores improve over time even though the dataset is stable.

Table IV summarizes the delta of F1 scores of the trimming methods compared to the Stopped method. From these results, we conclude that randomly trimming allows the Mondrian forest to adapt to concept drift. We also conclude that using the split methods (Split AVG and Split Barycenter) should be the default method to grow the Mondrian trees after trimming as they exhibit a better F1 score than not splitting.

IV. RELATED WORK

Edge computing is a concept where processing is done close to the device that produced the data, which generally means on devices with much less memory than regular computing servers. There are many surveys about classification for edge computing [15], [16], [17], but most of the work focuses on deep learning, which is not applicable in our case because it requires a lot of data and time to train the model. They discuss inherent problems related to learning with edge devices, in particular about lighter architecture and distributed training. They also depict areas where machine learning on edge devices would be impactful like computer vision, fraud detection, or autonomous vehicles. Finally, these studies draw future work opportunities such as data augmentation, distributed training, and explainable AI. Aside from the deep learning approaches, the survey in [15] discusses two machine learning techniques with a small memory footprint: the Bonsai and ProtoNN methods.

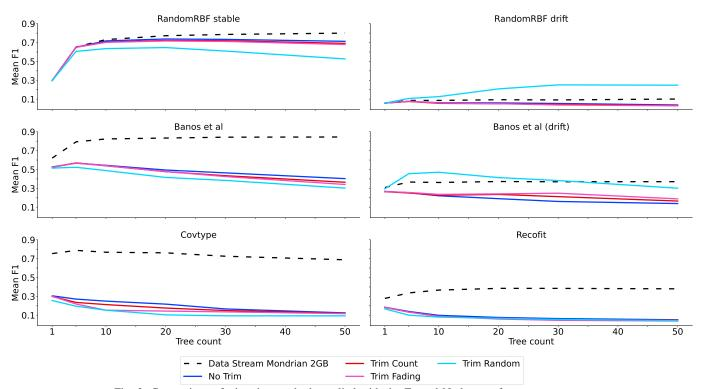


Fig. 3: Comparison of trimming methods applied with the Extend Node out-of-memory strategy.

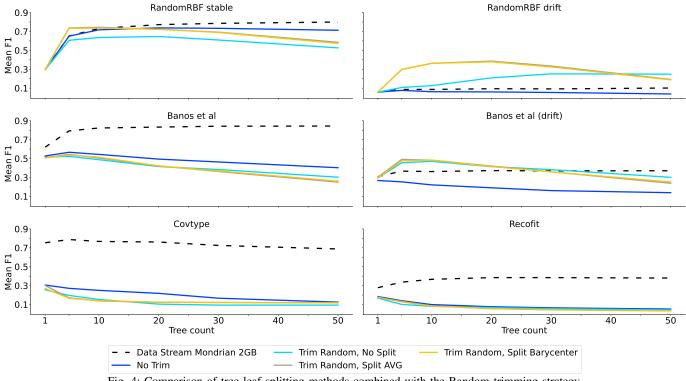


Fig. 4: Comparison of tree leaf splitting methods combined with the Random trimming strategy.

Bonsai [18] is a tree-based algorithm designed to fit in an edge device memory. It is a sparse tree that comes with a low-dimension projection of the feature space to improve learning while limiting memory usage and achieving stateof-the-art accuracy. Similarly, ProtoNN [19] is a kNN based model that performs a low-dimension projection of the features to increase accuracy and improve its memory footprint. It also compresses the training set into a fixed amount of clusters. ProtoNN and Bonsai claim to remain below 2KB while retaining high accuracy. However, these models don't apply to evolving data streams because their low-dimension projections and their structures are pre-trained based on existing data,

Dataset Method Name Min Mean Max RandomRBF stable Trim Count, No Split .29 .63 .72 Trim Count, Split Barycenter .29 .66 .75 Trim Fading, Split Barycenter .29 .66 .76 Trim Fading, Split Barycenter .29 .66 .76 Trim Random, No Split .29 .63 .74 Trim Random, Split Barycenter .29 .63 .74 Trim Random, Split AVG .29 .63 .74 Trim Random, Split Barycenter .05 .07 .71 Trim Count, Split AVG .05 .09 .14 Trim Count, Split Barycenter .05 .16 .25 .33 Trim Radon, No Split .05 .16 .25 .33 Trim Random, No Split .05 .16 .25 .33 Trim Count, Split Barycenter .36 .48 .57 Trim Radon, No Split .36 .48 .56 Trim Count, Split Barycenter <t< th=""><th></th><th></th><th></th><th>Δ F1</th><th></th></t<>				Δ F1	
Trim Count, Split AVG 29 66 .74 Trim Count, Split Barycenter .29 .66 .75 Trim Fading, Split AVG .29 .66 .76 Trim Radom, No Split .29 .66 .76 Trim Random, No Split .29 .63 .74 Trim Random, No Split .29 .63 .74 Trim Random, No Split .03 .05 .07 Trim Count, Split AVG .05 .09 .13 Trim Count, Split AVG .05 .09 .14 Trim Fading, Split AVG .05 .25 .32 Trim Random, No Split .02 .05 .07 Trim Random, Split Barycenter .05 .26 .33 Trim Random, Split Barycenter .05 .25 .32 Trim Random, Split Barycenter .05 .26 .37 Trim Count, No Split .36 .48 .57 Trim Count, Split AVG .38 .49 .56 Trim Gount, Split Barycenter .37	Dataset	Method Name	Min		Max
Trim Count, Split Barycenter 29 66 .75 Trim Fading, No Split 29 .66 .76 Trim Rading, Split Barycenter 29 .66 .76 Trim Random, No Split 29 .63 .74 Trim Random, Split Barycenter 29 .63 .74 Trim Random, Split WVG .29 .63 .74 Trim Random, Split WVG .29 .62 .73 RandomRBF drift Trim Count, No Split .03 .05 .07 Trim Count, Split Barycenter .05 .09 .14 Trim Count, Split Barycenter .05 .25 .33 Trim Rading, Split Barycenter .05 .25 .33 Trim Random, No Split .05 .26 .37 Banos et al Trim Count, No Split .36 .49 .56 Trim Rading, Split Barycenter .38 .49 .57 Trim Rading, Split Barycenter .38 .49 .57 Trim Rading, Split Barycenter .38 .49 .5	RandomRBF stable	Trim Count, No Split	.29	.63	.72
Trim Count, Spit Barycenter 29 66 75 Trim Fading, Sobit VG 29 66 76 Trim Fading, Spit Barycenter 29 66 76 Trim Random, No Spit 29 63 74 Trim Random, Spit Barycenter 29 63 74 Trim Random, Spit Barycenter 29 62 73 RandomRBF drift Trim Count, Spit Barycenter 05 09 14 Trim Count, Spit Barycenter 05 25 33 Trim Count, Spit Barycenter 05 25 33 Trim Count, Spit Barycenter 05 26 37 Trim Random, No Spit 05 26 37 Trim Random, Spit AVG 05 27 38 Trim Count, Spit Barycenter 05 26 37 Trim Count, Spit Barycenter 38 49 56 Trim Count, Spit Barycenter 38 49 56 Trim Rading, Spit AVG 36 48 56 Trim Rading, Spit AVG			.29	.66	.74
Trim Fading, Soplit .29 .62 .71 Trim Fading, Split AVG .29 .66 .76 Trim Radom, No Split .29 .63 .74 Trim Random, Split Barycenter .29 .63 .74 Trim Random, Split Barycenter .29 .63 .74 Trim Random, Split Barycenter .29 .63 .74 Trim Count, Split Barycenter .05 .09 .14 Trim Count, Split Barycenter .05 .09 .14 Trim Fading, Split Barycenter .05 .25 .33 Trim Radom, No Split .05 .16 .25 Trim Random, Split Barycenter .05 .26 .37 Trim Rading, No Split .36 .48 .57 Trim Count, Split Barycenter .38 .49 .57 Trim Fading, Split Barycenter .38 .49 .56 Trim Fading, Split Barycenter .37 .48 .56 Trim Fading, Split Barycenter .37 .48 .56 Trim			.29	.66	.75
Trim Fading, Split AVG .29 .66 .76 Trim Random, No Split .29 .63 .74 Trim Random, No Split .29 .63 .74 Trim Random, No Split .03 .05 .07 RandomRBF drift Trim Count, No Split .03 .05 .07 Trim Count, No Split .02 .05 .09 .13 Trim Count, Split Barycenter .05 .09 .14 Trim Fading, Split Barycenter .05 .25 .32 Trim Random, No Split .05 .16 .25 .33 Trim Random, No Split .05 .16 .25 .33 Trim Random, No Split .36 .48 .56 Trim Random, No Split .36 .49 .56 Trim Random, No Split .36 .48 .56 Trim Random, No Split .30 .43 .52 Trim Random, Split AVG .25 .43 .54 Trim Random, No Split .16 .22 .25 <td></td> <td></td> <td>.29</td> <td>.62</td> <td>.71</td>			.29	.62	.71
Trim Fading, Split Barycenter .29 .66 .76 Trim Random, Sopit .29 .55 .64 Trim Random, Split AVG .29 .62 .73 RandomRBF drift Trim Count, Sopit .03 .05 .07 Trim Count, Split Barycenter .05 .09 .13 Trim Count, Split AVG .05 .09 .14 Trim Fading, Split Barycenter .05 .09 .14 Trim Fading, Split Barycenter .05 .25 .33 Trim Random, Split Barycenter .05 .26 .37 Trim Random, Split Barycenter .05 .26 .37 Trim Random, Split Barycenter .05 .26 .37 Banos et al Trim Count, No Split .36 .48 .56 Trim Radom, No Split AVG .36 .48 .56 Trim Radom, Split Barycenter .37 .48 .56 Trim Radom, Split Barycenter .26 .43 .53 Trim Radom, Split Barycenter .26 .28			.29	.66	.76
Trim Random, No Split 29 .55 .64 Trim Random, Split Barycenter .29 .63 .74 Trim Random, Split Barycenter .29 .62 .73 RandomRBF drift Trim Count, No Split .03 .05 .07 Trim Count, Split Barycenter .05 .09 .13 Trim Fading, Split AVG .05 .25 .32 Trim Fading, Split Barycenter .05 .25 .32 Trim Random, No Split .05 .16 .25 Trim Random, No Split .05 .16 .25 Trim Random, No Split .05 .26 .37 Banos et al Trim Count, Split Barycenter .38 .49 .56 Trim Fading, No Split .36 .48 .56 Trim Random, Split AVG .36 .48 .56 Trim Random, Split AVG .36 .43 .52 Trim Random, Split AVG .26 .33 .53 Banos et al (drift) Trim Count, No Split .16 .22					
Trim Random, Split AVG .29 .63 .74 Trim Random, Split Barycenter .29 .62 .73 RandomRBF drift Trim Count, Split AVG .05 .09 .13 Trim Count, Split AVG .05 .09 .14 Trim Fading, Split AVG .05 .25 .32 Trim Fading, Split AVG .05 .27 .38 Trim Random, Split AVG .05 .26 .37 Trim Random, Split AVG .05 .27 .38 Trim Random, Split Barycenter .05 .26 .37 Banos et al Trim Count, No Split .36 .48 .56 Trim Fading, Split AVG .38 .49 .56 Trim Fading, Split AVG .36 .48 .56 Trim Random, Split Barycenter .37 .48 .56 Trim Random, Split AVG .26 .43 .53 Banos et al (drift) Trim Count, No Split .30 .43 .52 Trim Random, Split Barycenter .26 .43					
Trim Random, Split Barycenter 29 .62 .73 RandomRBF drift Trim Count, No Split .03 .05 .07 Trim Count, Split Barycenter .05 .09 .14 Trim Count, Split Barycenter .05 .09 .14 Trim Fading, No Split .02 .05 .07 Trim Fading, Split Barycenter .05 .25 .33 Trim Random, No Split .05 .16 .25 Trim Random, Split Barycenter .05 .27 .38 Trim Random, Split Barycenter .05 .26 .37 Banos et al Trim Count, No Split .36 .48 .56 Trim Fading, Split Barycenter .38 .49 .57 Trim Random, No Split .34 .48 .56 Trim Random, Split Barycenter .37 .48 .56 Trim Random, Split Barycenter .37 .48 .53 Banos et al (drift) Trim Count, No Split .30 .43 .52 Trim Random, No Split Barycenter			.29	.63	.74
RandomRBF drift Trim Count, No Split .03 .05 .07 Trim Count, Split AVG .05 .09 .13 Trim Count, Split Barycenter .05 .09 .14 Trim Fading, No Split .02 .05 .07 Trim Radom, No Split .02 .05 .25 .32 Trim Random, No Split .05 .26 .37 Trim Random, Split Barycenter .05 .26 .37 Banos et al Trim Count, No Split .36 .48 .56 Trim Rading, Split Barycenter .38 .49 .57 Trim Rading, Split Barycenter .37 .38 .49 .56 Trim Rading, Split Barycenter .38 .49 .56 Trim Radom, No Split .30 .43 .52 Trim Random, Split Barycenter .37 .48 .56 Trim Random, Split Barycenter .30 .43 .52 Trim Random, Split Barycenter .20 .28 .32 Trim Count, No Split .16 <td></td> <td></td> <td></td> <td></td> <td></td>					
Trim Count, Split AVG 05 09 1.3 Trim Fading, No Split 0.5 0.9 1.4 Trim Fading, Split Barycenter 0.5 0.9 1.4 Trim Fading, Split AVG 0.5 2.5 3.2 Trim Random, No Split 0.5 1.6 2.5 3.3 Trim Random, Split Barycenter 0.5 2.6 3.7 Banos et al Trim Count, No Split 36 48 57 Trim Count, Split Barycenter 36 48 56 Trim Gount, Split Barycenter 36 48 56 Trim Rading, No Split 34 48 56 Trim Random, No Split 30 43 52 Trim Random, No Split 30 43 52 Trim Random, Split AVG 25 43 53 Banos et al (drift) Trim Count, No Split 16 22 25 Trim Rading, Split Barycenter 20 28 32 17 Trim Rading, Split Barycenter 20 28 32 <td>RandomRBF drift</td> <td></td> <td></td> <td></td> <td></td>	RandomRBF drift				
Trim Count, Split Barycenter .05 .09 .14 Trim Fading, No Split .02 .05 .07 Trim Fading, Split Barycenter .05 .25 .32 Trim Radom, No Split .05 .16 .25 Trim Random, Split Barycenter .05 .27 .38 Trim Random, Split AVG .05 .27 .38 Trim Count, No Split .36 .48 .56 Trim Count, Split AVG .38 .49 .56 Trim Count, Split Barycenter .38 .49 .56 Trim Fading, Split Barycenter .37 .48 .56 Trim Random, No Split .30 .43 .52 Trim Random, No Split .30 .43 .52 Trim Random, Split AVG .25 .33 .54 Trim Random, Split Barycenter .26 .43 .53 Banos et al (drift) Trim Count, Split AVG .20 .28 .31 Trim Fading, Split AVG .20 .28 .31 Tri					
Trim Fading, No Split .02 .05 .07 Trim Fading, Split AVG .05 .25 .32 Trim Random, No Split .05 .25 .33 Trim Random, Split Barycenter .05 .26 .37 Banos et al Trim Count, No Split .05 .26 .37 Banos et al Trim Count, Split Barycenter .05 .26 .37 Trim Count, Split AVG .36 .48 .56 Trim Fading, No Split .34 .48 .56 Trim Fading, Split AVG .36 .49 .56 Trim Fading, Split Barycenter .37 .48 .56 Trim Random, No Split .30 .43 .52 Trim Random, No Split .30 .43 .52 Trim Random, Split Barycenter .26 .43 .53 Banos et al (drift) Trim Count, Split Barycenter .20 .28 .31 Trim Fading, Split AVG .27 .38 .46 Trim Fading, Split Barycenter .28 .39 </td <td></td> <td></td> <td></td> <td></td> <td></td>					
Trim Fading, Split AVG .05 .25 .32 Trim Fading, Split Barycenter .05 .25 .33 Trim Random, No Split .05 .26 .37 Trim Random, Split Barycenter .05 .26 .37 Banos et al Trim Count, No Split .36 .48 .57 Trim Count, Split Barycenter .38 .49 .56 Trim Count, Split Barycenter .38 .49 .56 Trim Fading, Split Barycenter .37 .48 .56 Trim Random, Split Barycenter .37 .48 .56 Trim Random, Split Barycenter .37 .48 .56 Trim Random, Split AVG .25 .43 .54 Trim Random, Split Barycenter .26 .43 .53 Banos et al (drift) Trim Count, Split AVG .20 .28 .32 Trim Random, Split Barycenter .20 .28 .31 .31 Trim Fading, Split AVG .27 .38 .46 Trim Fading, Split Barycenter .2					
Trim Fading, Split Barycenter .05 .25 .33 Trim Random, No Split .05 .16 .25 Trim Random, Split AVG .05 .27 .38 Trim Random, Split Barycenter .05 .26 .37 Banos et al Trim Count, No Split .36 .48 .57 Trim Count, Split AVG .38 .49 .56 Trim Fading, No Split .36 .48 .56 Trim Fading, Split Barycenter .37 .48 .56 Trim Random, No Split .30 .43 .52 Trim Random, No Split .30 .43 .54 Trim Random, Split Barycenter .26 .43 .53 Banos et al (drift) Trim Count, No Split .16 .22 .25 Trim Count, Split AVG .20 .28 .31 Trim Fading, Split Barycenter .20 .28 .31 Trim Fading, Split Barycenter .20 .28 .32 Trim Fading, Split Barycenter .23 .37 .48 <td></td> <td></td> <td></td> <td></td> <td></td>					
Trim Random, No Split .05 .16 .25 Trim Random, Split AVG .05 .27 .38 Trim Random, Split Barycenter .05 .26 .37 Banos et al Trim Count, No Split .36 .48 .57 Trim Count, Split Barycenter .38 .49 .56 Trim Count, Split Barycenter .38 .49 .56 Trim Fading, Split Barycenter .38 .49 .57 Trim Fading, Split Barycenter .36 .48 .56 Trim Random, No Split .30 .43 .52 Trim Random, Split Barycenter .37 .48 .56 Trim Random, Split AVG .25 .43 .54 Trim Random, Split Barycenter .26 .43 .53 Banos et al (drift) Trim Count, Split AVG .20 .28 .32 Trim Gount, Split Barycenter .20 .28 .32 .46 Trim Fading, Split AVG .27 .38 .46 Trim Random, Split Barycenter .24					
Trim Random, Split AVG .05 .27 .38 Trim Random, Split Barycenter .05 .26 .37 Banos et al Trim Count, No Split .36 .48 .57 Trim Count, Split Barycenter .38 .49 .56 Trim Count, Split Barycenter .38 .49 .57 Trim Fading, No Split .34 .48 .56 Trim Random, No Split .30 .43 .52 Trim Random, No Split .30 .43 .52 Trim Random, No Split .30 .43 .52 Trim Random, Split Barycenter .26 .43 .53 Banos et al (drift) Trim Count, No Split .16 .22 .25 Trim Count, Split Barycenter .20 .28 .31 Trim Fading, No Split .18 .23 .26 Trim Fading, Split Barycenter .20 .28 .31 Trim Fading, Split Barycenter .28 .39 .47 Trim Random, Split Barycenter .24 .37 .					
Trim Random, Split Barycenter 05 26 .37 Banos et al Trim Count, No Split .36 .48 .57 Trim Count, Split Barycenter .38 .49 .56 Trim Count, Split Barycenter .38 .49 .56 Trim Fading, No Split .34 .48 .56 Trim Fading, Split Barycenter .37 .48 .56 Trim Random, No Split .30 .43 .52 Trim Random, Split AVG .25 .43 .54 Trim Random, Split Barycenter .26 .43 .53 Banos et al (drift) Trim Count, No Split .16 .22 .25 Trim Count, Split Barycenter .20 .28 .32 Trim Count, Split Barycenter .20 .28 .31 Trim Fading, No Split .18 .23 .26 Trim Random, No Split Barycenter .28 .39 .47 Trim Radom, Split Barycenter .28 .37 .48 Trim Radong, Split AVG .23 .37					
Banos et al Trim Count, No Split .36 .48 .57 Trim Count, Split AVG .38 .49 .56 Trim Count, Split Barycenter .38 .49 .56 Trim Fading, No Split .34 .48 .56 Trim Fading, Split Barycenter .37 .48 .56 Trim Random, No Split .30 .43 .52 Trim Random, Split Barycenter .37 .48 .56 Trim Random, No Split .30 .43 .52 Trim Random, Split Barycenter .26 .43 .53 Banos et al (drift) Trim Count, Split AVG .20 .28 .32 Trim Count, Split Barycenter .20 .28 .32 Trim Count, Split Barycenter .20 .28 .39 Trim Rading, Split Barycenter .28 .39 .47 Trim Random, No Split .29 .38 .46 Trim Random, Split Barycenter .24 .37 .47 Trim Count, Split AVG .03 .10 .					
Trim Count, Split AVG 38 .49 .56 Trim Count, Split Barycenter .38 .49 .57 Trim Fading, No Split .34 .48 .56 Trim Fading, Split Barycenter .37 .48 .56 Trim Random, No Split .30 .43 .52 Trim Random, No Split AVG .25 .43 .54 Trim Random, Split AVG .26 .43 .53 Banos et al (drift) Trim Count, No Split .16 .22 .25 Trim Count, Split AVG .20 .28 .32 Trim Count, Split AVG .20 .28 .31 Trim Fading, No Split .18 .23 .26 Trim Fading, Split AVG .27 .38 .46 Trim Random, No Split .29 .38 .46 Trim Random, Split AVG .27 .38 .46 Trim Random, Split AVG .27 .38 .46 Trim Random, Split AVG .03 .12 .21 Trim Random, Split AVG	Banos et al				
Trim Count, Split Barycenter 38 .49 .57 Trim Fading, No Split .34 .48 .56 Trim Fading, Split Barycenter .37 .48 .56 Trim Random, No Split .30 .43 .52 Trim Random, No Split .30 .43 .52 Trim Random, Split Barycenter .26 .43 .54 Trim Random, Split Barycenter .26 .43 .53 Banos et al (drift) Trim Count, No Split .16 .22 .25 Trim Count, Split Barycenter .20 .28 .32 Trim Count, Split Barycenter .20 .28 .32 Trim Count, Split Barycenter .20 .28 .32 Trim Rading, No Split .18 .23 .26 Trim Radom, No Split .29 .38 .46 Trim Random, Split Barycenter .28 .39 .47 Trim Random, Split Barycenter .03 .12 .21 Trim Random, Split AVG .03 .12 .21 <	Dailos et ai				
Trim Fading, No Split .34 .48 .56 Trim Fading, Split AVG .36 .48 .56 Trim Fading, Split Barycenter .37 .48 .56 Trim Random, No Split .30 .43 .52 Trim Random, Split Barycenter .25 .43 .54 Trim Random, Split Barycenter .26 .43 .53 Banos et al (drift) Trim Count, No Split .16 .22 .25 Trim Count, Split Barycenter .20 .28 .32 Trim Count, Split Barycenter .20 .28 .31 Trim Fading, No Split .18 .23 .26 Trim Fading, Split Barycenter .20 .28 .31 Trim Fading, Split Barycenter .28 .39 .47 Trim Random, No Split .23 .37 .48 Trim Random, Split Barycenter .24 .37 .47 Trim Count, No Split .03 .12 .21 Trim Count, Split AVG .03 .12 .21 <t< td=""><td></td><td></td><td></td><td></td><td></td></t<>					
Trim Fading, Split AVG .36 .48 .56 Trim Fading, Split Barycenter .37 .48 .56 Trim Random, No Split .30 .43 .52 Trim Random, Split AVG .25 .43 .54 Trim Random, Split Barycenter .26 .43 .53 Banos et al (drift) Trim Count, No Split .16 .22 .25 Trim Count, Split Barycenter .20 .28 .32 Trim Count, Split Barycenter .20 .28 .32 Trim Fading, No Split .18 .23 .26 Trim Fading, Split AVG .27 .38 .46 Trim Random, No Split .28 .39 .47 Trim Random, Split Barycenter .23 .37 .48 Trim Random, Split Barycenter .03 .10 .21 Trim Count, Split Barycenter .03 .12 .21 Trim Count, Split AVG .03 .12 .21 Trim Count, Split Barycenter .03 .12 .21					
Trim Fading, Split Barycenter .37 .48 .56 Trim Random, No Split .30 .43 .52 Trim Random, Split AVG .25 .43 .54 Trim Random, Split Barycenter .26 .43 .53 Banos et al (drift) Trim Count, No Split .16 .22 .25 Trim Count, Split AVG .20 .28 .32 Trim Count, Split Barycenter .20 .28 .32 Trim Count, Split Barycenter .20 .28 .31 Trim Fading, Split Barycenter .20 .28 .32 Trim Rading, Split Barycenter .28 .39 .47 Trim Random, No Split .29 .38 .46 Trim Random, Split Barycenter .24 .37 .47 Trim Random, Split AVG .03 .12 .21 Trim Count, Split AVG .03 .12 .21 Trim Count, Split AVG .04 .12 .20 Trim Rading, Split Barycenter .03 .12 .21					
Trim Random, No Split .30 .43 .52 Trim Random, Split AVG .25 .43 .54 Trim Random, Split Barycenter .26 .43 .53 Banos et al (drift) Trim Count, Split AVG .20 .28 .32 Trim Count, Split AVG .20 .28 .31 Trim Count, Split Barycenter .20 .28 .31 Trim Fading, Split Barycenter .20 .28 .32 Trim Fading, Split Barycenter .28 .39 .47 Trim Random, No Split .29 .38 .46 Trim Random, Split Barycenter .24 .37 .47 Trim Random, Split AVG .23 .37 .48 Trim Count, Split AVG .03 .12 .21 Trim Count, Split AVG .03 .12 .21 Trim Count, Split AVG .03 .12 .21 Trim Count, Split Barycenter .03 .12 .21 Trim Rading, Split Barycenter .03 .12 .21		Trim Fading, Split Rowconton			
Trim Random, Split AVG .25 .43 .54 Trim Random, Split Barycenter .26 .43 .53 Banos et al (drift) Trim Count, No Split .16 .22 .25 Trim Count, Split AVG .20 .28 .32 Trim Count, Split Barycenter .20 .28 .31 Trim Count, Split Barycenter .20 .28 .32 Trim Fading, No Split .18 .23 .26 Trim Fading, Split Barycenter .29 .38 .46 Trim Random, No Split .29 .38 .46 Trim Random, No Split .29 .38 .46 Trim Random, Split Barycenter .24 .37 .47 Cotype Trim Count, No Split .03 .10 .21 Trim Count, Split AVG .03 .12 .21 Trim Fading, No Split .02 .08 .21 Trim Fading, Split Barycenter .03 .12 .21 Trim Random, No Split .00 .06 .16		Trim Dandom No Split			
Trim Random, Split Barycenter .26 .43 .53 Banos et al (drift) Trim Count, No Split .16 .22 .25 Trim Count, Split AVG .20 .28 .32 Trim Count, Split Barycenter .20 .28 .31 Trim Count, Split Barycenter .20 .28 .31 Trim Fading, No Split .18 .23 .26 Trim Fading, Split Barycenter .28 .39 .47 Trim Random, No Split .29 .38 .46 Trim Random, Split Barycenter .24 .37 .47 Trim Random, Split Barycenter .24 .37 .47 Trim Count, No Split .03 .10 .21 Trim Count, Split AVG .03 .12 .21 Trim Count, Split Barycenter .03 .12 .21 Trim Fading, Split Barycenter .04 .12 .20 Trim Random, Split Barycenter .04 .12 .20 Trim Rading, Split Barycenter .04 .12 .20 </td <td></td> <td></td> <td></td> <td></td> <td></td>					
Banos et al (drift) Trim Count, No Split .16 .22 .25 Trim Count, Split AVG .20 .28 .32 Trim Count, Split Barycenter .20 .28 .32 Trim Fading, No Split .18 .23 .26 Trim Fading, Split AVG .27 .38 .46 Trim Fading, Split Barycenter .28 .39 .47 Trim Random, No Split .29 .38 .46 Trim Random, Split Barycenter .24 .37 .47 Trim Count, Split Barycenter .03 .10 .21 Trim Count, Split AVG .03 .12 .21 Trim Count, Split AVG .03 .12 .21 Trim Count, Split AVG .03 .12 .21 Trim Fading, Split AVG .04 .12 .20 Trim Random, No Split .00 .06 .16 Trim Random, Split Barycenter .04 .12 .20 Trim Random, Split AVG .02 .07 .21 Trim Rando					
Trim Count, Split AVG .20 .28 .32 Trim Count, Split Barycenter .20 .28 .31 Trim Fading, No Split .18 .23 .26 Trim Fading, Split AVG .27 .38 .46 Trim Fading, Split Barycenter .28 .39 .47 Trim Random, No Split .29 .38 .46 Trim Random, Split AVG .23 .37 .48 Trim Count, No Split .03 .10 .21 Trim Count, Split Barycenter .03 .12 .21 Trim Count, Split Barycenter .03 .12 .21 Trim Count, Split Barycenter .03 .12 .21 Trim Fading, No Split .02 .08 .21 Trim Fading, Split Barycenter .03 .12 .21 Trim Random, No Split .00 .06 .16 Trim Random, Split Barycenter .02 .07 .21 Trim Random, Split Barycenter .02 .06 .18 Trim Count, No Split					
Trim Count, Split Barycenter .20 .28 .31 Trim Fading, No Split .18 .23 .26 Trim Fading, Split Barycenter .27 .38 .46 Trim Fading, Split Barycenter .29 .38 .46 Trim Random, No Split .29 .38 .46 Trim Random, No Split .29 .38 .46 Trim Random, Split Barycenter .24 .37 .47 Tom Count, No Split .03 .12 .21 Trim Count, No Split AVG .03 .12 .21 Trim Count, Split Barycenter .03 .12 .21 Trim Fading, No Split .02 .08 .21 Trim Fading, Split Barycenter .04 .12 .20 Trim Random, No Split .00 .06 .16 Trim Random, Split Barycenter .02 .06 .18 Trim Random, Split Barycenter .02 .06 .18 Trim Count, No Split .04 .09 .18 Trim Count, No Split Bary	Banos et al (drift)				
Trim Fading, No Split .18 .23 .26 Trim Fading, Split AVG .27 .38 .46 Trim Rading, Split Barycenter .28 .39 .47 Trim Random, No Split .29 .38 .46 Trim Random, No Split .29 .38 .46 Trim Random, Split Barycenter .24 .37 .47 Covtype Trim Count, No Split .03 .10 .21 Trim Count, Split Barycenter .03 .12 .21 Trim Count, Split Barycenter .03 .12 .21 Trim Gading, No Split .02 .08 .21 Trim Fading, No Split .02 .08 .21 Trim Fading, Split Barycenter .04 .12 .21 Trim Random, No Split .00 .06 .16 Trim Random, No Split .00 .06 .16 Trim Random, Split Barycenter .02 .07 .21 Trim Random, Split Barycenter .02 .06 .18 Trim Cou					
Trim Fading, Split AVG .27 .38 .46 Trim Fading, Split Barycenter .28 .39 .47 Trim Random, No Split .29 .38 .46 Trim Random, Split AVG .23 .37 .48 Trim Random, Split Barycenter .24 .37 .47 Covtype Trim Count, No Split .03 .10 .21 Trim Count, Split AVG .03 .12 .21 Trim Count, Split Barycenter .03 .12 .21 Trim Fading, No Split .02 .08 .21 Trim Fading, Split Barycenter .04 .12 .20 Trim Random, No Split .00 .06 .16 Trim Random, Split Barycenter .04 .12 .20 Trim Random, Split Barycenter .02 .06 .18 Trim Count, No Split .04 .09 .18 Trim Count, Split AVG .05 .10 .18 Trim Count, Split Barycenter .05 .10 .18 Trim Cou					
Trim Fading, Split Barycenter .28 .39 .47 Trim Random, No Split .29 .38 .46 Trim Random, Split AVG .23 .37 .48 Trim Random, Split AVG .23 .37 .47 Covtype Trim Count, No Split .03 .10 .21 Trim Count, Split AVG .03 .12 .21 Trim Count, Split Barycenter .03 .12 .21 Trim Count, Split Barycenter .03 .12 .21 Trim Fading, No Split .02 .08 .21 Trim Fading, Split Barycenter .04 .12 .20 Trim Random, No Split .00 .06 .16 Trim Random, Split Barycenter .02 .07 .21 Trim Random, Split AVG .02 .07 .21 Trim Random, Split Barycenter .02 .06 .18 Trim Count, No Split .04 .02 .07 .21 Trim Count, Split Barycenter .02 .06 .18					
Trim Random, No Split 29 .38 .46 Trim Random, Split AVG .23 .37 .48 Trim Random, Split AVG .23 .37 .48 Trim Random, Split Barycenter .24 .37 .47 Covtype Trim Count, No Split .03 .12 .21 Trim Count, Split Barycenter .03 .12 .21 Trim Count, Split Barycenter .03 .12 .21 Trim Fading, No Split .02 .08 .21 Trim Fading, Split Barycenter .04 .12 .21 Trim Random, No Split .00 .06 .16 Trim Random, Split Barycenter .02 .07 .21 Trim Random, Split Barycenter .02 .07 .21 Trim Random, Split Barycenter .02 .06 .18 Trim Count, No Split .04 .09 .18 Trim Count, Split Barycenter .05 .10 .18 Trim Count, Split Barycenter .05 .10 .18					
Trim Random, Split AVG .23 .37 .48 Trim Random, Split Barycenter .24 .37 .47 Covtype Trim Count, No Split .03 .10 .21 Trim Count, Split AVG .03 .12 .21 Trim Count, Split Barycenter .03 .12 .21 Trim Count, Split Barycenter .03 .12 .21 Trim Fading, No Split .02 .08 .21 Trim Fading, Split Barycenter .04 .12 .21 Trim Random, No Split .00 .06 .16 Trim Random, No Split .00 .06 .16 Trim Random, Split Barycenter .02 .07 .21 Trim Random, Split Barycenter .02 .07 .21 Trim Count, No Split .04 .09 .18 Trim Count, Split AVG .05 .10 .18 Trim Count, Split Barycenter .05 .10 .18 Trim Fading, No Split .03 .09 .18 Trim Fadin					
Trim Random, Split Barycenter .24 .37 .47 Covtype Trim Count, No Split .03 .10 .21 Trim Count, Split AVG .03 .12 .21 Trim Count, Split Barycenter .03 .12 .21 Trim Count, Split Barycenter .03 .12 .21 Trim Fading, No Split .02 .08 .21 Trim Fading, Split AVG .04 .12 .21 Trim Random, No Split .00 .06 .16 Trim Random, Split Barycenter .04 .12 .20 Trim Random, No Split .00 .06 .16 Trim Random, Split Barycenter .02 .07 .21 Trim Count, Split AVG .02 .06 .18 Recofit Trim Count, Split AVG .05 .10 .18 Trim Count, Split AVG .05 .10 .18 Trim Count, Split Barycenter .05 .10 .18 Trim Count, Split AVG .05 .10 .18					
Covtype Trim Count, No Split .03 .10 .21 Trim Count, Split AVG .03 .12 .21 Trim Count, Split Barycenter .03 .12 .21 Trim Fading, No Split .02 .08 .21 Trim Fading, Split AVG .04 .12 .21 Trim Fading, Split Barycenter .04 .12 .21 Trim Random, No Split .00 .06 .16 Trim Random, Split AVG .02 .07 .21 Trim Random, Split AVG .02 .07 .21 Trim Random, Split AVG .02 .06 .18 Trim Count, No Split .04 .09 .18 Trim Count, Split Barycenter .05 .10 .18 Trim Count, Split AVG .05 .10 .18 Trim Count, Split Barycenter .05 .10 .18 Trim Count, Split Barycenter .05 .10 .18 Trim Fading, No Split .03 .09 .18 Trim Fading, Split Baryc					
Trim Count, Split AVG .03 .12 .21 Trim Count, Split Barycenter .03 .12 .21 Trim Fading, No Split .02 .08 .21 Trim Fading, Split Barycenter .04 .12 .21 Trim Fading, Split Barycenter .04 .12 .21 Trim Random, No Split .00 .06 .16 Trim Random, Split AVG .02 .07 .21 Trim Random, Split AVG .02 .07 .21 Trim Count, No Split .00 .06 .16 Trim Count, No Split .02 .07 .21 Trim Count, Split AVG .02 .07 .21 Trim Count, Split AVG .05 .10 .18 Trim Count, Split AVG .05 .10 .18 Trim Fading, No Split .03 .09 .18 Trim Fading, Split AVG .05 .10 .18 Trim Fading, Split Barycenter .05 .10 .19 Trim Random, No Split .04					
Trim Count, Split Barycenter .03 .12 .21 Trim Fading, No Split .02 .08 .21 Trim Fading, Split AVG .04 .12 .21 Trim Fading, Split Barycenter .04 .12 .21 Trim Fading, Split Barycenter .04 .12 .20 Trim Random, No Split .00 .06 .16 Trim Random, Split Barycenter .02 .07 .21 Trim Random, Split Barycenter .02 .06 .18 Recofit Trim Count, No Split .04 .09 .18 Trim Count, Split Barycenter .05 .10 .18 Trim Count, Split Barycenter .05 .10 .18 Trim Fading, No Split .03 .09 .18 Trim Fading, Split Barycenter .05 .10 .19 Trim Fading, Split Barycenter .04 .05 .10 Trim Fading, Split Barycenter .04 .08 .16 Trim Random, No Split .04 .08 .16 <t< td=""><td>Covtype</td><td></td><td></td><td></td><td></td></t<>	Covtype				
Trim Fading, No Split .02 .08 .21 Trim Fading, Split AVG .04 .12 .21 Trim Fading, Split Barycenter .04 .12 .20 Trim Random, No Split .00 .06 .16 Trim Random, Split AVG .02 .07 .21 Trim Random, Split Barycenter .02 .07 .21 Trim Random, Split Barycenter .02 .06 .18 Recofit Trim Count, No Split .04 .09 .18 Trim Count, Split Barycenter .05 .10 .18 Trim Fading, No Split .03 .09 .18 Trim Fading, Split Barycenter .05 .10 .19 Trim Fading, Split Barycenter .04 .09 .18 Trim Fading, Split Barycenter .04 .09 .18 Trim Fading, Split Barycenter .04 .08 .10 Trim Random, No Split .04 .08 .16 Trim Random, Split AVG .03 .08 .17					
Trim Fading, Split AVG .04 .12 .21 Trim Fading, Split Barycenter .04 .12 .20 Trim Random, No Split .00 .06 .16 Trim Random, Split AVG .02 .07 .21 Trim Random, Split AVG .02 .07 .21 Trim Random, Split Barycenter .02 .06 .18 Recofit Trim Count, No Split .04 .09 .18 Trim Count, Split Barycenter .05 .10 .18 Trim Count, Split Barycenter .03 .09 .18 Trim Fading, No Split .03 .09 .18 Trim Fading, Split AVG .05 .10 .19 Trim Fading, Split Barycenter .04 .01 .19 Trim Random, No Split .04 .08 .16 Trim Random, Split AVG .03 .08 .17					
Trim Fading, Split Barycenter .04 .12 .20 Trim Random, No Split .00 .06 .16 Trim Random, Split AVG .02 .07 .21 Trim Random, Split AVG .02 .07 .21 Trim Random, Split Barycenter .02 .06 .18 Recofit Trim Count, No Split .04 .09 .18 Trim Count, Split AVG .05 .10 .18 Trim Count, Split Barycenter .05 .10 .18 Trim Count, Split Barycenter .05 .10 .18 Trim Fading, No Split .03 .09 .18 Trim Fading, Split Barycenter .04 .10 .19 Trim Random, No Split .04 .08 .16 Trim Random, Split AVG .03 .08 .17					
Trim Random, No Split .00 .06 .16 Trim Random, Split AVG .02 .07 .21 Trim Random, Split AVG .02 .07 .21 Trim Random, Split Barycenter .02 .06 .18 Recofit Trim Count, No Split .04 .09 .18 Trim Count, Split Barycenter .05 .10 .18 Trim Count, Split Barycenter .05 .10 .18 Trim Fading, No Split .03 .09 .18 Trim Fading, Split Barycenter .05 .10 .18 Trim Fading, No Split .03 .09 .18 Trim Fading, Split Barycenter .04 .10 .19 Trim Random, No Split .04 .08 .16 Trim Random, Split AVG .03 .08 .17					
Trim Random, Split AVG .02 .07 .21 Trim Random, Split Barycenter .02 .06 .18 Recofit Trim Count, No Split .04 .09 .18 Trim Count, Split AVG .05 .10 .18 Trim Count, Split Barycenter .05 .10 .18 Trim Fading, No Split .03 .09 .18 Trim Fading, Split Barycenter .05 .10 .19 Trim Random, No Split .03 .09 .18 Trim Fading, Split Barycenter .04 .01 .19 Trim Random, No Split .04 .08 .16 Trim Random, Split AVG .03 .08 .17					
Trim Random, Split Barycenter .02 .06 .18 Recofit Trim Count, No Split .04 .09 .18 Trim Count, Split AVG .05 .10 .18 Trim Count, Split Barycenter .05 .10 .18 Trim Fading, No Split .03 .09 .18 Trim Fading, Split AVG .05 .10 .18 Trim Fading, Split Barycenter .03 .09 .18 Trim Fading, Split Barycenter .03 .09 .18 Trim Fading, Split Barycenter .04 .10 .19 Trim Random, No Split .04 .08 .16 Trim Random, Split AVG .03 .08 .17					
Recofit Trim Count, No Split .04 .09 .18 Trim Count, Split AVG .05 .10 .18 Trim Count, Split Barycenter .05 .10 .18 Trim Fading, No Split .03 .09 .18 Trim Fading, Split AVG .05 .10 .18 Trim Fading, Split AVG .05 .10 .19 Trim Random, No Split .04 .08 .16 Trim Random, Split AVG .03 .08 .17					
Trim Count, Split AVG .05 .10 .18 Trim Count, Split Barycenter .05 .10 .18 Trim Fading, No Split .03 .09 .18 Trim Fading, Split AVG .05 .10 .19 Trim Fading, Split Barycenter .04 .10 .19 Trim Random, No Split .04 .08 .16 Trim Random, Split AVG .03 .08 .17					
Trim Count, Split Barycenter .05 .10 .18 Trim Fading, No Split .03 .09 .18 Trim Fading, Split AVG .05 .10 .19 Trim Random, No Split .04 .08 .16 Trim Random, Split AVG .03 .08 .17	Recofit				
Trim Fading, No Split .03 .09 .18 Trim Fading, Split AVG .05 .10 .19 Trim Random, No Split .04 .08 .16 Trim Random, Split AVG .03 .08 .17					
Trim Fading, Split AVG .05 .10 .19 Trim Fading, Split Barycenter .04 .10 .19 Trim Random, No Split .04 .08 .16 Trim Random, Split AVG .03 .08 .17					
Trim Fading, Split Barycenter.04.10.19Trim Random, No Split.04.08.16Trim Random, Split AVG.03.08.17					
Trim Random, No Split .04 .08 .16 Trim Random, Split AVG .03 .08 .17					
Trim Random, Split AVG .03 .08 .17					
		Trim Random, No Split	.04	.08	.16
Trim Random, Split Barycenter .03 .08 .17		Trim Random, Split AVG	.03	.08	.17
		Trim Random, Split Barycenter	.03	.08	.17

TABLE IV: Δ F1 score compared to Stopped Mondrian for the trimming methods. Minimum, maximum, and average scores are computed across all tree numbers.

thus, adjusting them would require more time and memory. Additionally, our method starts from scratch whereas ProtoNN or Bonsai require data before being used.

When it comes to forests designed for concept drift, there are many variations and many mechanisms. The Hoeffding Adaptive Tree [20] embeds a concept drift detector and grows a ghost branch when it detects a drift in a branch. The ghost branch replaces the old one when its performance becomes better. Similarly, the Adaptive Random Forest [21] keeps a drift detector for each tree and starts growing a ghost tree when a drift is detected. The work in [22] presents a forest that is constantly evolving where each decision tree has its size limit. When the limit is reached, it restarts from the last created node. With this mechanism, trees with a smaller limit will adapt faster to recent data points. Additionally, the forest also embeds the ADWIN [23] concept drift detector and restarts the worst base learner when a drift is detected. This mechanism called the ADWIN bagging is used in the Adaptive Rotation Forest [24] in addition to a low-dimension projection of the features with an incremental PCA. Such combinations allow the forest to maintain the most accurate base classifiers while keeping the projection up-to-date. Our methods differ from ADWIN or the Adaptive Rotation Forest because we rely on passive drift adaptation rather than using a drift detector.

The Kappa Updated Ensemble [14] is an ensemble method that notices drifts by self-monitoring the performance of its base classifiers. In case of a drift, the model trains new classifiers. The prediction is made using only the best classifiers from the ensemble but the method never discards a base classifier as it can still be useful in the future. This mechanism of keeping unused trees raises a memory problem since it may fill the memory faster for very little benefit.

Similarly, the work in [25] proposes a method to prune base learners based on their global and class-wise performances. It is used to reduce memory consumption while retaining good accuracy across all classes. The method evaluates the base learners for each class then ranks them using a modified version Borda Count.

The Mean error rate Weighted Online Boosting [26] is an online boosting method where the weights are calculated based on the accuracy of previous data. Even though the method is not designed for concept drift, the self-monitoring of the accuracy makes the base learner train more on recent data making the ensemble robust to concept drift.

These last studies rely on ranking the base learners of the ensemble to either adjust or disable them. However, these coarse-grain approaches are memory intensive and are not applicable to the trimming methods because they would require keeping statistics for each node.

V. CONCLUSION

We adapted Mondrian forests to support data streams and we proposed five out-of-memory strategies to deploy them under memory constraints. Results show that the Extend Node method has the best improvement on average. With a carefully tuned number of trees, the Extend Node also has the highest F1 score gain compared to the Stopped strategy. Thus, we recommend using Extend Node as the default strategy.

We also compared node trimming methods for the Mondrian trees and there are two viable methods depending on the situation. Not trimming is the best option in most case of stable dataset. However, when expecting a concept drift, the trim Random with splits is preferable. The drawback with the Trim Random method is that it deteriorates the F1 score on stable streams.

Overall, this paper showed that using our out-of-memory strategies is critical in order to make the Mondrian forest work in a memory-constrained environment. In particular, existing Mondrian forest implementations [3], [4] do not have any out-of-memory strategy and will fail if they cannot allocate any more nodes. Using the Extend Node strategy allows an average F1 score gain of 0.28 accross all datasets compared

to not doing anything. Similarly, using Trim Random offers an average F1 score gain of 0.3.

Our results show no significant difference between the two types of node splitting strategy. By default, we would recommend using Split AVG because it is less computeintensive.

We observe that with a carefully picked number of trees, using trimming can lead to improvement with RandomRBF stable. This statement needs more investigation to understand why it happened on one dataset and if similar behavior can be obtained with the other datasets.

Future work should focus on the tree count adjustment as our results have shown its critical impact on the performances. Finally, we suggest exploring the use of drift detectors such as ADWIN [23] to switch between No Trim and Trim Random.

ACKNOWLEDGEMENT

This work was funded by a Strategic Project Grant of the Natural Sciences and Engineering Research Council of Canada. The computing platform was obtained with funding from the Canada Foundation for Innovation.

REFERENCES

- [1] B. Lakshminarayanan, D. M. Roy, and Y. W. Teh, "Mondrian Forests: Efficient Online Random Forests," in <u>Advances in Neural Information</u> <u>Processing Systems 27</u>, Z. Ghahramani, M. Welling, C. Cortes, N. D. Lawrence, and K. Q. Weinberger, Eds. Curran Associates, Inc., jun 2014, vol. 4, pp. 3140–3148. [Online]. Available: http://papers.nips.cc /paper/5234-mondrian-forests-efficient-online-random-forests.pdf
- [2] M. Khannouz and T. Glatard, "A benchmark of data stream classification for human activity recognition on connected objects," <u>Sensors (Basel, Switzerland)</u>, vol. 20, 2020. [Online]. Available: <u>https://www.mdpi.com/1424-8220/20/22/6486</u>
- [3] Balaji Lakshminarayanan. (2014) Python implementation of the mondrian forest. [Online]. Available: https://github.com/balajiln/mondri anforest
- [4] HelloAlone. (2018) C++ implementation of the mondrian forest. [Online]. Available: https://github.com/HelloAlone/MondrianForest
- [5] M. Khannouz, B. Li, and T. Glatard, "OrpailleCC: a Library for Data Stream Analysis on Embedded Systems," <u>The Journal of Open</u> <u>Source Software</u>, vol. 4, p. 1485, 07 2019. [Online]. Available: https://joss.theoj.org/papers/10.21105/joss.01485
- [6] O. Banos, J.-M. Galvez, M. Damas, H. Pomares, and I. Rojas, "Window Size Impact in Human Activity Recognition," <u>Sensors</u>, vol. 14, no. 4, pp. 6474–6499, apr 2014. [Online]. Available: https://doi.org/10.3390%2Fs140406474
- [7] D. Morris, T. S. Saponas, A. Guillory, and I. Kelner, "RecoFit: Using a Wearable Sensor to Find, Recognize, and Count Repetitive Exercises," in <u>Proceedings of the SIGCHI Conference on Human Factors in</u> <u>Computing Systems</u>, ser. CHI '14. New York, NY, USA: Association for Computing Machinery, 2014, p. 3225–3234. [Online]. Available: https://doi.org/10.1145/2556288.2557116
- [9] A. Dehghani, O. Sarbishei, T. Glatard, and E. Shihab, "A quantitative comparison of overlapping and non-overlapping sliding windows for human activity recognition using inertial sensors," <u>Sensors</u>, vol. 19, no. 22, 2019. [Online]. Available: https://www.mdpi.com/1424-8220/1 9/22/5026
- [10] A. Bifet, G. Holmes, R. Kirkby, and B. Pfahringer, "MOA: Massive Online Analysis," <u>Journal of Machine Learning Research</u>, vol. 11, no. May, pp. 1601–1604, 2010. [Online]. Available: https://www.jmlr.org/papers/v11/bifet10a.html
- [11] J. a. Gama, R. Sebastião, and P. P. Rodrigues, "Issues in Evaluation of Stream Learning Algorithms," <u>Proceedings of the 15th</u> <u>ACM SIGKDD International Conference on Knowledge Discovery</u> <u>and Data Mining</u>, p. 329–338, 2009. [Online]. Available: https: //doi.org/10.1145/1557019.1557060

- [12] A. Bifet, J. Zhang, W. Fan, C. He, J. Zhang, J. Qian, G. Holmes, and B. Pfahringer, "Extremely Fast Decision Tree Mining for Evolving Data Streams," <u>Proceedings of the 23rd ACM SIGKDD International Conference on Knowledge Discovery and Data Mining</u> <u>- KDD '17</u>, pp. 1733–1742, 08 2017. [Online]. Available: https: //dl.acm.org/doi/10.1145/3097983.3098139
- [13] J. Montiel, A. Bifet, V. Losing, J. Read, and T. Abdessalem, "Learning Fast and Slow: A Unified Batch/Stream Framework," in <u>2018 IEEE International Conference on Big Data (Big Data)</u>. IEEE, dec 2018. [Online]. Available: https://doi.org/10.1109%2Fbigdata. 2018.8622222
- [14] A. Cano and B. Krawczyk, "Kappa updated ensemble for drifting data stream mining," <u>Machine Learning</u>, vol. 109, pp. 175–218, 01 2020.
- [15] M. G. S. Murshed, C. Murphy, D. Hou, N. Khan, G. Ananthanarayanan, and F. Hussain, "Machine learning at the network edge: A survey," <u>ACM Comput. Surv.</u>, vol. 54, no. 8, oct 2021. [Online]. Available: <u>https://doi.org/10.1145/3469029</u>
- [16] P. P. Ray, "A review on tinyml: State-of-the-art and prospects," Journal of King Saud University - Computer and Information Sciences, 2021. [Online]. Available: https://www.sciencedirect.com/science/article/pii/ \$1319157821003335
- [17] D. L. Dutta and S. Bharali, "Tinyml meets iot: A comprehensive survey," <u>Internet of Things</u>, vol. 16, p. 100461, 2021. [Online]. Available: <u>https://www.sciencedirect.com/science/article/pii/S2542660521001025</u>
- [18] A. Kumar, S. Goyal, and M. Varma, "Resource-efficient machine learning in 2 kb ram for the internet of things," in <u>Proceedings of the 34th International Conference on Machine Learning - Volume 70, ser. ICML'17. JMLR.org, 2017, p. 1935–1944. [Online]. Available: https://dl.acm.org/doi/10.5555/3305381.3305581</u>
- [19] C. Gupta, A. S. Suggala, A. Goyal, H. V. Simhadri, B. Paranjape, A. Kumar, S. Goyal, R. Udupa, M. Varma, and P. Jain, "ProtoNN: Compressed and accurate kNN for resource-scarce devices," in Proceedings of the 34th International Conference on Machine Learning, ser. Proceedings of Machine Learning Research, D. Precup and Y. W. Teh, Eds., vol. 70. PMLR, 06–11 Aug 2017, pp. 1331–1340. [Online]. Available: https://proceedings.mlr.press/v70/gupta17a.html
- [20] A. Bifet and R. Gavaldà, "Adaptive Learning from Evolving Data Streams," in <u>Advances in Intelligent Data Analysis VIII.</u> Springer Berlin Heidelberg, 2009, pp. 249–260. [Online]. Available: https://doi.org/10.1007%2F978-3-642-03915-7_22
- [21] —, "Adaptive learning from evolving data streams," in <u>Advances in</u> <u>Intelligent Data Analysis VIII</u>. Springer Berlin Heidelberg, 2009, pp. 249–260. [Online]. Available: https://doi.org/10.1007%2F978-3-642-03 915-7_22
- [22] A. Bifet, G. Holmes, B. Pfahringer, R. Kirkby, and R. Gavaldà, "New ensemble methods for evolving data streams," in <u>Proceedings of the</u> <u>15th ACM SIGKDD international conference on Knowledge discovery</u> <u>and data mining - KDD '09</u>. ACM Press, 2009. [Online]. Available: <u>https://doi.org/10.1145%2F1557019.1557041</u>
- [23] A. Bifet and R. Gavaldà, "Learning from Time-Changing with Adaptive Windowing," Data in Proceedings of the 2007 SIAM International Conference on Data Mining. Society for Industrial and Applied Mathematics, apr 2007. [Online]. Available: https://doi.org/10.1137%2F1.9781611972771.42
- [24] Y. Sugawara, S. Oyama, and M. Kurihara, "Adaptive rotation forests: Decision tree ensembles for sequential learning," in <u>2021 IEEE</u> <u>International Conference on Systems, Man, and Cybernetics (SMC)</u>, 2021, pp. 613–618. [Online]. Available: https://ieeexplore.ieee.org/docu ment/9659107
- [25] S. Elbasi, A. Büyükçakır, H. Bonab, and F. Can, "On-the-fly ensemble pruning in evolving data streams," 09 2021. [Online]. Available: https://arxiv.org/abs/2109.07611
- [26] N. Honnikoll and I. Baidari, "Mean error rate weighted online boosting method," <u>The Computer Journal</u>, 10 2021. [Online]. Available: https://doi.org/10.1093/comjnl/bxab138