Doubly peaked induced stochastic gravitational wave background:

Testing baryogenesis from primordial black holes

Nilanjandev Bhaumik $^{\textcircled{0}}$ * , Anish Ghoshal $^{\textcircled{0}}$ † and Marek Lewicki $^{\textcircled{0}}$ †

*Department of Physics, Indian Institute of Science, Bangalore 560012, India [†]Institute of Theoretical Physics, Faculty of Physics, University of Warsaw, ul. Pasteura 5, 02-093 Warsaw, Poland

E-mail: nilanjandev@iisc.ac.in, anish.ghoshal@fuw.edu.pl, marek.lewicki@fuw.edu.pl

Abstract. Hawking evaporation of primordial black holes (PBHs) can facilitate the generation of matter-antimatter asymmetry. We focus on ultra-low mass PBHs that briefly dominate the universe and evaporate before the big bang nucleosynthesis. We propose a novel test of this scenario by detecting its characteristic doubly peaked gravitational wave (GW) spectrum in future GW observatories. Here the first order adiabatic perturbation from inflation and from the isocurvature perturbations due to PBH distribution, source tensor perturbations in second-order and lead to two peaks in the induced GW background. These resonant peaks are generated at the beginning of standard radiation domination in the presence of a prior PBH-dominated era. This unique GW spectral shape would provide a smoking gun signal of non-thermal baryogenesis from evaporating PBHs, which is otherwise impossible to test in laboratory experiments due to the very high energy scales involved or the feeble interaction of the dark sector with the visible sector.

Keywords: Primordial black hole, Baryogenesis, Stochastic gravitational wave background

Contents

1	Introduction	1
2	Background dynamics with a sandwiched PBH dominated era	3
3	Baryogenesis from ultra-low mass PBHs	5
4	 Two peaks of the induced stochastic gravitational waves background (IS-GWB) 4.1 Isocurvature and adiabatic perturbations from PBH dominated universe 4.2 ISGWB from the two contributions 	- 6 7 8
5	Analytical approximation and signal to noise ratio	11
6	Combined constraints from baryogenesis and ISGWBs	15
7	Conclusions and discussions	16

Contents

1 Introduction

Understanding the origin of baryon (or the matter-antimatter) asymmetry is one of the oldest open problems in physical cosmology and modern particle physics. While studies of antiparticles in cosmic rays [1], the big-bang nucleosynthesis (BBN) [2] and very precise measurements of the cosmic microwave background (CMB) radiation from Planck [3] provide a stringent constraint on the number density of baryons per entropy density, $Y_B = \frac{n_b - n_{\bar{b}}}{s} = 8.8 \times 10^{-11}$, there is no clear evidence to indicate the origin of this asymmetry. The conventional approach to understanding baryogenesis in the early universe is based on the three well known (and necessary) Sakharov's conditions [4]: (i) baryon number B-violation, (ii) violation of C- and CP-symmetries, and (iii) particle interactions out of thermal equilibrium.

Starting from symmetric initial conditions, baryogenesis mechanisms can be classified into two broad categories, thermal and non-thermal. As the name suggests, thermal baryogenesis involves significant interactions between the dark sector and the Standard Model (SM) sector. In contrast, for non-thermal mechanisms, these interactions are either very small or zero. Non-thermal baryogenesis mechanisms are difficult to test in laboratory experiments due to their non-interactive nature. Earlier works by Hawking [5], Carr [6], Zeldovich [7] and others have shown that the population of ultra-low mass primordial black holes (PBH) in the very early universe can provide a viable non-thermal baryogenesis mechanism through their Hawking radiation. This scenario has been studied both in the context of grand unified theories (GUTs) [8–12] and for baryogenesis via leptogenesis models [13–19]. In GUT baryogenesis models, near the end of the PBH evaporation process, they emit massive particles when their horizon temperature exceeds the GUT scale. These massive particles can then further decay through out-of-equilibrium baryon-number violating processes to create the baryon-anti-baryon asymmetry in our universe, along with CP violation satisfying the Sakharov conditions [4]. Alternatively, PBHs can emit heavy neutrinos that generate a net lepton number L at lower energies. These heavy neutrinos then decay, and the lepton asymmetry gets converted to the baryon asymmetry through B - L conserving sphaleron transitions.

While the non-thermal baryogenesis process leaves no direct observational imprints, the existence of PBHs and their Hawking evaporation can lead to detectable signatures in the stochastic gravitational wave backgrounds. In last few years, PBHs have gained a lot of interest due to their diverse implications on various aspects of cosmology. After the detection of very massive binary black hole mergers in LIGO-Virgo observatories [20–24], PBHs have come up as a front-runner candidate for cold dark matter. PBHs leave imprints on various astrophysical phenomena like, gravitational waves (e.g. [25–32]), formation of supermassive black holes [26, 33, 34], *r*-process nucleosynthesis [35] etc. Existence of PBHs in different mass ranges is constrained considerably from LIGO-Virgo observations [36], the observation diffuse supernova neutrino background and gamma ray background [37–43], gravitational microlensing observations [44–46], CMB observations [47–49], the detection of 21cm lines [50–55], gas heating in the interstellar medium [56, 57] and etc. But there is still an open window of asteroid mass range $(10^{-16} - 10^{-14}M_{\odot})$ where PBHs can provide entirety of dark matter [58].

PBHs can also form with large abundance in very low mass range ($< 10^9$ g). These ultra-low mass PBHs evaporate before BBN and therefore cannot contribute to the dark matter of our universe, but they can still dominate the universe for a short time before BBN [59]. In this kind of scenario, PBHs that form in the radiation-dominated epoch after inflation dominates the universe at some point, causing an early matter-dominated (eMD) era. Then they evaporate, and the standard radiation domination (RD) starts. PBHs with a very narrow mass distribution shall evaporate simultaneously, and in this case, we can take the transition from eMD-RD as a nearly instantaneous process.

In the early radiation domination (eRD) PBHs can form through various mechanisms: due to the amplified scalar curvature perturbation from ultra slow roll models of inflation [60– 65], warm inflation [66], the first-order phase transitions [67–75], the collapse of topological defects [76–82], due to the dynamics of scalar condensates [83, 84], resonant reheating [85], tachyonic preheating [86, 87] etc. Large amplitude of scalar perturbations required for PBH formation, also amplify the tensor perturbation at second order and lead to detectable induced stochastic gravitational wave background (ISGWB)[88–90]. The effects of different reheating histories for the ISGWB have also been studied extensively [91–93]. An early matter dominated reheating phase with an instantaneous transition to radiation domination has been found to give rise to a resonant amplification in ISGWB near the cutoff scale of first order inflationary scalar power spectrum [94, 95]. The matter dominated era caused by ultra-low mass PBHs is an example of this scenario for a monochromatic mass distribution of PBHs [96].

On the other hand, PBHs act as non-relativistic cold dark matter components. Thus for all these formation mechanisms, part of the radiation fluid is converted to non-relativistic dust matter during the PBH formation. Though the total energy density for these two fluid components stays homogeneous, the individual energy densities for both matter and radiation fluid becomes inhomogeneous. This leads to an isocurvature perturbation [97]. During PBH domination, this isocurvature perturbation contributes to the adiabatic perturbation. This first-order adiabatic scalar perturbations source the tensor perturbation at the second-order, and the ISGWB is amplified resonantly due to the sudden eMD-RD transition [98, 99]. These two contributions of induced gravitational waves have been treated separately in previous works. Though this treatment is justified for first-order scalar perturbation calculation, this assumption can be erroneous for calculating second-order tensor perturbation, mainly when these contributions fall nearly in the same frequency range. In this work, we treat these two components in a unified way and explore the corresponding ISGWB spectra for the possible detection in future GW observatories. The characteristic two-peaked shape of the ISGWB spectrum is a unique signature of the baryogenesis scenario induced by the PBH-evaporation. Confirmation of these baryogenesis processes in laboratory experiments is otherwise difficult.

The rest of the paper is organized as follows: in section 2 we calculate the dynamics of various background quantities in the three-phase model. In section 3, we briefly revisit the details of baryogenesis calculation and in section 4 we discuss the details of our numerical setup for estimating resonant ISGWB, for both isocurvature induced adiabatic and inflationary adiabatic perturbations. Then we present approximate analytical formulae to explore the possibility of ISGWB detection in section 5 and derive combined constraints on PBH mass range and initial abundance (β_f) in section 6. Finally, we summarize our findings and discuss further possibilities in section 7.

2 Background dynamics with a sandwiched PBH dominated era

For a universe dominated by fluid with a general equation of state parameter w, it is possible to express the scale factor using the Friedmann equations and continuity equation¹

$$a(\tau) = (c_0 \tau + c_1)^{\frac{2}{3w+1}}, \qquad a(t) = (c_2 t + c_3)^{\frac{2}{3(w+1)}}.$$
 (2.1)

Lets assume PBHs are formed during early radiation dominated era at $\tau = \tau_f$, which then dominates the universe at $\tau = \tau_m$ and evaporates at $\tau = \tau_r$. We have three distinct epochs to think about: early radiation domination(eRD), PBH dominated or early matter domination (eMD) and then the standard radiation domination (RD). We get the Hubble parameter and the scale factor as a function of conformal time τ in these three phases,

$$a_{eRD}(\tau) = \left(\frac{a_f}{\tau_f}\right)\tau, \quad a_{eMD}(\tau) = \frac{a_f(\tau + \tau_m)^2}{4\tau_f\tau_m}, \quad a_{RD}(\tau) = \frac{a_f(\tau_r + \tau_m)(2\tau - \tau_r + \tau_m)}{4\tau_f\tau_m}$$
(2.2)

$$H_{eRD}(\tau) = \frac{\tau_f}{a_f \tau^2}, \quad H_{eMD}(\tau) = \frac{8\tau_f \tau_m}{a_f (\tau + \tau_m)^3}, \quad H_{RD}(\tau) = \frac{8\tau_f \tau_m}{a_f (2\tau + \tau_m - \tau_r)^2 (\tau_r + \tau_m)}.$$
(2.3)

As the conformal time increases monotonically throughout all these three phases, expecting $\tau_f \ll \tau_m \ll \tau_r$, we get $H_{eRD} \propto \tau^{-2}$, $H_{eMD} \propto (\tau + \tau_m)^{-3}$ and $H_{RD} \propto 1/(2\tau - \tau_r)^2$. We can then track the evolution of the Hubble parameter to infer the energy density of the universe at the time of PBH formation,

$$\rho_f = \frac{\rho_{EQ} \tau_{EQ}^4 \tau_r^2}{4\tau_f^4 \tau_m^2} = 3H_f^2 M_{\rm Pl}^2 , \qquad (2.4)$$

¹We use $c = \hbar = M_{Pl} = 1$, and the mostly positive sign convention (-,+,+,+) for the metric. Derivative with respect to physical time(t) is denoted with an overdot and derivative with respect to conformal time(τ) with prime.

where we assume the energy density of the universe $\rho = \rho_{EQ}$ at $\tau = \tau_{EQ}$ when the standard RD era ends and late matter domination starts. We can also express it in terms of background variables using equation (2.2),

$$\Delta t_{\rm PBH} = \int_{t_f}^{t_r} dt = \int_{\tau_f}^{\tau_r} a(\tau) d\tau = \int_{\tau_f}^{\tau_m} a_{eRD}(\tau) d\tau + \int_{\tau_m}^{\tau_r} a_{eMD}(\tau) d\tau \approx \frac{a_f \tau_r^3}{12\tau_f \tau_m} \,. \tag{2.5}$$

As the mass fraction of PBH varies proportional to the scale factor during eRD, it is possible to express the initial mass fraction of PBHs, $\beta_f = \tau_f / \tau_m$. We assume instantaneous collapse of large over-densities to form PBHs just after the horizon entry of relevant perturbation modes. Therefore the initial PBH mass, $M_{\rm PBH}$ and Hubble horizon can be connected as, $M_{\rm PBH} = \gamma 4\pi M_{Pl}^2 / H_f$. Here $\gamma \approx 0.2$ is an efficiency factor for PBH collapse in eRD. Solving equation (2.4) and (2.5) we get,

$$\tau_r = \sqrt{2} \left(\frac{3\Delta t_{\rm PBH}^2 \rho_{EQ} \tau_{EQ}^4}{M_{Pl}^2} \right)^{1/4} .$$
 (2.6)

From equation (2.4), we can also calculate the ratio of two conformal times, τ_r and τ_m ,

$$\tau_{rat} \equiv \frac{\tau_r}{\tau_m} = 2 \left(\frac{3\pi^2 \gamma^2 M_{Pl}^6 \beta_f^4 \tau_r^4}{M_{PBH}^2 \rho_{EQ} \tau_{EQ}^4} \right)^{1/6} = 2(6\pi\gamma)^{1/3} \left(\frac{\beta_f^4 \Delta t_{PBH}^2 M_{Pl}^4}{M_{PBH}^2} \right)^{1/6} .$$
(2.7)

The relevance of this ratio lies in the validity of the linear theory. The linear approximation for the scalar perturbation, does not hold for $\tau_{rat} > 470$ [90, 95, 100].

For a chargeless non-rotating Schwarzschild black hole the horizon temperature can be written as [101, 102],

$$T_{\rm BH} = \frac{M_{Pl}^2}{M_{\rm PBH}}, \qquad (2.8)$$

the rate of mass change per unit time as,

$$\frac{dM_{\rm PBH}}{dt} = -\frac{\pi \ \mathcal{G} \ g_{*,H} M_{Pl}^4}{480 M_{\rm PBH}^2} \,. \tag{2.9}$$

and mass of a PBH determines the physical time interval between its formation and evaporation, $\Delta t_{\rm PBH}$,

$$\Delta t_{\rm PBH} = \frac{160M_{\rm PBH}^3}{\pi \ \mathcal{G} \ \overline{g_{*,H}} \ M_{Pl}^4} \,. \tag{2.10}$$

Here $\mathcal{G} \approx 3.8$ is the graybody factor, $g_{\star,H}$ is the number count of degrees-of-freedom for particles with masses below T_{BH} and $\overline{g_{\star,H}}$ is average over PBH lifetime. We take $\overline{g_{\star,H}} \approx 108$ considering only Standard Model particles and assuming $M_{\text{PBH}} < 10^9$ g [12, 103]. For each conformal time τ_Y we get a comoving wavenumber $k_Y \equiv 1/\tau_Y$ which re-enters the horizon at $\tau = \tau_Y$. Using equation (2.6), (2.7), (2.10) and taking $k_{EQ} = 1/\tau_{EQ} = 0.01 \text{ Mpc}^{-1}$ and $H_{EQ} = 20.7 \text{ M}pc^{-1}$ we find,

$$k_r = 1/\tau_r \approx 2.1 \times 10^{11} \left(\frac{M_{\rm PBH}}{10^4 {\rm g}}\right)^{-3/2} {\rm M}pc^{-1},$$
 (2.11)

$$k_m = \tau_{rat} / \tau_r \approx 3.4 \times 10^{17} \left(\frac{M_{\rm PBH}}{10^4 {\rm g}}\right)^{-5/6} \beta_f^{2/3} {\rm M}pc^{-1},$$
 (2.12)

$$k_f = \frac{k_m}{\beta_f} \approx 3.4 \times 10^{17} \left(\frac{M_{\text{PBH}}}{10^4 \text{g}}\right)^{-5/6} \beta_f^{-1/3} \text{ Mpc}^{-1}.$$
 (2.13)

One interesting point to note from this section is that k_r does not depend on β_f , despite the fact that both k_m and k_f explicitly depend on β_f . In our study, these three wavenumbers play a very crucial role. The wavenumber k_r associated with the eMD-RD transition indicates when the ISGWB is generated, baryogenesis happens. Inflationary scalar perturbation modes with wavenumber $k > k_m$ enter during eRD and get highly suppressed by the time PBHs evaporate. We shall see in later sections that, in our case, the majority of ISGWB contribution is generated just after the PBH evaporation. Therefore, k_m acts as the cutoff scale for inflationary scalar perturbations. For the power-law power spectrum, this cutoff scale leads to the first resonant peak in ISGWB. The scale of PBH formation k_f is directly associated with the mass of PBHs and plays a crucial role in determining the cutoff scale for isocurvature perturbation. We will discuss this at greater length in section 4.

3 Baryogenesis from ultra-low mass PBHs

We consider two scenarios of baryogenesis. One involves direct baryogenesis through the decay of Higgs triplets. In another case, baryogenesis comes through leptogenesis due to the decay of right-handed neutrinos. Both Higgs triplet and right-handed neutrinos can come from Hawking evaporation of PBHs. The emission of these particles occurs when the PBH horizon temperature becomes higher than the energy scales or the masses of these particles. Here PBH mass range sets the scale of baryogenesis and leptogenesis, which can even be arbitrarily high up to the GUT scale. For GUT models, massive Higgs triplets are emitted from PBH and subsequently decay with baryon number violating processes to directly generate the observed matter-antimatter asymmetry, fulfilling all the Sakharov's conditions. On the other hand, right handed neutrinos generate a net lepton number L at lower energy. This lepton asymmetry gets converted to the baryon asymmetry through B - L conserving sphaleron transitions. We shall denote both Higgs triplets and right handed neutrinos with X ($X = \mathcal{T}$ and \mathcal{N}). For both these cases, we associate an efficiency factor $\epsilon_X[12]$,

$$\epsilon_X \equiv \sum_i B_i \frac{\Gamma(X \to f_i) - \Gamma(\bar{X} \to \bar{f}_i)}{\Gamma_{\text{tot}}} \,. \tag{3.1}$$

Here f_i denotes i^{th} final particle, with baryon number B_i , and Γ_{tot} is the total width for the decay of Higgs triplet. For the second scenario, ϵ_X corresponds to the efficiency of the combined leptogenesis and baryogenesis processes.

The rate of production of a heavy particle X with energy E_X , per unit black hole surface area can be written as,

$$\frac{dN_X}{dt\,dA} = \frac{\mathcal{G}g_H^X}{4} \int \frac{d^3p}{(2\pi)^3} \frac{1}{e^{E_X/T_{\rm BH}} \pm 1},\tag{3.2}$$

where - and + sign corresponds to bosons and fermions respectively and g_H^X denotes the number of degrees of freedom associated with particle X. In order to estimate the total number of particles N_X emitted by the PBH, we integrate from the initial black hole temperature $T_{\text{BH},i} = M_{\text{Pl}}^2/M_{\text{PBH}}$ to M_{Pl} ,

$$N_X = \frac{30M_{\rm Pl}^2}{\pi^2} \int_{T_{\rm BH,i}}^{M_{\rm Pl}} \frac{dT_{\rm BH}}{T_{\rm BH}^6} \left(\frac{g_H^X}{g_{\star,H}}\right) \int \frac{d^3p}{(2\pi)^3} \frac{1}{e^{E_X/T_{\rm BH}} \pm 1} \,.$$
(3.3)

The resulting baryon asymmetry from the decay of these heavy particles can be written as,

$$Y_B = \frac{n_{\rm PBH}}{s} \epsilon_X N_X \,, \tag{3.4}$$

where n_{PBH} is the number density of PBHs and s is the entropy density at the time of PBH evaporation. During the evaporation, number density of black holes n_{PBH} can be written as,

$$n_{\rm PBH} = \frac{\rho_{\rm PBH}}{M_{\rm PBH}} = \frac{3H_r^2 M_{\rm Pl}^2}{M_{\rm PBH}} \,. \tag{3.5}$$

The Hubble parameter after the evaporation or at the start of the RD can be written as $H_r = 2/(3\Delta t_{\rm PBH})$. We have defined the lifetime of PBHs $\Delta t_{\rm PBH}$ in equation (2.10). If the decay process is very efficient, heavy decaying particles can lead to feasible baryogenesis scenario and we can stay in $T_{\rm BH,i} \ll M_X$ limit. Then the expression for Y_B is given by [12],

$$Y_B \approx 2.1 \times 10^{-10} \left(\frac{10^{12} \,\text{GeV}}{M_X}\right)^2 \left(\frac{10^2 \,\text{g}}{M_{\text{PBH}}}\right)^{5/2} \left(\frac{\epsilon_X}{10^{-2}}\right) \left(\frac{90}{g_\star}\right)^{1/4}.$$
 (3.6)

We assume the number of degrees-of-freedom of relativistic particles during RD epoch g_* to be ≈ 106.7 . Taking $Y_B \approx 8.8 \times 10^{-11}$ from equation (3.6) it is possible to obtain M_X as a function of efficiency parameter ϵ_X and initial PBH mass $M_{\rm PBH}$,

$$M_X \approx 6.34 \times 10^{15} \sqrt{\epsilon_X \left(\frac{1 \text{ g}}{M_{\text{PBH}}}\right)^{5/2}} \text{ GeV}.$$
 (3.7)

Now in GUT model, the mass of the Higgs triplet particles $M_X \gtrsim 3 \times 10^{11}$ GeV, as required by the laboratory constraints on proton decay from SuperK experiment [104]. Thus to find a bound on the PBH mass in the Higgs triplet case, one can further approximate [9, 11, 105],

$$M_X \gtrsim 3 \times 10^{11} \text{GeV} \implies M_{\text{PBH}} \lesssim 5 \times 10^2 \left(\frac{\epsilon_X}{10^{-2}}\right)^{2/5} \text{g}.$$
 (3.8)

It is important to note that, while equation (3.7) is valid for both Higgs triplet and righthanded neutrinos, the equation (3.8) is only valid in the case of Higgs triplet particles.

4 Two peaks of the induced stochastic gravitational waves background (ISGWB)

In this section we will discuss the production mechanisms behind the two peaks of the GW spectrum and the method of combining them into our final result.

4.1 Isocurvature and adiabatic perturbations from PBH dominated universe

Ultra-low mass PBHs ($M_{\rm PBH} < 10^9$ g) evaporate due to Hawking radiation before the BBN, and as a result, the abundance of such black holes is essentially unconstrained. However, they can dominate the universe for a brief period before the standard radiation domination (RD) begins from the decay products of their Hawking evaporation. PBHs are distributed randomly, and their energy density (redshifting like matter) is inhomogeneous. During PBH formation, radiation fluid converts to non-relativistic PBH dark matter. Thus, the total energy density of PBH and radiation fluid remains homogeneous for scales larger than the PBH-forming scale. Still, the individual energy density of either radiation fluid or PBHs becomes inhomogeneous. Recently it was shown that this inhomogeneity leads to initial isocurvature perturbations [97], which later convert to curvature perturbations and contribute to ISGWB. This ISGWB can constrain the initial abundance of ultra-low mass PBHs [98, 106]. Assuming a Poissonian distribution of primordial black holes one can infer the initial isocurvature power spectrum [97],

$$\mathcal{P}_S(k,\tau_f) = \frac{2}{3\pi} \left(\frac{k}{k_{\rm UV}}\right)^3.$$
(4.1)

We are taking the cutoff of the powerspectra at $k_{\rm UV}$, scale of mean distance between two black holes (\bar{r}_f) at their formation,

$$k_{\rm UV} = \frac{a_f}{\bar{r}_f} = \gamma^{-1/3} \beta^{1/3} a_f H_f = \gamma^{-1/3} \beta^{1/3} k_f \,.$$
(4.2)

For smaller scales $(k > k_{\rm UV})$ we cannot ignore the effects of granularity in the PBH fluid. We derived $k_f \propto \beta_f^{-1/3}$ in equation (2.13). Therefore the cutoff scale for isocurvature perturbation $k_{\rm UV}$ does not depend on initial abundance of PBHs β_f . During eRD and then during PBH dominated eMD, this isocurvature perturbation will convert to the adiabatic perturbations. Thus after the evaporation of PBHs at the beginning of the standard radiation domination ($\tau = \tau_r$), we can write the Bardeen potential, $\Phi(k)$ as a sum of the two components,

$$\Phi(k,\tau_r) = \Phi_{\text{infl}}(k,\tau_r) + \Phi_{\text{PBH}}(k,\tau_r).$$
(4.3)

While the first component comes from inflationary scalar perturbations, the second component comes due to the isocurvature perturbations introduced by PBHs. At linear order it is justified to trace the evolution of these two components separately. Assuming the initial value of the $\Phi_{\text{PBH}}(k)$ at the PBH formation epoch to be zero we further trace the evolution of adiabatic perturbations in presence of isocurvature perturbations. Neglecting the effects of peculiar velocities of PBHs we can calculate the power spectrum of the second component [97],

$$\mathcal{P}_{\Phi_{\rm PBH}}(k,\tau_r) = \frac{2}{3\pi} \left(\frac{k}{k_{\rm UV}}\right)^3 \left(5 + \frac{4}{9}\frac{k^2}{k_m^2}\right)^{-2}.$$
(4.4)

Here k_m denotes the wavenumber of the mode which re-enters the horizon at the onset of transition from early-radiation to PBH dominated era. It is important to note that, we are

calculating the power spectrum at the beginning of second stage of RD. As PBH evaporation is not a perfectly instantaneous process, the finite duration will affect the modes whose time variation is larger than the rate of transition. This gives rise to an additional k-dependent suppression factor, largely affecting the isocurvature induced part [98]. If we assume that the PBH evaporation starts at $\tau = \tau_{r0}$ and completes at $\tau = \tau_r$, we have,

$$\frac{\Phi(k,\tau_r)}{\Phi(k,\tau_{r0})} \approx \left(\sqrt{\frac{2}{3}}\frac{k}{k_r}\right)^{-1/3} . \tag{4.5}$$

Earlier works in this direction ignore the contribution from already existing adiabatic perturbations, assuming that it is possible to treat these two contributions separately in linear theory. For the estimation of ISGWB we extend their formalism taking into account both inflationary and isocurvature induced adiabatic perturbations from the distribution of PBHs. Assuming that the isocurvature-induced adiabatic and inflationary adiabatic components are completely uncorrelated, we can neglect the cross term and the scalar power spectrum for the combined contribution can be written as,

$$\mathcal{P}_{\Phi}(k,\tau_r) = \mathcal{P}_{\Phi_{\text{PBH}}}(k,\tau_r) + \mathcal{P}_{\Phi_{\text{inff}}}(k,\tau_r) \,. \tag{4.6}$$

We consider standard power-law power spectra for inflationary scalar curvature perturbations,

$$\mathcal{P}_{\mathcal{R}} = A_s \left(\frac{k}{k_p}\right)^{n_s - 1}.$$
(4.7)

with pivot scale $k_p = 0.05 \,\mathrm{Mpc}^{-1}$, scalar amplitude $A_s = 2.09 \times 10^{-9}$ and scalar index $n_s = 0.965 \,[107]$. As we are calculating the power spectrum at the beginning of second stage of RD, we cannot directly use inflationary power spectrum of comoving curvature perturbation, $\mathcal{P}_{\mathcal{R}}(k)$ to get $\mathcal{P}_{\Phi_{\mathrm{infl}}}(k,\tau_r)$. The inflationary scalar perturbation modes ($k > k_m$) that reenters the horizon during eRD, gets significantly suppressed due to their evolution during eRD. This sets the cutoff scale of $\Phi_{\mathrm{infl}}(k,\tau_r)$ at $k = k_m$.

4.2 ISGWB from the two contributions

Though at the linear order the scalar, vector and tensor perturbations evolve independently, these three components cannot be decoupled so easily at second order. The amplification of second order tensor perturbations sourced by the amplified first order scalar perturbations has been studied extensively in the context of primordial black hole formation [90, 108, 109]. In order to estimate the induced stochastic gravitational wave background at second order we closely follow the formulation introduced in [91]. In the conformal Newtonian gauge, we can write [110]

$$ds^{2} = -a^{2}(\tau)(1+2\Phi) d\tau^{2} + a^{2}(\tau) \left[(1-2\Psi)\delta_{ij} + \frac{1}{2}h_{ij} \right] dx^{i} dx^{j}, \qquad (4.8)$$

where Φ and Ψ are the scalar metric perturbations, or the Bardeen potentials and h_{ij} is the traceless and transverse tensor perturbation components. Using the standard quantisation procedure for the Fourier modes $h_{\mathbf{k}}$ we get,

$$h_{\mathbf{k}}^{\prime\prime}(\tau) + 2\mathcal{H}h_{\mathbf{k}}^{\prime}(\tau) + k^{2}h_{\mathbf{k}}(\tau) = 4S_{\mathbf{k}}(\tau), \qquad (4.9)$$

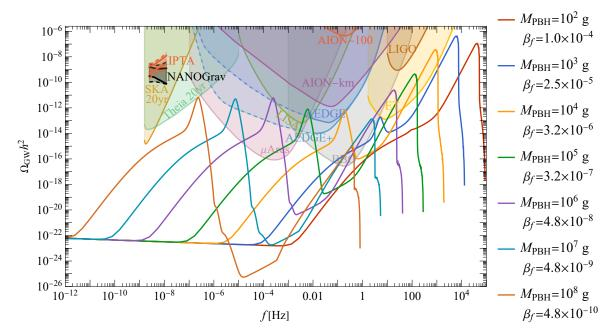


Figure (1) Spectral energy density of Induced stochastic GW background for a range of primordial black hole populations. In each case the PBHs dominate the expansion of the universe for a time before they evaporate. β_f denotes the initial mass fraction of PBHs at their formation. The two peak profiles correspond to the secondary contribution sourced by inflationary adiabatic and isocurvature induced adiabatic scalar perturbations. As we have discussed, the adiabatic contribution peaks around k_m while the isocurvature contribution peaks at $k_{\rm UV}$ the cutoff scale of the isocurvature power spectrum.

where $S_{\mathbf{k}}$ is the Fourier component of the source term coming from first order scalar perturbations. We can solve this equation using Green's function method which allows us to write the power spectrum of tensor perturbations [111–113],

$$\mathcal{P}_{h}(\tau,k) = 4 \int_{0}^{\infty} \mathrm{d}v \int_{|1-v|}^{1+v} \mathrm{d}u \left(\frac{4v^{2} - (1+v^{2} - u^{2})^{2}}{4uv}\right)^{2} I^{2}(v,u,x) \mathcal{P}_{\mathcal{R}}(kv) \mathcal{P}_{\mathcal{R}}(ku) \,. \tag{4.10}$$

In this convolution integral, the last two terms represent the initial power spectrum of firstorder scalar perturbations and the factor $I^2(v, u, x)$ takes into account the time evolution of scalar perturbations. In our case, in the context of an intermediate phase of PBH domination, we can break the contributions of I(v, u, x) into 3 different components,

$$I(v, u, x) = I_{eRD} + I_{PBH} + I_{RD}$$
. (4.11)

These components correspond to the generation of ISGWB in three different phases: first, the eRD phase, followed by the PBH-dominated eMD phase, and finally, the late RD. For the isocurvature induced gravitational wave component, it has been shown that the dominant contribution to the gravitational wave spectrum comes due to the resonant contribution [94] at the very beginning of standard RD [98]. For standard power-law power spectra the inflationary scalar curvature perturbations also contribute dominantly only at the start of RD phase[96]. Thus, our calculations only focus on the gravitational waves generated during the

standard RD phase [96]. We use a dimensionless variable x, a product of conformal time τ and comoving wavenumber k. Here $x_r = k\tau_r$ corresponds to the beginning of the RD phase, and $x = k\tau$ corresponds to some late time τ during the RD epoch by when the source function would stop contributing. This allows us to express,

$$I(v, u, x) \approx I_{\rm RD}(u, v, x) = \int_{x_r}^x d\bar{x} \ \frac{a_{\rm RD}(\bar{x})}{a_{\rm RD}(x)} \ f(u, v, \bar{x}, x_r) \ k \ G(\bar{x}, x) \,, \tag{4.12}$$

where

$$\frac{a_{\rm RD}(\bar{x})}{a_{\rm RD}(x)} = \frac{\bar{x} - x_r/2}{x - x_r/2},$$
(4.13)

and assuming the peculiar velocities of PBHs to have negligible contribution we can calculate $f(u, v, \bar{x}, x_r)$ in terms of transfer function \mathcal{T} and its time derivative [91],

$$f(u, v, \bar{x}, x_r) = \frac{4}{9} \bigg[(\bar{x} - x_r/2) \partial_{\bar{x}} \mathcal{T}(u\bar{x}, ux_r) ((\bar{x} - x_r/2) \partial_{\bar{x}} \mathcal{T}(v\bar{x}, vx_r) + \mathcal{T}(v\bar{x}, vx_r)) + \mathcal{T}(u\bar{x}, ux_r) ((\bar{x} - x_r/2) \partial_{\bar{x}} \mathcal{T}(v\bar{x}, vx_r) + 3\mathcal{T}(v\bar{x}, vx_r)) \bigg].$$
(4.14)

As we limit ourselves to a finite duration of PBH dominated era we can assume $\tau_m \ll \tau_{RD}$, and from equation (2.3) we can take the scale factor during RD $a_{RD} \propto (\tau - \tau_r/2)$. In RD, $\mathcal{H} = aH = 1/(\tau - \tau_r/2)$, and we can write $k/\mathcal{H} = k(\tau - \tau_r/2) = (x - x_r/2)$. Now we can define,

$$\mathcal{I}(u, v, x, x_r) = I(u, v, x, x_r) \times (x - x_r/2), \qquad (4.15)$$

and express $\Omega_{GW}(\tau, k)$ as,

$$\Omega_{GW}(\tau,k) = \frac{1}{24} \left(\frac{k}{\mathcal{H}}\right)^2 \overline{\mathcal{P}_h(\tau,k)}$$

$$= \frac{1}{6} \int_0^\infty dv \int_{|1-v|}^{1+v} du \left(\frac{4v^2 - (1+v^2 - u^2)^2}{4uv}\right)^2 \overline{\mathcal{I}}_{RD}^2(v,u,x) \mathcal{P}_{\mathcal{R}}(kv) \mathcal{P}_{\mathcal{R}}(ku) .$$
(4.16)
(4.17)

Due to the presence of an intermediate PBH dominated phase, we cannot use the standard pure RD expression for $\overline{\mathcal{I}}_{RD}^2$. Instead, we use the exact full expression for $\overline{\mathcal{I}}_{RD}^2$ derived in the appendix A of ref. [91] for our numerical code. We are assuming the peculiar velocities of PBHs to have negligible contribution in $\overline{\mathcal{I}}_{RD}^2$ compared to other terms.

After the source function stops to contribute, the fraction of energy density associated with ISGWB stays constant until the RD phase ends at $\tau = \tau_{EQ}$. Then during late MD and dark energy domination, Ω_{GW} scales like the radiation component. Using the entropy conservation, we can express the present ISGWB energy density as [109]

$$\Omega_{GW}(\tau_0, k) = c_g \ \Omega_{r,0} \ \Omega_{GW}(\tau, k) , \qquad (4.18)$$

where $\Omega_{r,0}$ is the present radiation energy density, $c_g \approx 0.4$ if we take the number of relativistic degrees of freedom to be ~ 106.7.

Fig. 1 shows the GW spectra for PBH mass range $10^2 - 10^8$ g with appropriate mass fractions. For reference we also show the projected Power-Law integrated sensitivities [114] of

LIGO [115, 116], SKA [117], LISA [118, 119], AEDGE [120, 121], AION/MAGIS [120, 122– 124], ET [125, 126], BBO [127, 128], μ ARES[129], and Theia[130]. We also show fits to the hints for a possible signal reported by PTA collaborations [131–134]. The impact of astrophysical foregrounds, for example, from the population of BH currently probed by LIGO and Virgo on the reach of the experiments is likely to be important [135]. However, a dedicated analysis would be required to precisely measure the impact on our spectra, and we leave this problem for further studies.

The origin of the amplification in this scenario is the resonant contribution generated at the beginning of RD, coming solely due to the non-trivial evolution of scalar perturbation modes during the previous PBH-dominated eMD era, as elaborated in earlier work by Inomata et al. [94]. The perturbation modes that re-enter during eRD or eMD go through a matter-dominated phase when the first-order scalar perturbation stays nearly constant and starts to oscillate and decay at the very onset of RD. This oscillation contributes dominantly to the product of temporal derivative term in (4.14). The amplitude of this contribution depends both on the amplitude of the scalar mode and the wavenumber of the mode. The perturbation modes that re-enter during eMD or eRD correspond to higher wavenumbers than the conformal Hubble parameter at the start of RD. Higher wavenumber modes oscillate with higher frequency and contribute more. Thus, we obtain the peaks in ISGWB corresponding to the scalar power spectrum cutoff scales.

As we have discussed in section 2, for an intermediate PBH domination, the effective cutoff for the inflationary power spectrum corresponds to the mode, k_m , which re-enters at the start of the eMD. Any mode with a higher wavenumber $(k > k_m)$ enters during eRD and gets suppressed during their evolution in eRD. Thus, considering the combined adiabatic power spectrum at the onset of standard RD, the power spectrum drops suddenly at $k = k_m$ leading to the first peak in the ISGWB spectra. Similar suppression is also expected for the isocurvature-induced adiabatic modes. The suppression for the isocurvature-induced adiabatic component is slower ($\propto 1/k^2$) than the inflationary adiabatic modes ($\propto 1/k^4$) [98]. Thus, the isocurvature-induced adiabatic component dominates for modes with $k > k_m$ and leads to the second peak in ISGWB at the frequency corresponding to the cutoff of the isocurvature power spectrum, $k_{\rm UV}$.

The GW spectra are produced by both inflationary and the isocurvature induced adiabatic contributions for the scalar power spectrum described in section 4.1. As a result, each of the GW spectra has two peaks. Both are resonant contributions generated just after the evaporation of PBHs or at the start of standard RD. Inflationary perturbations contribute to the first peak, and the second peak is due to the isocurvature-induced adiabatic contribution from PBH distributions. In Fig. 1, we also limit the ratio between the conformal time at the beginning and at the end of PBH domination ($\tau_{rat} = \tau_r/\tau_m$). We stay in the regime where $\tau_{rat} \leq 470$ to avoid the breakdown of linear theory for scalar perturbations. For the validity of the linear theory, we require the duration of the early matter domination to be small [90, 95, 100]. This will constrain the initial mass fraction of PBHs β_f we can probe. This effect, in particular, becomes significant for slightly heavier PBHs, as we shall see in later sections.

5 Analytical approximation and signal to noise ratio

In this section, we study the detectability of our signals in various detectors with the standard signal-to-noise ratio (SNR) approach. The spectrum, far away from the peaks, has a negligible

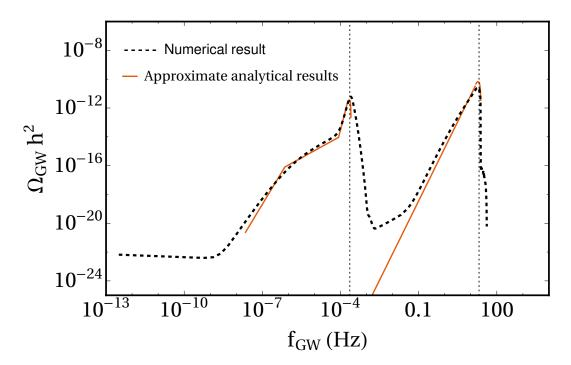


Figure (2) Comparison of our analytical approximation with the numerical results for $M_{\rm PBH} = 10^6 \ g \ and \ \beta_f = 4.8 \times 10^{-8}$. Here two vertical dotted lines correspond to the frequencies associated with eRD-eMD era transition scale k_m (in the left) and cutoff scale of isocurvature perturbations $k_{\rm UV}$ (in the right), respectively. As seen from the plot, these scales roughly correspond to two peaks originating from two different sources of scalar perturbations.

impact on the SNR estimation. Thus we derive analytical formulas valid very close to the two resonant ISGWB peaks. Our calculation in this section closely follow previous works by Domenech et al [98] and Inomata et all [94].

We are interested only in the resonant part of the induced gravitational wave, so following the calculation of the kernel term $(\overline{\mathcal{I}^2})$ from the appendix of [91], we take only the Ci $((\sqrt{3}u + \sqrt{3}v - 3) x_r/6)^2$ term :

$$\overline{\mathcal{I}^2} \approx \frac{x_r^8 \left(u^2 + v^2 - 3\right)^4 \operatorname{Ci}\left(\left(\sqrt{3}u + \sqrt{3}v - 3\right)x_r/6\right)^2}{5971968u^2v^2}.$$
(5.1)

This term plays the dominant role and leads to resonant amplification as the argument of Ci function approaches zero (for $u + v \approx \sqrt{3}$). With this simplified form of kernel, following the power spectrum calculation of section 4 for the isocurvature contributed adiabatic perturbations we can express the tensor power spectrum as

$$\mathcal{P}_{h} = \int_{0}^{\infty} \mathrm{d}v \int_{|1-v|}^{1+v} \mathrm{d}u \frac{k_{m}^{8} x_{r}^{8} \mathrm{Ci}(y)^{2} \left(\left(-u^{2} + v^{2} + 1 \right)^{2} - 4v^{2} \right)^{2}}{14155776 \ 2^{2/3} \sqrt[3]{3}\pi^{2} \ uv \ k^{2} k_{\mathrm{UV}}^{6} \left(\frac{uk}{k_{r}} \right)^{2/3} \left(\frac{vk}{k_{r}} \right)^{2/3}}, \qquad (5.2)$$

where we have taken $y \equiv (\sqrt{3}u + \sqrt{3}v - 3)x_r/6$. We further redefine the variables using

$$u \to \sqrt{3}\left(\frac{s}{2\sqrt{3}} + \frac{1}{2} + \frac{y}{x_r}\right), \qquad v \to \sqrt{3}\left(-\frac{s}{2\sqrt{3}} + \frac{1}{2} + \frac{y}{x_r}\right),$$

then integrating for the relevant limits we get the final form of the induced GW spectrum,

$$\Omega_{GW}(\tau_0, k) = c_g \,\Omega_{r,0} \,\mathcal{J} \int_{-s_0}^{s_0} \frac{27\sqrt[3]{3} \left(s^2 - 1\right)^2}{\left(9 - 3s^2\right)^{5/3}} \mathrm{d}s \tag{5.3}$$

$$= c_g \,\Omega_{r,0} \,\mathcal{J}\frac{2}{5} s_0 \left(\frac{3\left(14 - 3s_0^2\right)}{\left(1 - \frac{s_0^2}{3}\right)^{2/3}} - 37_2 F_1\left(\frac{1}{2}, \frac{2}{3}; \frac{3}{2}; \frac{s_0^2}{3}\right) \right) \,, \tag{5.4}$$

where,

$$\mathcal{J} = \frac{k^3 k_m^8 \left(\frac{k}{k_r}\right)^{2/3}}{1327104\sqrt[3]{2}\sqrt{3}\pi k_r^5 k_{\rm UV}^6}$$

Here $_2F_1$ is the hypergeometric function. This result is obtained taking the integration of y variable from $-\infty$ to $+\infty$, which contributes a factor of π . For $k > 2/\sqrt{3}k_{\rm UV}$ we get a sharp cutoff in the GW power spectrum, but for $k < 2/\sqrt{3}k_{\rm UV}$, the limit of s integral is a function of k [98],

$$s_0 = \begin{cases} 1 & \frac{k}{k_{\rm UV}} \le \frac{2}{1+\sqrt{3}} \\ 2\frac{k_{\rm UV}}{k} - \sqrt{3} & \frac{2}{1+\sqrt{3}} \le \frac{k}{k_{\rm UV}} \le \frac{2}{\sqrt{3}} \end{cases} .$$
(5.5)

Here the second limit is valid very close to the spectrum's peak, and the first limit describes the spectrum at lower frequencies. The s integral for the first limit gives a value close to 1.16, while for the second limit it gives ≈ 0.5 at $k = k_{\rm UV}$. Similarly it is also possible to obtain an analytical understanding of induced Ω_{GW} near the first peak or inflationary scalar perturbations induced peak for standard power law inflationary power spectrum, defined in (4.7). The cutoff scale for inflationary power spectrum is not relevant here, because any scale which enters the horizon during eRD gets sufficiently suppressed leaving an effective cutoff scale at $k = k_m$. We take only the resonant contribution very close to the peak [94],

$$\frac{\Omega_{GW}(\tau_0,k)}{A_{\rm s}^2 c_g \,\Omega_{r,0}} \simeq \begin{cases} 3 \times 10^{-7} x_r^3 x_{\rm max}^5 & 150 x_{\rm max}^{-5/3} \lesssim x_r \ll 1\\ 6.6 \times 10^{-7} x_r x_{\rm max}^5 & 1 \ll x_r \lesssim x_{\rm max}^{5/6}\\ 3 \times 10^{-7} x_r^7 & x_{\rm max}^{5/6} \lesssim x_r \lesssim \frac{2}{1+\sqrt{3}} x_{\rm max} \\ \mathcal{C}(k) & \frac{2}{1+\sqrt{3}} \le \frac{x_r}{x_{\rm max}} \le \frac{2}{\sqrt{3}} \end{cases}$$
(5.6)

where

$$\mathcal{C}(k) = 0.00638 \times 2^{-2n_s - 13} \ 3^{n_s} \ x_r^7 \ s_0 \left(\frac{x_r}{x_{max}}\right)^{2n_s - 2} \times \left(-s_0^2 \ _2F_1(\frac{3}{2}, -n_s; \frac{5}{2}; \frac{s_0^2}{3}) + 4 \ _2F_1(\frac{1}{2}, 1 - n_s; \frac{3}{2}; \frac{s_0^2}{3}) - 3 \ _2F_1(\frac{1}{2}, -n_s; \frac{3}{2}; \frac{s_0^2}{3})\right) \ . \ (5.7)$$

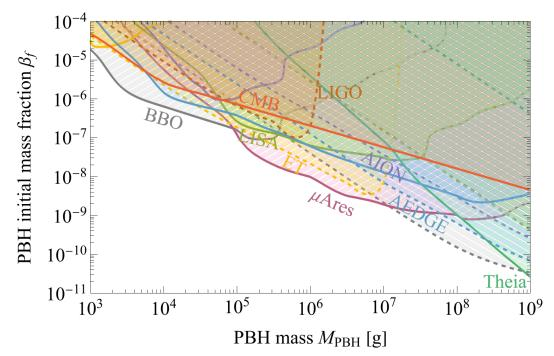


Figure (3) Contours indicating the spectra within the detection range of future experiments through the standard criterion $SNR \ge 10$. Detection of each of our two signals is indicated separately for each experiment: detection of the low frequency inflationary adiabatic contribution is indicated by solid contours and / dashed filling, while detection of the high-frequency isocurvature induced adiabatic contribution is indicated by dashed contours and $\$ dashed filling. In all of the parameter spaces where both contributions are visible in a combination of experiments, we could easily distinguish our unique spectrum and the model at hand. Finally, the solid red contour shows the part of the parameter space excluded by the overproduction of GWs spoiling the CMB [136, 137].

Here also the limit of the s integral is similar to isocurvature contributed peak. $s_0 = 2\frac{k_m}{k} - \sqrt{3}$ and $x_r = k/k_r$, $x_{max} = k_m/k_r$ are evaluated at $\tau = \tau_r = 1/k_r$.

We use these results to determine the detection possibilities by robustly calculating SNR for different future GW detectors for different mass and initial abundance of PBHs. In each case, we use the noise curve of the given experiment and calculate

$$\mathrm{SNR} \equiv \sqrt{\mathcal{T} \int \mathrm{d}f \, \left[\frac{\Omega_{\mathrm{GW}}(f)}{\Omega_{\mathrm{noise}}(f)}\right]^2},\tag{5.8}$$

assuming operation time $\mathcal{T} = 4$ yr for each experiment. We display the results for the entire parameter space of interest in Fig. 3. We also include an upper bound coming from the overproduction of GWs spoiling the CMB [136, 137] and separate the SNR to that coming from detection of the low and high-frequency peak indicated by / and \ slanted dashed filling. Thus we also specify the areas in which both peaks are visible, and our smoking gun signal would be distinguishable through a combination of measurements from various GW experiments.

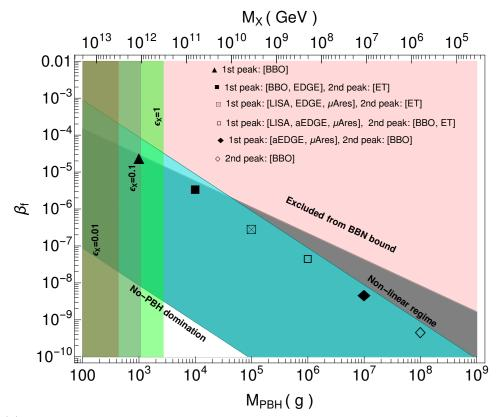


Figure (4) Here, we plot constraints on mass and initial abundance of PBHs from different aspects. The benchmark points in the plot correspond to the peaks shown in Fig. 1, the light-red region is excluded from BBN bound, and the cyan region corresponds to the finite duration of PBH domination. The lower bound on the cyan patch corresponds to the cases where PBH evaporates before domination, and the upper bound comes from the non-linearity bound ($\tau_{rat} \leq 470$). In the left side, the light-green, green, and grey vertical contours represent the parameter space allowed for GUT baryogenesis models satisfying the proton decay bound for Higgs triplet particles ($M_{\tau} \geq 10^{11}$ GeV) for efficiency parameter $\epsilon_X =$ 1, 0.1, and 0.01 respectively. The upper bar indicates the associated mass range of heavy right-handed neutrinos for baryogenesis via the leptogenesis mechanism, while we stick to efficiency parameter $\epsilon_X = 1.0$.

6 Combined constraints from baryogenesis and ISGWBs

There has been no confirmed detection of stochastic GW background so far, and as a result, the only way to constrain the parameter space is through the BBN bound on the GW background. The GW energy density during BBN must be smaller than twenty percent of the photon energy density : $\Omega_{GW}(\tau_{BBN}) \leq 0.05$ or $\Omega_{GW}(\tau_0) \leq 0.05 c_g \Omega_{r,0}$ [138]. The non-linearity bound ($\tau_{rat} \leq 470$) constrains the first peak or the peak from inflationary perturbation to an upper limit, $\Omega_{GW}(\tau_0) \leq 10^{-10}$, which is far lower than BBN bound. A similar thing also happens for isocurvature-induced adiabatic contribution coming from higher mass PBHs. But as we go towards lower mass PBHs, even for a small value of τ_{rat} (< 470), the isocurvature contribution can be quite large, and it can potentially constrain the initial abundance of primordial black holes in terms of initial mass fraction β_f . This trend is visible from Fig. 1 and the contour plot in Fig. 4.

As the amplitude of the isocurvature induced second peak of the GW spectrum is the only relevant quantity for BBN bound, we use the analytical estimation of this second peak amplitude at BBN epoch, $\Omega_{GW}(\tau_{BBN})$ to constrain the parameter space, namely the mass and initial abundance of PBHs in Fig. 4. After the source term stops to contribute Ω_{GW} stays nearly constant throughout the RD, and we can assume $\Omega_{GW}(\tau_{BBN}) \approx \Omega_{GW}(\tau)$, defined in equation (4.13). We also get a lower bound on β_f for $\tau_{rat} \geq 1$, because PBHs shall evaporate before they can dominate for very small values of β_f (the white region at the down-left corner in Fig. 4). We are not considering the parameter space where PBHs evaporate before they can dominate the universe, as this parameter space shall not lead to any resonant amplification in the ISGWB.

In the context of GUT baryogenesis, due to the proton lifetime bound on the mass of the Higgs triplet particles ($M_{\tau} \geq 3 \times 10^{11} GeV$) only very low mass PBHs can contribute to consistent baryogenesis process ($Y_B = 8.8 \times 10^{-11}$). We are also plotting this bound on the mass of PBHs for different values of ϵ_X in Fig. 4 with vertical contours of color grey, green, and light green, respectively. Here ϵ_X is the efficiency parameter for asymmetric baryon decay of the intermediate Higgs triplet particle, defined in equation (3.1).

The proton decay bound is absent for baryogenesis via leptogenesis process, and the mass range of the right-handed neutrinos is essentially unconstrained. The only constraint on this scenario is the sphaleron washout, which places an upper limit on the PBH mass [12]. Fig. 4 shows the mass range of right-handed neutrinos on the upper axis, with the assumption $\epsilon_X = 1$. This mass range would be modified significantly for $\epsilon_X < 1$. From equation (3.7) we can see that the relevant mass of the decaying particles increases as we decrease the initial mass of PBHs.

One interesting point to note here is that the connection of baryogenesis to the ISGWB is through the ultra-low mass PBH distribution. The baryogenesis from the PBH evaporation scenario shall always lead to this detectable ISGWB signature. But, the ISGWB signature is not exclusive to the baryogenesis scenario. We can expect the amplification in the ISGWB spectrum whenever ultra-low mass PBHs with a sharp monochromatic mass distribution dominate the universe for a short duration before standard RD.

7 Conclusions and discussions

In this paper, we investigated the ISGWB signature of non-thermal baryogenesis induced by PBH evaporation as a pathway to address the matter-antimatter asymmetry of the universe. Due to its non-thermal nature, the dark sector is never thermalized in the early universe. Since there is no interaction between the dark and visible sectors, it is usually difficult to test such baryogenesis mechanisms in laboratory experiments or astrophysical searches. Here we propose to test such baryogenesis mechanisms via induced gravitational waves background, which originate from the second-order tensor perturbations induced by first-order scalar perturbations. In particular, we emphasize the resonant part of the GW signals generated just after the sudden transition from PBH-dominated eMD to standard RD. We analyze two contributions of the GW spectrum: the isocurvature induced adiabatic perturbation assuming the power-law power spectrum. This results in a unique doubly-peaked power spectrum and predicts detectable signals at various current and upcoming GW observatories. We

investigate how these signals may shed light on the baryogenesis mechanism from Hawking evaporation of PBHs. We summarize the main findings of our analysis below:

- For PBH mass range 10^2 g to 10^8 g, we estimated the resonant ISGWB, contributed from the isocurvature induced adiabatic perturbations associated with PBH distribution and from the inflationary adiabatic scalar perturbations, as shown in Fig. 1.
- The unique shape of the GW spectrum we find would serve as a smoking-gun signal for our scenario, making possible *one-to-one* correspondence between the GW spectrum and baryogenesis. This allows us to distinguish it from other non-thermal baryon asymmetries production mechanisms. Interestingly, isocurvature mode can also be generated for the baryogenesis from Q-ball in the Affleck-dine[139] scenario. Thus, the only difference in the ISGWB spectrum shall come from the different lifetime and decay rates of Qballs compared to PBHs. If varying the Qball mass and other parameters offer degeneracy with corresponding PBH lifetime and evaporation rate, the ISGWB spectrum shall also have a similar shape. But in these two cases, the details of baryogenesis parameters shall be very different even for an identical ISGWB spectrum.
- We provide analytical expressions (equation (5.4) and (5.6)) for the ISGWB spectrum, valid near the peaks of the signals. We find it in good agreement with our numerical estimation (See Fig. 2 for comparison).
- We examine the detection possibilities of our doubly-peaked GW signals for different mass ranges and initial abundance of PBHs, (with SNR ≥ 10), as shown in Fig. 3.
- We also estimate the limiting initial abundance of PBHs imposing the BBN bound. This becomes more relevant for black hole mass range $10^2 10^4$ gram. For heavier PBHs, the initial abundance is stringently restricted for the validity of our linear perturbation formulation ($\tau_{rat} \leq 470$). We discuss these bounds in section 6 with Fig. 4.
- For the observed value of Y_B , the mass of the heavy decaying particle M_X , becomes the function of ϵ_X and $M_{\rm PBH}$. For the GUT theories involving Higgs triplets, its mass is restricted from proton decay bound $M_X \geq 3 \times 10^{11} GeV$. This allows only low mass PBHs to generate a feasible amount of baryogenesis. Thus any detection of our characteristic SGWB signal associated with $M_{\rm PBH} > 10^4$ g will favor the second scenario where right-handed neutrinos decay leading to baryogenesis through leptogenesis. We show the corresponding mass range of PBHs for these two cases in Fig. 4.
- For a broader mass distribution of PBHs, the transition from PBH domination to radiation domination can not be assumed instantaneous as different mass PBHs shall evaporate at slightly different times. A prolonged transition from eMD to RD suppresses both inflationary and isocurvature-induced adiabatic modes. This suppression has an exponential dependence on the wavenumber [96] and the isocurvature-induced peak comes at a higher wavenumber. Thus it is expected to have more significant suppression than the inflationary adiabatic part.

We envisage our results to provide a pathway between the detection of GW signatures from PBH on the one hand and the generation of baryon asymmetry on the other hand. This becomes particularly desirable and very important in high-scale baryogenesis and leptogenesis, as such scenarios are otherwise not within reach of laboratory physics experiments. Our

analysis paves the way for BSM model building to realize viable scenarios for such high-scale baryogenesis mechanisms in reach of upcoming experiments, including GUT-scale, SUSY, and heavy right-handed neutrino-based baryogenesis mechanisms. We are limiting ourselves to PBHs with mass greater than 10²g. With the advent of ultra-high frequency, gravitational wave detection techniques [140, 141] even lower mass PBHs will be relevant to explore the ISGWB above kHz frequency range. We plan to address additional interesting possibilities, such as going beyond the initial Poisson distribution of PBHs and incorporating the effects of PBH clustering or non-Gaussian scalar perturbations in future publications.

Acknowledgment

NB thanks Rajeev Kumar Jain for many useful discussions at various stages of this manuscript. Authors also thank Guillem Domènech, Ranjan Laha, P. Jishnu Sai, Yashi Tiwari and Arnab Paul for very helpful discussion and suggestions. NB acknowledges financial support from the Indian Institute of Science(IISc), Bangalore, India, through full-time research fellowship. This work was supported by the Polish National Science Center grant 2018/31/D/ST2/02048. ML was also supported by the Polish National Agency for Academic Exchange within Polish Returns Programme under agreement PPN/PPO/2020/1/00013/U/00001.

References

- A. G. Cohen, A. De Rujula, and S. L. Glashow, A Matter antimatter universe?, Astrophys. J. 495 (1998) 539–549, [astro-ph/9707087].
- [2] S. Burles, K. M. Nollett, and M. S. Turner, What is the BBN prediction for the baryon density and how reliable is it?, Phys. Rev. D 63 (2001) 063512, [astro-ph/0008495].
- [3] Planck Collaboration, N. Aghanim et al., Planck 2018 results. VI. Cosmological parameters, Astron. Astrophys. 641 (2020) A6, [arXiv:1807.06209]. [Erratum: Astron.Astrophys. 652, C4 (2021)].
- [4] A. D. Sakharov, Violation of CP Invariance, C asymmetry, and baryon asymmetry of the universe, Pisma Zh. Eksp. Teor. Fiz. 5 (1967) 32–35.
- [5] S. W. Hawking, *Black hole explosions*, *Nature* **248** (1974) 30–31.
- [6] B. J. Carr, Some cosmological consequences of primordial black-hole evaporations, Astrophys. J. 206 (1976) 8–25.
- [7] Y. B. Zeldovich and J. Lett, 24, .
- [8] D. Toussaint, S. B. Treiman, F. Wilczek, and A. Zee, Matter Antimatter Accounting, Thermodynamics, and Black Hole Radiation, Phys. Rev. D 19 (1979) 1036–1045.
- [9] J. D. Barrow, E. J. Copeland, E. W. Kolb, and A. R. Liddle, Baryogenesis in extended inflation. 2. Baryogenesis via primordial black holes, Phys. Rev. D 43 (1991) 984–994.
- [10] E. V. Bugaev, M. G. Elbakidze, and K. V. Konishchev, Baryon asymmetry of the universe from evaporation of primordial black holes, Phys. Atom. Nucl. 66 (2003) 476–480, [astro-ph/0110660].
- [11] D. Baumann, P. J. Steinhardt, and N. Turok, Primordial Black Hole Baryogenesis, hep-th/0703250.
- [12] D. Hooper and G. Krnjaic, GUT Baryogenesis With Primordial Black Holes, Phys. Rev. D 103 (2021), no. 4 043504, [arXiv:2010.01134].

- [13] V. A. Kuzmin, V. A. Rubakov, and M. E. Shaposhnikov, On the Anomalous Electroweak Baryon Number Nonconservation in the Early Universe, Phys. Lett. B 155 (1985) 36.
- [14] M. Fukugita and T. Yanagida, Barygenesis without grand unification, Physics Letters B 174 (1986), no. 1 45–47.
- [15] J. A. Harvey and M. S. Turner, Cosmological baryon and lepton number in the presence of electroweak fermion number violation, Phys. Rev. D 42 (1990) 3344–3349.
- [16] S. Datta, A. Ghosal, and R. Samanta, *Baryogenesis from ultralight primordial black holes and strong gravitational waves from cosmic strings*, *JCAP* 08 (2021) 021, [arXiv:2012.14981].
- [17] B. Barman, D. Borah, S. Das Jyoti, and R. Roshan, Cogenesis of Baryon Asymmetry and Gravitational Dark Matter from PBH, arXiv:2204.10339.
- [18] S. Jyoti Das, D. Mahanta, and D. Borah, Low scale leptogenesis and dark matter in the presence of primordial black holes, JCAP 11 (2021) 019, [arXiv:2104.14496].
- [19] B. Barman, D. Borah, S. J. Das, and R. Roshan, Non-thermal origin of asymmetric dark matter from inflaton and primordial black holes, JCAP 03 (2022), no. 03 031, [arXiv:2111.08034].
- [20] LIGO Scientific, Virgo Collaboration, B. P. Abbott et al., Observation of Gravitational Waves from a Binary Black Hole Merger, Phys. Rev. Lett. 116 (2016), no. 6 061102, [arXiv:1602.03837].
- [21] LIGO Scientific, Virgo Collaboration, R. Abbott et al., GW190521: A Binary Black Hole Merger with a Total Mass of 150M_☉, Phys. Rev. Lett. **125** (2020), no. 10 101102, [arXiv:2009.01075].
- [22] LIGO Scientific, Virgo Collaboration, B. P. Abbott et al., Observation of Gravitational Waves from a Binary Black Hole Merger, Phys. Rev. Lett. 116 (2016), no. 6 061102, [arXiv:1602.03837].
- [23] LIGO Scientific, Virgo Collaboration, B. P. Abbott et al., GW151226: Observation of Gravitational Waves from a 22-Solar-Mass Binary Black Hole Coalescence, Phys. Rev. Lett. 116 (2016), no. 24 241103, [arXiv:1606.04855].
- [24] LIGO Scientific, Virgo Collaboration, B. P. Abbott et al., GW170104: Observation of a 50-Solar-Mass Binary Black Hole Coalescence at Redshift 0.2, Phys. Rev. Lett. 118 (2017), no. 22 221101, [arXiv:1706.01812]. [Erratum: Phys. Rev. Lett.121,no.12,129901(2018)].
- [25] T. Nakamura, M. Sasaki, T. Tanaka, and K. S. Thorne, Gravitational waves from coalescing black hole MACHO binaries, Astrophys. J. Lett. 487 (1997) L139–L142, [astro-ph/9708060].
- [26] S. Clesse and J. Garcia-Bellido, Massive Primordial Black Holes from Hybrid Inflation as Dark Matter and the seeds of Galaxies, Phys. Rev. D92 (2015), no. 2 023524, [arXiv:1501.07565].
- [27] S. Bird, I. Cholis, J. B. Munoz, Y. Ali-Haimoud, M. Kamionkowski, E. D. Kovetz, A. Raccanelli, and A. G. Riess, *Did LIGO detect dark matter?*, *Phys. Rev. Lett.* **116** (2016), no. 20 201301, [arXiv:1603.00464].
- [28] M. Raidal, V. Vaskonen, and H. Veermae, Gravitational Waves from Primordial Black Hole Mergers, JCAP 1709 (2017) 037, [arXiv:1707.01480].
- [29] Y. N. Eroshenko, Gravitational waves from primordial black holes collisions in binary systems, J. Phys. Conf. Ser. 1051 (2018), no. 1 012010, [arXiv:1604.04932].
- [30] M. Sasaki, T. Suyama, T. Tanaka, and S. Yokoyama, Primordial Black Hole Scenario for the Gravitational-Wave Event GW150914, Phys. Rev. Lett. 117 (2016), no. 6 061101, [arXiv:1603.08338]. [erratum: Phys. Rev. Lett.121,no.5,059901(2018)].
- [31] S. Clesse and J. García-Bellido, Detecting the gravitational wave background from primordial black hole dark matter, Phys. Dark Univ. 18 (2017) 105–114, [arXiv:1610.08479].

- [32] V. Takhistov, Transmuted Gravity Wave Signals from Primordial Black Holes, Phys. Lett. B 782 (2018) 77–82, [arXiv:1707.05849].
- [33] R. Bean and J. Magueijo, Could supermassive black holes be quintessential primordial black holes?, Phys. Rev. D66 (2002) 063505, [astro-ph/0204486].
- [34] M. Kawasaki, A. Kusenko, and T. T. Yanagida, Primordial seeds of supermassive black holes, Phys. Lett. B 711 (2012) 1–5, [arXiv:1202.3848].
- [35] G. M. Fuller, A. Kusenko, and V. Takhistov, Primordial Black Holes and r-Process Nucleosynthesis, Phys. Rev. Lett. 119 (2017), no. 6 061101, [arXiv:1704.01129].
- [36] G. Hütsi, M. Raidal, V. Vaskonen, and H. Veermäe, Two populations of LIGO-Virgo black holes, JCAP 03 (2021) 068, [arXiv:2012.02786].
- [37] B. Carr, K. Kohri, Y. Sendouda, and J. Yokoyama, Constraints on primordial black holes, Rept. Prog. Phys. 84 (2021), no. 11 116902, [arXiv:2002.12778].
- [38] B. J. Carr, K. Kohri, Y. Sendouda, and J. Yokoyama, Constraints on primordial black holes from the Galactic gamma-ray background, Phys. Rev. D94 (2016), no. 4 044029, [arXiv:1604.05349].
- [39] A. Barnacka, J. F. Glicenstein, and R. Moderski, New constraints on primordial black holes abundance from femtolensing of gamma-ray bursts, Phys. Rev. D86 (2012) 043001, [arXiv:1204.2056].
- [40] R. Laha, J. B. Muñoz, and T. R. Slatyer, INTEGRAL constraints on primordial black holes and particle dark matter, Phys. Rev. D 101 (2020), no. 12 123514, [arXiv:2004.00627].
- [41] R. Laha, Primordial Black Holes as a Dark Matter Candidate Are Severely Constrained by the Galactic Center 511 keV γ -Ray Line, Phys. Rev. Lett. 123 (2019), no. 25 251101, [arXiv:1906.09994].
- [42] B. Dasgupta, R. Laha, and A. Ray, Neutrino and positron constraints on spinning primordial black hole dark matter, Phys. Rev. Lett. 125 (2020), no. 10 101101, [arXiv:1912.01014].
- [43] A. Ray, R. Laha, J. B. Muñoz, and R. Caputo, Near future MeV telescopes can discover asteroid-mass primordial black hole dark matter, Phys. Rev. D 104 (2021), no. 2 023516, [arXiv:2102.06714].
- [44] H. Niikura et al., Microlensing constraints on primordial black holes with Subaru/HSC Andromeda observations, Nat. Astron. 3 (2019), no. 6 524–534, [arXiv:1701.02151].
- [45] EROS-2 Collaboration, P. Tisserand et al., Limits on the Macho Content of the Galactic Halo from the EROS-2 Survey of the Magellanic Clouds, Astron. Astrophys. 469 (2007) 387–404, [astro-ph/0607207].
- [46] H. Niikura, M. Takada, S. Yokoyama, T. Sumi, and S. Masaki, Constraints on Earth-mass primordial black holes from OGLE 5-year microlensing events, Phys. Rev. D99 (2019), no. 8 083503, [arXiv:1901.07120].
- [47] M. Ricotti, J. P. Ostriker, and K. J. Mack, Effect of Primordial Black Holes on the Cosmic Microwave Background and Cosmological Parameter Estimates, Astrophys. J. 680 (2008) 829, [arXiv:0709.0524].
- [48] D. Aloni, K. Blum, and R. Flauger, Cosmic microwave background constraints on primordial black hole dark matter, JCAP 05 (2017) 017, [arXiv:1612.06811].
- [49] V. Poulin, P. D. Serpico, F. Calore, S. Clesse, and K. Kohri, CMB bounds on disk-accreting massive primordial black holes, Phys. Rev. D96 (2017), no. 8 083524, [arXiv:1707.04206].
- [50] A. K. Saha and R. Laha, Sensitivities on non-spinning and spinning primordial black hole dark matter with global 21 cm troughs, arXiv:2112.10794.

- [51] S. Mittal, A. Ray, G. Kulkarni, and B. Dasgupta, Constraining primordial black holes as dark matter using the global 21-cm signal with X-ray heating and excess radio background, JCAP 03 (2022) 030, [arXiv:2107.02190].
- [52] K. Kohri, T. Sekiguchi, and S. Wang, Cosmological 21cm line observations to test scenarios of super-Eddington accretion on to black holes being seeds of high-redshifted supermassive black holes, arXiv:2201.05300.
- [53] G. Hasinger, Illuminating the dark ages: Cosmic backgrounds from accretion onto primordial black hole dark matter, JCAP 07 (2020) 022, [arXiv:2003.05150].
- [54] H. Tashiro and N. Sugiyama, The effect of primordial black holes on 21 cm fluctuations, Mon. Not. Roy. Astron. Soc. 435 (2013) 3001, [arXiv:1207.6405].
- [55] A. Hektor, G. Hütsi, L. Marzola, M. Raidal, V. Vaskonen, and H. Veermäe, Constraining Primordial Black Holes with the EDGES 21-cm Absorption Signal, Phys. Rev. D 98 (2018), no. 2 023503, [arXiv:1803.09697].
- [56] H. Kim, A constraint on light primordial black holes from the interstellar medium temperature, Mon. Not. Roy. Astron. Soc. 504 (2021), no. 4 5475–5484, [arXiv:2007.07739].
- [57] R. Laha, P. Lu, and V. Takhistov, Gas heating from spinning and non-spinning evaporating primordial black holes, Phys. Lett. B 820 (2021) 136459, [arXiv:2009.11837].
- [58] P. Montero-Camacho, X. Fang, G. Vasquez, M. Silva, and C. M. Hirata, *Revisiting constraints on asteroid-mass primordial black holes as dark matter candidates*, JCAP 08 (2019) 031, [arXiv:1906.05950].
- [59] R. Allahverdi et al., The First Three Seconds: a Review of Possible Expansion Histories of the Early Universe, arXiv:2006.16182.
- [60] N. Bhaumik and R. K. Jain, Primordial black holes dark matter from inflection point models of inflation and the effects of reheating, JCAP **01** (2020) 037, [arXiv:1907.04125].
- [61] J. Garcia-Bellido and E. Ruiz Morales, Primordial black holes from single field models of inflation, Phys. Dark Univ. 18 (2017) 47–54, [arXiv:1702.03901].
- [62] M. P. Hertzberg and M. Yamada, Primordial Black Holes from Polynomial Potentials in Single Field Inflation, Phys. Rev. D97 (2018), no. 8 083509, [arXiv:1712.09750].
- [63] G. Ballesteros and M. Taoso, Primordial black hole dark matter from single field inflation, Phys. Rev. D97 (2018), no. 2 023501, [arXiv:1709.05565].
- [64] H. Ragavendra, P. Saha, L. Sriramkumar, and J. Silk, *PBHs and secondary GWs from ultra* slow roll and punctuated inflation, arXiv:2008.12202.
- [65] S. S. Mishra and V. Sahni, Primordial Black Holes from a tiny bump/dip in the Inflaton potential, JCAP 04 (2020) 007, [arXiv:1911.00057].
- [66] R. Arya, Formation of Primordial Black Holes from Warm Inflation, JCAP 09 (2020) 042, [arXiv:1910.05238].
- [67] S. W. Hawking, I. G. Moss, and J. M. Stewart, Bubble Collisions in the Very Early Universe, Phys. Rev. D 26 (1982) 2681.
- [68] H. Kodama, M. Sasaki, and K. Sato, Abundance of Primordial Holes Produced by Cosmological First Order Phase Transition, Prog. Theor. Phys. 68 (1982) 1979.
- [69] K. Jedamzik and J. C. Niemeyer, Primordial black hole formation during first order phase transitions, Phys. Rev. D59 (1999) 124014, [astro-ph/9901293].
- [70] M. Lewicki and V. Vaskonen, On bubble collisions in strongly supercooled phase transitions, Phys. Dark Univ. 30 (2020) 100672, [arXiv:1912.00997].
- [71] M. Crawford and D. N. Schramm, Spontaneous Generation of Density Perturbations in the

Early Universe, Nature 298 (1982) 538-540.

- [72] I. G. Moss, Black hole formation from colliding bubbles, gr-qc/9405045.
- [73] B. Freivogel, G. T. Horowitz, and S. Shenker, Colliding with a crunching bubble, JHEP 05 (2007) 090, [hep-th/0703146].
- [74] M. C. Johnson, H. V. Peiris, and L. Lehner, Determining the outcome of cosmic bubble collisions in full General Relativity, Phys. Rev. D 85 (2012) 083516, [arXiv:1112.4487].
- [75] A. Kusenko, M. Sasaki, S. Sugiyama, M. Takada, V. Takhistov, and E. Vitagliano, Exploring Primordial Black Holes from the Multiverse with Optical Telescopes, Phys. Rev. Lett. 125 (2020) 181304, [arXiv:2001.09160].
- [76] S. W. Hawking, Black Holes From Cosmic Strings, Phys. Lett. B 231 (1989) 237–239.
- [77] A. Polnarev and R. Zembowicz, Formation of Primordial Black Holes by Cosmic Strings, Phys. Rev. D 43 (1991) 1106–1109.
- [78] J. H. MacGibbon, R. H. Brandenberger, and U. F. Wichoski, Limits on black hole formation from cosmic string loops, Phys. Rev. D 57 (1998) 2158–2165, [astro-ph/9707146].
- [79] S. G. Rubin, M. Y. Khlopov, and A. S. Sakharov, Primordial black holes from nonequilibrium second order phase transition, Grav. Cosmol. 6 (2000) 51–58, [hep-ph/0005271].
- [80] S. G. Rubin, A. S. Sakharov, and M. Y. Khlopov, The Formation of primary galactic nuclei during phase transitions in the early universe, J. Exp. Theor. Phys. 91 (2001) 921–929, [hep-ph/0106187].
- [81] A. Ashoorioon, A. Rostami, and J. T. Firouzjaee, Examining the end of inflation with primordial black holes mass distribution and gravitational waves, Phys. Rev. D 103 (2021) 123512, [arXiv:2012.02817].
- [82] R. Brandenberger, B. Cyr, and H. Jiao, Intermediate Mass Black Hole Seeds from Cosmic String Loops, arXiv:2103.14057.
- [83] E. Cotner and A. Kusenko, Primordial black holes from supersymmetry in the early universe, Phys. Rev. Lett. 119 (2017), no. 3 031103, [arXiv:1612.02529].
- [84] E. Cotner, A. Kusenko, M. Sasaki, and V. Takhistov, Analytic Description of Primordial Black Hole Formation from Scalar Field Fragmentation, JCAP 10 (2019) 077, [arXiv:1907.10613].
- [85] T. Suyama, T. Tanaka, B. Bassett, and H. Kudoh, Are black holes over-produced during preheating?, Phys. Rev. D71 (2005) 063507, [hep-ph/0410247].
- [86] T. Suyama, T. Tanaka, B. Bassett, and H. Kudoh, Black hole production in tachyonic preheating, JCAP 0604 (2006) 001, [hep-ph/0601108].
- [87] B. A. Bassett and S. Tsujikawa, Inflationary preheating and primordial black holes, Phys. Rev. D63 (2001) 123503, [hep-ph/0008328].
- [88] R. Saito and J. Yokoyama, Gravitational wave background as a probe of the primordial black hole abundance, Phys. Rev. Lett. 102 (2009) 161101, [arXiv:0812.4339]. [Erratum: Phys.Rev.Lett. 107, 069901 (2011)].
- [89] G. Domènech, Scalar Induced Gravitational Waves Review, Universe 7 (2021), no. 11 398, [arXiv:2109.01398].
- [90] K. Kohri and T. Terada, Semianalytic calculation of gravitational wave spectrum nonlinearly induced from primordial curvature perturbations, Phys. Rev. D 97 (2018), no. 12 123532, [arXiv:1804.08577].
- [91] N. Bhaumik and R. K. Jain, Small scale induced gravitational waves from primordial black holes, a stringent lower mass bound, and the imprints of an early matter to radiation

transition, Phys. Rev. D 104 (2021), no. 2 023531, [arXiv:2009.10424].

- [92] G. Domènech, Induced gravitational waves in a general cosmological background, Int. J. Mod. Phys. D 29 (2020), no. 03 2050028, [arXiv:1912.05583].
- [93] G. Domènech, S. Pi, and M. Sasaki, Induced gravitational waves as a probe of thermal history of the universe, JCAP 08 (2020) 017, [arXiv:2005.12314].
- [94] K. Inomata, K. Kohri, T. Nakama, and T. Terada, Enhancement of Gravitational Waves Induced by Scalar Perturbations due to a Sudden Transition from an Early Matter Era to the Radiation Era, Phys. Rev. D 100 (2019), no. 4 043532, [arXiv:1904.12879].
- [95] K. Inomata, K. Kohri, T. Nakama, and T. Terada, Gravitational Waves Induced by Scalar Perturbations during a Gradual Transition from an Early Matter Era to the Radiation Era, JCAP 10 (2019) 071, [arXiv:1904.12878].
- [96] K. Inomata, M. Kawasaki, K. Mukaida, T. Terada, and T. T. Yanagida, Gravitational Wave Production right after a Primordial Black Hole Evaporation, Phys. Rev. D 101 (2020), no. 12 123533, [arXiv:2003.10455].
- [97] T. Papanikolaou, V. Vennin, and D. Langlois, Gravitational waves from a universe filled with primordial black holes, JCAP 03 (2021) 053, [arXiv:2010.11573].
- [98] G. Domènech, C. Lin, and M. Sasaki, Erratum: Gravitational wave constraints on the primordial black hole dominated early universe, JCAP 11 (2021) E01, [arXiv:2012.08151].
- [99] G. Domènech, V. Takhistov, and M. Sasaki, Exploring evaporating primordial black holes with gravitational waves, Phys. Lett. B 823 (2021) 136722, [arXiv:2105.06816].
- [100] H. Assadullahi and D. Wands, Gravitational waves from an early matter era, Phys. Rev. D 79 (2009) 083511, [arXiv:0901.0989].
- [101] J. A. Peacock, Cosmological Physics. Cambridge University Press, 1998.
- [102] S. W. Hawking, Particle Creation by Black Holes, Commun. Math. Phys. 43 (1975) 199–220.
 [Erratum: Commun.Math.Phys. 46, 206 (1976)].
- [103] J. H. MacGibbon, Quark and gluon jet emission from primordial black holes. 2. The Lifetime emission, Phys. Rev. D 44 (1991) 376–392.
- [104] Super-Kamiokande Collaboration, K. Abe et al., Search for proton decay via $p \to e^+\pi^0$ and $p \to \mu^+\pi^0$ in 0.31 megaton-years exposure of the Super-Kamiokande water Cherenkov detector, Phys. Rev. D 95 (2017), no. 1 012004, [arXiv:1610.03597].
- [105] L. Morrison, S. Profumo, and Y. Yu, Melanopogenesis: Dark Matter of (almost) any Mass and Baryonic Matter from the Evaporation of Primordial Black Holes weighing a Ton (or less), JCAP 05 (2019) 005, [arXiv:1812.10606].
- [106] G. Domènech, C. Lin, and M. Sasaki, Gravitational wave constraints on the primordial black hole dominated early universe, Journal of Cosmology and Astroparticle Physics 2021 (apr, 2021) 062.
- [107] Planck Collaboration, Y. Akrami et al., Planck 2018 results. X. Constraints on inflation, Astron. Astrophys. 641 (2020) A10, [arXiv:1807.06211].
- [108] N. Bartolo, V. De Luca, G. Franciolini, M. Peloso, D. Racco, and A. Riotto, *Testing primordial black holes as dark matter with LISA*, *Phys. Rev. D* 99 (2019), no. 10 103521, [arXiv:1810.12224].
- [109] J. R. Espinosa, D. Racco, and A. Riotto, A Cosmological Signature of the SM Higgs Instability: Gravitational Waves, JCAP 09 (2018) 012, [arXiv:1804.07732].
- [110] J. M. Bardeen, Gauge Invariant Cosmological Perturbations, Phys. Rev. D 22 (1980) 1882–1905.

- [111] S. Matarrese, S. Mollerach, and M. Bruni, Second order perturbations of the Einstein-de Sitter universe, Phys. Rev. D 58 (1998) 043504, [astro-ph/9707278].
- [112] K. N. Ananda, C. Clarkson, and D. Wands, The Cosmological gravitational wave background from primordial density perturbations, Phys. Rev. D 75 (2007) 123518, [gr-qc/0612013].
- [113] D. Baumann, P. J. Steinhardt, K. Takahashi, and K. Ichiki, Gravitational Wave Spectrum Induced by Primordial Scalar Perturbations, Phys. Rev. D 76 (2007) 084019, [hep-th/0703290].
- [114] E. Thrane and J. D. Romano, Sensitivity curves for searches for gravitational-wave backgrounds, Phys. Rev. D 88 (2013), no. 12 124032, [arXiv:1310.5300].
- [115] LIGO Scientific Collaboration, J. Aasi et al., Advanced LIGO, Class. Quant. Grav. 32 (2015) 074001, [arXiv:1411.4547].
- [116] LIGO Scientific, Virgo Collaboration, B. P. Abbott et al., GW150914: Implications for the stochastic gravitational wave background from binary black holes, Phys. Rev. Lett. 116 (2016), no. 13 131102, [arXiv:1602.03847].
- [117] G. Janssen et al., Gravitational wave astronomy with the SKA, PoS AASKA14 (2015) 037, [arXiv:1501.00127].
- [118] N. Bartolo et al., Science with the space-based interferometer LISA. IV: Probing inflation with gravitational waves, JCAP 12 (2016) 026, [arXiv:1610.06481].
- [119] P. Auclair et al., Cosmology with the Laser Interferometer Space Antenna, arXiv: 2204.05434.
- [120] L. Badurina, O. Buchmueller, J. Ellis, M. Lewicki, C. McCabe, and V. Vaskonen, Prospective sensitivities of atom interferometers to gravitational waves and ultralight dark matter, Phil. Trans. A. Math. Phys. Eng. Sci. 380 (2021), no. 2216 20210060, [arXiv:2108.02468].
- [121] AEDGE Collaboration, Y. A. El-Neaj et al., AEDGE: Atomic Experiment for Dark Matter and Gravity Exploration in Space, EPJ Quant. Technol. 7 (2020) 6, [arXiv:1908.00802].
- [122] L. Badurina et al., AION: An Atom Interferometer Observatory and Network, JCAP 05 (2020) 011, [arXiv:1911.11755].
- [123] P. W. Graham, J. M. Hogan, M. A. Kasevich, and S. Rajendran, Resonant mode for gravitational wave detectors based on atom interferometry, Phys. Rev. D 94 (2016), no. 10 104022, [arXiv:1606.01860].
- [124] MAGIS Collaboration, P. W. Graham, J. M. Hogan, M. A. Kasevich, S. Rajendran, and R. W. Romani, *Mid-band gravitational wave detection with precision atomic sensors*, arXiv:1711.02225.
- [125] M. Punturo et al., The Einstein Telescope: A third-generation gravitational wave observatory, Class. Quant. Grav. 27 (2010) 194002.
- [126] S. Hild et al., Sensitivity Studies for Third-Generation Gravitational Wave Observatories, Class. Quant. Grav. 28 (2011) 094013, [arXiv:1012.0908].
- [127] K. Yagi and N. Seto, Detector configuration of DECIGO/BBO and identification of cosmological neutron-star binaries, Phys. Rev. D 83 (2011) 044011, [arXiv:1101.3940].
 [Erratum: Phys.Rev.D 95, 109901 (2017)].
- [128] J. Crowder and N. J. Cornish, Beyond LISA: Exploring future gravitational wave missions, Phys. Rev. D 72 (2005) 083005, [gr-qc/0506015].
- [129] A. Sesana et al., Unveiling the gravitational universe at μ-Hz frequencies, Exper. Astron. 51 (2021), no. 3 1333–1383, [arXiv:1908.11391].
- [130] J. Garcia-Bellido, H. Murayama, and G. White, Exploring the early Universe with Gaia and Theia, JCAP 12 (2021), no. 12 023, [arXiv:2104.04778].

- [131] NANOGrav Collaboration, Z. Arzoumanian et al., The NANOGrav 12.5 yr Data Set: Search for an Isotropic Stochastic Gravitational-wave Background, Astrophys. J. Lett. 905 (2020), no. 2 L34, [arXiv:2009.04496].
- [132] B. Goncharov et al., On the Evidence for a Common-spectrum Process in the Search for the Nanohertz Gravitational-wave Background with the Parkes Pulsar Timing Array, Astrophys. J. Lett. 917 (2021), no. 2 L19, [arXiv:2107.12112].
- [133] S. Chen et al., Common-red-signal analysis with 24-yr high-precision timing of the European Pulsar Timing Array: inferences in the stochastic gravitational-wave background search, Mon. Not. Roy. Astron. Soc. 508 (2021), no. 4 4970–4993, [arXiv:2110.13184].
- [134] J. Antoniadis et al., The International Pulsar Timing Array second data release: Search for an isotropic gravitational wave background, Mon. Not. Roy. Astron. Soc. 510 (2022), no. 4 4873–4887, [arXiv:2201.03980].
- [135] M. Lewicki and V. Vaskonen, Impact of LIGO-Virgo binaries on gravitational wave background searches, arXiv:2111.05847.
- [136] S. Henrot-Versille et al., Improved constraint on the primordial gravitational-wave density using recent cosmological data and its impact on cosmic string models, Class. Quant. Grav. 32 (2015), no. 4 045003, [arXiv:1408.5299].
- [137] T. L. Smith, E. Pierpaoli, and M. Kamionkowski, A new cosmic microwave background constraint to primordial gravitational waves, Phys. Rev. Lett. 97 (2006) 021301, [astro-ph/0603144].
- [138] C. Caprini and D. G. Figueroa, Cosmological Backgrounds of Gravitational Waves, Class. Quant. Grav. 35 (2018), no. 16 163001, [arXiv:1801.04268].
- [139] G. White, L. Pearce, D. Vagie, and A. Kusenko, Detectable Gravitational Wave Signals from Affleck-Dine Baryogenesis, Phys. Rev. Lett. 127 (2021), no. 18 181601, [arXiv:2105.11655].
- [140] G. Franciolini, A. Maharana, and F. Muia, The Hunt for Light Primordial Black Hole Dark Matter with Ultra-High-Frequency Gravitational Waves, arXiv:2205.02153.
- [141] N. Aggarwal, G. P. Winstone, M. Teo, M. Baryakhtar, S. L. Larson, V. Kalogera, and A. A. Geraci, Searching for New Physics with a Levitated-Sensor-Based Gravitational-Wave Detector, Phys. Rev. Lett. 128 (2022), no. 11 111101, [arXiv:2010.13157].