A multi-messenger study of the blazar PKS 0735+178: a new major neutrino source candidate

N. Sahakyan, 1,2,3 * P. Giommi^{4,5,6}, P. Padovani^{7,8}, M. Petropoulou⁹†, D. Bégué¹⁰, B. Boccardi¹¹, S. Gasparyan¹

- ¹ICRANet-Armenia, Marshall Baghramian Avenue 24a, Yerevan 0019, Armenia
- ²ICRANet, P.zza della Repubblica 10, 65122 Pescara, Italy
- ³ICRA, Dipartimento di Fisica, Sapienza Università di Roma, P.le Aldo Moro 5, 00185 Rome, Italy
- ⁴Center for Astro, Particle and Planetary Physics (CAP3), New York University Abu Dhabi, PO Box 129188 Abu Dhabi, United Arab Emirates
- ⁵Institute for Advanced Study, Technische Universität München, Lichtenbergstrasse 2a, D-85748 Garching bei München, Germany
- ⁶Associated to Italian Space Agency, ASI, via del Politecnico snc, 00133 Roma, Italy
- ⁷ European Southern Observatory, Karl-Schwarzschild-Str. 2, D-85748 Garching bei München, Germany
- ⁸Associated to INAF Osservatorio di Astrofisica e Scienza dello Spazio, Via Piero Gobetti 93/3, I-40129 Bologna, Italy
- ⁹Department of Physics, National and Kapodistrian University of Athens, University Campus Zografos, GR 15783, Athens, Greece
- 10 Bar Ilan University, Ramat Gan, Israel
- ¹¹Max-Planck-Institut für Radioastronomie, Auf dem Hügel 69, 53121 Bonn, Germany

Accepted XXX. Received YYY; in original form ZZZ

ABSTRACT

The blazar PKS 0735+178 is possibly associated with multiple neutrino events observed by the IceCube, Baikal, Baksan, and KM3NeT neutrino telescopes while it was flaring in the γ -ray, X-ray, ultraviolet and optical bands. We present a detailed study of this peculiar blazar to investigate the temporal and spectral changes in the multi-wavelength emission when the neutrino events were observed. The analysis of Swift-XRT snapshots reveal a flux variability of more than a factor 2 in about 5×10^3 seconds during the observation on December 17, 2021. In the γ -ray band, the source was in its historical highest flux level at the time of the arrival of the neutrinos. The observational comparison between PKS 0735+178 and other neutrino source candidates, such as TXS 0506+056, PKS 1424+240, and GB6 J1542+6129, shows that all these sources share similar spectral energy distributions, very high radio and γ -ray powers, and parsec scale jet properties. Moreover, we present strong supporting evidence for PKS 0735+178 to be, like all the others, a masquerading BL Lac. We perform comprehensive modelling of the multiwavelength emission from PKS 0735+178 within one-zone lepto-hadronic models considering both internal and external photon fields and estimate the expected accompanying neutrino flux. The most optimistic scenario invokes a jet with luminosity close to the Eddington value and the interactions of \sim PeV protons with an external UV photon field. This scenario predicts \sim 0.067 muon and antimuon neutrinos over the observed 3-week flare. Our results are consistent with the detection of one very-high-energy neutrino like IceCube-211208A.

Key words: neutrinos – gamma-rays: galaxies – X-rays: galaxies – radiation mechanisms: non-thermal

1 INTRODUCTION

The discovery of a flux of very high-energy (VHE; > 100 GeV) neutrinos of astrophysical origin by the IceCube South Pole observatory¹ (Aartsen et al. 2013, 2020) and the first reliable association of IceCube neutrinos with a cosmic source, the blazars TXS 0506+056 (e.g., IceCube Collaboration 2018; Padovani et al. 2018), paved the way for the beginning of (extra-galactic) neutrino astronomy. Recent works reporting hints, at various level of significance, of several other possible associations between IceCube neutrinos and blazars have been published (e.g., Aartsen et al. 2020; Plavin et al. 2020; Giommi et al. 2020b; IceCube Collaboration 2021a) strengthening

* E-mail: narek@icra.it

the connection between VHE neutrinos and blazars (see Giommi & Padovani 2021, for a recent review).

Blazars, a rare type of powerful Active Galactic Nuclei (AGN, Padovani et al. 2017) with a relativistic jet pointing at the Earth (Urry & Padovani 1995), are known to be efficient and powerful cosmic accelerators, and for this reason have long been considered potential sources of astrophysical neutrinos (e.g. Stecker et al. 1991; Mannheim 1993; Halzen & Zas 1997; Murase & Stecker 2022). Blazars are sub-classified depending on their optical spectrum and on their radio to X-ray Spectral Energy Distribution (SED): sources showing broad emission lines are called Flat-Spectrum Radio Quasars (FSRQs), while sources with featureless optical spectrum, or displaying very weak emission lines, are called BL Lacs (e.g. Falomo et al. 2014); the SED classification originally divides blazars into low- (LBLs), intermediate- (IBLs) and high-energy (HBLs) peaked sources (Padovani & Giommi 1995) or LSP, ISP and HSP (Abdo et al. 2010). These definitions have recently been refined into LBLs

[†] Mercator Fellow

https://icecube.wisc.edu/

and intermediate-high-energy-peaked objects (IHBLs) depending on whether the peak frequency of the radio to X-ray SED (ν_{peak}) is located below or above $\sim 10^{13.5}$ Hz (Giommi & Padovani 2021).

The IHBL object PKS 0735+178 is one of the brightest BL Lac objects in the sky. With a flux density of 2.3 Jy at 1.4 GHz in the NRAO VLA Sky Survey (NVSS; Condon et al. 1998), this source is the fifth radio brightest BL Lac in the Roma-BZCat catalogue, 5th edition (Massaro et al. 2015). In the early 1990's, the radio flux density of PKS 0735+178 rose to the level of ~ 5 Jy at 4.8 and 8 GHz (Britzen et al. 2010) placing it among the brightest blazars of all types. PKS 0735+178 is also a bright source in the high energy (HE; > 100 MEV) γ -ray band, with an average flux that is ranked no. 19 among the nearly 1,500 IHBL blazars included in the Fermi 4LAC-DR2 (Lott et al. 2020) catalogue. The optical spectrum of PKS 0735+178 is completely featureless and for this reason a precise redshift has not been measured yet. By detecting a strong absorption feature a lower limit of $z \ge 0.424$ was provided by Carswell et al. (1974) (see also Falomo & Ulrich 2000 and Rector & Stocke 2001). The tentative detection of the host galaxy (Nilsson et al. 2012) also implies a limit of $z = 0.45 \pm 0.06$. A value of $z \sim 0.65$ has been recently proposed by Falomo et al. (2021) assuming that this source is a member of a group of faint galaxies detected close to its position. Even assuming z = 0.424, the corresponding radio and γ -ray luminosity are among the largest known in this type of sources, i.e. $L_R \sim 10^{27} \text{ W Hz}^{-1}$, L_γ $\sim 10^{47} \text{ erg s}^{-1}$.

In this paper we present a multi-messenger study of PKS 0735+178, which, in early December 2021, was found to be in spatial coincidence with multiple neutrino events by the IceCube (IceCube Collaboration 2021c), Baikal (Dzhilkibaev et al. 2021), Baksan (Petkov et al. 2021), and KM3NeT (Filippini et al. 2022) neutrino telescopes while it was going through its largest flare ever observed in the optical, UV, soft X-ray and γ -ray bands. This remarkable combination of events and multi-wavelength coverage makes PKS 0735+178 one of the best candidate neutrino sources discovered so far.

The paper is structured as follows. Section 2 presents the available multi-messenger data and the multiwavelength data analyzed in this study. The multiwavelength light curve and SED of PKS 0735+178 are discussed in Section 3. In Section 4 a comparison between PKS 0735+178 and other candidate neutrino sources is presented. In Section 5 the origin of the multiwavelength emission is investigated within one-zone lepto-hadronic models, and the discussion and conclusion are given in Section 6. Throughout the paper, the following cosmological constants are adopted: $\Omega_M = 0.286$ and $H_0 = 69.3 \ \mathrm{km \ s^{-1}}$.

2 MULTI-MESSENGER DATA

The detection of IceCube-211208A, Baikal, and Baksan neutrinos triggered a number of multi-frequency observations that found the source in a flaring state in various energy bands. The announcement of these early results via several astronomical telegrams (Savchenko et al. 2021; Kadler et al. 2021; Haemmerich et al. 2021; Feng et al. 2021; Lindfors et al. 2021; Petkov et al. 2021; Carrasco et al. 2021) was followed by other observations resulting in the rapid accumulation of a rich multi-frequency data set. In this section we consider all the data that is currently public as well as the results of the analysis of proprietary data that have been published so far.

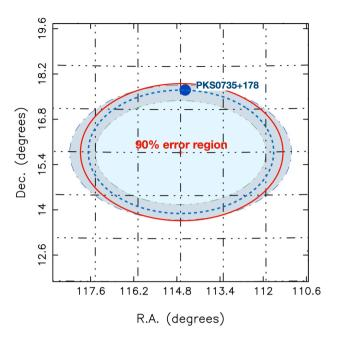


Figure 1. The region around the localization area of IceCube-211208A. The position of PKS 0735+178 is a few arcminutes north of the 90 percent error region (light blue area), but within the areas expanded to take into account possible IceCube systematics, according to the estimations of Giommi et al. (2020b, darker blue area), Plavin et al. (2020, red line), and Hovatta et al. (2021, blue dashed line).

2.1 Neutrinos from PKS 0735+178

The position of PKS 0735+178 is slightly outside the ~ 13 square degree 90 percent localization error (statistics only) of IceCube-211208A (IceCube Collaboration 2021c), a track-like event with estimated energy of 172 TeV, and within the larger (5.5 degree, 50 percent containment) error region of one cascade Baikal neutrino with estimated energy of 43 TeV, and a chance coincidence probability of 2.85 sigma, detected 3.95 hours after the IceCube event (Dzhilkibaev et al. 2021). The source was also reported to be in the error region of a GeV neutrino detected 4 days before by the Baksan Underground Scintillation Telescope, with a random coincidence probability of ~ 3 sigma (Petkov et al. 2021). A follow up analysis of KM3NeT undersea neutrino detectors (Filippini et al. 2022) revealed the detection, on Dec 15, 2021, of an additional neutrino with an estimated energy of ~ 18 TeV and a p-value of the association with PKS 0735+178 of 0.14.

Although PKS 0735+178 is located somewhat outside the 90 percent error region of IceCube-211208A this does not preclude a real association since a modest offset is consistent both with the possible existence of a small IceCube systematic error (Plavin et al. 2020; Lagunas Gualda et al. 2021; Hovatta et al. 2021) and with the obvious consideration that 10 percent of the real counterparts are expected to be outside the 90 percent error regions. In fact, the maximum signal for neutrino-blazar correlation in the work of Giommi et al. (2020b) was obtained by considering the 90 percent error region expanded by a factor 1.3. Following a different approach Plavin et al. (2020) estimated a systematic error of 0.5 degrees to be added linearly to the size of the IceCube error regions, while Hovatta et al. (2021) estimated that the systematic uncertainty is about 1.0 degree to be added in quadrature. Figure 1 shows that PKS 0735+178 is indeed inside in the error region of IceCube-211208A when expanded to take into account systematic effects. A recent similar example is NGC1068, the AGN corresponding to the brightest excess in the 10 year IceCube neutrino sample (Aartsen et al. 2020), which is also located outside the nominal 90 per cent error region of the track-like neutrino IceCube-211116A (IceCube Collaboration 2021b) but within the expanded area that takes into account systematic uncertainties, estimated according to the three methods mentioned above. PKS 0735+178 might be the first source to be possibly associated to multiple neutrino events detected almost simultaneously by different telescopes.

2.2 Fermi-LAT data

The publicly available Fermi Large Area Telescope (LAT) data accumulated in the period from 2008 August 04 to 2022 February 15 have been analyzed using Fermi ScienceTools (1.2.1) and the P8R3_ SOURCE V3 instrument response function. The 100 MeV-300 GeV PASS8 "Source" class events with a higher probability of being photons (evclass = 128, evtype=3) were extracted from a 12° region of interest (ROI) centered on the location of PKS 0735+178 [(R.A., decl.)=(114.54, 17.71)]. The events are binned within a $16.9^{\circ} \times 16.9^{\circ}$ square region into $0.1^{\circ} \times 0.1^{\circ}$ pixels and into 37 equal logarithmically spaced energy bins. The model file was created based on Fermi-LAT fourth source catalog (4FGL-DR2) where all sources within ROI+5 from the position of PKS 0735+178 as well as the Galactic (gll_iem_ v07) and the isotropic (iso_P8R3_SOURCE_V3) diffuse emission components are included. The binned likelihood analysis is applied to the entire data set using the gtlike tool. The variation of gammaray flux was investigated by computing an adaptively binned light curve using the algorithm from Lott et al. (2012). In this method, the overall period is divided into unequal time intervals with a constant uncertainty (20% in this case) in each period.

2.3 Swift XRT and UVOT

The Neil Geherels Swift Observatory (Gehrels et al. 2004) observed PKS 0735+178 27 times, 9 of which are after the arrival of IceCube-211208A. We analysed all the X-ray data from the X-Ray Telescope (XRT) using Swift_xrtproc, a tool developed within the Open Universe initiative (Giommi et al. 2020a) that automatically performs a complete data reduction using the HEAsoftV6.29 software and generates high-level data products (assuming power law and log parabola spectral models and Galactic absorption), spectral and imaging analysis results, using the XSPEC V12.12.0 and XIMAGE V4.5.1 packages. Both data collected in single snapshots and over entire XRT observations² are processed – see Giommi et al. (2021) for details. The results of our analysis are summarised in Table 1 where column 1 gives the Modified Julian Day (MJD) of the observation, column 2 gives the power law (photon) spectral index, columns 3, gives the count rate, and columns 4 and 5 give the vf(v) flux at the energies of 1.0 and 4.5 keV respectively, demonstrating that most of the variability was confined to low energies. Since the source was sufficiently bright to be detected in short exposures, for observations executed after IceCube-211208A we also list the results of the analysis of each snapshot.

PKS 0735+178 was observed by the Swift Ultraviolet/Optical Telescope (UVOT) simultaneous with XRT. All the single observations were analyzed by the standard approach using HEASOFT v6.29. The source counts were extracted from a region of 5 arcsec

Table 1. Summary of Swift XRT observations of PKS 0735+178 after the detection of IceCube-211208A.

MJD	Power law	Count	$\nu f(\nu)$ flux	$\nu f(\nu)$ flux
	index	rate ^(a)	1 keV ^(b)	4.5 keV ^(b)
(1)	(2)	(3)	(4)	(5)
59558.38634 ^(c)	2.8 ± 0.1	221.6 ± 16.	26.5 ± 1.9	6.0 ± 1.6
59558.41761	2.6 ± 0.1	246.5 ± 13 .	29.6 ± 1.5	10.6 ± 1.7
59558.44985 ^(c)	2.5 ± 0.1	$282.9 \pm 22.$	33.5 ± 2.4	17.9 ± 3.6
59560.40404	2.5 ± 0.1	170.4 ± 15 .	18.3 ± 1.6	8.9 ± 2.2
59561.57316 ^(c)	2.6 ± 0.2	$67.8 \pm 9.$	7.4 ± 0.9	4.0 ± 1.4
59561.60169	2.5 ± 0.1	$95.3 \pm 8.$	9.9 ± 0.8	6.5 ± 1.3
59561.63469 ^(c)	2.5 ± 0.2	130.5 ± 14 .	13.6 ± 1.5	9.7 ± 2.4
59562.40249	2.5 ± 0.2	$112.2 \pm 12.$	13.3 ± 1.3	3.8 ± 1.3
59562.43230 ^(c)	2.5 ± 0.2	124.1 ± 14 .	14.3 ± 1.6	4.8 ± 1.7
59565.03193 ^(c)	2.8 ± 0.1	$293.5 \pm 20.$	32.4 ± 2.2	7.5 ± 1.9
59565.09922 ^(c)	2.7 ± 0.2	$209.0 \pm 22.$	22.6 ± 2.3	4.3 ± 1.8
59565.19582	2.7 ± 0.1	$255.6 \pm 11.$	27.9 ± 1.2	7.9 ± 1.2
59565.30356 ^(c)	2.7 ± 0.2	$372.8 \pm 34.$	41.7 ± 3.7	11.5 ± 3.5
59565.36080 ^(c)	2.5 ± 0.2	173.4 ± 18 .	18.6 ± 1.9	9.3 ± 2.6
59571.93520	2.3 ± 0.4	$53.0 \pm 11.$	5.5 ± 1.2	6.0 ± 2.7
59573.51501	1.8 ± 0.2	$59.0 \pm 8.$	5.7 ± 0.9	6.9 ± 2.0
59578.70018	1.7 ± 0.2	42.8 ± 6 .	4.4 ± 0.6	6.9 ± 1.7
59585.33808 ^(c)	2.2 ± 0.4	$27.4 \pm 7.$	3.7 ± 0.9	2.5 ± 1.5
59585.40473	1.8 ± 0.2	33.2 ± 5 .	4.0 ± 0.6	5.2 ± 1.5
59585.47193 ^(c)	1.6 ± 0.2	$38.2 \pm 8.$	4.3 ± 0.9	8.0 ± 2.6

⁽a) Units of counts/1,000 s, 0.3-10 keV; (b) Units of 10⁻¹³ erg cm⁻²s⁻¹

radius centered at the source and the background counts were extracted from a region of 10 arcsec centered away from the source. The source magnitudes were extracted using *uvotsource* and were converted to fluxes using the conversion factors provided by Poole et al. (2008). Then, extinction corrections were applied using the reddening coefficient E(B-V) from the Infrared Science Archive³.

2.4 Other X-ray data

NuSTAR performed two target of opportunity observations of PKS 0735+178, on December 11 and 13, 2021. Preliminary results by Feng et al. (2021) reported an approximately constant flux of $\sim 3 \times 10^{-12} \text{ erg cm}^{-2} \text{s}^{-1}$ in the 3-40 keV band and a photon index of $\Gamma \sim 1.7$, significantly harder than that seen by Swift-XRT. The difference between the XRT and NuSTAR spectral indices suggests that the latter detects the rising part of the high-energy component of the SED, while XRT probes the high-energy cutoff of the synchrotron spectrum. While the flux in the 3-40 keV band is almost constant, most, if not all, of the X-ray variability occurred approximately below 4.5 keV, as it is evident from the Swift data reported in Table 1. Differences in flux variability between softer and harder X-rays are expected if these are produced by particles of different energies and/or the maximum energy of the particle distribution (or the acceleration timescale) is varying with time (e.g. Mastichiadis & Moraitis 2008; Petropoulou 2014).

Historically, PKS 0735+178 was detected as an X-ray source multiple times with the Einstein IPC in 1979, 1980 and in 1981 (Madejski & Schwartz 1988), with the EXOSAT CMA in 1983 (Giommi et al.

² A snapshot is the time interval spent continuously observing a target. A Swift-XRT observation is composed of one or more snapshots.

⁽c) Single snapshot (red points in panels 2 and 3 of Fig. 3).

http://irsa.ipac.caltech.edu/applications/DUST/

1990), and by the ROSAT satellite both during the RASS survey in 1990 (Voges et al. 1999), and in a pointed observation in 1992 (White et al. 2000). More recently PKS 0735+178 has been detected four times by SRG/ eROSITA (Predehl et al. 2021) during the on-going X-ray sky surveys (Haemmerich et al. 2021). In all cases the estimated flux, converted to 1 keV $\nu f(\nu)$ units was lower than or about $5 \times 10^{-13} \text{ erg cm}^{-2} \text{s}^{-1}$.

2.5 Other observations

PKS 0735+178 is included in historical catalogues of infrared (IRAS) and γ -ray (EGRET) sources. IRAS fluxes are much higher than other archival infrared data, while the EGRET flux is similar to that observed during the flare simultaneous with the neutrinos arrival.

In the optical band PKS 0735+178 was reported to be active since November 2021 when it was detected with an R magnitude of 14.88 and 8.5 per cent linear polarisation (Savchenko et al. 2021). This level of polarisation is not particularly large among BL Lacs, as the optical light in LBLs can be 40 percent polarised (Impey & Tapia 1990). It is however close the highest level (≈ 10 percent) observed in X-ray selected BL Lacs, which are typically blazars of the IHBL type (Jannuzi et al. 1994). PKS 0735+178 has also been observed at near infrared frequencies after the IceCube announcement. The results of a number of observations, showing a decreasing flux in the days immediately after IceCube-211208A has been reported by Lindfors et al. (2021) and Carrasco et al. (2021). In the radio band the source showed a slow but constant brightening months before the neutrino detections, nearly doubling its 37 GHz flux density from 0.6 Jy in January 2021 to 1.1 Jy at the time of IceCube-211208A. The observations on 08 December 2021 show that the flux density between 14 and 44 GHz was ~ 1 Jy (Kadler et al. 2021).

3 MULTI-FREQUENCY LIGHTCURVE AND SED OF PKS 0735+178

The multi-wavelength light curve of PKS 0735+178 from 2008 to 2022 is shown in Fig. 2. The Fermi-LAT γ-ray light curve of PKS 0735+178, constructed with photons of energy larger than the optimal value of 300.5 MeV using the adaptive-binning method of Lott et al. (2012), is shown in Fig. 2 (top panel). The soft X-ray lightcurve constructed from the analysis of Swift-XRT data, and the optical/UV lightcurve assembled using ASAS-SN (downloaded from the ASAS-SN Sky Patrol web site, Kochanek et al. 2017) and Swift-UVOT data are shown in middle and lower panels of Fig. 2. For a comparison the data from eROSITA observations of PKS 0735+178 scaled to 0.5-2.0 keV range are shown with green points in the middle panel of Fig. 2. The flux in all the bands considered shows a similar behaviour: the largest flare since the launch of the Fermi satellite in 2008 occurred at the time of IceCube-211208A, which is marked on the figure by a red vertical dashed line. Fig. 3 displays a composite multi-frequency lightcurve around the time of the neutrino arrival. The top panel shows that the γ -ray flux started increasing about three to five days before and peaked in correspondence of the neutrino arrival. A second flux increase reached an even higher maximum, with $F(E > 300.5 \text{ MeV}) = (1.89 \pm 0.41) \times 10^{-7} \text{ photon cm}^{-2} \text{ s}^{-1}, \text{ ap-}$ proximately 8 days later (on MJD 59564.21 \pm 0.83). About 10 days afterwards the flux approximately returned to the pre-flare level. A similar evolution is apparent in the 1 keV lightcurve from the Swift monitoring plotted in the second panel of Fig. 3. No significant variability is instead present at 4.5 keV (third panel), where the flux remains almost constant over all the observations after the neutrino arrival at a level somewhat higher than the historical flux. In the optical/UV band the flux started to increase several days before IceCube-211208A and was above 3.0×10^{-11} erg cm⁻¹ s⁻¹ around MJD 59558.42 (fourth panel of Fig. 3). The source remained active in the optical/UV band until MJD 59570 then returning to the pre-flare

The observations in the X-ray band on December 17, 2021 (MJD = 59565.19) resulted in the detection of fast variability of the soft X-ray flux between the third and the fifth XRT snapshot (red points in Fig.3 second panel). From Tab. 1, which lists the 1 keV and 4.5 keV vf(v) flux in each snapshot performed after IceCube-211208A, there is about a factor two change in the 1keV flux in about 5 ks.

The SED of PKS 0735+178, assembled with archival multifrequency data retrieved with the VOU-Blazar tool (Chang et al. 2020) (light blue points) and with the data collected during the December 2021 flare (other colours) is plotted in Fig. 4. The Swift-XRT ToO monitoring shows that at the time of IceCube-211208A the source was flaring in the soft X-ray band with a variable, mostly steep, spectral slope. Full details about the evolution of the SED of PKS 0735+178 in time is given in the SED animation available at youtu.be/ipGJhh which shows the changes of broadband emission components before, during and after IceCube-211208A event.

The simultaneous optical and UV measurements show that v_{peak} during the flare was definitively larger than $\sim 10^{15}$ Hz. Fitting the optical to X-ray data to a polynomial function gives $log(\nu_{peak})$ = 15.17 during the flare (red points in Fig. 4) and $\log(v_{\text{peak}}) = 14.13$ after the flare (dark blue points in Fig. 4), a value, this last, that is close to typical $v_{\rm peak}$ values observed in archival data. This range of v_{peak} values, the fairly large synchrotron peak flux (a few times 10^{-11} erg cm⁻²s⁻¹), the close to Jansky-level radio flux density, and the average γ -ray flux of $\sim 10^{-11} {\rm erg~cm}^{-2} {\rm s}^{-1}$ at 1 GeV, make the overall SED of PKS 0735+178 qualitatively similar to that of other likely IBL/HBL bright neutrino emitters, namely TXS 0506+056, PKS 1424+240 and GB6 J1542+6129 (although for the last two sources no multi-frequency observations close to the neutrino arrival are available and the presence of similar peak shifts cannot be tested, see Fig. 5 of this paper and Fig. 4 of Giommi & Padovani 2021). Sources with these characteristics only make about 10 percent of the entire blazar population (only 183, out of a total of 1,711 blazars with radio flux density larger than 200 mJy⁴ listed in current catalogs are of the IHBL type) and are intrinsically very rare, as there are only 18 such objects with radio flux density in excess of 1 Jy in the entire sky. This peculiarity, combined with the observational evidence that large peak frequency changes correlated to source intensity are frequent in IHBL blazars while are rarely observed in LBLs (Giommi & Padovani 2021) and with the results of Giommi et al. (2020b), who found a 3.23 σ excess of IHBLs, and no excess of LBLs, in a large sample of IceCube tracks, all point in the direction of IHBLs possibly being the only type of blazars related to neutrino emission. However, this is still only suggestive and more data is necessary to confirm the connection.

⁴ 200 mJy is an indicative intensity approximately equal to the 1.4GHz flux density of GB6 J1542+6129, the faintest of the sources considered in this comparison. It is also the intensity above which existing catalogs are reasonably complete and include a sufficient number of blazars of all types to allow an accurate estimate of their relative abundances.

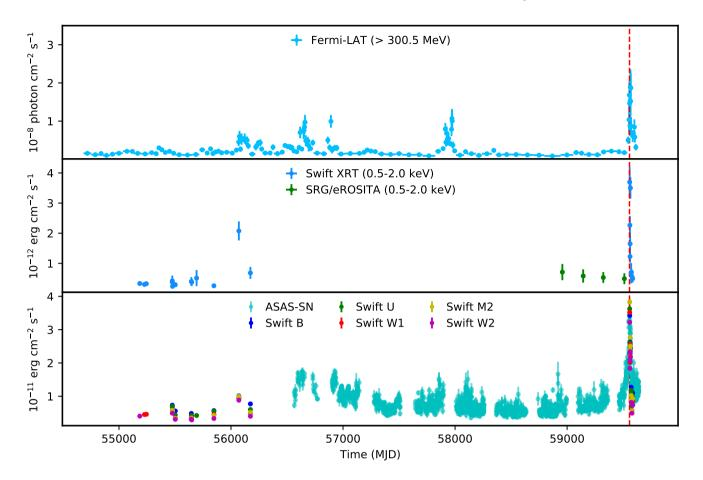


Figure 2. Top panel: Fermi-LAT long-term γ -ray lightcurve of PKS 0735+178 built with the adaptive-binning method. Middle and lower panels: X-ray and optical/UV lightcurve from ASAS-SN and Swift-UVOT data. The vertical line marks the time of the arrival of IceCube-211208A.

4 A COMPARISON BETWEEN PKS 0735+178, TXS 0506+056 AND OTHER CANDIDATE NEUTRINO SOURCES

4.1 PKS 0735+178 as a masquerading BL Lac

The evidence described above demonstrates that PKS 0735+178 can be considered one of the best candidate neutrino sources discovered so far. In this section we provide an observational comparison between PKS 0735+178 and TXS 0506+056, the other blazar so far considered as the most likely example of an association between astrophysical neutrinos and a cosmic source. Fig. 5 shows that the SEDs of the two sources are very similar, both in intensity and shape. The similarity is even more remarkable when considering the optical to γ -ray data collected during the two weeks following the arrival of the IceCube neutrinos (magenta and light blue points). In this period both sources show changing $v_{\rm peak}$ values $\sim 10^{15}$ Hz, and highly variable X-ray and γ -ray fluxes. Padovani et al. (2022b) showed that there are strong similarities between TXS 0506+056 and other neutrino source candidates, such as PKS 1424+240 and GB6 J1542+6129, which have been found to be located in correspondence of neutrino excesses in the IceCube 10-year sample (Aartsen et al. 2020; IceCube Collaboration 2021a). All these blazars not only possess nearly identical SEDs but also share other properties such as very high powers $(L_{\rm R} \stackrel{>}{_{\sim}} 10^{27} \, {\rm W \, Hz^{-1}}, L_{\gamma} \stackrel{>}{_{\sim}} 10^{47} \, {\rm erg \, s^{-1}})$, parsec scale properties (as estimated from very long baseline interferometry [VLBI] data: see Section 4.2), and the unusual characteristics of being masquerading BL Lacs.

Padovani et al. (2019) showed, in fact, that TXS 0506+056 was, despite appearances, not a blazar of the BL Lac type but instead a masquerading BL Lac, namely an FSRQ whose emission lines are swamped by a very bright, Doppler-boosted jet, unlike "real" BL Lacs, which are instead intrinsically weak-lined. This is extremely relevant for two reasons: (1) "real" BL Lacs and FSRQs belong to two very different physical classes, i.e., objects without and with high-excitation emission lines in their optical spectra, referred to as low-excitation (LEGs) and high-excitation galaxies (HEGs), respectively (e.g. Padovani et al. 2017, and references therein); (2) masquerading BL Lacs, being HEGs, benefit from several radiation fields external to the jet (i.e., the accretion disc, photons reprocessed in the broad-line region (BLR) or from the dusty torus), which, by providing more targets for the protons, might enhance neutrino production as compared to LEGs. Padovani et al. (2022a) found a fraction of masquerading BL Lacs > 24 per cent in the Giommi et al. (2020b)'s sample. Padovani et al. (2022b) have shown that both PKS 1424+240 and GB6 J1542+6129, two IHBLs recently associated by IceCube with a neutrino excess, were also masquerading BL Lacs. One might then ask if PKS 0735+178 is also a masquerading source. Padovani et al. (2019) and Padovani et al. (2022a), to which we refer the reader for more details, used the following four parameters for this classification, in decreasing order of relevance: (1) location on the radio power – O II emission line power, $P_{1.4\text{GHz}}$

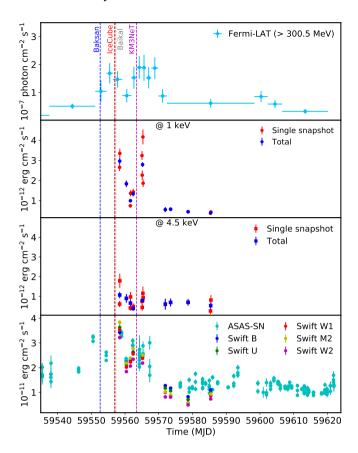


Figure 3. Multi-frequency light-curves near the time of detection of IceCube- 211208A .

 $-L_{\rm [O{\scriptstyle II}]}$, diagram, which defines the locus of jetted (radio-loud) quasars; (2) a radio power $P_{1.4 \rm GHz} > 10^{26} \rm \ W \ Hz^{-1}$, since HEGs become the dominant population in the radio sky above this value; (3) an Eddington ratio⁵ $L/L_{\rm Edd} \gtrsim 0.01$, which is typical of HEGs (e.g. Narayan & Yi 1994; Fanidakis et al. 2011; Padovani et al. 2017, and references therein); (4) a γ -ray Eddington ratio $L_{\gamma}/L_{\rm Edd} \gtrsim 0.1$. The latter two parameters obviously require an estimate of the black hole mass, $M_{\rm BH}$. We cannot use criteria (1) and (3) because the spectrum of PKS 0735+178 is featureless so we have no handle on its $L_{\text{[O\,II]}}$ (needed for criterion (1)) and the derivation of the thermal, accretionrelated bolometric luminosity (needed for criterion (3)) requires an estimate of the emission line powers, which is not available⁶. However, based on its NVSS radio flux density (2.3 Jy) and a radio spectral index ~ 0 we derive $P_{1.4\text{GHz}} > 10^{27} \text{ W Hz}^{-1}$ (since z > 0.424), i.e., well above the 10^{26} W Hz⁻¹ limit typical of HEGs (we stress that no LEGs can be as powerful as this). Although we do not have a direct estimate of $M_{\rm BH}$ it is well known that blazar host galaxies

are typical giant ellipticals (e.g. Padovani et al. 2022a), which translates into $M_{\rm BH} \sim 10^{8.8\pm0.4} M_{\odot}$ (where we give the 1σ dispersion: e.g. Labita et al. 2006). This implies $L_{\nu}/L_{\rm Edd} > 10^{-0.1\pm0.4}$, due to the lower limit on redshift, that is well above the 0.1 limit for HEGs even taking into account the dispersion on $M_{\rm BH}$. In short, two out of four parameters are consistent with a masquerading BL Lac classification, while the remaining two cannot be used because we lack the relative information. Therefore, following the analysis of Padovani et al. (2019, 2022a), we find that PKS 0735+178 should be classified as a masquerading BL Lac. We further stress that its L_{γ} , $P_{1.4\text{GHz}}$, and ν_{peak} values put PKS 0735+178 into a region of parameter space, which is *only* populated by masquerading BL Lacs (see Figs. 2 and 3 of Padovani et al. 2022a). Finally, we can also set a lower limit to the (hidden) BLR power by using the dividing line between "real" BL Lacs and FSRQs adopted by Ghisellini et al. (2011) of $L_{\rm BLR}/L_{\rm Edd} \sim 5 \times 10^{-4}$, which translates into $L_{\rm BLR} > 4 \times 10^{43}$

4.2 Radio properties of PKS 0735+178

Padovani et al. (2022b) noticed some peculiarities in the radio band of the previously discussed neutrino candidates, which may be relevant for the production of neutrinos and may be shared also by PKS 0735+178. These sources, in fact, being masquerading, are characterized by an accretion mode typical of powerful sources, and thus we would expect the production of jets with FSRQs-like radio properties. The jets in PKS 1424+240 and TXS 0506+056 were indeed found to be rather powerful based on their extended radio luminosity, which is within the Fanaroff & Riley (FR: Fanaroff & Riley 1974) II range (log $P_{\text{ext}} > 25.5 \,\text{WHz}^{-1}$ at 1.4 GHz). In PKS 0735+178, the extended radio power $P_{\text{ext}} = 7.5 \times 10^{24} - 2 \times 10^{25} \text{ WHz}^{-1}$, calculated assuming a spectral index $\alpha = 0.8$ and the 1.4 GHz extended flux density reported by Rector & Stocke (2001), approaches this same range. As in the other sources, however, this is not accompanied by the development of a clear FRII morphology. While noticing that the large scale morphology is difficult to define in blazars due to the strong projection effects, Padovani et al. (2022b) suggested that PKS 1424+240 and TXS 0506+056 may belong to the poorly populated class of FRI-HEG sources. As discussed by Perlman & Stocke (1994), the large scale radio morphology of PKS 0735+178 resembles that of an FRI as well.

A possible mismatch between the accretion mode and the radio properties was also shown to exist on VLBI scales. Indeed, the candidate neutrino sources are characterized by rather low apparent speeds $\beta_{\rm app} \equiv v_{\rm app}/c$ and core brightness temperatures $T_{\rm B}$, indicating modest values for the Doppler and Lorentz factors (δ_{VLBI} , $\Gamma_{VLBI} \lesssim 5$), as typically observed in HSP BL Lacs but not in FSRQs. Based on the results from the MOJAVE monitoring (Lister et al. 2019), the maximum jet proper motion observed in PKS 0735+178 translates into an apparent speed β_{app} varying between 6.7 and 9.7 for the adopted redshift range z = 0.424 - 0.65, while the median core brightness temperature is $T_{\rm B} = 2.6 - 3.2 \times 10^{11}$ K for the same range. Following the method adopted by Homan et al. (2021), we can use the information on β_{app} and T_B to infer the Doppler and Lorentz factors, obtaining $\delta_{VLBI} = 6.8 - 7.9$ and $\Gamma_{VLBI} = 6.8 - 10.0$, again for the assumed redshift range⁷. When looking at the ranges of maximum β_{app} (~ 10 – 30, e.g. Jorstad et al. 2017) and median core

⁵ The Eddington luminosity is $L_{\rm Edd} = 1.26 \times 10^{46} \ (M/10^8 {\rm M}_\odot)$ erg s⁻¹, where ${\rm M}_\odot$ is one solar mass.

⁶ Note that an estimation of upper limits on emission line powers requires that redshift is available, as only then one knows where the line wavelength should be and can therefore derive the maximum flux value in order for the line not be detected. However, by picking some redshift values > 0.424 the resulting upper limits on $L_{\rm [O\,II]}$ are consistent with a masquerading BL Lac classification. For example, if we assume z=0.65 (Section 1) then $L_{\rm [O\,II]}<10^{41.6}$ erg s⁻¹, while for the corresponding $P_{\rm 1.4GHz}$ value of $10^{27.4}$ W Hz⁻¹ it should be $10^{41.2}< L_{\rm [O\,II]}=10^{42.2}$ erg s⁻¹.

⁷ Homan et al. (2021) provide a lower limit on the median core brightness temperature of this source, $T_B = 2 \times 10^{11}$ K, calculated assuming z = 0.

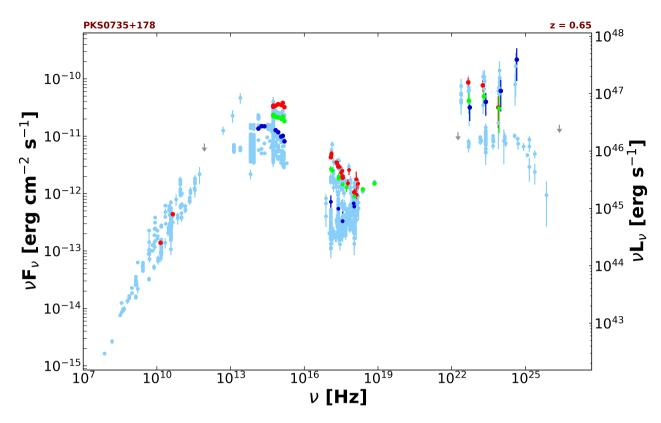


Figure 4. The SED of PKS 0735+178. Light blue points are archival data. Red and green points refer to the time of the first and the second Swift observation after IceCube-211208A. Dark blue points represent data collected at the end of the flare. Gray arrows represent upper limits.

 $T_{\rm B}$ ($\sim 10^{11}-10^{13}$ K, e.g. Homan et al. 2021) in γ -ray-detected FS-RQs, these values lie at the lower end of such ranges in the case of PKS 0735+178, and below them in the cases of PKS 1424+240 and TXS 0506+056. The same applies, then, to $\delta_{\rm VLBI}$ and $\Gamma_{\rm VLBI}$. The observed values are instead perfectly in line when considering, rather than the accretion mode, the spectral classifications of these jets as ISPs/HSPs, given the existence of a well-known anticorrelation between the maximum apparent speed in the jet and $\nu_{\rm peak}$ (Lister et al. 2019). Padovani et al. (2022b) speculated that the relatively rare combination of proton-loaded jets, possibly typical of high-excitation sources, and efficient particle acceleration processes, related to their relatively high $\nu_{\rm peak}$, might favour neutrino production in these sources (and not in FSRQs). We refer the reader to that paper for further details.

5 THEORETICAL MODELING

Motivated by the similarities of the SEDs of PKS 0735+178 and TXS 0506+056, illustrated in Fig. 5, we consider similar radiation models as those previously applied to the 2017 flare of TXS 0506+056. More specifically, we discuss three scenarios:

- (i) a proton-synchrotron model (hereinafter P-syn) in which the high energy (hereinafter HE) component is mostly produced by proton synchrotron (see e.g., Mücke & Protheroe 2001),
- (ii) a hybrid model in which the low and high energy peaks are explained by leptonic processes and the maximum proton luminosity is constrained by the radiation in the X-ray band from the secondaries produced by the Bethe-Heitler and photo-pion processes (Keivani

et al. 2018; Gao et al. 2019; Cerruti et al. 2019; Gasparyan et al. 2022), and

(iii) a hybrid model (hereinafter Hybrid-ext) where we also consider the presence of an external radiation field as target for proton-photon interactions and inverse Compton scattering by relativistic leptons (e.g., Keivani et al. 2018; Xue et al. 2019; Padovani et al. 2022a).

The code $SOPRANO^8$ (Gasparyan et al. 2022) is used to simulate the electromagnetic and neutrino emissions from PKS 0735+178. The code has been developed to study the time-dependent γ -ray and neutrino emission from relativistic sources such as blazars and gamma-ray bursts, taking into account all relevant radiative processes but synchrotron self-absorption. In this paper, the spectra are produced under the steady state approximation. Considering a characteristic escape time equal to the dynamical time scale for all particles, we numerically compute the final spectrum by evolving the kinetic equations for several dynamical time scales to guarantee that the steady state is achieved.

The emitting region is approximated by a sphere with a radius $R \leq \delta \ c \ t_{\rm var}/(1+z)$ inferred from the observed variability in the X-ray band $t_{\rm var} = 5 \times 10^3$ sec (see Sec. 3). The emitting region which moves with a bulk Lorentz factor $\Gamma \simeq \delta$, where δ is the Doppler factor, is seen in the direction close to the line of sight. We assume that both electrons and protons are injected in the radiating region continuously. The distribution function of the electrons and protons

⁸ https://www.amsdc.am/soprano/index.php

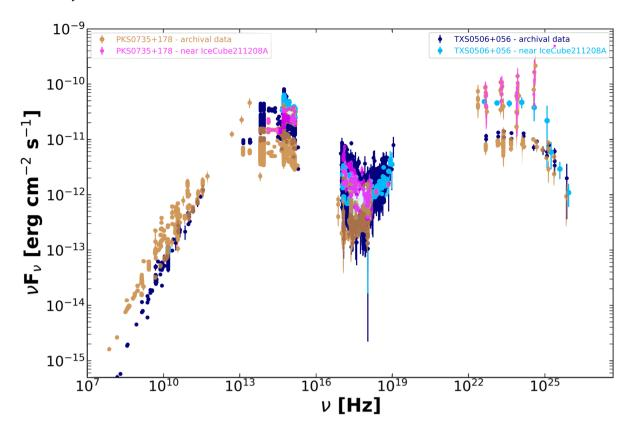


Figure 5. The SEDs of PKS 0735+178 and of TXS 0506+056 including archival data taken well before IceCube-211208A (light brown and dark blue points), and data collected within two weeks after the neutrino detection (magenta and light blue points respectively). The two distributions are remarkably similar both in shape and intensity, especially shortly after the arrival of the neutrino when the optical to γ -ray data largely overlap.

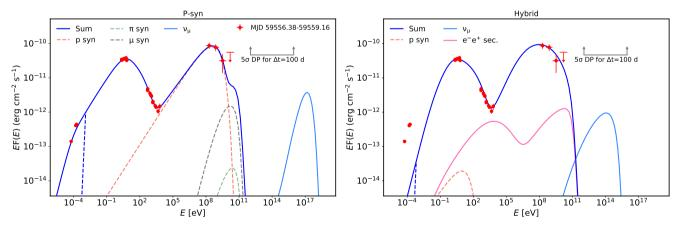


Figure 6. Broadband SED of PKS 0735+178 during the time of the arrival of IceCube-211208A modeled within P-syn (left panel) and hybrid (right panel) models. The solid blue line is the sum of all components taking into account γ -ray attenuation by EBL using the model of Domínguez et al. (2011) (for z=0.65). The blue dashed line shows the estimated spectrum with synchrotron self-absorption. The horizontal gray line corresponds to the 5σ (DP) for a flare duration of 100 days, assuming an E^{-2} neutrino spectrum (from IceCube Collaboration 2021a). For shorter duration flares the DP would move to the direction of the arrows.

at injection is assumed to be a power-law with exponential cutoff

$$Q_{i}'(\gamma_{i}) = \begin{cases} Q_{0,i}' \gamma_{i}^{-\alpha_{i}} \exp\left(-\frac{\gamma_{i}}{\gamma_{i,\text{cut}}}\right) & \gamma_{i,\text{min}} \leq \gamma_{i} \leq \gamma_{i,\text{max}}, \\ 0 & \text{otherwise,} \end{cases}$$
(1)

where i=e,p for electrons and protons respectively. We assume that the proton and electron injection functions share a same spectral index $\alpha_e = \alpha_p$ and for the protons we assume $\gamma_{p,\text{cut}} = \gamma_{p,\text{max}}$.

The particles are injected in the radiation zone with a luminosity $L_{\rm i,jet}=\pi\,R^2\Gamma^2cU_{\rm i}\,(i=e,p)$ and $U_{\rm i}$ is the co-moving energy density of each particle, defined from their distribution function at injection as $U_{\rm i}=m_{\rm i}c^2\int\gamma_{\rm i}\,Q_{\rm i}'(\gamma_{\rm i})d\gamma_{\rm i}$. Electrons and protons interact with a magnetic field of strength B such that the magnetic luminosity is $L_{\rm B,jet}=\pi R^2\delta^2cU_{\rm B}$. The electron synchrotron photons are target photons for the inverse Compton scattering, pair production, photo-pion and photo-pair production processes. VHE neutrinos are

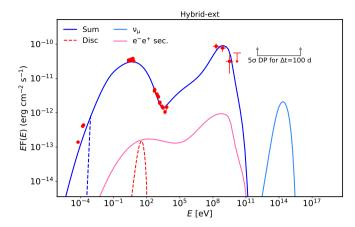


Figure 7. Same as in Fig. 6 but taking into account the BLR radiation field with a luminosity of $L_{\rm BLR} = 4 \times 10^{43} \ {\rm erg \ s^{-1}}$. The red dashed line is the black-body approximation to the disc emission.

produced through the decay of charged pions, while energetic photons can be produced via π^0 decay and inverse Compton scattering. Usually, the optical depth for HE photons (in the emitting region) to photon-photon pair production is larger than unity, hence an electromagnetic cascade is triggered, transferring energy to lower energy photons.

Since PKS 0735+178 is a masquerading BL Lac, we also consider the presence of the external radiation field provided by the BLR (see hybrid-ext scenario). We assume that the BLR is a spherical shell of a radius $R_{\rm BLR}=10^{17}L_{\rm BLR,44}^{0.5}$ cm (Ghisellini & Tavecchio 2008) and is characterized by a photon energy density $u_{\rm BLR}=L_{\rm BLR}/(4\pi R_{\rm BLR}^2c)$. Here, $L_{\rm BLR}$ is the BLR luminosity which is estimated to be > 4 × 10^{43} erg s⁻¹ (see Sec. 4). The comoving energy density is $\approx \Gamma^2 u_{\rm BLR}$ assuming that the emission region lies within the BLR (Ghisellini & Madau 1996). The energy spectrum of the BLR radiation is modelled as a black body with a peak in νF_{ν} units at $2\times 10^{15}\,\Gamma$ Hz and as measured in the comoving frame (Ghisellini & Tavecchio 2008). The HE γ -ray data considered here from Fermi-LAT observations (up to tens of GeV) are below the threshold energy for $\gamma - \gamma$ absorption, so these photons will escape the BLR.

Fig. 6 shows the results of our modelling for the P-syn and hybrid emission scenarios, whose parameters are given in Table 2. The blue solid line is the steady state photon spectrum considering all processes. Both our models can satisfactorily explain the data observed in optical/UV, X-ray and γ -ray bands. However when taking into account the synchrotron self-absorption process which produces $\nu F \nu \sim \nu^{7/2}$ spectrum at lower frequencies shown by dashed blue lines, the radio data cannot be explained. The emission in the radio band could be produced from low-energy electrons, which are perhaps located in more extended jet regions.

The P-syn and hybrid models applied herein require very different magnetic fields and initial injection spectra for both protons and electrons. For the same size of the emitting region, $R = 2.8 \times 10^{15}$ cm, and for the same Doppler boost, $\delta = 30^9$, the magnetic field is $B = 120 \,\text{G}$ in the P-syn model, while it is significantly smaller for the hybrid model with $B = 1.8 \,\text{G}$. This impacts the cut-off energy of the

Table 2. Parameter values used for the SED models in Figs. 6 and 7.

	P-syn	Hybrid	Hybrid-ext ^(a)
δ	30	30	30
$R (10^{15} \text{ cm})$	2.8	2.8	2.8
B (G)	120	1.8	5.9
$\gamma_{\rm e,min}$	300	1.4×10^{3}	1.4×10^{2}
Ye,cut	1.9×10^{3}	1.8×10^{4}	7×10^{3}
Ye,max	2×10^{6}	5×10^{4}	2.3×10^{4}
$lpha_{ m e}$	2.0	2.0	1.9
$\alpha_{\rm p} = \alpha_{\rm e}$	2.0	2.0	1.9
$\gamma_{ m p,min}$	1	1	1
$\gamma_{p,max}$	3.0×10^{8}	3.5×10^{5}	3.5×10^{5}
$L_{\rm e,jet} ({\rm erg \ s^{-1}})$	3.35×10^{44}	1.82×10^{45}	1.20×10^{45}
$L_{\rm B,jet}~({\rm erg~s^{-1}})$	3.81×10^{47}	8.57×10^{43}	9.20×10^{44}
$L_{\rm p,jet}~({\rm erg~s^{-1}})$	2.63×10^{47}	1.36×10^{50}	3.06×10^{47}

^(a) The radiation from the BLR is modelled as a grey body with a peak energy at 2×10^{15} Hz and a luminosity of $L_{\rm BLR} = 4 \times 10^{43}$ erg s⁻¹.

injected electrons: they should be accelerated up to $\gamma_{e,cut} = 1.4 \times 10^4$ $(E_{e,cut} = 7.2 \text{ GeV})$ in the hybrid model to properly explain both components in the SED, as compared to $\gamma_{e,cut} = 1.9 \times 10^3$ for the P-syn model. Although in both models the protons are injected with the same power-law index, different maximum energies of protons are required. In the P-syn model the proton distribution should extend up to $\gamma_{p,\text{max}} = 3.0 \times 10^8 \text{ (E}_{p,\text{max}} = 2.81 \times 10^{17} \text{ eV})$ to explain the HE peak¹⁰. The proton synchrotron component is shown by the red line in Fig. 6 left panel. In this case, the muon and pion synchrotron emission, displayed by the grey and green dashed lines in Fig. 6 left panel, contributes only in the VHE γ -ray band. This is similar to the model discussed for Mrk 421 in Cerruti et al. (2015). Instead, for the hybrid model, as the protons do not directly contribute to the observed SED, their maximum energy is smaller with $\gamma_{p,max}$ = 3.5×10^5 . This is large enough to produce the bulk of the neutrino emission around the energy of IceCube-211208A event (~172 TeV). These protons are also interacting with jet photons via the Bethe-Heitler process, producing secondary energetic electrons which cool via synchrotron and inverse Compton processes producing a broad emission spectrum, see the magenta line in Fig. 6 (right panel). The amount of secondary emission is mostly constrained by the flux in the X-ray band, which in turns constrained the maximum proton content.

The SED of the hybrid-ext model is shown in Fig. 7 (see Table 2 for the parameters). In this case, the HE component comprises of SSC radiation, which dominates the X-ray band, and inverse Compton scattered radiation of BLR photons dominating the γ -ray band. Since the comoving temperature of the BLR is large, the electron distribution function does not need to extend to a large Lorentz factor. We find that the hybrid-ext model requires electrons to be accelerated only up to $\gamma_{e,cut} = 7 \times 10^3$, about two times smaller than the requirement of $\gamma_{e,cut} = 1.8 \times 10^4$ for the hybrid model. Instead, the maximum energy of the proton distribution is the same in both cases resulting in a similar peak energy for the predicted neutrino distribution. However, both the power-law index and luminosity are different. They are constrained from the X-ray band, considering the radiation from the secondaries to be sub-dominant compared to the SSC radi-

⁹ This Doppler factor is larger than that estimated from VLBI data in Sec. 4, which is related to the well-known and so-called "Doppler factor crisis" for HBLs (e.g., see Henri & Saugé 2006; Tavecchio 2006).

 $^{^{10}}$ The Larmor radius of protons with Lorentz factor $\gamma_{p,max}=3.0\times10^8$ is smaller than the radius of the emitting region. Therefore provided that adequate conditions are met, protons might be accelerated to such a high energy.

ation of the primary electrons. Also, the spectrum from secondaries has a different shape. In the hybrid-ext model, the low-energy peak from the synchrotron emission of the Bethe-Heitler pairs is lower than the HE peak (from photo-pion secondaries) while in the hybrid model, these two peaks have comparable peak flux.

Having estimated the luminosity of protons and their energy distribution, the predicted neutrino spectra can be calculated straightforwardly. The muon neutrino spectra 11 are shown by the light blue lines in Fig. 6 which are compared with the 5σ flare discovery potential (DP), assuming a neutrino spectral index $\gamma_f = 2$ and a flare duration of 100 days (IceCube Collaboration 2021a) 12 . For the considered models, the neutrino spectra peak at different energies: the P-syn model with a higher maximum energy of protons leads to a peak energy of the neutrino spectrum at $\sim 10^{17}$ eV, much higher than that of the hybrid models at $\sim 2 \times 10^{14}$ eV. These results are in agreement with previous studies of blazar spectra in the context of hadronic models (e.g. Dimitrakoudis et al. 2014; Keivani et al. 2018; Rodrigues et al. 2021).

The expected number of muon and antimuon neutrinos for the considered models can be computed using the energy dependent point-source effective area of IceCube from Aartsen et al. (2020) for the declination of PKS 0735+178. For $E_{\nu, \text{min}} = 100$ GeV and $E_{\nu, \text{max}} = 10^9$ GeV minimum and maximum energy of the neutrinos, the expected number of neutrinos during the ~21.3 days flaring activity of PKS 0735+178 is 0.013, 0.037 and 0.067 for the P-syn, hybrid and hybrid-ext models, respectively. This shows that from the point of view of expected neutrino events the hybrid-ext model is preferable. In an one-year exposure under the same rate of neutrino emission, which is a optimistic assumption as the rate was derived when the source was in an active state, the expected events are 0.22, 0.63 and 1.15 for the P-syn, hybrid and hybrid-ext models, respectively.

6 DISCUSSION AND CONCLUSIONS

PKS 0735+178 is a bright blazar of a rather uncommon type that was found in spatial coincidence of IceCube, Baikal, Baksan and KM3NeT neutrinos detected in early December 2021 while it was undergoing its largest γ -ray, optical and soft X-ray flare observed since the launch of the Fermi satellite in 2008. Estimating a reliable value of the probability that this occurrence was due to a chance coincidence is however subject to uncertainties, being an "a posteriori" calculation. In order for PKS 0735+178 not to be related to IceCube-211208A all the following occurrences must have been the result of concomitance due to random chance.

- (i) a bright BL Lac type blazar (2.2 to 5 Jy in the radio band) is located within the localization area of IceCube-211208A slightly expanded from the nominal 90 percent error region to take into account systematic uncertainties (22 sq. deg). In the whole sky there are only seven BL Lac objects (one every 5,893 square degrees) with radio flux equal or larger than 2.2 Jy, as reported in BZCAT catalog 5th edition.
- (ii) the SED of PKS 0735+178 is of the IHBL type and is similar in shape and intensity to those of TXS 0506+056, the source so far

considered as the most likely neutrino candidate (IceCube Collaboration 2018), as well as that of PKS 1424+240 and GB6 J1542+6129, the other two blazars found in correspondence to a significant excess in the IceCube 10-year neutrino sample (Aartsen et al. 2020; IceCube Collaboration 2021a).

- (iii) we presented strong supporting evidence for PKS 0735+178, like TXS 0506+056, PKS 1424+240 and GB6 J1542+6129, to be also a masquerading BL Lac. It also shares with these sources other features, including parsec scale properties, which are HSP-like but not FSRQ-like, redshift ($\sim 0.3-0.6$), and very high radio and γ -ray powers. PKS 0735+178 belongs in fact to the $\lesssim 1$ per cent of the γ -ray selected blazars with such powers larger than those of TXS 0506+056 discussed by Padovani et al. (2022b).
- (iv) At the time of the arrival of the IceCube-211208A neutrino, PKS 0735+178 was undergoing the largest γ -ray, X-ray and optical flare observed since 2008. Only four short and less intense flaring episodes are present in the over 13 year Fermi-LAT γ -ray light curve of this blazar (see Fig. 2).
- (v) Three independent observatories detect additional neutrinos at different level of significance with position consistent with that of PKS 0735+178 within a short time of IceCube-211208A and during the γ -ray flare.

Based on the above, PKS 0735+178 should be considered one of the best VHE neutrino source candidates detected so far. Thanks to the very good multiwavelength coverage from the optical to the HE band during the IceCube-211208A event, the available data set is very constraining for one-zone models. From the viewpoint of neutrino emission the most relevant parameters are the maximum proton energy and the proton injection luminosity, $L_{p,jet}$. In the P-syn model, the protons have to reach an energy of $\sim 8.4 \times 10^{18}$ eV which is in the range of the observed energies of ultra-high-energy cosmic rays. However, this model characteristically produces a neutrino flux peaking at much higher energies than that of IceCube-211208A (see also Liodakis & Petropoulou 2020, for neutrino predictions in the Psyn model). Instead, in the hybrid models, the hadronic contributions are limited by the X-ray data and assuming a moderate acceleration of protons up to $\gamma_{\rm p,max} = 3.5 \times 10^5$ is enough to produce neutrinos at energies matching that of IceCube-211208A.

A major difference between the applied models is the jet luminosity carried out by electrons, protons and the magnetic field. These luminosities are given in Table 2. In the P-syn model, the total jet luminosity is defined by the magnetic field ($L_{\rm B,jet}=3.81\times10^{47}\,{\rm erg~s^{-1}}$) and proton content ($L_{\rm p,jet}=2.63\times10^{47}\,{\rm erg~s^{-1}}$) and the emitting region is close to equipartition, $L_{\rm B,jet}/(L_{\rm p,jet}+L_{\rm e,jet})\simeq1.82$. Still, the total power of a two-sided jet is $\sim10^{48}\,{\rm erg~s^{-1}}$, or up to 12.5 times higher than the Eddington luminosity of the source assuming a black hole mass $6.3\times10^8M_{\odot}$ (note that $L_{\rm Edd}>8\times10^{46}\,{\rm erg~s^{-1}}$; Section 4) for z>0.424. This result is consistent with the findings of Liodakis & Petropoulou (2020) who compared the minimum jet power in the P-syn scenario with the Eddington luminosity and the power of the Blandford–Znajek process for hundreds of blazars from the fourth Fermi AGN catalog (4LAC, Ajello et al. 2020).

The jet luminosity estimated in hybrid and hybrid-ext models differs as well. For the hybrid model, a substantially higher proton luminosity of $L_{\rm p,jet}=1.36\times10^{50}~{\rm erg~s^{-1}}$ is obtained by considering the X-ray observations and the emission from the secondary pairs produced by the Bethe-Heitler process. Despite a much larger proton luminosity for the hybrid model than for the P-syn model, the neutrino luminosities are roughly comparable, even if the neutrino spectrum peaks at lower energy for the hybrid model. This is because the maximum Lorentz factor $\gamma_{\rm max}=3.5\times10^5$ is signifi-

¹¹ Neutrino oscillations are taken into account assuming vacuum neutrino mixing and using 1/3 to convert the all-flavour to muon neutrino flux.

We note, however, a direct comparison cannot be made because the assumed spectrum for computing the discovery potential is different than the one in our models.

cantly lower than the corresponding energy threshold of photopion production interactions with the peak synchrotron photons, which reads $\gamma_{\rm p}^{({\rm p}\pi)}=1.3\times10^8$ assuming $\nu_{\rm peak}=5\times10^{15}$ Hz (see Eq. 3 in Petropoulou et al. 2015). As a result, protons characterize by $\gamma_{\rm max}$ interact with higher-energy photons which, however, have lower number density than the peak synchrotron photons. This results in a reduced neutrino production efficiency, which is here compensated by a higher proton luminosity. Nonetheless, secondary electrons are efficiently produced from the Bethe-Heitler pair-production process, which has a lower energy threshold than the photopion production process. It is the synchrotron emission of these pairs that mostly constrains the proton luminosity by requiring that it does not exceed the flux observed in the X-ray band. Instead, in the hybrid-ext model a modest $L_{\rm p,jet} = 3.06 \times 10^{47} \, {\rm erg \, s^{-1}}$ luminosity was estimated. Similarly to the hybrid model, the proton contribution is limited by the radiation of the cascade in the X-ray band. Despite the lower proton density in the hybrid-ext model, the predicted neutrino flux is higher than for the hybrid model. This is due to an increase of the target photons provided by the BLR on which energetic protons interact.

All models applied here require a jet power that exceeds the Eddington luminosity estimated for PKS 0735+178. Even though this is in agreement with the recent studies of neutrino emitting blazar candidates (see e.g., Cerruti et al. 2019; Gao et al. 2019; Keivani et al. 2018), such high powers are difficult to explain physically. Note, however, that the jet power estimates were based on the modelling results of the brightest multi-wavelength flare detected from this source. As such, they should not be taken as representative of the long-term emission of PKS 0735+178.

The baryon loading factor encodes information about the emission efficiency and it is defined as $\xi = L_p/L_\gamma$, where L_γ is the observed γ -ray luminosity integrated over the LAT energy range, and $L_{\rm p}=\delta^4 L_{\rm p}'\approx (4/3)\Gamma^2 L_{\rm p,jet}$. Using the values from Table 2 for the hybrid and hybrid-ext models, and $L_{\gamma}\simeq 3.9\times 10^{47}~{\rm erg~s^{-1}}$ for the 21-day period of neutrino emission, we find $\xi \simeq 4 \times 10^5$ and $\xi \simeq 9 \times 10^2$, respectively. Petropoulou et al. (2020) have shown in their Fig. 15 the baryon loading factors obtained by SED modelling of BL Lacs, including TXS 0506+056 with a similar hybrid emission model. Our ξ value for the hybrid model is closer to radiation models of BL Lacs, where only the jet synchrotron photons are targets for photohadronic interactions, and is about two orders of magnitude larger than the one found by Keivani et al. (2018) for TXS 0506+056 during its 2017 multi-frequency flare. This difference is because in the hybrid model adopted by Keivani et al. (2018), neutrino production is mostly achieved via photo-pion interactions on external radiation fields, which is similar to the hybrid-ext model examined here. Indeed, the ξ value for our hybrid-ext model is very close to the value estimated for TXS 0506+056 during its 2017 multi-frequency flare. The ratio of the all-flavour neutrino luminosity to the γ -ray luminosity for PKS 0735+178 is $L_{\nu+\bar{\nu}}/L_{\gamma} \simeq 3.3 \times 10^{-2}$ for hybrid model and $\simeq 6.9 \times 10^{-3}$ for hybrid-ext model, which are also comparable to the values found for TXS 0506+056 during the 2017 flare (see the red markers in Fig. 15 in Petropoulou et al. 2020).

We next discuss some alternative models for predicting the neutrino output of PKS 0735+178 during its most recent multiwavelength flare. We first consider a scenario where X-ray flares are powered by synchrotron radiation of relativistic protons, and VHE neutrinos are produced through photomeson interactions between protons with their own synchrotron X-ray photons (Mastichiadis & Petropoulou 2021). Following the methodology described in Stathopoulos et al. (2022), we identify flaring states using the Bayesian block representation of the 1 keV X-ray light curve shown

in Fig. 3. Then, using the 0.5-10 keV fluence of each flaring state as a proxy for the all-flavour neutrino fluence, and the IceCube point-source effective area for the declination of PKS 0735+178 (Aartsen et al. 2020), we calculate the number of muon and antimuon neutrinos above 100 TeV expected for IceCube. The predicted neutrino flux is similar to that found in the hybrid model, as it is limited by the X-ray flux in both scenarios. The peak neutrino energy in the hadronic X-ray flaring scenario also falls in the 0.1-1 PeV range – see Eq. (3) in Stathopoulos et al. (2022). We predict $N_{\nu_{\mu}+\bar{\nu}_{\mu}}=0.008\pm0.002$ for a total flaring duration of 8.61 days. Assuming a similar flaring duration as for the γ -ray (i.e. 21.3 days), we expect $\sim 0.0120\pm0.005$ muon and anti-muon neutrinos. The prediction of this model is closer to the one from the hybrid model, since the neutrino fluence in both scenarios is similar to the X-ray fluence.

Given that the source was found to be flaring simultaneously in optical/UV and X-ray wavelengths, one might wonder if the hadronic flare scenario could be applied to the lower energy data. Let us assume that proton synchrotron radiation was responsible for producing photons with energy as low as 1 eV. Then, extremely high proton energies would be required to meet the threshold condition for photopion production on the same proton synchrotron photons, namely $\gamma_p \gtrsim 1.5 \times 10^9 (\delta/10)$ (see Eqs. 1 and 3 in Mastichiadis & Petropoulou 2021). At the same time, the magnetic field strength required to produce 1 eV synchrotron photons would be extremely low, namely $B \lesssim 7 (\delta/10)^{-3}$ nG (see Eq. 1 in Mastichiadis & Petropoulou 2021). Moreover, this model would predict neutrinos with observed energies $\gtrsim 0.75 (\delta/10)^2$ EeV. It is therefore unlikely that a hadronic scenario for the UV/X-ray flare would explain the tentative association with a ~ 100 TeV neutrino like IceCube-211208A.

The models applied in this paper assume significant neutrino emission above ~ 100 TeV while predicting a very low flux of sub-TeV neutrinos (see Figs. 6 and 7). Instead, alternative hadronic models that assume accelerated protons interact with a dense target crossing the jet (cloud, star envelope, etc.) also predict low-energy neutrino emission, which might explain the events observed by Baikal and Baksan instruments (if they are associated with PKS 0735+178). In these models the protons should be accelerated only up to moderate energies and their contribution is mostly released in sub-TeV band. Moreover, in Sahakyan (2018) and Liu et al. (2019) such inelastic pp interaction scenario was applied to model VHE neutrinos from the direction of TXS 0506+056. The modeling of the multi-wavelength and GeV-TeV neutrino emission from PKS 0735+178 will be addressed in a future study.

In this work we have compared the predictions of a range of physical scenarios for neutrino production to the rich multi-frequency data set available for PKS 0735+178. All models predict a number of IceCube neutrinos that is less than 1 during the Dec 2021 flare, with the largest expectation reaching 0.067 for the case of the hybrid-ext model. This result may be regarded as unsatisfactory, although the Poisson probability of observing one neutrino when the expectation is 0.067 is $\sim 6.7\%$, which is a non-negligible probability, statistically consistent with the observations. We note that if the models predicted a number of IceCube neutrinos of the order of 1.0, then, we would have a larger problem of consistency with other observational data. Since the SED of PKS0735+178 during the Dec 2021 flare is very similar to that of TXS 0506+056 (see Fig. 5), PKS 1424+240 and GB6 J1542+6129 (Giommi & Padovani 2021) a prediction of the order of one IceCube neutrino during a flare or a high state should apply to these sources as well and should be extended to all similar blazars when flaring. It is not straightforward to estimate how many flaring events happened over the past few years in IHBLs. For example, in the Swift-XRT blazar database of Giommi et al. (2019) more than

100 IHBL blazars at least once were detected in the flaring state with a soft X-ray flux similar or larger than that of PKS 0735+178 in Dec 2021. Although a database of γ -ray flares in blazars is not available it is reasonable to assume that a similar number of IHBL sources flared to γ -ray fluxes similar to that of PKS 0735+178. Therefore the number of flaring blazars in the X-ray and γ -ray bands should be relatively large and the estimation of ~ 1 IceCube neutrino for each flaring event would then predict the detection of at least several dozens of IceCube neutrino track events in spatial coincidence with bright IHBL blazars. Clearly this is not the case, in agreement with the low prediction of the models considered here.

A γ -ray flux similar to that observed during the December 2021 flare was recorded by the EGRET detector (Hartman et al. 1999) in the 1990's. In the optical band also, the source was very bright in 1976 (Ciprini et al. 2007). PKS 0735+178 can therefore be expected to brighten again sometime in the near-mid future and, if the γ -ray or optical flux is a good proxy for neutrino emission, more neutrinos might be detected. As currently operating neutrino observatories are bound to improve their sensitivity over the next few years and other facilities, like P-One (Agostini et al. 2020), KM3NeT¹³ and IceCube-Gen2¹⁴, are expected to come on-line, if the multi-messenger flare observed in December 2021 is not just a large statistical fluctuation, many more neutrinos from PKS 0735+178 and similar sources should be detected during flares, making blazars major targets for the next phase of neutrino and multi-messenger astrophysics.

ACKNOWLEDGEMENTS

The authors would like to thank Stamatios I. Stathopoulos for the neutrino estimations in the hadronic flare model and Simona Paiano for her help with the upper limits on the O II flux and for a useful discussion. We acknowledge the use of data, analysis tools and services from the Open Universe platform, the ASI Space Science Data Center (SSDC), the Astrophysics Science Archive Research Center (HEASARC), the Astrophysics Data System (ADS), the National Extra-galactic Database (NED), and the ASAS-SN sky server.

NS acknowledges the support by the Science Committee of RA, in the frames of the research project No 20TTCG-1C015.

MP acknowledges support from the MERAC Foundation through the project THRILL.

SG acknowledges the support by the Science Committee of RA, in the frames of the research project No 21T-1C260.

DB acknowledges support from the European Research Council via the ERC consolidating grant \$773062 (acronym O.M.J.).

DATA AVAILABILITY

The data underlying this article will be shared on reasonable request to the corresponding author.

REFERENCES

Aartsen M. G., Abbasi R., Abdou Y., Ackermann M., Adams J., Aguilar J. A., et al. 2013, Phys. Rev. Lett., 111, 021103

Aartsen M. G., Ackermann M., Adams J., Aguilar J. A., Ahlers M., Ahrens M., Alispach C., et al. 2020, Phys. Rev. Lett., 124, 051103

```
13 https://www.km3net.org/
```

```
Abdo A. A., Ackermann M., Agudo I., Ajello M., Aller H. D., Aller M. F.,
    Angelakis E., et al. 2010, ApJ, 716, 30
Agostini M., Böhmer M., Bosma J., Clark K., Danninger M., Fruck C.,
    Gernhäuser R., et al. 2020, Nature Astronomy, 4, 913
Ajello M., et al., 2020, ApJ, 892, 105
Britzen S., et al., 2010, A&A, 515, A105
Carrasco L., Recillas E., Escobedo G., Porras A., Chavushyan V., Mayya
    Y. D., 2021, The Astronomer's Telegram, 15148, 1
Carswell R. F., Strittmatter P. A., Williams R. E., Kinman T. D., Serkowski
    K., 1974, ApJ, 190, L101
Cerruti M., Zech A., Boisson C., Inoue S., 2015, MNRAS, 448, 910
Cerruti M., Zech A., Boisson C., Emery G., Inoue S., Lenain J. P., 2019,
    MNRAS, 483, L12
Chang Y. L., Brandt C. H., Giommi P., 2020, Astronomy and Computing, 30,
    100350
Ciprini S., et al., 2007, A&A, 467, 465
Condon J., Cotton W., Greisen E., Yin Q., Perley R., Taylor G., Broderick J.,
    1998, AJ, 115, 1693
Dimitrakoudis S., Petropoulou M., Mastichiadis A., 2014, Astroparticle
    Physics, 54, 61
Domínguez A., et al., 2011, MNRAS, 410, 2556
Dzhilkibaev Z. A., Suvorova O., Baikal-GVD Collaboration 2021, The As-
    tronomer's Telegram, 15112, 1
Falomo R., Ulrich M. H., 2000, A&A, 357, 91
Falomo R., Pian E., Treves A., 2014, A&ARv, 22, 73
Falomo R., Treves A., Paiano S., 2021, The Astronomer's Telegram, 15132,
Fanaroff B. L., Riley J. M., 1974, MNRAS, 167, 31P
Fanidakis N., Baugh C. M., Benson A. J., Bower R. G., Cole S., Done C.,
    Frenk C. S., 2011, MNRAS, 410, 53
Feng Q., Jin W., Mori K., Mukherjee R., Santander M., Woo J., 2021, The
    Astronomer's Telegram, 15113, 1
Filippini F., et al., 2022, The Astronomer's Telegram, 15290, 1
Gao S., Fedynitch A., Winter W., Pohl M., 2019, Nature Astronomy, 3, 88
Gasparyan S., Bégué D., Sahakyan N., 2022, MNRAS, 509, 2102
Gehrels N., et al., 2004, ApJ, 611, 1005
Ghisellini G., Madau P., 1996, MNRAS, 280, 67
Ghisellini G., Tavecchio F., 2008, MNRAS, 387, 1669
Ghisellini G., Tavecchio F., Foschini L., Ghirlanda G., 2011, MNRAS, 414,
Giommi P., Padovani P., 2021, Universe, 7, 492
Giommi P., Barr P., Garilli B., Maccagni D., Pollock A. M. T., 1990, ApJ,
    356, 432
Giommi P., et al., 2019, A&A, 631, A116
Giommi P., et al., 2020a, in S. F., ed., Space Capacity Building in
    the XXI Century. Studies in Space Policy. Springer, pp 377-386
    (arXiv:1805.08505), doi:10.1007/978-3-030-21938-3
Giommi P., Glauch T., Padovani P., Resconi E., Turcati A., Chang Y. L.,
    2020b, MNRAS, 497, 865
Giommi P., et al., 2021, MNRAS, 507, 5690
Haemmerich S., Zainab A., Gokus A., Weber P., Kreykenbohm I., Wilms J.,
    2021, The Astronomer's Telegram, 15108, 1
Halzen F., Zas E., 1997, ApJ, 488, 669
Hartman R. C., et al., 1999, ApJS, 123, 79
Henri G., Saugé L., 2006, ApJ, 640, 185
Homan D. C., et al., 2021, ApJ, 923, 67
Hovatta T., et al., 2021, A&A, 650, A83
IceCube Collaboration 2018, Science, 361, eaat1378
IceCube Collaboration 2021a, ApJ, 920, L45
IceCube Collaboration 2021b, GRB Coordinates Network, 31085, 1
IceCube Collaboration 2021c, GRB Coordinates Network, 31191, 1
Impey C. D., Tapia S., 1990, ApJ, 354, 124
Jannuzi B. T., Smith P. S., Elston R., 1994, ApJ, 428, 130
Jorstad S. G., et al., 2017, ApJ, 846, 98
Kadler M., et al., 2021, The Astronomer's Telegram, 15105, 1
```

Keivani A., et al., 2018, ApJ, 864, 84

Kochanek C. S., et al., 2017, PASP, 129, 104502

Labita M., Treves A., Falomo R., Uslenghi M., 2006, MNRAS, 373, 551

¹⁴ https://icecube.wisc.edu/science/beyond/

```
Lagunas Gualda C., Ashida Y., Sharma A., Thomas H., 2021, arXiv e-prints,
    p. arXiv:2107.08670
Lindfors E., et al., 2021, The Astronomer's Telegram, 15136, 1
Liodakis I., Petropoulou M., 2020, ApJ, 893, L20
Lister M. L., et al., 2019, ApJ, 874, 43
Liu R.-Y., Wang K., Xue R., Taylor A. M., Wang X.-Y., Li Z., Yan H., 2019,
    Phys. Rev. D, 99, 063008
Lott B., Escande L., Larsson S., Ballet J., 2012, A&A, 544, A6
Lott B., Gasparrini D., Ciprini S., 2020, arXiv e-prints, p. arXiv:2010.08406
Madejski G. M., Schwartz D. A., 1988, ApJ, 330, 776
Mannheim K., 1993, Phys. Rev. D, 48, 2408
Massaro E., Maselli A., Leto C., Marchegiani P., Perri M., Giommi P., Pira-
    nomonte S., 2015, Ap&SS, 357, 75
Mastichiadis A., Moraitis K., 2008, A&A, 491, L37
Mastichiadis A., Petropoulou M., 2021, ApJ, 906, 131
Mücke A., Protheroe R. J., 2001, Astroparticle Physics, 15, 121
Murase K., Stecker F. W., 2022, arXiv e-prints, p. arXiv:2202.03381
Narayan R., Yi I., 1994, ApJ, 428, L13
Nilsson K., Pursimo T., Villforth C., Lindfors E., Takalo L. O., Sillanpää A.,
    2012, A&A, 547, A1
Padovani P., Giommi P., 1995, ApJ, 444, 567
Padovani P., et al., 2017, A&ARv, 25, 2
Padovani P., Giommi P., Resconi E., Glauch T., Arsioli B., Sahakyan N.,
    Huber M., 2018, MNRAS, 480, 192
Padovani P., Oikonomou F., Petropoulou M., Giommi P., Resconi E., 2019,
    MNRAS, 484, L104
Padovani P., et al., 2022a, MNRAS, 510, 2671
Padovani P., Boccardi B., Falomo R., Giommi P., 2022b, MNRAS, 511, 4697
Perlman E. S., Stocke J. T., 1994, AJ, 108, 56
Petkov V. B., Novoseltsev Y. F., Novoseltseva R. V., Baksan Underground
    Scintillation Telescope Group 2021, The Astronomer's Telegram, 15143,
Petropoulou M., 2014, A&A, 571, A83
Petropoulou M., Dimitrakoudis S., Padovani P., Mastichiadis A., Resconi E.,
    2015, MNRAS, 448, 2412
Petropoulou M., Oikonomou F., Mastichiadis A., Murase K., Padovani P.,
    Vasilopoulos G., Giommi P., 2020, ApJ, 899, 113
Plavin A., Kovalev Y. Y., Kovalev Y. A., Troitsky S., 2020, ApJ, 894, 101
Poole T. S., et al., 2008, MNRAS, 383, 627
Predehl P., et al., 2021, A&A, 647, A1
Rector T. A., Stocke J. T., 2001, AJ, 122, 565
Rodrigues X., Garrappa S., Gao S., Paliya V. S., Franckowiak A., Winter W.,
    2021, ApJ, 912, 54
Sahakyan N., 2018, ApJ, 866, 109
Savchenko S. S., Larionova E. G., Grisnina T. S., 2021, The Astronomer's
    Telegram, 15021, 1
Stathopoulos S. I., Petropoulou M., Giommi P., Vasilopoulos G., Padovani P.,
    Mastichiadis A., 2022, MNRAS, 510, 4063
Stecker F. W., Done C., Salamon M. H., Sommers P., 1991, Phys. Rev. Lett.,
    66, 2697
Tavecchio F., 2006, in The Tenth Marcel Grossmann Meeting. On recent
    developments in theoretical and experimental general relativity, gravita-
    tion and relativistic field theories. p. 512 (arXiv:astro-ph/0401590),
    doi:10.1142/9789812704030_0031
Urry C. M., Padovani P., 1995, PASP, 107, 803
Voges W., et al., 1999, A&A, 349, 389
White N. E., Giommi P., Angelini L., 2000, VizieR Online Data Catalog, p.
    IX/31
Xue R., Liu R.-Y., Petropoulou M., Oikonomou F., Wang Z.-R., Wang K.,
```

This paper has been typeset from a $T_EX/I \!\!\!\! \Delta T_EX$ file prepared by the author.

Wang X.-Y., 2019, ApJ, 886, 23