Radiative Plateau Inflation with Conformal Invariance:

Dynamical Generation of Electroweak and Seesaw Scales

Anish Ghoshal,^{1,*} Nobuchika Okada,^{2,†} and Arnab Paul^{3,‡}

¹ Institute of Theoretical Physics, Faculty of Physics, University of Warsaw, ul. Pasteura 5, 02-093 Warsaw, Poland ²Department of Physics and Astronomy,

> University of Alabama, Tuscaloosa, Alabama 35487, USA ³Indian Statistical Institute,

> > 203, B.T. Road, Kolkata-700108, India

Abstract

We investigate in scale-invariant B-L scenario where the Standard Model (SM) is supplemented with a dark scalar ϕ associated with gauge & Yukawa interactions, described by the couplings g_{BL} and y respectively, leading to radiative plateau inflation at scale $\phi = M$ in the ultraviolet (UV), while dynamically generating the Electroweak and Seesaw scales \acute{a} lá Coleman-Weinberg in the infrared (IR). This is particularly achieved implementing threshold correction at an energy scale μ_T arising due to the presence of vector-like fermions. We show that implementing the inflationary observables makes the couplings solely dependent on the plateau scale or inflection-point scale M, leaving us with only two independent parameters M and μ_T . Within the theoretically consistent parameter space regions defined by $m_{Z_{BL}} > 850$ GeV, from the assumption of independent evolution of the dark sector couplings from the SM couplings and M < 5.67 times the Planck scale (M_P) required for the realisation of inflationary plateau-like behaviour of the potential around $\phi = M$, we identify the parameter space that is excluded by current LHC results involving searches for the heavy Z_{BL} boson. For typical benchmark points in the viable parameter regions, we estimate the reheating temperature to be $\sim \mathcal{O}(TeV)$ thus consistent with the standard Big Bang Nucleosynthesis (BBN) constraints. For typical benchmark points $(M = 5.67, 1, 0.1 M_P)$ we predict the scales of inflation to be $\mathcal{H}_{inf} = 2.79 \times 10^{12} \text{ GeV}, 1.53 \times 10^{10} \text{ GeV} \text{ and } 1.53 \times 10^7 \text{ GeV}$ respectively.

^{*} anish.ghoshal@fuw.edu.pl

 $^{^{\}dagger}$ okadan@ua.edu

[‡] arnabpaul9292@gmail.com

CONTENTS

I. Introduction	2
II. Inflation	6
A. Basics of Inflection-point Inflation	6
B. The B-L Extended Model	8
C. Achieving Inflection-point in the UV in the Model	9
III. Coleman-Weinberg in the IR	11
A. Dynamical Generation of EW and B-L Seesaw Scales	12
B. Difficulty with Inflection-point Conditions	12
C. Achieving the Inflationary Plateau via Threshold Correction	13
D. Conditions for Theoretical Consistencies	14
IV. Reheating the Visible Universe	15
V. Model Constraints from LHC	18
VI. Discussion & Conclusion	20
VII. Acknowledgements	22
References	22

I. INTRODUCTION

Grand Unified Theories (GUTs) formed the basis of the original proposal for the cosmic inflation, an accelerated expansion at the beginning of the universe, in order to solve the horizon and the flatness problems and to provide initial seed fluctuations to grow into our inhomogeneous universe as we see today [1–3], and later on, inflation was studied in context to gravity effective theories like the Starobinsky scenario [4, 5]. The former turned out to be unsuccessful but the quantum generation of the primordial fluctuations seeding the large scale structure (LSS) of the Universe was a successful scenario. Irrespective of the origin of inflationary cosmology being of particle physics or not, the quite rapidly increasing data from cosmological precision measurements and particle physics current and future laboratory experiments and astrophysical observations lead us to the quest of a coherent picture of the early Universe based on particle physics to begin with.

We know inflation can be achieved by scalar fields, however particularly slow-roll inflation by single scalar field but simple potentials like quadratic $m^2 \phi^2$ or quartic $\lambda_{\phi} \phi^4$ (ϕ being the inflaton) have been ruled out by observations of CMB power spectrum [6]. Possibilities to rescue such models and make them consistent with the observations have been studied extensively in the literature. Whereas some of these possibilities require non-minimal coupling of the inflaton to gravity $(\xi \phi^2 \mathcal{R})$ [7–15], the same purpose can also be achieved through Renormalization Group Equation (RGE)-improved $\lambda_{\phi}\phi^4$ potential. The quantum corrections make a plateau shaped potential, whose flatness near the plateau makes sure that the CMB constraints are satisfied. Particularly, employing bosonic and fermionic quantum corrections to achieve the inflection-point, among other ways to achieve inflection-point inflation were studied in Refs. [16–32]. In context to BSM Higgs as the inflationary phenomenology, it has been studied in this set-up giving precise predictions in the CMB as well as long-lived particle searches [29, 33–42]. In this paper we will investigate such a particle physics motivated scenario for inflation.

On the other hand, any fundamental scalar field in quantum field theory (QFT) suffers from what is known as the hierarchy problem¹, and although the Large Hadron Collider (LHC) was able to shed light on the origin of Electroweak Symmetry Breaking (EWSB) confirming the existence of a Brout-Englert-Higgs scalar doublet (commonly known as the Higgs doublet) which develops a non-zero vacuum expectation value (vev) at tree level leading to negative mass squared term for the Higgs doublet as the only mass term allowed by the symmetries of the SM, the quantum corrections to the mass of the SM Higgs lead to a quadratic divergence term which makes the Higgs mass of the order of the Planck scale or the cut-off scale for the theory.

An elegant solution to this problem is to assume scale $invariance^2$, and that all scales we observe be generated dynamically. One such attractive possibility was proposed long ¹ Recently in higher-derivative non-local QFT scenarios, this problem can be relaxed, and conformal invariance can be dynamically achieved without introducing any new particles in the physical mass spectrum,

see Refs. [43–48] with predictions and interesting signals in LHC phenomenology [49, 50].

 $^{^{2}}$ We will use scale-invariance and conformal invariance inter-changeably in this paper, as they are known to be classically equivalent for any four-dimensional unitary and renormalizable field theory perspectives 3 [51 - 53].

ago by Coleman and Weinberg where the dynamical generation of EW scale happens via quantum radiative corrections. However appealing as it may be, this mechanism fails within the Standard Model to generate the Higgs mass (the Electroweak Scale) because of the contributions of W and Z boson loops and from top quark loops. The original Coleman-Weinberg prediction was that the mass of the gauge bosons to be greater than that of the Higgs boson, $m_{Z,W} > m_H$ [54, 55]. In BSM scenarios, assuming no scale is fundamental in nature and all mass scales being generated dynamically have been explored extensively in the literature [56–61]. In context of non-minimally coupling to gravity, they provide naturally flat inflationary potentials [58, 62–68] and dark matter candidates [65, 69–73], and also leads to very strong first-order phase transitions via supercooling in early universe and therefore the possibility of high amplitude detectable gravitational wave (GW) signals mainly due to dominance of thermal corrections in absence of tree-level mass terms [74–81] and have always been seen as direction of model-building for the hierarchy problem in the Standard Model of particle physics [55, 58, 59, 65, 69, 71, 82–87]. See Refs. [88–94] for other studies of conformal invariance and dimensional transmutation of energy scales [95–102]

Sticking to the scale-invariant BSM framework we introduce a new scalar which makes the Coleman-Weinberg mechanism possible, that is one generates the EW scale and the B-L breaking scale simultaneously, in B-L extended SM which already have well-studied motivations of dark matter, matter-antimatter asymmetry and the origin of the SM neutrino masses, via Type-I seesaw mechanism [103–107]. Moreover, here the scalar which breaks the $U(1)_{B-L}$ symmetry is responsible for inflation in the UV. Now as we go from UV into the IR, the gauge boson corresponding to the $U(1)_{B-L}$ symmetry makes the quartic coupling of the B-L Higgs negative in the IR paving the way to break the EW symmetry (and also the $U(1)_{B-L}$ symmetry simultaneously) via radiative corrections. What happens is that, once the condition $\lambda_{\phi} < 0$ is reached, ϕ develops a VEV $\phi = v_{BL}/\sqrt{2}$, and the mixing quartic term $-\lambda_{H\phi}|H|^2|\phi|^2$ works as $-m^2|H|^2$ with $m^2 = \frac{1}{2}\lambda_{H\phi}v_{BL}^2$ and hence Higgs mass is generated.

However, using this same B-L Higgs with conformal invariance as the inflaton involving radiatively corrected plateau is almost impossible. Let us see in details why. In order for B-L Higgs to play the dual role as of to drive inflation and be responsible for electroweak symmetry breaking, λ_{ϕ} has to be ~ 0 and its running $\beta_{\lambda_{\phi}} \equiv \phi \frac{d\lambda_{\phi}}{d\phi} = 0$ in UV (λ_{ϕ} has to be small in order to assure flatness to match CMB observations and $\beta_{\lambda_{\phi}}$ needs to be 0 to give rise to a flat plateau-like potential). Whilst the CW mechanism requires λ_{ϕ} to be positive at high energy scale and fall to negative values (to inflict CW) at low energy scale. This means that such a framework demands λ_{ϕ} fall from positive to negative values going from the UV to IR, which is not achievable in any minimal SM extensions.

In this paper, we propose a solution that the Higgs mass and potential are generated by threshold corrections from the Majorana fermions at some intermediate scale ³. What this means is that the origin of the observed neutrino masses within the (B-L) extended SM avoids any parameter tuning. As we go from the UV to IR, the threshold correction is turned off in the IR. So, we start at UV with initial condition set around the inflection point where $\lambda_{\phi} \sim 0$ and fermionic negative quantum corrections cancel with the gauge boson positive quantum correction to make $\beta_{\lambda_{\phi}} \sim C_g g_{BL}^4 - C_y y^4 \sim 0$ (where C_g and C_y are some numerical factors). Moving towards the IR, as long as the fermionic contributions are active, λ_{ϕ} grows. Once we reach the threshold scale, the fermionic contribution vanishes, resulting a steep slope in λ_{ϕ} due to the positive definiteness of $\beta_{\lambda_{\phi}}$, hence making λ_{ϕ} negative, as required by the CW mechanism.

The paper is arranged as follows: in section. II we discuss inflation analysis of this work. In subsections II A, II B and II C, we discuss on the basics of plateau inflation, the model and on obtaining plateau inflation with the model. In section. III we move to the Coleman-Weinberg part of this work. In subsections III A, III B, III C and III D, we discuss the basics of Coleman-Weinberg mechanism, difficulty of achieving plateau inflation and Coleman-Weinberg in the same model, way out of this difficulty and theoretical conditions for this analysis to work respectively. We discuss the reheating analysis of this model in section. IV. We discuss the possible searches for Z_{B-L} particle and present the parameter space compatible with current experimental results in section.V. In Section.VI, we discuss the main findings of our paper and its implications.

³ Strictly speaking, such threshold correction scale involves breaking of the scale-invariance but however in this paper we do not go into details on the origin of such scales in nature but however we restrict ourselves to such threshold scales only in the fermionic sector which does not introduce any new hierarchy problem as such. See Ref. [108, 109] for such theories achieving electroweak symmetry breaking via radiative corrections.

II. INFLATION

In this section we will describe how to generate the inflationary plateau-like behaviour from $U(1)_{B-L}$ Higgs quartic potential, expanded around an inflection-point, driven purely due to radiative corrections.

A. Basics of Inflection-point Inflation

Quickly re-capping the slow-roll parameters of inflationary observables,

$$\epsilon(\phi) = \frac{M_P^2}{2} \left(\frac{V'}{V}\right)^2, \ \eta(\phi) = M_P^2 \left(\frac{V''}{V}\right), \ \varsigma^2(\phi) = M_P^4 \frac{V'V'''}{V^2}, \tag{1}$$

where we have the reduced Planck mass $M_P = M_{Pl}/\sqrt{8\pi} = 2.43 \times 10^{18}$ GeV, V is the inflaton potential, and the prime denotes its derivative with respect to the inflaton ϕ .

In this notation, the curvature perturbation $P_{\mathcal{R}}^2$ is given by

$$P_{\mathcal{R}}^{2} = \frac{1}{24\pi^{2}} \frac{1}{M_{P}^{4}} \left. \frac{V}{\epsilon} \right|_{k_{0}},\tag{2}$$

the value of which should be $P_{\mathcal{R}}^2 = 2.189 \times 10^{-9}$ from the Planck 2018 results [6] at pivot scale $k_0 = 0.05 \text{ Mpc}^{-1}$. The number of e-folds is given by,

$$N = \frac{1}{M_P^2} \int_{\phi_E}^{\phi_I} \frac{V}{V'} d\phi, \qquad (3)$$

where ϕ_I is the value of inflaton during horizon exit of the scale k_0 , and ϕ_E is the value of inflaton value when the slow-roll condition is violated, i.e. $\epsilon(\phi_E) = 1$. The slow-roll approximation holds whenever $\epsilon \ll 1$, $|\eta| \ll 1$, and $\varsigma^2 \ll 1$.

The inflationary predictions of the scalar and tensor perturbations are given by,

$$n_s = 1 - 6\epsilon + 2\eta, \ r = 16\epsilon, \ \alpha = 16\epsilon\eta - 24\epsilon^2 - 2\varsigma^2,$$
 (4)

where n_s and r and $\alpha \equiv \frac{dn_s}{dlnk}$ are the scalar spectral index, the tensor-to-scalar ratio and the running of the spectral index, respectively, at $\phi = \phi_I$. Planck 2018 results give an upper bound on $r \leq 0.067$, bound for the spectral index (n_s) and the running of spectral index (α) to be 0.9691 ± 0.0041 and 0.0023 ± 0.0063 , respectively [6]. A combination of Planck with BICEP/Keck 2018 and Baryon Acoustic Oscillations data tightens the upper bound of tensor-to-scalar ratio to r < 0.032 [110].⁴

⁴ As we will see later, the highest r value that maybe achievable in this model is for a benchmark point $M = 5.67 M_P$, which corresponds to r = 0.00012.

The inflaton potential for inflection-point inflation, expanding around an inflection point near $\phi = M$ value of the field is given by [29]:

$$V(\phi) \simeq V_0 + \sum_{n=1}^3 \frac{1}{n!} V_n (\phi - M)^n,$$
(5)

where $V_0 = V(M)$ is constant, $V_n \equiv d^n V/d\phi^n|_{\phi=M}$ are derivatives evaluated at at $\phi = M$, and the inflection-point $\phi = M$ is the field value at the pivot scale $k_0 = 0.05 \text{ Mpc}^{-1}$ of the Planck 2018 measurements [6]. If the values of V_1 and V_2 are tiny enough, inflection-point can be realized. re-writing Eqs. (1) in terms of parameters of Eq. (5),

$$\epsilon(M) \simeq \frac{M_P^2}{2} \left(\frac{V_1}{V_0}\right)^2, \ \eta(M) \simeq M_P^2 \left(\frac{V_2}{V_0}\right), \ \zeta^2(M) = M_P^4 \frac{V_1 V_3}{V_0^2},$$
 (6)

where we have used the approximation $V(M) \simeq V_0$. Similarly, the power-spectrum $\Delta_{\mathcal{R}}^2$ is expressed as

$$P_{\mathcal{R}}^2 \simeq \frac{1}{12\pi^2} \frac{1}{M_P^6} \frac{V_0^3}{V_1^2}.$$
 (7)

Using the observational constraint, $P_{\mathcal{R}}^2 = 2.189 \times 10^{-9}$, and a fixed n_s value, we obtain

$$\frac{V_1}{M^3} \simeq 1963 \left(\frac{M}{M_P}\right)^3 \left(\frac{V_0}{M^4}\right)^{3/2},$$

$$\frac{V_2}{M^2} \simeq -1.545 \times 10^{-2} \left(\frac{1-n_s}{1-0.9691}\right) \left(\frac{M}{M_P}\right)^2 \left(\frac{V_0}{M^4}\right),$$
(8)

using $V(M) \simeq V_0$. For the remainder of the analysis we set $n_s = 0.9691$ (the central value from the Planck 2018 results [6]). Then V₃ becomes

$$\frac{V_3}{M} \simeq 6.983 \times 10^{-7} \left(\frac{60}{N}\right)^2 \left(\frac{V_0^{1/2}}{MM_P}\right).$$
(9)

Using Eqs. (4), (6), (8) and (9), the tensor-to-scalar ratio (r) is given by

$$r = 3.082 \times 10^7 \left(\frac{V_0}{M_P^4}\right). \tag{10}$$

and, the running of the spectral index (α)

$$\alpha \simeq -2\varsigma^2(M) = -2.741 \times 10^{-3} \left(\frac{60}{N}\right)^2,$$
(11)

It is interesting to note that the running is independent of the V_0 and M terms in the inflation potential.

This prediction is consistent with the current experimental bound, $\alpha = 0.0023 \pm 0.0063$ [6]. Precision measurement of the running of the spectral index in future experiments can reduce the error to ± 0.002 [111, 112]. Hence, the predictions can be tested in the future.

B. The B-L Extended Model

Field	Group	Coupling
Z_{BL}	$U(1)_{B-L}$	g_{BL}

TABLE I. New gauge sector of the model

Field	Spin	$U(1)_{B-L}$
ϕ	0	2
$\psi_{L,R}$	$\frac{1}{2}$	-1
N_R^i	$\frac{1}{2}$	-1

TABLE II. New scalars and fermions in the model.

The minimal extension of the SM model where the SM gauge group is supplemented with a $U(1)_{B-L}$ local symmetry, under which all the SM particles are assumed to be singlets. In this B-L sector, there are two vector-like fermions ψ_L and ψ_R , three right-handed neutrinos N_R^i , as well as the complex scalar field ϕ . Tables I and II show all the details about the gauge sector and the new scalars and fermions in the model. In contrast to the SM counterparts, vector-like fermions ψ_L , ψ_R and N_R^i are charged under $U(1)_{B-L}$. In addition to the usual canonical kinetic energy terms, the B-L Higgs interacts with right-handed neutrinos (N_R^i) and vector-like fermions(ψ_L and ψ_R) through Yukawa interaction terms,

$$\mathcal{L} \supset -\frac{1}{2} \sum_{i=1}^{3} Y_i^{low} \phi \overline{N_R^i}^C N_R^i - \frac{1}{2} y_L \phi \overline{\psi_L^C} \psi_L - \frac{1}{2} y_R \phi \overline{\psi_R^C} \psi_R + \text{h.c.}, \qquad (12)$$

and with SM Higgs through,

$$\mathcal{V}(H,\phi) = \lambda_H |H|^4 - \lambda_{H\phi} |H|^2 |\phi|^2 + \lambda_{\phi} |\phi|^4.$$
(13)

The choice of negative sign before the mixing term $\lambda_{H\phi}|H|^2|\phi|^2$ will be explained in section. III A. For the analysis in this work we assume that the contribution of $\lambda_{H\phi}$ to be negligible with respect to that of g_{BL} in $\beta_{\lambda_{\phi}} \equiv \phi \frac{d\lambda_{\phi}}{d\phi}$, i.e. $8\lambda_{H\phi}^2 < 96g_{BL}^4$. This simplifying assumption lets us study the running of the couplings in the dark sector and that of the SM sector independently of each other. This condition will be discussed in more details in section. III D. For this assumption, the couplings of the dark sector follow the RG equations,

$$16\pi^{2}\phi \frac{dg_{BL}}{d\phi} = \left(12 + \frac{4}{3}\right)g_{BL}^{3},$$

$$16\pi^{2}\phi \frac{dY_{i}^{low}}{d\phi} = 6g_{BL}^{2}Y_{i}^{low} + Y_{i}^{low}\left(\frac{1}{2}\left(\sum_{j}Y_{j}^{low}{}^{2} + y_{L}^{2} + y_{R}^{2}\right) - 12g_{BL}^{2} + Y_{i}^{low}{}^{2}\right),$$

$$16\pi^{2}\phi \frac{dy_{L}}{d\phi} = 6g_{BL}^{2}y_{L} + y_{L}\left(\frac{1}{2}\left(\sum_{j}Y_{j}^{low}{}^{2} + y_{L}^{2} + y_{R}^{2}\right) - 12g_{BL}^{2} + y_{L}^{2}\right),$$

$$16\pi^{2}\phi \frac{dy_{R}}{d\phi} = 6g_{BL}^{2}y_{R} + y_{R}\left(\frac{1}{2}\left(\sum_{j}Y_{j}^{low}{}^{2} + y_{L}^{2} + y_{R}^{2}\right) - 12g_{BL}^{2} + y_{R}^{2}\right),$$

$$16\pi^{2}\phi \frac{d\lambda_{\phi}}{d\phi} = 20\lambda_{\phi}^{2} + 96g_{BL}^{4} - \left(\sum_{j}Y_{j}^{low}{}^{4} + y_{L}^{4} + y_{R}^{4}\right)$$

$$+\lambda_{\phi}\left(2\sum_{j}Y_{j}^{low}{}^{2} + 2y_{L}^{2} + 2y_{R}^{2} - 48g_{BL}^{2}\right).$$

$$(14)$$

For simplicity, we consider degenerate Yukawa couplings, $y_L = y_R \equiv y$ and $Y_1^{low} = Y_2^{low} = Y_3^{low} \equiv Y^{low}$ throughout this work. We also choose $Y_i^{low} \ll y_{L,R}$ and $Y_i^{low} \ll g_{BL}$ for simplicity and ignore the Y_i^{low} terms in the next section. It is worth mentioning that, although the right neutrinos N_R^i and the couplings Y_i^{low} do not affect the analysis in this work due to their assumed smallness, after the breaking of the B-L symmetry they naturally obtain mass $m_{N_R^i} \sim Y_i^{low} v_{BL}$, v_{BL} being the B-L vev. Hence the Seesaw scale is dynamically generated.

C. Achieving Inflection-point in the UV in the Model

For achieving the radiative plateau in the U(1)_{B-L} Higgs potential $V_{tree} = (1/4)\lambda_{\phi-tree}\phi^4$, we go to the RGE-improved effective potential,

$$V(\phi) = \frac{1}{4} \lambda_{\phi}(\phi) \ \phi^4, \tag{15}$$

where $\lambda_{\phi}(\phi)$ is the solution to the RGE, as in Eqs. 14, which involves g_{BL} , y and λ_{ϕ} . The coefficients in the expansion of Eq. (5) in term of the model parameters is given as ⁵,

$$\frac{V_1}{M^3} = \frac{1}{4} (4\lambda_{\phi} + \beta_{\lambda_{\phi}}),$$

$$\frac{V_2}{M^2} = \frac{1}{4} (12\lambda_{\phi} + 7\beta_{\lambda_{\phi}} + M\beta'_{\lambda_{\phi}}),$$

$$\frac{V_3}{M} = \frac{1}{4} (24\lambda_{\phi} + 26\beta_{\lambda_{\phi}} + 10M\beta'_{\lambda_{\phi}} + M^2\beta''_{\lambda_{\phi}}),$$
(16)

where the prime denotes differentiation with respect to the field ϕ , i.e., $d/d\phi$. For the condition of inflection-point, using $V_1/M^3 \simeq 0$ and $V_2/M^2 \simeq 0$, we obtain $V_3/M \simeq 16 \lambda_{\phi}(M)$, which in turn when compared to Eq. (9), gives,

$$\lambda_{\phi}(M) \simeq 4.762 \times 10^{-16} \left(\frac{M}{M_P}\right)^2 \left(\frac{60}{N}\right)^4,$$
(17)

where we have approximated $V_0 \simeq (1/4)\lambda_{\phi}(M)M^4$. Since $\lambda_{\phi}(M)$ is extremely small, we can approximate $\beta_{\lambda_{\phi}}(M) \simeq 0$, leading to,

$$y(M) \simeq \left(\frac{96}{2}\right)^{1/4} g_{BL}(M),$$
 (18)

This equation implies that, to realize a successful inflection-point inflation, we need a fixed ratio between the mass of the vector like fermions and the gauge boson mass. Using $V_2/M^2 \simeq$ 0 and Eq. (18), we find $\lambda_{\phi}(M) \simeq 5.27 \times 10^{-3} g_{BL}(M)^6$. Then using Eq. (17), $g_{BL}(M)$ can be written as

$$g_{BL}(M) \simeq 6.701 \times 10^{-3} \left(\frac{M}{M_P}\right)^{1/3}$$
 (19)

Finally, from Eqs. (10) and (17), the tensor-to-scalar ratio (r) is given by

$$r \simeq 3.670 \times 10^{-9} \left(\frac{M}{M_P}\right)^6,$$
 (20)

which is extremely small, as expected for the single field inflationary scenario where the potential is flat at the pivot scale.

It is important to mention that the theoretical consistency of this analysis depends on the fact that V_3 is dominant over any V_n for all other n values in Eq. 5 to realize the plateau-like behaviour. This condition, to be precise, $V_3 > V_4$, leads to the upper limit [29]:

$$M < 5.67 \ M_P \tag{21}$$

 $^{^5}$ See Ref. [29] for detailed derivation.

Just to show an example, for the choice of $M = M_P$, we get from the analysis done earlier in this section, $g_{BL} = 6.701 \times 10^{-3}$, y = 0.0176, $\lambda_{\phi} = 4.76 \times 10^{-16}$ during inflation, the potential for this choice of parameters is shown in Fig. 1.

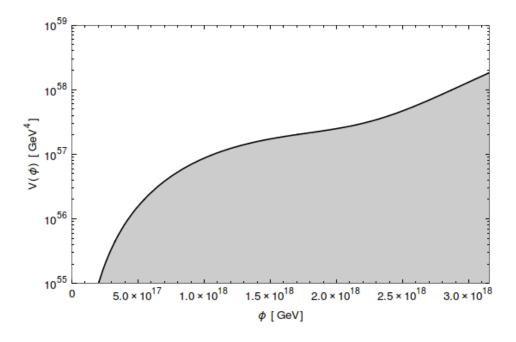


FIG. 1. RGE-improved inflaton quartic potential plotted against ϕ . $M = M_P = 2.43 \times 10^{18} \text{ GeV}.$

We note a crucial point at the end of this section to carry forward to the next section: that the inflection-point and the inflationary plateau-like behaviour necessarily leads to $\lambda_{\phi} \simeq 0$ and $\beta_{\lambda_{\phi}} \simeq 0$ at M (UV scale) which means that in our model due to the presence of the Yukawa coupling y, λ_{ϕ} monotonically grows in the IR from UV. In the next section, we will see that for the requirement of radiative symmetry breaking via CW mechanism, we will also need positive contribution in $\beta_{\lambda_{\phi}}$ to dominate in order to have negative λ_{ϕ} in the IR.

III. COLEMAN-WEINBERG IN THE IR

In this section we present the Coleman-Weinberg pathway to generate the EW and Seesaw scales in the IR. Such a scenario demands as we will show to be difficult to achieve the inflationary-plateau behaviour as described in the last section. We will present a possible resolution to the problem by implementing energy threshold correction and derive the full sets of conditions on the parameters of the model that lead to the whole picture to be consistent.

A. Dynamical Generation of EW and B-L Seesaw Scales

As discussed in section. II B, we work with gauge group $U(1)_Y \times SU(2)_L \times SU(3)_c \times U(1)_{B-L}$, namely the SM gauge group with an extra $U(1)_{B-L}$. At low energy, we have dynamical symmetry breaking down to $U(1)_{em} \times SU(3)_c$ gauge group. However, as we do not have any dimensionful parameter in the Lagrangian, we depend on dynamical generation of scales through running of couplings. To discuss the basics of this dynamical generation, we consider $\beta_{\lambda_{\phi}}$ in Eq. 14. If there is no fermionic contribution, we get,

$$\phi \frac{d\lambda_{\phi}}{d\phi} = \frac{1}{16\pi^2} \left(20\lambda_{\phi}^2 + 96g_{BL}^4 - 48\lambda_{\phi}g_{BL}^2 \right).$$
(22)

As a consequence, when there is no negative Yukawa contribution, $\beta_{\lambda_{\phi}}$ is positive definite and the g_{BL} term makes λ_{ϕ} negative at low energy, leading to dynamically generated vev of ϕ , v_{BL} .

The effective scalar potential at one loop order can be approximated by inserting a running λ_{ϕ} in the tree-level potential of Eq.15:

$$V(\phi) \simeq \frac{1}{4} \lambda_{\phi} \phi^4 \simeq \frac{1}{4} \beta_{\lambda_{\phi}} \ln(\phi/\phi_*) \phi^4, \qquad (23)$$

where ϕ_* is the critical scale below which λ_{ϕ} becomes negative. The potential attains a minima as λ_{ϕ} is negative at small energy scales, as discussed latter in section, IV. Once ϕ attains a vev, the mixing $-\lambda_{H\phi}|H|^2|\phi|^2$ works as the symmetry breaking term of SM Higgs, the mass matrix analysis of the system will be discussed latter in section. IV.

Effectively we can say that ϕ acts as 'the Higgs of the B-L Higgs' and as 'the Higgs of Seesaw Scale'. Furthermore, the 'Higgs of the ϕ ' is ϕ itself, i.e. the EW scale and the seesaw scale are dynamically generated via dimensional transmutation when $U(1)_{B-L}$ symmetry is broken radiatively, i.e. $\lambda_{\phi} < 0$.

B. Difficulty with Inflection-point Conditions

However, as discussed in section. II, at the scale of plateau inflation $\phi = M$, $\beta_{\lambda_{\phi}} \simeq 0$ due to cancellation of the bosonic and fermionic contributions, i.e. $\beta_{\lambda_{\phi}} \simeq 96g_{BL}^4 - 2y^4 =$ 0, considering the dominant contributions in Eq. 14. As the inflaton field ϕ rolls down the potential to scales below the scale of the inflationary plateau around M, the fermionic contributions ~ y^4 becomes dominant and $\beta_{\lambda\phi} < 0$. So, it seems impossible to make λ_{ϕ} negative in the IR again just using radiative corrections.

C. Achieving the Inflationary Plateau via Threshold Correction

One possible resolution to achieve the inflection-point at UV and $\lambda_{\phi} < 0$ at IR simultaneously in a model maybe possible through threshold energy corrections, i.e. going from UV to IR, if at some scale, say μ_T , a fermionic contribution $2y^4$ to $\beta_{\lambda_{\phi}}$ vanishes, the bosonic contribution $96g_{BL}^4$ again dominates, making $\beta_{\lambda_{\phi}} > 0$ again in the IR. This makes it possible for $\lambda_{\phi} < 0$ and forces the $U(1)_{B-L}$ symmetry breaking, á lá CW mechanism.

We lay out the prescription for this mechanism in the model II B: in our model the additional B-L Higgs ϕ as the inflaton interacts with right-handed neutrinos (N_R^i) and vectorlike fermions $(\psi_{L,R})$ through Yukawa interaction terms, Y_j^{low} , y_L and y_R respectively, as per Eq. 12 in the UV but stop affecting the RGE-improved potential in the IR due to threshold correction, at a scale μ_T ; RGE below the threshold energy scale $\mu = \mu_T$ becomes (eliminating the contribution of y_L and y_R in Eq. 14),

$$\phi \frac{d\lambda_{\phi}}{d\phi} = \frac{1}{16\pi^2} \left(20\lambda_{\phi}^2 + 96g_{BL}^4 - \sum_j Y_j^{low \ 4} + \lambda_{\phi} \left(2\sum_j Y_j^{low \ 2} - 48g_{BL}^2 \right) \right), \quad (24)$$

Besides the scale of inflection-point M, we have the threshold scale μ_T as the only free parameter in our model. We shall see later that μ_T has a lower bound depending on g_{BL} , hence M, if we assume that RGEs of Dark sector and SM sector evolve independently. If $Y_i^{low} \ll y_{L,R}$ and $Y_i^{low} \ll g_{BL}$, the value of λ_{ϕ} suddenly drops to negative value below μ_T (as shown in Fig. 2). The sudden drop is due to the fact that $-48\lambda_{\phi}g_{BL}^2$ is negligibly small with respect to $96g_{BL}^4$ (see Eq.24). If the difference between the contributions $-48\lambda_{\phi}g_{BL}^2$ and $96g_{BL}^4$ is smaller, we may achieve a smooth transition of λ_{ϕ} from positive to negative values. For the choice of parameters $\mu_T = 44.85$ TeV ⁶, $M = M_P$ and choosing negligible $Y^{low} = 10^{-3}y$, the evolution of the couplings are shown in Fig. 2.

⁶ This choice of μ_T corresponds to the intersection of ATLAS final result constraint on g_{BL} vs $m_{Z_{BL}}$ plane and the line corresponding to $M = M_P$, as discussed later and shown in Fig. 4. In general we choose μ_T as the maximum of μ_T values corresponding to the intersection point described above and the intersection of lower bound of $m_{Z_{BL}}$ (for theoretical consistency) with the line of constant M.

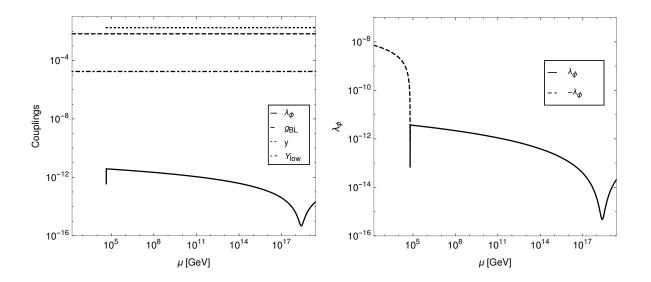


FIG. 2. Left Panel: RG running of all the couplings for the benchmark point ($M = 1 M_P$, $\mu_T = 44.85 \text{ TeV}$) against μ . Right Panel: RG running of λ_{ϕ} against μ . Note the abrupt drop of λ_{ϕ} to negative value at the threshold. We have chosen negligible $Y^{low} = 10^{-3}y$ for this work.

In summary, to start with we had six parameters in our model, namely the scale of inflationary plateau M, the threshold scale μ_T , and the couplings λ_{ϕ} , g_{BL} , y, Y^{low} . Among them we choose $Y^{low} \ll y$ and $Y^{low} \ll g_{BL}$, such that they do not affect the RGE-improved inflationary potential $V(\phi)$ thus leaving us with 5 parameters. Fixing the observed values of the inflationary parameters $P_{\mathcal{R}}^2$, n_s and a chosen value of e-foldings N makes the couplings λ_{ϕ} , g_{BL} , y at $\phi = M$ dependent only on M, therefore reducing the system to only two independent parameters M and μ_T in totality in our model.

D. Conditions for Theoretical Consistencies

In order to simplify our model we assume that RGEs of the dark sector and SM sector evolve independently of each other, as previously mentioned in section. II B. To satisfy this assumption we require that the positive contribution of $\lambda_{H\phi}^2$ in $\beta_{\lambda\phi}$ to be negligible w.r.t the contribution from gauge coupling g_{BL}^4 in Eq. 14, i.e. $8\lambda_{H\phi}^2 < 96g_{BL}^4$. In the other extreme of this assumption, i.e. for $8\lambda_{H\phi}^2 > 96g_{BL}^4$, the inflection point is achieved via cancellation of contributions from $\lambda_{H\phi}^2$ and y^4 in $\beta_{\lambda\phi}$, however we do not discuss this scenario in this work (see [113] for such an example). Now, the term $-\lambda_{H\phi} |H|^2 \phi^2$ in the scalar potential, when $\phi = \langle \phi \rangle = v_{BL}/\sqrt{2}$, works as $-m^2 |H|^2$ (where $m = m_h/\sqrt{2} = 88$ GeV, $m_h = 125$ GeV being the mass of SM Higgs) to provide spontaneous symmetry breaking of SM Higgs, so we get $m_h^2 = \lambda_{H\phi} v_{BL}^2$. As for our case $\mu_T \sim v_{BL}/\sqrt{2}$ (due to the sharp drop of λ_{ϕ} at μ_T), we get a lower limit of μ_T , i.e.

$$\mu_T \gtrsim \frac{v_{BL}}{\sqrt{2}} = \frac{m}{\sqrt{\lambda_{H\phi}}} > \frac{m}{(2\sqrt{3}g_{BL}^2)^{1/2}}.$$
 (25)

This condition also gives us a lower limit on $m_{Z_{BL}}$,

$$m_{Z_{BL}} = 2g_{BL}v_{BL} > \frac{2\sqrt{2}g_{BL}m}{(2\sqrt{3}g_{BL}^2)^{1/2}} = \frac{2}{3^{1/4}}m = 133 \text{ GeV}$$
 (26)

In terms of order-of-magnitude estimate, this will be truly valid for $8\lambda_{H\phi}^2 \ll 96g_{BL}^4$, setting $8\lambda_{H\phi}^2$ to be $\leq 10g_{BL}^4$, requiring $m_{Z_{BL}} > 3 \times 133$ GeV. This we chose to be our lower bound on $m_{Z_{BL}}$. This condition translated to M as the lower bound for some chosen value of μ_T , along with the upper bound condition from Eq.21 will assure us the theoretical consistency of our analysis and results.

Along with this bound of $m_{Z_{BL}} > 3 \times 133$ GeV, we have a stronger bound on $m_{Z_{BL}}$ from the theoretical consistency of our analysis, as will be discussed in the section IV. This bound comes from the calculation of masses of the scalar mass eigenstates. The constraint we use in this work is,

$$m_{Z_{BL}} \gtrsim 850 \text{ GeV}.$$
 (27)

IV. REHEATING THE VISIBLE UNIVERSE

Now let us turn towards the reheating dynamics to connect our model with the standard Big Bang Cosmology. This occurs when inflation has terminated and the inflaton oscillates around the minima of its potential, interpreted as a collection of particles at rest and decays perturbatively. The reheating temperature T_{rh} is then given by,

$$T_{rh} \simeq .55 \left(\frac{100}{g_*}\right)^{1/4} \sqrt{\Gamma_{\varphi} M_P};$$
(28)

where Γ_{φ} is the decay rate of the redefined inflaton $\varphi = \sqrt{2} \operatorname{Re}(\phi)$ and g_* is the number of SM degrees of freedom. To calculate Γ_{φ} , we first calculate the mass of the inflaton m_{φ} from the numerically calculated second derivative of the RGE improved potential at the minima $v_{BL}/\sqrt{2}$, $V''(\phi)|_{\phi=v_{BL}/\sqrt{2}} = m_{\phi}^2 = 2m_{\varphi}^2$. For our benchmark point of $M = M_P$ and $\mu_T = 44.85$ TeV, we have $v_{BL} = 49.1$ TeV as shown in Fig. 3, and $m_{\varphi} = 0.85$ GeV. We now note that the SM Higgs boson mass $(m_h = 125 \text{ GeV})$ is given by,

$$m_h^2 = \lambda_{H\phi} v_{BL}^2, \tag{29}$$

where $v_H = 246$ GeV is the Higgs doublet VEV.

The mass matrix of the Higgs bosons, φ and h, is given by,

$$\mathcal{L} \supset -\frac{1}{2} \begin{bmatrix} h & \varphi \end{bmatrix} \begin{bmatrix} m_h^2 & \lambda_{H\phi} v_{BL} v_H \\ \lambda_{H\phi} v_{BL} v_H & m_{\varphi}^2 \end{bmatrix} \begin{bmatrix} h \\ \varphi \end{bmatrix}.$$
(30)

Diagonalising the mass matrix by

$$\begin{bmatrix} h \\ \varphi \end{bmatrix} = \begin{bmatrix} \cos\theta & \sin\theta \\ -\sin\theta & \cos\theta \end{bmatrix} \begin{bmatrix} \tilde{h} \\ \tilde{\varphi} \end{bmatrix},$$
(31)

where \tilde{h} and $\tilde{\varphi}$ are the mass eigenstates, and the mixing angle θ determined by

$$2v_{BL}v_H\lambda_{H\phi} = (m_h^2 - m_{\varphi}^2)\tan 2\theta, \qquad (32)$$

we find, for $m_{\varphi}^2 \ll m_h^2$ and $\lambda_{H\phi} \ll 1$,

$$\theta \simeq \frac{v_H}{v_{BL}}.\tag{33}$$

The mass eigenvalues are then given by

$$m_{\tilde{\varphi}}^{2} = m_{\varphi}^{2} + \left(m_{\varphi}^{2} - m_{h}^{2}\right) \frac{\sin^{2}\theta}{1 - 2\sin^{2}\theta} \simeq m_{\varphi}^{2} - m_{h}^{2}\theta^{2},$$

$$m_{\tilde{h}}^{2} = m_{h}^{2} - \left(m_{\varphi}^{2} - m_{h}^{2}\right) \frac{\sin^{2}\theta}{1 - 2\sin^{2}\theta} \simeq m_{h}^{2}.$$
 (34)

For the parameter values we are interested in, we find $m_{\tilde{\varphi},\tilde{h}} \simeq m_{\varphi,h}$ and $\tilde{\phi}, \tilde{h} \simeq \phi, h$. We noted that, for this mass eigenstate approximations to make sense numerically, i.e. to really get $m_{\tilde{\varphi},\tilde{h}} \simeq m_{\varphi,h}$, we require approximately $m_{Z_{BL}} \gtrsim 850 \text{ GeV}^7$. So, for notational simplicity, we will refer to the mass eigenstates without using *tilde* in the rest of this work.

Coming back to our benchmark point of $M = M_P$ and $\mu_T = 44.85$ TeV, the inflaton decays into SM particles through mixing with SM Higgs, with the mixing angle $\theta \simeq \frac{v_H}{v_{BL}} =$

⁷ This approximate relation comes from the fact that we require $m_{\varphi}^2 > m_h^2 \theta^2 = m_h^2 \left(\frac{v_H}{v_{BL}}\right)^2$ to get $m_{\tilde{\varphi}} \simeq m_{\varphi}$. We observed that, keeping $m_{Z_{BL}} = 2g_{BL}v_{BL} > 850$ GeV resolves this issue by having to large value of v_{BL} in the denominator of θ , hence making θ small enough for theoretical consistency. $\frac{246}{\sqrt{2} 49.1 \times 10^3}$. The dominant decay channel of the inflaton with mass $m_{\varphi} = 0.85$ GeV is into strange quark or muon pairs. This decay rate of the inflaton is then given by,

$$\Gamma_{\varphi} = \Gamma_H \sin^2 \theta \simeq \left(\frac{3}{8\pi} \frac{m_s^2}{v_H^2} m_{\varphi} + \frac{1}{8\pi} \frac{m_{\mu}^2}{v_H^2} m_{\varphi}\right) \sin^2 \theta, \tag{35}$$

where Γ_H is the SM Higgs decay rate into pairs of SM particles with mass $\langle m_{\varphi}/2 \rangle$ and $m_s \sim$ 96 MeV, $m_{\mu} \sim 105$ MeV denotes mass of strange quark and muon particles respectively. This decay leads to the reheating temperature of $T_{rh} \simeq 635$ GeV.

For the benchmark points M = 5.67 and $0.1 M_P$, respectively $\mu_T = 48.53$ and 96.63 TeV, we get $v_{BL} = 52.73$ and 106.06 TeV, $m_{\phi} = 2.93$ GeV (dominant decay channel into charm quark pair) and 0.39 GeV (dominant decay channel into strange quark and muon pairs). Following the same prescription given in this section earlier, we get $T_{rh} \simeq 12.3$ TeV and 198.02 GeV respectively. So, all three benchmark points have $T_{rh} > 1$ MeV (scale of BBN).

It is important to mention that to calculate a more realistic reheating temperature we need to solve the field dynamics after inflation in $\phi - H$ plane. This is because whenever the field trajectory has a component in the SM Higgs direction, which is indeed the case near the minima of the potential, we get a sudden suppression in the energy density in the fields due to high decay rate of the SM Higgs, hence helping the reheating cause. However calculating this dynamics is complex in our case due to sudden sharp edges of the potential near the threshold scale μ_T , and we omit this analysis in this work. Keeping this in mind, we state that the T_{rh} estimates we have done are more conservative, hence having this conservative estimates well over the BBN scale is enough for our bench mark points to be consistent with the standard Big Bang Cosmology.

We also mention that the reheating temperature T_{rh} is far smaller than the inflationary Hubble scale, $\mathcal{H}_{inf} = \frac{1}{\sqrt{3}M_P} \sqrt{V(\phi)}|_{\phi=M}$. For the benchmark points (M = 5.67 M_P , $\mu_T = 48.53 \text{ TeV}$), (M = 1 M_P , $\mu_T = 44.85 \text{ TeV}$) and (M = 0.1 M_P , $\mu_T = 96.63 \text{ TeV}$), scales of inflation are $\mathcal{H}_{inf} = 2.79 \times 10^{12} \text{ GeV}$, $1.53 \times 10^{10} \text{ GeV}$ and $1.53 \times 10^7 \text{ GeV}$ respectively, in contrast to T_{rh} in the TeV scale.

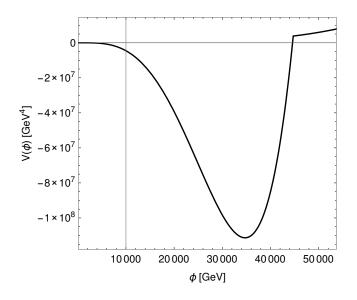


FIG. 3. Plot of $V(\phi)$ for the benchmark point ($M = 1 \ M_P$, $\mu_T = 44.85 \ TeV$) near the threshold scale and minima of the potential in IR. Note that due to the sharp drop in potential to the minima near $\phi = \mu_T$, we can use the approximation $v_{BL}/\sqrt{2} \sim \mu_T$.

V. MODEL CONSTRAINTS FROM LHC

In this section we will discuss the constraints on our model parameters that come from the gauge boson search in hadron colliders, via the s-channel process $p + p \rightarrow Z' \rightarrow e^+e^-/\mu^+\mu^-$.

For computing cross-section for LHC processes, g_{BL} is already constrained to be small, and we interpret the Z' search to be equivalent to Z_{BL} search. The cross-section for the process $\sigma(pp \rightarrow Z_{BL} \rightarrow e^+e^-/\mu^+\mu^-) \simeq \sigma(pp \rightarrow Z_{BL})\text{BR}(Z_{BL} \rightarrow e^+e^-/\mu^+\mu^-)$ in the narrow-width approximation,

$$\sigma(pp \to Z_{BL}) = 2\sum_{q,\overline{q}} \int dx \int dy f_q(x,Q) f_{\overline{q}}(y,Q) \hat{\sigma}(\hat{s}), \tag{36}$$

with

$$\hat{\sigma}(\hat{s}) = \frac{4\pi^2}{3} \frac{\Gamma(Z_{BL} \to q\bar{q})}{M_{Z_{BL}}} \delta(\hat{s} - M_{Z'}^2).$$
(37)

where f_q and $f_{\bar{q}}$ represent the parton distribution functions for a quark and an anti-quark, $\hat{s} \equiv xys$ represent the invariant squared mass of the quarks in collision. In our LHC Run-2 analysis we will follow Ref. [114] which is for the c.o.m $\sqrt{s} = 13$ TeV.

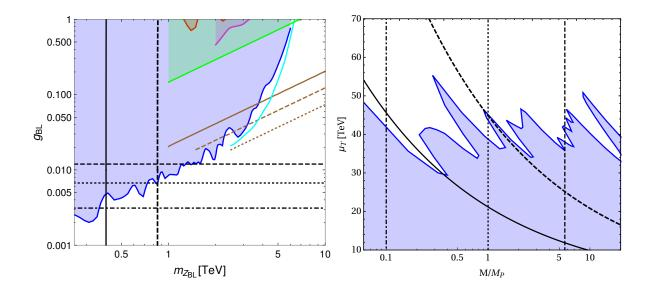


FIG. 4. Left Panel: The horizontal lines correspond to the inflection-point scale $M = 5.67 M_P$ (dashed), M_P (dotted) and 0.1 M_P (dot-dashed) respectively ⁸. This corresponds to $m_{Z_{BL}}$ lower bounds to be 1.64 TeV, 850 GeV and 360 GeV respectively, when taken into account B-L gauge coupling limit from ATLAS dilepton result, as mentioned later. The vertical solid line and the vertical thick dashed line correspond to $m_{Z_{BL}} = 3 \times 133$ and 850 GeV respectively, the lower limit for theoretical consistency as discussed in the text. The jagged blue solid line is the upper bound on the B-L gauge coupling as a function of Z_{BL} mass from the ATLAS dileption final result (ATLAS-CONF-2019-001) [115]. We also explicitly show the other current constraints (dashed region): Green corresponds to LEP-II [116], Magenta and Red are bounds obtained from ATLAS13 (2j)[117], CMS13 (2j)[118]. Cyan ATLAS-TDR (2l)[119]. Brown solid, dashed, dotted are for future e+e- colliders with $\sqrt{s} = 250, 500$ and 1000 GeV. The LEP and the future e+e- collider bounds were obtained using contact interaction strategy in the Refs. [120, 121]. Right Panel: Plot of M/M_P versus μ_T (TeV). Using the relation $m_{Z_{BL}} = 2g_{BL}v_{BL} \sim 2\sqrt{2}g_{BL}\mu_T$, it has been mapped to M/M_P vs μ_T parameter space via Eq.19. The open parameter region bound from right by $M = 5.67 M_P$, from bottom by the ATLAS final result and from left by the thick dashed curve corresponding to $m_{Z_{BL}} = 850$ GeV is allowed within our theoretical framework and experimental constraints.

Current experimental constraints in the $m_{Z_{BL}}$ vs g_{BL} parameter space corresponding to B-L vector boson (as shown in left panel of Fig. 4), with mass $m_{Z_{BL}} = 2g_{BL}v_{BL}$, can be mapped to M/M_P vs μ_T parameter space⁹ of our model using Eq.19 and the expression $m_{Z_{BL}} = 2g_{BL}v_{BL} \sim 2\sqrt{2}g_{BL}\mu_T$. Constraints from these experiments mentioned before into M/M_P vs μ_T parameter space is shown in the right panel of Fig. 4.

As one can see from Fig. 2, g_{BL} and y and Y_{low} remains almost constant throughout the RGE evolution. When the $U(1)_{B-L}$ symmetry is broken, the Z' boson becomes massive with its $M_{Z'} = 2g_{BL}v_{BL}$. Fig. 4 benchmark points (M = 0.1 Mp, M = Mp, 5.67 Mp) on the $m_{Z_{BL}}-g_{BL}(M_P)$ plane, computed at the $U(1)_{B-L}$ breaking scale $\mu = \phi = v_{BL}/\sqrt{2}$. The plots clearly indicate for $g_{BL} \sim O(10^{-2})$ the mass Z_{BL} boson can be of $\mathcal{O}(TeV)$ to satisfy all constraints. For lower g_{BL} values even lighter Z_{BL} mass is allowed, upto ~ 850 GeV.

In terms of the free parameters of the model, namely μ_T and M, it can be seen from right panel of Fig. 4 that $\mu_T \lesssim 50$ TeV is excluded by LHC run-2 data. Note that the analysis is only consistent within the open region limited by $M < 5.67 M_P$ and the curve corresponding to the condition $m_{Z_{BL}} > 850$ GeV.

VI. DISCUSSION & CONCLUSION

We investigated in a minimal B-L conformal extension of the SM the possibility of the B-L Higgs driving inflation in the UV (without any coupling to gravity). In this model, starting from the UV, we explicitly derived the conditions in order to mimic the SM Higgs mass generating mechanism dynamically via perturbative quantum corrections, \acute{a} lá Coleman-Weinberg in the IR. The main findings of the paper are as follows:

- Cosmic inflation happens due to the flatness of the $U(1)_{B-L}$ Higgs potential achieved through bosonic and fermionic quantum corrections. Once the *inflection-point scale* M is fixed, the values of the free parameters of the model, namely, λ_{ϕ} , g_{BL} , y are fixed at the scale M, and its running via RGE determines its value at the lower EW scale.
- Due the nature of the running of λ_{ϕ} near the threshold correction energy scale μ_T , the seesaw scale $v_{BL}/\sqrt{2} \sim \mu_T$ is a good approximation (see Figs. 2 and 3).

⁹ Note due to the abrupt change in value of λ_{ϕ} , as shown in right panel of Fig. 2, we may use $\mu_T \sim v_{BL}$.

- Besides M, the only free parameter in the model is the threshold energy scale μ_T ($\sim v_{BL}/\sqrt{2}$), i.e. the scale at which $U(1)_{B-L}$ symmetry is broken. Once the symmetry is broken happens, ϕ obtains VEV v_{BL} and a term similar to $-m^2|H|^2$ comes into play, mimicking the SM Higgs mechanism $\acute{a} l\acute{a}$ Coleman-Weinberg. The condition for the SM Higgs mass generation determines the combination $\lambda_{H\phi}\mu_T^2$ as $m_h^2 = \lambda_{H\phi}v_{BL}^2 \sim 2\lambda_{H\phi}\mu_T^2$. Therefore, $\lambda_{H\phi}$ is fixed from Higgs VEV (246 GeV), once μ_T is fixed.
- Considering Z_{BL} searches in LHC, particularly upper limits from ATLAS, we get $\mu_T \sim v_{BL}/\sqrt{2} \leq O(80)$ TeV is excluded (see Fig. 4).
- The model predicts $m_{Z_{BL}} \geq 2$ TeV with $g_{BL} \sim O(10^{-2})$ to be consistent with the inflationary cosmology, dynamical generation of EW and Seesaw scales as well as allowed by LHC searches. Such a region will be within the reach of future experiments.
- For the benchmark points (M = 5.67 M_P , μ_T =48.53 TeV), (M = 1 M_P , μ_T = 44.85 TeV) and ($M = 0.1 \ M_P$, μ_T = 96.63 TeV) considered in the model we estimated the reheating temperature $T_{rh} \simeq 12.3$ TeV, 635 GeV and 198.0 GeV respectively and the scales of inflation to be $\mathcal{H}_{inf} = 2.79 \times 10^{12}$ GeV, 1.53×10^{10} GeV and 1.53×10^7 GeV respectively, thus being consistent with BBN limits.

Conformal invariance dictates no scales are fundamental in nature. We showed here that the dynamical scale generation of electroweak physics (EW), heavy neutrino physics (seesaw scale) and the phenomena of inflation can be achieved together purely via quantum corrections in particle theory of fundamental interactions¹⁰ and put constraints and predicted signatures in collider physics. To derive the Coleman-Weinberg potential, we only considered 1-loop fluctuations due to the bosonic and fermionic degrees of freedom. Since our model is minimally coupled to gravity, we do not expect the picture to change due to quantum corrections from the gravity sector. Finally, this work can be extended by a full two-field study of inflation and its effect on primordial non-Gaussianities (see, e.g. Ref. [123] for a review) or other observables like Primordial Blackholes (PBH) (see e.g. Ref. [124]) and secondary Gravitational Waves predictions (see e.g. Ref. [125]).

We envisage that our studies concerning the conformal invariance at the classical level, the interplay of dynamical mass scale generation in the IR and cosmic inflation in UV will

¹⁰ Similar work was considered but in context to non-minimally coupled scalars in Ref. [122].

open up a new direction in future to unified model-buildings in BSM theories, having to explain the dark matter, matter-antimatter asymmetry, inflation, Strong CP and the EW-Planck scales hierarchy problems, under one umbrella, with or without gravity, and have testable laboratory, astrophysical or cosmic observable predictions.

VII. ACKNOWLEDGEMENTS

A.G. and A.P. thanks Arindam Das for discussions. This work is supported in part by the United States, Department of Energy Grant No. DE-SC0012447 (N.O.).

- [1] A. H. Guth, Phys. Rev. D 23, 347 (1981).
- [2] K. Sato, Mon. Not. Roy. Astron. Soc. **195**, 467 (1981).
- [3] D. Kazanas, Astophys.J. **241**, L59 (1980).
- [4] H. Nariai and K. Tomita, Progress of Theoretical Physics 46, 776 (1971).
- [5] A. Starobinsky, Physics Letters B **91**, 99 (1980).
- [6] Y. Akrami et al. (Planck), Astron. Astrophys. 641, A10 (2020), arXiv:1807.06211 [astroph.CO].
- [7] F. L. Bezrukov and M. Shaposhnikov, Phys. Lett. B 659, 703 (2008), arXiv:0710.3755 [hep-th].
- [8] M. Libanov, V. Rubakov, and P. Tinyakov, Phys. Lett. B 442, 63 (1998), arXiv:hep-ph/9807553.
- [9] R. Fakir and W. Unruh, Phys. Rev. D 41, 1783 (1990).
- [10] T. Futamase and K.-i. Maeda, Phys. Rev. D **39**, 399 (1989).
- [11] I. Masina, Phys. Rev. D 98, 043536 (2018), arXiv:1805.02160 [hep-ph].
- [12] N. Okada, M. U. Rehman, and Q. Shafi, Phys. Rev. D 82, 043502 (2010), arXiv:1005.5161
 [hep-ph].
- [13] A. D. Linde, Adv. Ser. Astrophys. Cosmol. 3, 149 (1987).
- [14] R. Kallosh, A. D. Linde, D. A. Linde, and L. Susskind, Phys. Rev. D 52, 912 (1995), arXiv:hep-th/9502069.

- [15] T. Inagaki, R. Nakanishi, and S. D. Odintsov, Astrophys. Space Sci. 354, 2108 (2014), arXiv:1408.1270 [gr-qc].
- [16] N. Okada, S. Okada, and D. Raut, Phys. Rev. D 95, 055030 (2017), arXiv:1702.02938
 [hep-ph].
- [17] S.-M. Choi and H. M. Lee, Eur. Phys. J. C 76, 303 (2016), arXiv:1601.05979 [hep-ph].
- [18] R. Allahverdi, K. Enqvist, J. Garcia-Bellido, and A. Mazumdar, Phys. Rev. Lett. 97, 191304 (2006), arXiv:hep-ph/0605035.
- [19] R. Allahverdi, K. Enqvist, J. Garcia-Bellido, A. Jokinen, and A. Mazumdar, JCAP 06, 019 (2007), arXiv:hep-ph/0610134.
- [20] J. C. Bueno Sanchez, K. Dimopoulos, and D. H. Lyth, JCAP 01, 015 (2007), arXiv:hepph/0608299.
- [21] D. Baumann, A. Dymarsky, I. R. Klebanov, L. McAllister, and P. J. Steinhardt, Phys. Rev. Lett. 99, 141601 (2007), arXiv:0705.3837 [hep-th].
- [22] D. Baumann, A. Dymarsky, I. R. Klebanov, and L. McAllister, JCAP 01, 024 (2008), arXiv:0706.0360 [hep-th].
- [23] M. Badziak and M. Olechowski, JCAP **02**, 010 (2009), arXiv:0810.4251 [hep-th].
- [24] K. Enqvist, A. Mazumdar, and P. Stephens, JCAP 06, 020 (2010), arXiv:1004.3724 [hep-ph].
- [25] R. Cerezo and J. G. Rosa, JHEP 01, 024 (2013), arXiv:1210.7975 [hep-ph].
- [26] S. Choudhury, A. Mazumdar, and S. Pal, JCAP 07, 041 (2013), arXiv:1305.6398 [hep-ph].
- [27] S. Choudhury and A. Mazumdar, (2014), arXiv:1403.5549 [hep-th].
- [28] G. Ballesteros and C. Tamarit, JHEP 02, 153 (2016), arXiv:1510.05669 [hep-ph].
- [29] N. Okada and D. Raut, Phys. Rev. D 95, 035035 (2017), arXiv:1610.09362 [hep-ph].
- [30] E. D. Stewart, Phys. Lett. B **391**, 34 (1997), arXiv:hep-ph/9606241.
- [31] E. D. Stewart, Phys. Rev. D 56, 2019 (1997), arXiv:hep-ph/9703232.
- [32] M. Drees and Y. Xu, JCAP **09**, 012 (2021), arXiv:2104.03977 [hep-ph].
- [33] N. Okada, D. Raut, and Q. Shafi, (2019), arXiv:1910.14586 [hep-ph].
- [34] N. Okada and D. Raut, (2019), arXiv:1910.09663 [hep-ph].
- [35] G. Ballesteros and C. Tamarit, JHEP 02, 153 (2016), arXiv:1510.05669 [hep-ph].
- [36] S.-M. Choi and H. M. Lee, Eur. Phys. J. C 76, 303 (2016), arXiv:1601.05979 [hep-ph].
- [37] Y. Bai and D. Stolarski, (2020), arXiv:2008.09639 [hep-ph].

- [38] K. Dimopoulos, C. Owen, and A. Racioppi, Astropart. Phys. 103, 16 (2018), arXiv:1706.09735 [hep-ph].
- [39] A. Caputo, Phys. Lett. B 797, 134824 (2019), arXiv:1902.02666 [hep-ph].
- [40] V. N. Senoguz and Q. Shafi, Phys. Lett. B 668, 6 (2008), arXiv:0806.2798 [hep-ph].
- [41] K. Enqvist and M. Karciauskas, JCAP 02, 034 (2014), arXiv:1312.5944 [astro-ph.CO].
- [42] N. Okada, D. Raut, and Q. Shafi, Phys. Lett. B 812, 136001 (2021), arXiv:1910.14586 [hep-ph].
- [43] A. Ghoshal, A. Mazumdar, N. Okada, and D. Villalba, Phys. Rev. D 97, 076011 (2018), arXiv:1709.09222 [hep-th].
- [44] A. Ghoshal, Int. J. Mod. Phys. A 34, 1950130 (2019), arXiv:1812.02314 [hep-ph].
- [45] A. Ghoshal, A. Mazumdar, N. Okada, and D. Villalba, Phys. Rev. D 104, 015003 (2021), arXiv:2010.15919 [hep-ph].
- [46] M. Frasca and A. Ghoshal, Class. Quant. Grav. 38, 175013 (2021), arXiv:2011.10586 [hep-th].
- [47] M. Frasca and A. Ghoshal, JHEP **21**, 226 (2020), arXiv:2102.10665 [hep-th].
- [48] M. Frasca, A. Ghoshal, and A. S. Koshelev, (2022), arXiv:2202.09578 [hep-ph].
- [49] T. Biswas and N. Okada, Nucl. Phys. B 898, 113 (2015), arXiv:1407.3331 [hep-ph].
- [50] X.-F. Su, Y.-Y. Li, R. Nicolaidou, M. Chen, H.-Y. Wu, and S. Paganis, Eur. Phys. J. C 81, 796 (2021), arXiv:2108.10524 [hep-ph].
- [51] D. J. Gross and J. Wess, Phys. Rev. D 2, 753 (1970).
- [52] C. G. Callan, S. Coleman, and R. Jackiw, Annals of Physics 59, 42 (1970).
- [53] S. R. Coleman and R. Jackiw, Annals Phys. 67, 552 (1971).
- [54] S. Coleman and E. Weinberg, Phys. Rev. D 7, 1888 (1973).
- [55] C. Englert, J. Jaeckel, V. Khoze, and M. Spannowsky, JHEP 04, 060 (2013), arXiv:1301.4224 [hep-ph].
- [56] S. L. Adler, Rev. Mod. Phys. 54, 729 (1982), [Erratum: Rev.Mod.Phys. 55, 837 (1983)].
- [57] S. R. Coleman and E. J. Weinberg, Phys. Rev. D 7, 1888 (1973).
- [58] A. Salvio and A. Strumia, JHEP 06, 080 (2014), arXiv:1403.4226 [hep-ph].
- [59] M. B. Einhorn and D. R. T. Jones, JHEP 03, 047 (2015), arXiv:1410.8513 [hep-th].
- [60] M. B. Einhorn and D. T. Jones, JHEP 05, 185 (2016), arXiv:1602.06290 [hep-th].
- [61] M. B. Einhorn and D. R. T. Jones, JHEP **01**, 019 (2016), arXiv:1511.01481 [hep-th].
- [62] V. V. Khoze, JHEP **11**, 215 (2013), arXiv:1308.6338 [hep-ph].

- [63] K. Kannike, A. Racioppi, and M. Raidal, JHEP 06, 154 (2014), arXiv:1405.3987 [hep-ph].
- [64] M. Rinaldi, G. Cognola, L. Vanzo, and S. Zerbini, Phys. Rev. D 91, 123527 (2015), arXiv:1410.0631 [gr-qc].
- [65] K. Kannike, G. Hütsi, L. Pizza, A. Racioppi, M. Raidal, A. Salvio, and A. Strumia, JHEP 05, 065 (2015), arXiv:1502.01334 [astro-ph.CO].
- [66] K. Kannike, G. Hütsi, L. Pizza, A. Racioppi, M. Raidal, A. Salvio, and A. Strumia, PoS EPS-HEP2015, 379 (2015).
- [67] N. D. Barrie, A. Kobakhidze, and S. Liang, Phys. Lett. B 756, 390 (2016), arXiv:1602.04901 [gr-qc].
- [68] G. Tambalo and M. Rinaldi, Gen. Rel. Grav. 49, 52 (2017), arXiv:1610.06478 [gr-qc].
- [69] T. Hambye and A. Strumia, Phys. Rev. D 88, 055022 (2013), arXiv:1306.2329 [hep-ph].
- [70] A. Karam and K. Tamvakis, Phys. Rev. D **92**, 075010 (2015), arXiv:1508.03031 [hep-ph].
- [71] K. Kannike, G. M. Pelaggi, A. Salvio, and A. Strumia, JHEP 07, 101 (2016), arXiv:1605.08681 [hep-ph].
- [72] A. Karam and K. Tamvakis, Phys. Rev. D 94, 055004 (2016), arXiv:1607.01001 [hep-ph].
- [73] B. Barman and A. Ghoshal, (2021), arXiv:2109.03259 [hep-ph].
- [74] J. Jaeckel, V. V. Khoze, and M. Spannowsky, Phys. Rev. D 94, 103519 (2016), arXiv:1602.03901 [hep-ph].
- [75] L. Marzola, A. Racioppi, and V. Vaskonen, Eur. Phys. J. C 77, 484 (2017), arXiv:1704.01034 [hep-ph].
- [76] S. Iso, P. D. Serpico, and K. Shimada, Phys. Rev. Lett. 119, 141301 (2017), arXiv:1704.04955
 [hep-ph].
- [77] I. Baldes and C. Garcia-Cely, JHEP 05, 190 (2019), arXiv:1809.01198 [hep-ph].
- [78] T. Prokopec, J. Rezacek, and B. Świeżewska, JCAP 02, 009 (2019), arXiv:1809.11129 [hep-ph].
- [79] V. Brdar, A. J. Helmboldt, and J. Kubo, JCAP 02, 021 (2019), arXiv:1810.12306 [hep-ph].
- [80] C. Marzo, L. Marzola, and V. Vaskonen, Eur. Phys. J. C 79, 601 (2019), arXiv:1811.11169 [hep-ph].
- [81] A. Ghoshal and A. Salvio, JHEP 12, 049 (2020), arXiv:2007.00005 [hep-ph].
- [82] R. Foot, A. Kobakhidze, K. L. McDonald, and R. R. Volkas, Phys. Rev. D 77, 035006 (2008), arXiv:0709.2750 [hep-ph].

- [83] L. Alexander-Nunneley and A. Pilaftsis, JHEP **09**, 021 (2010), arXiv:1006.5916 [hep-ph].
- [84] A. Farzinnia, H.-J. He, and J. Ren, Phys. Lett. B **727**, 141 (2013), arXiv:1308.0295 [hep-ph].
- [85] W. Altmannshofer, W. A. Bardeen, M. Bauer, M. Carena, and J. D. Lykken, JHEP 01, 032 (2015), arXiv:1408.3429 [hep-ph].
- [86] M. Holthausen, J. Kubo, K. S. Lim, and M. Lindner, JHEP **12**, 076 (2013), arXiv:1310.4423 [hep-ph].
- [87] A. Farzinnia and S. Kouwn, Phys. Rev. D 93, 063528 (2016), arXiv:1512.05890 [hep-ph].
- [88] T. Hambye and A. Strumia, Phys. Rev. D 88, 055022 (2013), arXiv:1306.2329 [hep-ph].
- [89] O. Antipin, M. Redi, and A. Strumia, JHEP 01, 157 (2015), arXiv:1410.1817 [hep-ph].
- [90] S. Iso, N. Okada, and Y. Orikasa, Phys. Lett. B 676, 81 (2009), arXiv:0902.4050 [hep-ph].
- [91] S. Iso, N. Okada, and Y. Orikasa, Phys. Rev. D 80, 115007 (2009), arXiv:0909.0128 [hep-ph].
- [92] S. Iso and Y. Orikasa, PTEP **2013**, 023B08 (2013), arXiv:1210.2848 [hep-ph].
- [93] I. Brivio and M. Trott, Phys. Rev. Lett. **119**, 141801 (2017), arXiv:1703.10924 [hep-ph].
- [94] V. Brdar, Y. Emonds, A. J. Helmboldt, and M. Lindner, Phys. Rev. D 99, 055014 (2019), arXiv:1807.11490 [hep-ph].
- [95] A. Salvio, (2020), arXiv:2012.11608 [hep-th].
- [96] L. Buoninfante, A. Ghoshal, G. Lambiase, and A. Mazumdar, Phys. Rev. D 99, 044032 (2019), arXiv:1812.01441 [hep-th].
- [97] M. Frasca, A. Ghoshal, and N. Okada, (2022), arXiv:2201.12267 [hep-th].
- [98] M. Frasca and A. Ghoshal, Class. Quant. Grav. **38**, 175013 (2021), arXiv:2011.10586 [hep-th].
- [99] A. Ghoshal, A. Mazumdar, N. Okada, and D. Villalba, Phys. Rev. D 104, 015003 (2021), arXiv:2010.15919 [hep-ph].
- [100] M. Frasca and A. Ghoshal, JHEP 21, 226 (2020), arXiv:2102.10665 [hep-th].
- [101] A. Ghoshal, Int. J. Mod. Phys. A 34, 1950130 (2019), arXiv:1812.02314 [hep-ph].
- [102] A. Ghoshal, A. Mazumdar, N. Okada, and D. Villalba, Phys. Rev. D 97, 076011 (2018), arXiv:1709.09222 [hep-th].
- [103] R. N. Mohapatra and R. Marshak, Phys. Rev. Lett. 44, 1316 (1980), [Erratum: Phys.Rev.Lett. 44, 1643 (1980)].
- [104] R. Marshak and R. N. Mohapatra, Phys. Lett. B 91, 222 (1980).
- [105] C. Wetterich, Nucl. Phys. B 187, 343 (1981).
- [106] A. Masiero, J. Nieves, and T. Yanagida, Phys. Lett. B 116, 11 (1982).

- [107] R. N. Mohapatra and G. Senjanovic, Phys. Rev. D 27, 254 (1983).
- [108] I. Brivio and M. Trott, Phys. Rev. Lett. **119**, 141801 (2017), arXiv:1703.10924 [hep-ph].
- [109] V. Brdar, Y. Emonds, A. J. Helmboldt, and M. Lindner, Phys. Rev. D 99, 055014 (2019), arXiv:1807.11490 [hep-ph].
- [110] M. Tristram et al., (2021), arXiv:2112.07961 [astro-ph.CO].
- [111] P. Ade et al. (Simons Observatory), JCAP 02, 056 (2019), arXiv:1808.07445 [astro-ph.CO].
- [112] S. Aiola *et al.* (ACT), (2020), arXiv:2007.07288 [astro-ph.CO].
- [113] A. Caputo, Physics Letters B **797**, 134824 (2019).
- [114] G. Aad et al. (ATLAS), Phys. Lett. B 796, 68 (2019), arXiv:1903.06248 [hep-ex].
- [115] Search for high-mass dilepton resonances using $139 \,\text{fb}^{-1}$ of pp collision data collected at $\sqrt{s} = 13 \,\text{TeV}$ with the ATLAS detector, ATLAS-CONF-2019-001, Tech. Rep. (2019).
- [116] S. Schael *et al.* (ALEPH, DELPHI, L3, OPAL, LEP Electroweak), Phys. Rept. **532**, 119 (2013), arXiv:1302.3415 [hep-ex].
- [117] Observation of electroweak production of two jets in association with a Z-boson pair in pp collisions at $\sqrt{s} = 13$ TeV with the ATLAS detector, ATLAS-CONF-2019-033, Tech. Rep. (2019).
- [118] A. M. Sirunyan *et al.* (CMS), JHEP **08**, 130 (2018), arXiv:1806.00843 [hep-ex].
- [119] ATLAS Liquid Argon Calorimeter Phase-II Upgrade: Technical Design Report, Tech. Rep. (CERN, Geneva, 2017).
- [120] A. Das, P. S. B. Dev, Y. Hosotani, and S. Mandal, (2021), arXiv:2104.10902 [hep-ph].
- [121] A. Das, S. Gola, S. Mandal, and N. Sinha, (2022), arXiv:2202.01443 [hep-ph].
- [122] J. Kubo, J. Kuntz, M. Lindner, J. Rezacek, P. Saake, and A. Trautner, JHEP 08, 016 (2021), arXiv:2012.09706 [hep-ph].
- [123] D. Wands, Lect. Notes Phys. 738, 275 (2008), arXiv:astro-ph/0702187.
- [124] J. Garcia-Bellido and E. Ruiz Morales, Phys. Dark Univ. 18, 47 (2017), arXiv:1702.03901 [astro-ph.CO].
- [125] G. Domènech, Universe 7, 398 (2021), arXiv:2109.01398 [gr-qc].