Observations of rapidly growing whistler waves in front of space plasma shock

Jiansen He, ¹ Xingyu Zhu, ¹ Qiaowen Luo, ² Chuanpeng Hou, ¹ Daniel Verscharen, ³ Die Duan, ¹ Wenya Li, ⁴ Jinsong Zhao, ⁵ Tieyan Wang, ⁶ Daniel B. Graham, ⁷ Qiugang Zong, ¹ and Zhonghua Yao⁸

¹School of Earth and Space Sciences, Peking University, Beijing 100871, Beijing, China
 ²School of Atmospheric Sciences, Sun Yat-sen University, Zhuhai, 519000, China
 ³Mullard Space Science Laboratory, University College London, Dorking RH5 6NT, UK
 ⁴State Key Laboratory of Space Weather, National Space Science Center, Chinese Academy of Sciences, Beijing 100190, China
 ⁵Purple Mountain Observatory, Chinese Academy of Sciences, Nanjing 210008, China
 ⁶RAL Space, Rutherford Appleton Laboratory, Harwell Oxford, Didcot OX11 0QX, UK
 ⁷Swedish Institute of Space Physics, Uppsala SE-75121, Sweden
 ⁸Key Laboratory of Earth and Planetary Physics, Institute of Geology and Geophysics, Chinese Academy of Sciences, Beijing 100029,

ABSTRACT

China

Whistler mode wave is a fundamental perturbation of electromagnetic fields and plasmas in various environments including planetary space, laboratory and astrophysics. The origin and evolution of the waves are a long-standing question due to the limited instrumental capability in resolving highly variable plasma and electromagnetic fields. Here, we analyse data with the high time resolution from the multi-scale magnetospheric spacecraft in the weak magnetic environment (i.e., foreshock) enabling a relatively long gyro-period of whistler mode wave. Moreover, we develop a novel approach to separate the three-dimensional fluctuating electron velocity distributions from their background, and have successfully captured the coherent resonance between electrons and electromagnetic fields at high frequency, providing the resultant growth rate of unstable whistler waves. Regarding the energy origin for the waves, the ion distributions are found to also play crucial roles in determining the eigenmode disturbances of fields and electrons. The quantification of wave growth rate can significantly advance the understandings of the wave evolution and the energy conversion with particles.

1. INTRODUCTION

The emission, propagation, and dissipation of plasma waves are fundamental processes in the planetary space, the interplanetary space, and beyond (Le et al. 2013; Narita 2018; Shan et al. 2020; Zong et al. 2020; Burch et al. 2016; Howes 2017; Bruno & Carbone 2013; Verscharen et al. 2019), and are ranked as one of key objectives by various space exploration programs (Burch et al. 2016; Fox et al. 2016). The growth and dissipation of wavelike turbulences are key consequences of energy conversion between fields and particles, which have been a research focus of the space physics community for decades (Stix 1962). The growth of waves could lead to the formation of shocklet or shock structures (Tsurutani et al. 1989). In previous literature, the instability for plasma waves is estimated by calculating the growth rate according to linear plasma theory with a pre-defined background plasma state and magnetic field as the observational input (Bale et al. 2009; Zhao et al. 2019). A direct examination of wave growth rate from spacecraft observations is crucial to validate the theoretical studies. The key barrier to obtain direct observational evidence of wave growth is the limited resolving capability of space instruments, which have a breakthrough due to the successful launch of MMS (Magnetospheric Multiscale) mission. MMS provides state-of-the-art high quality measurements of electromagnetic fields and of the particle species by the FIELDS (Torbert et al. 2016) and FPI (Pollock et al. 2016) instruments, respectively.

The endeavors dedicated to diagnosing field-particle interactions have been recently arousing wide attention and significant concerns. Landau damping of kinetic Alfvén waves is highlighted by the observed correlation between the electron velocity distribution function and the parallel electric field (Gershman et al. 2017; Chen et al. 2019). Phase relations between wave fields and ion differential energy flux were observed, and the energy is suggested to transfer from ions to ion cyclotron waves (Kitamura et al. 2018). The spectra of turbulence dissipation rate were provided for ion cyclotron waves and kinetic Alfvén waves in magnetosheath turbulence (He et al. 2020). However, these recent

investigations are limited to low frequencies, and have never exceeded the ion gyro-frequency. The growth process whistler waves at higher frequencies, which are ubiquitous and crucial for understanding high-frequency kinetic physics in multiple plasma environments (Wilson et al. 2013; Stansby et al. 2016). For whistler waves, the correlated change of the electron velocity distribution has not been presented before. Its phase coherence with the perturbations of electromagnetic field is also yet to be confirmed. We target the foreshock region to investigate the growing process of whistler waves, since the plasma number density is sufficiently high for a detection at the time scale of electron gyro-motion and the magnetic field is weak enough for the gyro-motion to be captured by the detector recording. As a result, we reveal the comprehensive process of the field-particle interaction at a high measurement cadence, manifesting the ongoing rapid growth of whistler waves, which finally evolve to large amplitudes and contribute to shocklet formation. The field-particle coupling for whistler waves of this work is a crucial constituent of the collisionless shock physics, especially for the energy deposit and conversion of a supercritical shock.

2. OBSERVATIONAL ANALYSIS

2.1. Observation of Whistler Waves as Precursor Signal in Foreshock

MMS travelled in the upstream region of the terrestrial bow shock at 08:31 UT on 2015-10-25 (Figure 1a). Supercritical shocks like the Earth's bow shock are typical in the heliosphere when the supersonic solar wind is hindered by a planetary magnetosphere, forming foreshocks in their upstream regions (Eastwood et al. 2005; Turner et al. 2020). Burst-mode measurements of the fields and particles with high quality and high cadence provide an opportunity to reveal the process of field-particle interactions. In Figure 1, we show the wave signatures of different measurement variables. We note that the wave activity is adjacent to a magnetic pulse structure likely to be a shocklet/short large-amplitude magnetic structure (SLAMS) (see Figure 1b & 1c), which is a typical structure in the foreshock and speculated to nonlinearly evolve from oblique whistler waves (Wilson 2016). The magnetic field vectors oscillate in phase with the electron bulk velocities (Figure 1d & 1e), and both of them rotate quasi-circularly in the L-M plane in LMN coordinates (Figure 2) (see Methods section for the coordinates definition). On the contrary, the ions' bulk velocity exhibits a much weaker oscillation leaving the current density oscillation mainly contributed by electrons' bulk velocity (Figure 1f). The electric field vectors also experience quasi-periodic oscillations (Figure 1g). Note that, we use $-V_e \times B$ to approximate the E_z component since the quality of E_z as measured by the Axial Double Probe (ADP) instrument is not as good as E_x and E_y measured by the Spin-plane Double Probe (SDP) instrument. This approximation would somewhat underestimate the growth rate but does not affect the conclusion. We find the wave propagation in the solar wind flow frame to be in the upwind/sunward direction, based on both the multi-spacecraft timing method (Paschmann & Daly 1998) and the Singular-Value Decomposition method (Santolík et al. 2003). Therefore, we identify that the wave activity is associated with quasi-parallel right-hand polarized whistler waves, which changes to a left-hand polarization in the spacecraft frame due to Doppler-shift effect. The waves' relative amplitude is large ($|\delta B|/B_0>1$), indicating a nonlinear state. Quasi-parallel propagating whistler waves with constant magnitudes of the transverse bulk velocity and magnetic field fluctuations are solutions of the full nonlinear multi-fluid equations for all wave amplitudes (Marsch & Verscharen 2011). Therefore, we can use the theoretical prediction from the linear plasma wave theory to investigate the essential physics behind our observations.

2.2. Observation of Field-Particle Correlation for the Whistler Waves

In the Earth centered reference frame, the observed ion velocity distribution function (f_i) consists of two distinct populations: an Earthward core population of solar wind ions and an anti-Earthward beam population of ions reflected from the bowshock (Figure 3a1 & 3a2). The whistler wave's fluctuating magnetic field vectors are also illustrated in velocity space, gyrating like the ridges of an umbra around the ion core population. The non-Maxwellian ions are likely to drive plasma instabilities and excite waves. However, before this work, it still remains a long-lasting challenge to capture the growing process of wave activity since the essential field-particle interaction responsible for the energy transfer has yet to be revealed. What would happen to electrons for coupling under the condition of non-Maxwellian ions?

The oscillation of the electron velocity distribution function (δf_e) as a perturbation related to the eigenmode represents the key role of particles in the process of field-particle interaction. We find that positive (red) and negative (blue) δf_e are located almost opposite to one another and gyrate in velocity space with the same period as that of the fluctuating electromagnetic fields ($\delta E'$ (green), δB (yellow)) (Figure 3b1-3b8, also supplementary Animation 1). Moreover, the electric field vector always points towards positive δf_e during the entire wave period, showing that the

energy is transferred from the particles to the fields rather than the inverse. The good phase correlation between the $\delta E'$'s azimuthal angle (ϕ (enhanced – $f_{\rm e}$)) is also illustrated in Figure 3c1 and 3c2.

2.3. From Field-Particle Correlation to Wave Growth

The Vlasov equation, which involves the background and disturbed velocity distributions as well as the disturbed electromagnetic fields, can be expressed as

$$\frac{\partial}{\partial t}(f_0 + \delta f) + \frac{q}{m}(\delta \mathbf{E} + \mathbf{V} \times \delta \mathbf{B}) \cdot \nabla_V(f_0 + \delta f) + \mathbf{V} \cdot \nabla_X(f_0 + \delta f) = 0$$
(1)

where f_0 , δf , δE , and δB are the background velocity distribution, the wave-disturbed velocity distribution, and the wave electric and magnetic fields, respectively. The electric field part in the Lorentz force is responsible for the energy transfer between fields and particles, while the magnetic field part contributes to the energy transfer of the particles themselves between the parallel and perpendicular directions. Therefore, the term $\delta E \cdot \nabla_V \delta f$ is crucial for investigating the time-integrated effect of energy transfer between fields and particles. This term relates directly to the rate of change of the field energy and particles kinetic energy:

$$\frac{\partial}{\partial t} \left(\frac{\delta B^2}{2\mu_0} \right) \sim -\int \frac{\partial}{\partial t} \left(f_0 + \delta f \right) V^2 d\mathbf{V} \sim -2 \frac{q}{|q|} \frac{|q|}{m} \int \left(\delta E_{\parallel} \delta f V_{\parallel} + \delta E_{\perp 1} \delta f V_{\perp 1} + \delta E_{\perp 2} \delta f V_{\perp 2} \right) d\mathbf{V} \tag{2}$$

Therefore, for $\frac{q}{|q|} < 0$ like in the case of electrons, if $\langle (\delta \boldsymbol{E} \cdot \boldsymbol{V}) \, \delta f \, (\boldsymbol{V}) \rangle > 0$, which means that the sense of correlation between δf and $\delta \boldsymbol{E}$ is the same as the sense of correlation between $\delta \boldsymbol{V}$ and δf , then magnetic field energy increases with time $\left(\frac{\partial}{\partial t} \left(\left\langle \frac{\delta B^2}{2\mu_0} \right\rangle \right) > 0\right)$.

2.4. Measurement of the Growth Rate Spectrum

Following the formula provided by He et al. (2019), the spectrum of energy conversion rate as a function of frequency reads as

$$\varepsilon_{\rm JE} = \frac{1}{4} \left(\delta \widetilde{\boldsymbol{J}} \cdot \delta \widetilde{\boldsymbol{E}}^* + \delta \widetilde{\boldsymbol{J}}^* \cdot \delta \widetilde{\boldsymbol{E}} \right) \tag{3}$$

where \widetilde{J} , \widetilde{J}^* , \widetilde{E} , and \widetilde{E}^* represent the spectral coefficients and corresponding conjugate counterparts of δJ and δE , respectively. Dividing $\varepsilon_{\rm JE}$ by the wave electromagnetic field energy density spectra, we obtain the following growth/damping rate spectrum,

$$\gamma = -\frac{1}{2} \frac{1}{4} \frac{\left(\delta \widetilde{J} \cdot \delta \widetilde{E}^* + \delta \widetilde{J}^* \cdot \delta \widetilde{E}\right)}{|\delta \widetilde{B}|^2 / 2\mu_0 + \varepsilon_0 |\delta \widetilde{E}|^2 / 2} \tag{4}$$

The time-frequency spectrum of field-particle energy transfer rate $\varepsilon_{\rm JE}(t,f)$ shows an evident strip near a frequency of 2 Hz (Figure 4a & 4c). According to the relation $\varepsilon_{\rm JE}(t,f) \sim \gamma \delta B^2$ (He et al. 2019), we obtain the time-averaged growth rate spectra $(\gamma_{\parallel}(f), \gamma_{\perp}(f), \text{ and } \gamma_{\rm trace}(f))$ as a function of frequency, manifesting that $\gamma_{\perp}(f)$ and $\gamma_{\rm trace}(f)$ show a distinct bump standing out from the background of the zero growth rate spectrum (Figure 4b & 4d). We note that the first half of the time interval has larger growth rate and larger amplitude than the second half. Such difference of wave activity between the first and second halves owes to the difference in ion velocity distribution, which has a more pronounced ion-ion drift distribution in the first half.

3. THEORETICAL EXPLANATION

3.1. Full Set of Eigenmode Solutions Based on Plasma Wave Theory

We inherit from previous works and develop a new code package called "Plasma Kinetics Unified Eigenmode Solutions" (PKUES) to calculate the eigenmode fluctuations comprehensively under the observed plasma conditions. The set of parameters for the plasma conditions are listed as follows: $\beta_{\parallel c} = 6.5$, $T_{\perp c}/T_{\parallel c} = 10.2$, $T_{\perp b}/T_{\parallel b} = 1.3$, $n_b/n_c = 0.5$, $T_{\parallel b}/T_{\parallel c} = 1.1$, $v_d/c = -9.5 \times 10^{-4}$, $w_{\parallel c}/c = 2.0 \times 10^{-4}$, $T_{\parallel e}/T_{\parallel c} = 0.7$, $T_{\perp e}/T_{\parallel e} = 1.1$, where $\beta_{\parallel c}$ is the proton core-population's parallel plasma beta value, $T_{\perp c}/T_{\parallel c}$ is the proton core-population beam-population to proton core-population, $T_{\parallel b}/T_{\parallel c}$ is the parallel temperature ratio between proton beam-population and proton

core-population, $v_{\rm d}/c$ is the core-beam drift speed normalized to the light speed, $w_{\parallel \rm c}/c$ is the proton core-population's parallel thermal speed as normalized to the light speed, $T_{\parallel \rm e}/T_{\parallel \rm c}$ is the parallel temperature ratio between the electron and proton core population, and $T_{\perp \rm e}/T_{\parallel \rm e}$ is the electron's thermal anisotropy.

First, we use and modify the dispersion relation solver tool "Plasma Dispersion Relation Kinetics" (PDRK) (Xie & Xiao 2016), which transforms the dispersion relation to a standard matrix eigenvalue problem of an equivalent linear system, to calculate all the possible solutions of eigenmodes at one time. Our modifications/improvements of PDRK consist of the following three steps: (1) We add the calculation of magnetic helicity and magnetic compressibility to help with the wave mode selection. (2) We distinguish different branches with different colors when displaying the dispersion relations of all wave modes. (3) We realize the function of interactive operation in the part of wave mode selection to select the solutions along the dispersion relation, avoiding manual input of wave model solution.

We then manually choose the most plausible wave mode out of all eigenmode solutions according to the requirement that a selection of critical criteria agree with the observations: type of polarization (e.g., right hand circular polarization), Doppler-shifted wave frequency (i.e., wave frequency in the spacecraft reference frame), transport ratio of fluctuation variables (e.g., large ratio of $|\delta E|/|V_A\delta B|$), and sign of the growth rate (e.g., positive γ for growth process). After determining the most consistent eigenmode with our observations, we then calculate the other fluctuation quantities, e.g., ion and electron fluctuating number densities and bulk velocity vectors, which are not addressed in the PDRK package. Similar to the "New Hampshire Dispersion Solver" (NHDS) (Verscharen & Chandran 2018), we also calculate the disturbed ion and electron velocity distributions according to Chapter 10 in the book by Stix (1992). We incorporate the functions of both codes, PDRK and NHDS, and develop a new code package called "Plasma Kinetics Unified Eigenmode Solutions" (PKUES).

3.2. Similar Field-Particle Correlation Reproduced in Theoretical Model

The ion-ion drift instability and the associated excited whistler waves as witnessed by MMS are confirmed with the prediction from plasma wave theory (Gary 1991). Using background plasma parameters consistent with the observations, the ion VDF with an ion-ion core-beam drift and the electron VDF lead to whistler waves in linear theory with the properties as those observed in MMS (Figure 5a & 5b). Plasma wave theory predicts that the whistler wave is the unstable eigenmode in this case (see Figure 5c & 5d) for its dispersion and growth rate relations). The wave fluctuations of the magnetic field, electric field, electron bulk velocity, and current density are sampled from the wave tail to the wave head (Figure 5e-5h) for comparison with the observations in the spacecraft reference frame, where the whistler waves propagate upstream but are convected back by the solar wind flow.

The theoretically predicted phase coherence between the gyrated disturbed electron velocity distribution ($\delta f_{\rm e}$) and the gyrated wave electromagnetic field vectors ($\delta E'$ and δB) is of great importance for understanding the relevant field-particle interactions (Figure 6a-6d, also supplementary Animation 2). Again both the electric and magnetic field vectors ($\delta E'$ and δB) point towards positive $\delta f_{\rm e}$, where the angle between $\delta E'$ and δB is smaller than 90°, clearly suggesting the ongoing process of energy transfer from particles to fields and the enhancement of wave electromagnetic field energy. This particle-to-field energy transfer is also confirmed by the azimuthal-angle correlation between the enhanced $f_{\rm e}$ and the wave electric field $\delta E'$ (Figure 6e & 6f), and the time sequence of $\delta J \cdot \delta E'$ which shows a negative level on average (Figure 6g).

4. SUMMARY AND DISCUSSION

We take full advantages of the MMS satellite in measuring fields and particles with state-of-art high quality. We witness the growth of whistler waves at a high measurement cadence in space plasmas. As the characteristic perturbations in the unstable whistler waves, we reveal the disturbed electron velocity distribution ($\delta f_{\rm e}$) and find it to be gyrating in phase with the disturbed electromagnetic field vectors, where the field vectors ($\delta E'$ and δB) point towards positive $\delta f_{\rm e}$. We conclude that such phase correlations between $\delta f_{\rm e}$ and $\delta E'$ are directly evidence of the energy transfer from particles to fields ($\delta J \cdot \delta E' < 0$) that leads to the growth and emission of whistler waves. The wave frequency is estimated to be $\omega_{\rm SC} \sim 2.5$ Hz in the spacecraft reference frame, and $\omega_{\rm PL} \sim 16$ Hz in the plasma reference frame. The normalized growth rate is comparable in order of magnitude between the direct observation ($\gamma_{\rm obs} \sim 3$ Hz) and the theoretical prediction ($\gamma_{\rm theory} \sim 1$ Hz). We also obtain the spectrum of growth rate as a function of frequency directly from the in situ measurements. We identify and attribute the free-energy source for the whistler wave's unstable growth to the proton's "core-beam-drift" velocity distribution.

The scenario of whistler waves growth revealed in this work (Figure 7) helps to understand the mystery of the origin of whistler waves, which are ubiquitous in various plasma environments. Our observational and theoretical studies are

important to define a paradigm on how to explore field-particle couplings and how to quantify the coupling efficiency in collisionless plasmas. In principle, both ions and electrons are linked with and coupled through the electromagnetic fields. However, their dynamic evolution along with the wave fields is distinct from one another in this instability. As the source of free energy, the drifting ion beam population is scattered and decelerated by the Lorentz force as the 2nd order cross product of the disturbed ion beam fluid velocity with the disturbed magnetic field. The scattered and decelerated ion beam would modify the eigenmode's polarizations, changing the phase relation between δf_e and $\delta E'$ hence saturating the growth of whistler waves. However, the ion beam's disturbed velocity at the wave frequency cannot be well observed by the MMS plasma instrument, the angular resolution of which makes it difficult to achieve this goal. More advanced space missions dedicated to measuring the solar wind plasma turbulence in the vast heliosphere with an ultra-high angular resolution are required to accomplish the objective of revealing the mysteries of turbulence dissipation and cyclotron wave's prevalence.

We are grateful to the MMS team for their efforts of operating the measurements, calibrating the raw data, and making the calibrated data available to the public. We also thank the team of 3DView, which is maintained mainly by IRAP/CNES. The work at Peking University is supported by NSFC under contracts 41874200 and 42174194. The work at Sun Yat-sen University is supported by NSFC through grants 41774186. D.V. from UCL is supported by the STFC Ernest Rutherford Fellowship ST/P003826/1 and STFC Consolidated Grant ST/S000240/1. This work is also supported by CNSA under contracts No. D020301 and D020302 and supported by the Key Research Program of the Institute of Geology & Geophysics, CAS, Grant IGGCAS- 201904. About data availability: The MMS dataset analyzed in this work is publicly available at https://lasp.colorado.edu/mms/sdc/public/. About code availability: The code for the tool package of "Plasma Kinetics Unified Eigenmode Solutions" (PKUES) is available at https://github.com/PKU-Heliosphere/PKUES.

REFERENCES

Bale, S. D., Kasper, J. C., Howes, G. G., et al. 2009, Phys. Rev. Lett., 103, 211101,

doi: 10.1103/PhysRevLett.103.211101

Bruno, R., & Carbone, V. 2013, Living Reviews in Solar Physics, 10, 2, doi: 10.12942/lrsp-2013-2

Burch, J. L., Moore, T. E., Torbert, R. B., & Giles, B. L. 2016, SSRv, 199, 5, doi: 10.1007/s11214-015-0164-9

Chen, C. H. K., Klein, K. G., & Howes, G. G. 2019, Nature Communications, 10, 740,

doi: 10.1038/s41467-019-08435-3

Eastwood, J. P., Lucek, E. A., Mazelle, C., et al. 2005, SSRv, 118, 41, doi: 10.1007/s11214-005-3824-3

Fox, N. J., Velli, M. C., Bale, S. D., et al. 2016, SSRv, 204, 7, doi: 10.1007/s11214-015-0211-6

Gary, S. P. 1991, Space Science Reviews, 56, 373

Gershman, D. J., F-Viñas, A., Dorelli, J. C., et al. 2017, Nature Communications, 8, 14719,

doi: 10.1038/ncomms14719

He, J., Zhu, X., Verscharen, D., et al. 2020, 898, 43, doi: 10.3847/1538-4357/ab9174

He, J., Duan, D., Wang, T., et al. 2019, 880, 121, doi: 10.3847/1538-4357/ab2a79

Howes, G. G. 2017, Physics of Plasmas, 24, 055907, doi: 10.1063/1.4983993 Kitamura, N., Kitahara, M., Shoji, M., et al. 2018, Science, 361, 1000, doi: 10.1126/science.aap8730

Le, G., Chi, P. J., Blanco-Cano, X., et al. 2013, Journal of Geophysical Research: Space Physics, 118, 2809, doi: https://doi.org/10.1002/jgra.50342

Marsch, E., & Verscharen, D. 2011, Journal of Plasma Physics, 77, 385, doi: 10.1017/S0022377810000541

Narita, Y. 2018, Living Reviewan in Solar Physics, 15, 2, doi: 10.1007/s41116-017-0010-0

Paschmann, G., & Daly, P. W. 1998, ISSI Scientific Reports Series, 1

Pollock, C., Moore, T., Jacques, A., et al. 2016, SSRv, 199, 331, doi: 10.1007/s11214-016-0245-4

Santolík, O., Parrot, M., & Lefeuvre, F. 2003, Radio Science, 38, 1010, doi: 10.1029/2000RS002523

Shan, L., Du, A., Tsurutani, B. T., et al. 2020, ApJL, 888, L17, doi: 10.3847/2041-8213/ab5db3

Stansby, D., Horbury, T. S., Chen, C. H. K., & Matteini, L. 2016, ApJL, 829, L16, doi: 10.3847/2041-8205/829/1/L16

Stix, T. H. 1962, The Theory of Plasma Waves

—. 1992, Waves in plasmas

Torbert, R. B., Russell, C. T., Magnes, W., et al. 2016, SSRv, 199, 105, doi: 10.1007/s11214-014-0109-8

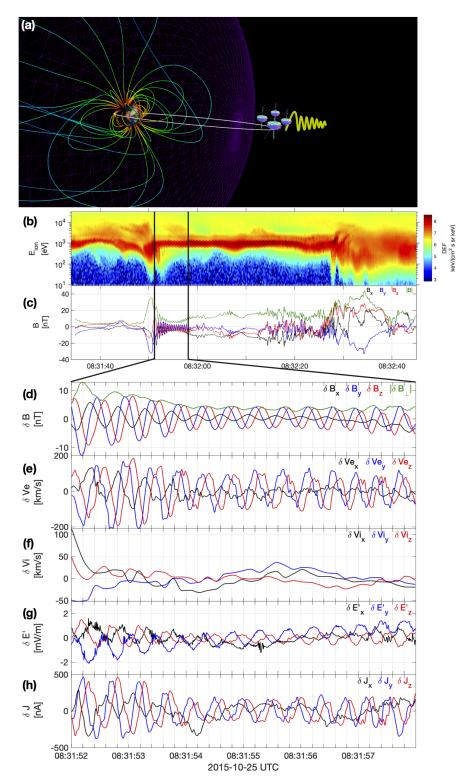


Figure 1. The MMS spacecraft outside Earth's bowshock observe an event of large-amplitude whistler waves. (a) Sketch of particles and waves measured by MMS in front of the bow shock. The two "+" circles represent the solar wind protons and shock-reflected protons. The yellow lines denote interplanetary magnetic field lines according to Parker spiral model. (b) Ion energy spectrum of differential flux density in a longer interval including the event marked by the two vertical lines. (c) Time sequences of magnetic field components in a longer interval. (d) Oscillations of the magnetic field (δB) . (e) Correlated oscillations of the electron fluid velocity (δV_e) . (f) Weak oscillations of the ion fluid velocity (δV_i) . (g) Oscillations of the electric field in the ion mean bulk flow frame $(\delta E')$. (h) Oscillations of the current density (δJ) .

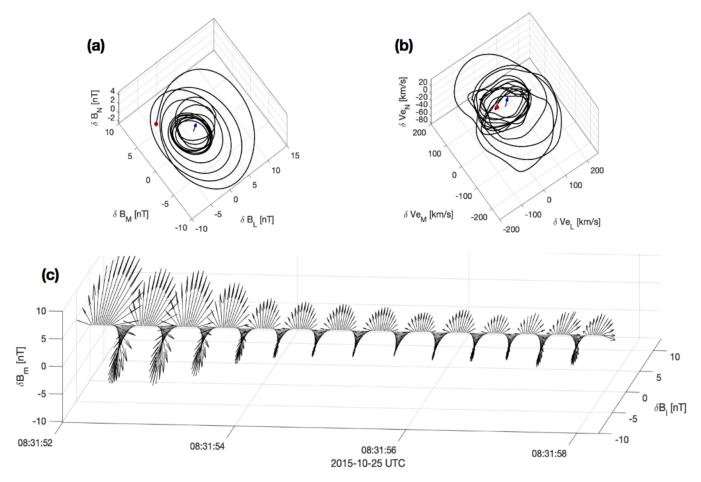


Figure 2. Magnetic field and electron fluid velocity disturbances show right-handed polarization which is typical for whistler waves. (a & b) Hodograms of the fluctuating magnetic field vectors (δB) and the electron fluid velocity vectors ($\delta V_{\rm e}$) in LMN coordinates as transformed from GSE coordinates through MVA. (c) Arrangement of fluctuating magnetic field vector (δB) in chronological order.

8 HE ET AL.

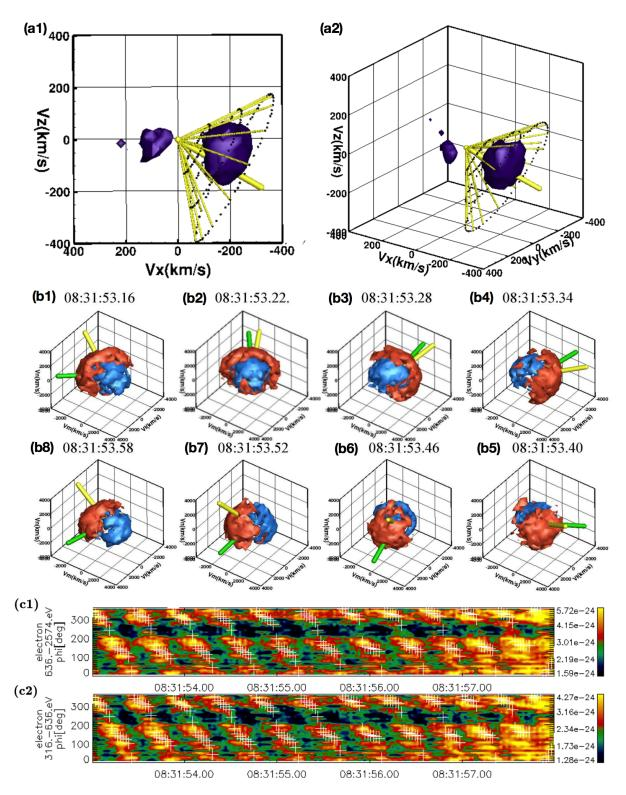


Figure 3. Ion-ion drift velocity distribution as the source of free energy to excite whistler waves. Clear correlations between the electromagnetic wave field and the electron velocity distributions show the field-particle interactions that drive the growth of whistler waves. (a1 & a2) Ion velocity distribution in the GSE coordinates characterized by a pattern of "core-beam-drift": the dark purple surfaces on the right and left sides of the origin show the solar wind ions as the core population and the shock-reflected ions as the beam population. The global mean magnetic field vector (\mathbf{B}_0) and the local magnetic field vectors ($\mathbf{B}_0 + \delta \mathbf{B}$) (disturbed by the wave fluctuations) are denoted by the thick and thin yellow sticks, respectively. (b1-b8) Disturbed electron velocity distributions in the LMN coordinates (red isosurface for $\delta f_e > 0$, blue isosurface for $\delta f_e < 0$) rotate in phase with the wave electromagnetic field vectors ($\delta \mathbf{B}$ by green stick, $\delta \mathbf{E}'$ by yellow stick) at sub-second periods. (c1-c2) We find a correlation between the azimuthal angle distribution of electron phase space densities (colored background) and the azimuthal angles of the wave electric field vectors (white crosses).

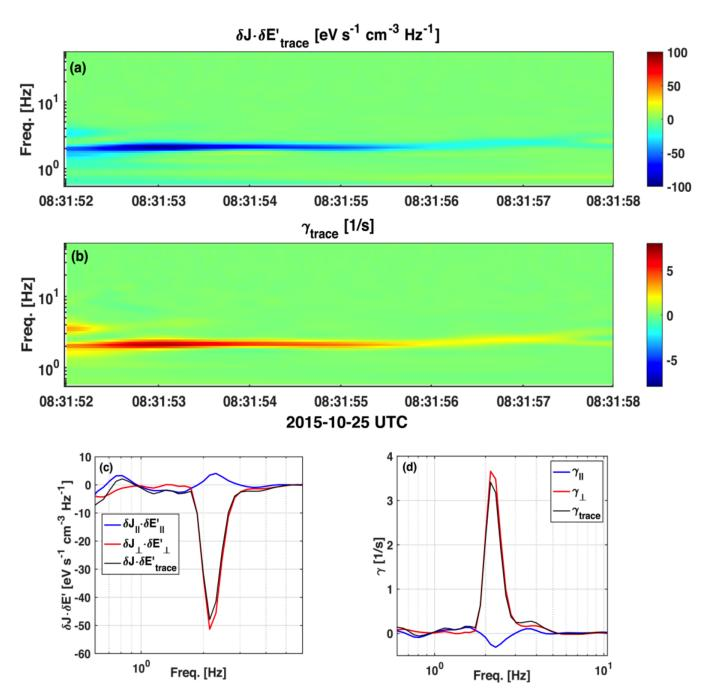


Figure 4. Evidence for ongoing enhancements of wave activity encountered by MMS. (a) Spectrum of $\delta J \cdot \delta E'$ in a time-period diagram. (b) Spectrum of gamma, normalized growth rate, in the time-period diagram. (c) Frequency profiles of $\delta J_e \cdot \delta E'$ including the trace and the components in the parallel and perpendicular directions. (d) Frequency profiles of gamma (normalized energy conversion rate).

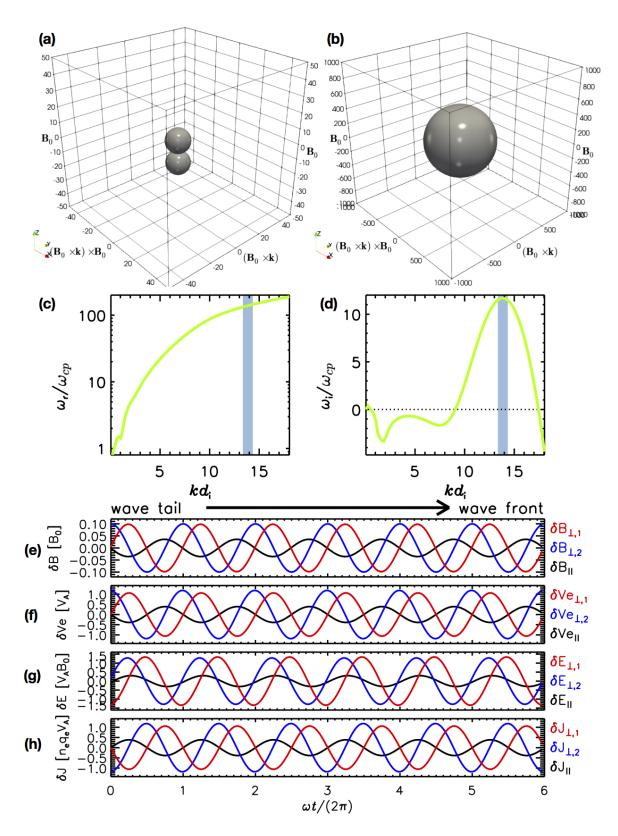


Figure 5. Eigenmode instability driven by non-Maxwellian ion phase space density as predicted from linear theory of plasma kinetics. (a) Ion phase space density with the integrated multi-order moments of the two populations. This theoretical result is similar to the results of our ion observations. (b) Electron phase space density. The integrated multi-order moments are also similar to those of our observations. (c) Dispersion relation and (d) growth rate profile of right-hand polarized whistler waves based on the given ion and electron background velocity distributions. (e-h) Time sequences of the disturbed magnetic field vectors, electron bulk velocity vectors, electric field vectors, and current density vectors.

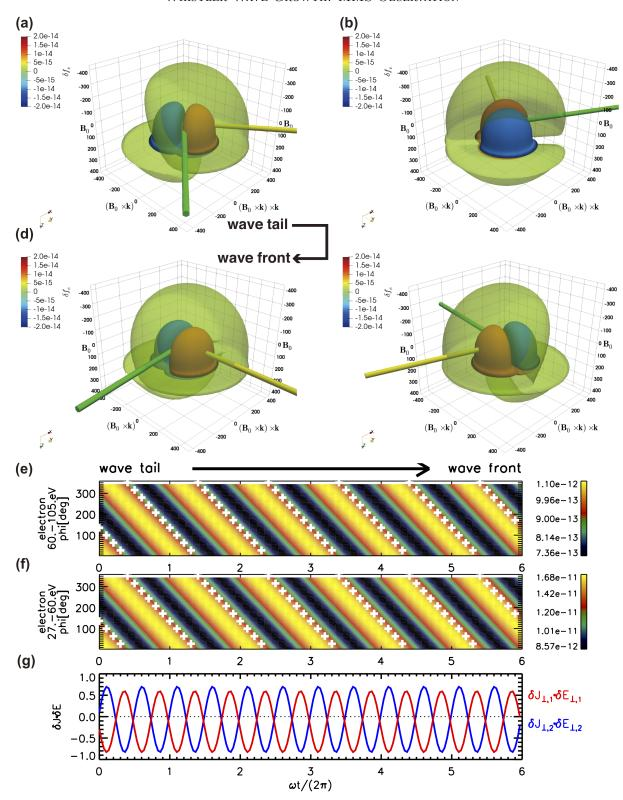


Figure 6. Analysis of field-particle correlations, which are the key underlying concept of secular wave-particle interactions and reponsible for the growth of wave activity. (a-d) Correlations between perturbation of the electron phase space density ($\delta f_{\rm e}$: red isosufrace for $\delta f_{\rm e} > 0$, blue isosurface for $\delta f_{\rm e} < 0$, green isosurface for $f_{\rm e0} + \delta f_{\rm e}$) and the electromagnetic field vectors (yellow stick for δE , green stick for δE). (e-f) Correlation between the azimuthal angle of the fluctuating electron velocity distribution $\phi_{\delta f_{\rm e}}(t)$. The angle of a temporally local maximum $\delta f_{\rm e}(t,\phi)$, and the azimuth angle of the fluctuating electric field $\phi_{\delta E}(t)$ serve as proxies. (g) Time sequences of the energy conversion rate from particles to electromagnetic fields (red for $\delta J_{\rm e, \perp 1} \cdot \delta E_{\perp 1}$, blue for $\delta J_{\rm e, \perp 2} \cdot \delta E_{\perp 2}$).

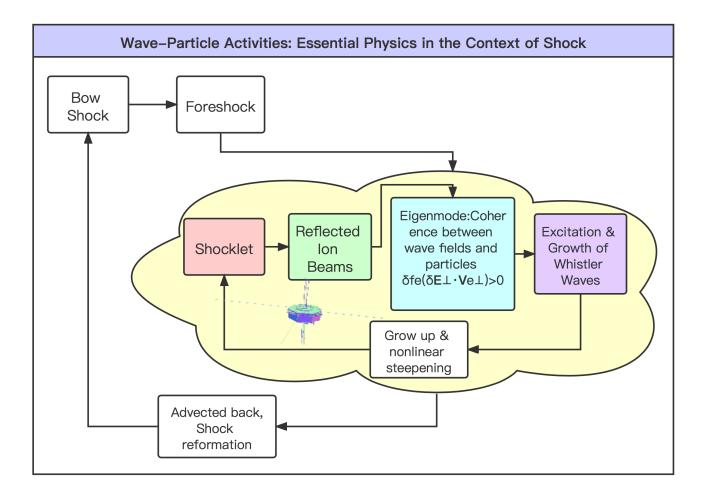


Figure 7. Fundamental physics of field-particle interactions taking place in the foreshock region of planetary bow shock. The drift between solar wind ions and shock-reflected ions in velocity space is intrinsically unstable and determines the dominant eigenmode together that transfers the free energy between fields and particles. Perturbations of the EM-fields and the electron velocity distribution associated with this dominant eigenmode couple to drive the whistler waves, which then evolve into nonlinear large amplitude and may contribute to the reformation of shocklet and shock.

Tsurutani, B. T., Smith, E. J., Brinca, A. L., Thorne, R. M., & Matsumoto, H. 1989, Planetary and Space Science, 37, 167,

doi: https://doi.org/10.1016/0032-0633(89)90004-4

Turner, D. L., Liu, T. Z., Wilson, L. B., et al. 2020, Journal of Geophysical Research (Space Physics), 125, e27707, doi: 10.1029/2019JA027707

Verscharen, D., & Chandran, B. D. G. 2018, Research Notes of the American Astronomical Society, 2, 13, doi: 10.3847/2515-5172/aabfe3

Verscharen, D., Klein, K. G., & Maruca, B. A. 2019, Living Reviews in Solar Physics, 16, 5, doi: 10.1007/s41116-019-0021-0 Wilson, L. B. 2016, Washington DC American Geophysical Union Geophysical Monograph Series, 216, 269, doi: 10.1002/9781119055006.ch16

Wilson, L. B., Koval, A., Szabo, A., et al. 2013, Journal of Geophysical Research (Space Physics), 118, 5, doi: 10.1029/2012JA018167

Xie, H., & Xiao, Y. 2016, Plasma Science and Technology, 18, 97, doi: 10.1088/1009-0630/18/2/01

Zhao, J., Wang, T., Shi, C., et al. 2019, 883, 185, doi: 10.3847/1538-4357/ab3bd1

Zong, Q., Escoubet, P., Sibeck, D., Le, G., & Zhang, H. 2020, Dayside Magnetosphere Interactions (Wiley Online Library)