The Rendering from the Periodic System of the Elements on the stability, elastic, and electronic properties of M2AC phases

Erxiao Wu a,b,c,1, Yiming Zhang a,c,1, Mian Li a,c, Youbing Li a,c, Kan Luo a, Shiyu Du a,c,*, Qing Huang a,c,** ^aEngineering Laboratory of Advanced Energy Materials, Ningbo Institute of Materials Technology and Engineering, Chinese Academy of Sciences, Ningbo 315201, China.

^bUniversity of Chinese Academy of Sciences, Beijing 100049, China. ^cQianwan Institute of CNiTECH, Ningbo 315460, China.

ABSTRACT

MAX phases are nanolaminated ternary materials that combine metallic and ceramic properties. Currently, the A-site elements replacement in traditional ones by later transition-metals opens a door to explore new types of MAX phases. In this work, we performed a systematic first-principle study to explore trends in stability, electronic structure and mechanical properties of 288 compositions of M₂AX phases (M=Ti, V, Cr, Zr, Nb, Mo, Hf, Ta, W; A=Al, Si, P, S, Ga, Ge, As, Se, In, Sn, Sb, Te, Tl, Pb, Bi, Mn, Fe, Co, Ni, Cu, Zn, Tc, Ru, Rh, Pd, Ag, Cd, Os, Ir, Pt, Au, Hg; X=C). Such a dataset, combined with the rigid-band model been applied to most transition metal carbides, shows us the fundamental trends in bonding mechanisms and mechanical properties of MAX phases endowed with the periodic arrangements of M/A-site elements. It worth noting, in particular, the M-A *d-d* interactions of MAX phases uniquely contribute to the elastic constant C₃₃.

1. Introduction

The $M_{n+1}AX_n$ (n = 1~3) phases are nanolaminated ternary carbides and nitrides with hexagonal crystal structure (space group $P6_3/mmc$); where "M" belongs early transition metals, "A" is an element mostly from group 13 or 14, and X is C and/or N [1, 2]. The combination of both metallic and ceramic properties brings about their potential applications as high-temperature electrodes [3], components with resistance to friction and wear [4], structural material in extreme environment [5-8]. The discoveries of in-plane solid-solutions and out-of-plane ordered phases open the doors for their family expansion. More fascinating, MAX phases play indispensable roles in 'top-down' synthesis of their 2D counterparts, MXenes; which have shown their potentials for prospective applications [9, 10]. At present, a large number of MAX phases, with different types of M and A elements, have been experimentally reported or theoretically predicted; continually broadening their family members, as well as opening pathways to explore novel MAX phases [11-17].

Due to their chemical diversity, as well as tunable physical and chemical properties; it deserves to explore new types of MAX phases that beyond the currently known configurations. Owing to time and cost constraints, it is impractical to investigate the synthesizability of all possible MAX phases, as well as their corresponding properties, using experimental techniques. In contrast, theoretically to initially predict the formability of potential MAX phases and their properties, and subsequently, to provide guidance for the experimental synthesis is quite feasible. During the past decade, high-throughput computation strategy [18-21] has been introduced in for the explorations of potential MAX phases. Cover et al. [4] carried out computational survey of the elastic properties of 240 elemental combinations using first-principles calculations; and revealed the governing role of the A element and its interaction with the M element on the c axis compressibility and shearability of the material, as well as the minor role of the X element. Keast et al. [22] utilized density-functional theory (DFT) to study the stability of five distinct systems (Ti-Al-C, Ti-Si-C, Ti-Al-N, Ti-Si-N, and Cr-Al-C, with $n = 1 \sim 4$) by comparing the total energies to that of competing phases. Dahlqvist *et al.* [23] studied the stability trends of MAX phases with M = Sc, Ti, V, Cr, Mn including a set of known most competing phases; and suggest that the maximum stability is reached for V and Ti as a transition metal for C- and N-containing MAX phases, respectively. Aryal et al. [24] performed the calculations on 792 different MAX phases and found that 665 are thermodynamically and elastically stable. Ashton et al. [25] employed DFT-based approach to calculate the formation energies of 216 pure M₂AX pahses and 10314 solid solutions relative to their competing phases. Ohmer et al. [26, 27] investigated stability and physical properties of the MAX phases with the chemical formula M₂AX, with the "M" element being one of the 3d, 4d, or 5d transition metal elements, the "A" element being a main group element, and X being either C or N. Recently, Khaledialidusti et al. [28] studied the synthesizability of a series of MAX phases (M = Sc, Ti, V, Cr, Y, Zr, Nb, Mo, Hf, Ta, W; A = Al, Si, P, S, Cu, Zn, Ga, Ge, As, Cd, In, Sn, Ir, Au, Tl, Pb, Bi) and to investigate their feasible exfoliation to generate 2D systems from high-throughput DFT calculations.

^{*}Corresponding author.

^{**}Corresponding author.

E-mail addresses: dushiyu@nimte.ac.cn (S. Du), huangqing@nimte.ac.cn (Q. Huang).

In this work, we aim to fully explore the potential 211-MAX phases built from the periodic table as well as the stability, elastic, and electronic properties of potential M₂AC configurations (M = Ti, V, Cr, Zr, Nb, Mo, Hf, Ta, W; A = Al, Si, P, S, Ga, Ge, As, Se, In, Sn, Sb, Te, Tl, Pb, Bi, Mn, Fe, Co, Ni, Cu, Zn, Tc, Ru, Rh, Pd, Ag, Cd, Os, Ir, Pt, Au, Hg), which are investigated via high-throughput DFT calculations (Fig. 1). By employing the rigid-band theory [29], the transformations of bonding characteristics are expounded for the shifting of A-site from main group to transition metal group. The heat of formation (HoF) for the MAX candidates, E_{form}^{MAX} , are evaluated by using the total energy of the bulk MAX structure, as well as the total energies (per atom) of the M, A, and X elements in their standard bulk phases. Here, the thermodynamic stabilities of the MAX phases are evaluated *via* Hof, rather than a more rigorous but far more time consuming one based on thermodynamic assessment on all potential competing phases is modulated by both of *valence electron concentration* (VEC) and *geometrical* factor, where the effect of VEC can be counteracted by the *geometrical geometrical* factor through the filling of M-A *d-p* and *d-d* orbitals. The heatmaps of calculated HoF and mechanical properties for all MAX candidates with respect to M- and A-site elements display apparent periodic trends; revealing the effects of Periodic Law of elements on the formability and their properties of MAX phases. It is worth noting that the aim of this work is to figure out the underlying mechanisms which interpret the trends of the formability, as well as electronic and elastic properties, of MAX phases; thus further to attempt to order the thermodynamic and kinetic stabilities of MAX phase without cover-all calculations carried out.

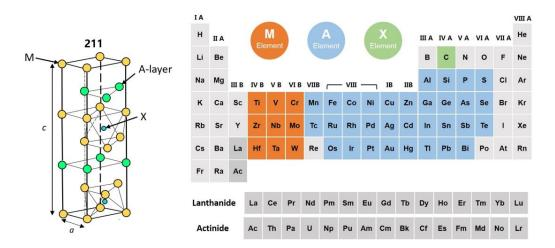


Fig. 1. Schematic of the chemical search space within this work.

2. Calculation Details

All the first-principles density functional calculations are performed using the Vienna Ab initio Computing Software Package [31, 32], and the projector-augmented wave method [33] with an energy cutoff of 500 eV is adopted. For the exchange and correlation functionals, we use the Perdew–Burke–Ernzerhof (PBE) version of the generalized gradient approximation (GGA) [34].

Based on the conjugate gradient scheme [35], all the structures are relaxed until the forces on each atom are less than 1.0×10^{-4} eV/Å, and the total energy is converged at 1.0×10^{-8} eV/cell. A Γ -centered *k*-point mesh of $12 \times 12 \times 4$ is adopted for describing the Brillouin zones (BZs) of 3D MAX phases configurations. The Gaussian smearing with a broadening of 0.01 eV is employed to plot the density of states. All the volume, lattice parameters, and atomic positions are allowed to relax for the optimization of bulk states. For crystals with hexagonal symmetry, elastic constants are calculated based on the stress–strain relationship, and then the bulk (K), shear (G) and Young's modulus (E) are obtained from the Voigt–Reuss–Hill approximation.[36, 37] And there are reference formulas for other mechanical performance parameters [38].

All the COHP calculations are done using the Local Orbital Basis Suite Towards Electronic-Structure Reconstruction (LOBSTER) code [39-41] with the pbeVaspFit2015 and koga basis set, and all the charge spilling are less than 5% [41]. All the structures are visualized in the VESTA code [42].

The formation energy and exfoliation energy are used to assess the difficulty of its generation and etching, which are calculated from Eqs. (1) [4, 24, 43].

$$E_{\text{form}}^{\text{MAX}} = (E_{\text{tot}}^{\text{MAX}} - n_{\text{M}}E_{\text{tot}}^{\text{M}} - n_{\text{A}}E_{\text{tot}}^{\text{A}} - n_{\text{X}}E_{\text{tot}}^{\text{X}})/(n_{\text{M}} + n_{\text{A}} + n_{\text{X}})$$
(1)

where n_M , n_A , and n_X are the number of M, A, and X atoms, respectively, in the bulk MAX structure. The monatomic energies of standard bulk phases are from the open quantum materials database (The Materials Project) [44].

3. Results and Discussions

3.1 The investigation of formability and electronic properties

In order to investigate the formability of MAX candidates, the ground-state properties are investigated at first. The optimized lattice constants and their HoF are shown as heatmaps in Fig. 2 a-c. It is obvious that the lattice parameter a of MAX phases with M in the same period increases significantly with the arrangement of groups (the increasing of electron). For lattice parameter c, their values increase along the Group of M; when the A-site element changes within the same period, the values increase first and then decrease, where the maximum value of c approach to MAX phases with A elements possessing the highest number of valence shell electrons within the period. For the HoF: 1) The values rise gradually with the arrangement of the M-site element groups (the increase of electrons) in the same period; 2) it augment gradually with the increase of the periods. In previous studies, we have pointed out the important role of *geometrical* factor and *electron concentration factor* of MAX phases for guiding their synthesis [45]. Integrating above views with the perspectives raised from other literature [24, 38, 46-48], the above trends can be interpreted through the rigid-band model.

MAX phases are one type of materials conforming to the rigid-band model, where the increasing of VEC would not change the shape of their density of states; only the Fermi energy level moves up and down. Therefore, this mechanism has been employed to study the bonding laws at the Fermi energy level and to infer the characteristics and trends of MAX phases. When the VEC reaches 8.4, like V₂AlC (Fig. 3a), the hybrid bonding of M-A $p\&d_{t2g}-p_z$ reaches saturation [45]. When the VEC exceeds 8.4, such as Cr₂AlC (Fig. 3b), the anti-bond of *d*-*d* metal fills below the Fermi level.

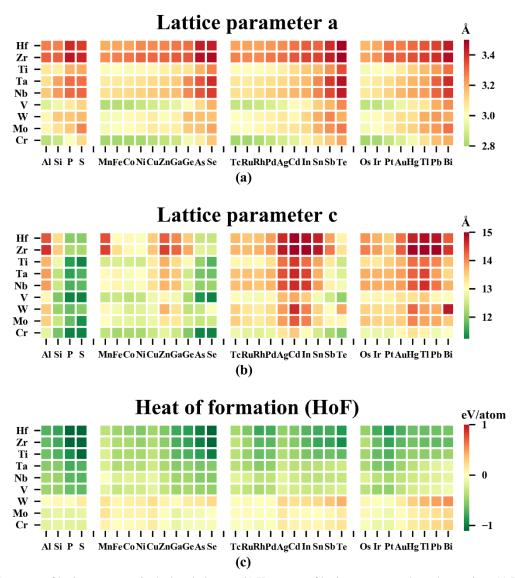
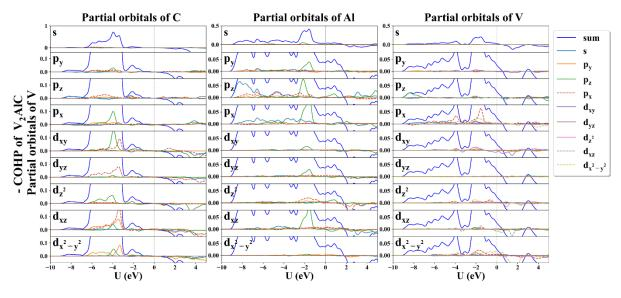


Fig. 2. (a) Heatmaps of lattice parameter in the basal plane a; (b) Heatmaps of lattice parameter along the *c*-axis c; (c) Heatmaps of heat of formation (HoF) for the MAX candidates, $E_{\text{form}}^{\text{MAX}}$.





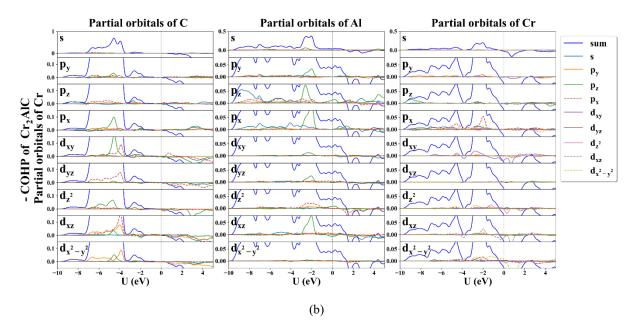


Fig. 3. The crystal overlap Hamilton population (COHP) analysis for (a) V2AlC, (b) Cr2AlC.

With this mechanism, it has been shown that the formability of MAX phases is attributed to the following factors: 1) VEC; 2) *geometrical* factor. For the VEC factor, its influence is mainly embodied in the ability to provide bonding electrons for materials, and the specific states of M, A hybrid bonding in different groups and periods. For the *geometrical* factor, it directly affects the solution energy required for A atoms to be embedded in the M-A-M twin layer. Under the premise of similar VEC, the difference of geometrical factors of different periodic elements is also one of the influencing factors of bonding or anti-bonding. To this end, we believe that describing the electronic structure and hybridization bonding laws of 288 M₂AX throughout the groups and periods is a critical step in unraveling the mystery.

For the law of elemental diversity of MAX Phases, we have explored clues by using the above consideration. Since the DOS diagram cannot provide complete bonding information, we use COHP to analyze the involved MAX phase in this work. For A-site elements of the same period, the increase of itinerant electrons causes the bonding state of M-A to move down to the Fermi level instead of M-X (Fig. S1); that is to say, we only need to study the bonding changes of M-A when M-site is determined. The bonding law of a series of MAX phases at the Fermi level has been discovered: 1) When the A-site elements are the groups of VIIB to IB, their *d* orbitals that lie between the *sp* hybrid state are involved in the bonding of M-A (Fig. S2 a-e); 2) When the A-site elements are the IIB group, the lagged *d* orbitals are only hybridized with *s* orbitals (Fig. S2f); 3) For A-site elements are in VIIA&IVA groups, the *d* orbitals fade out of the energy range of *sp* hybridization (Fig. S2 g-h); 4) As for A-site elements are in VA&VIA groups, the hybrid state of the *s* and *p* orbitals

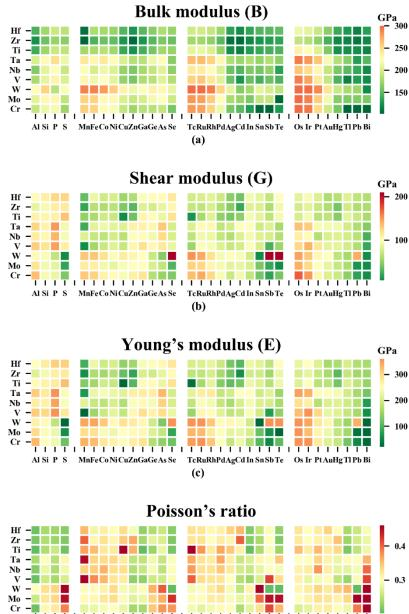
nearly disappears (Fig. S2 i-j). These provide apparent clues for understanding the nature of MAX phases.

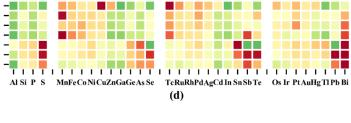
Furthermore, when the A-site elements change from Group IIIA to Group VIA, M-A *d-p* will reach saturation or supersaturation at Group VIA regardless of the VE of the M-site elements (Fig. S3). This implies that when VEC reaches 8.4, the anti-bond of M-M *d-d* will still be intensified by adding of itinerant electrons of A-site elements, although their negative contribution is lower than the overload of valence electrons of M-site elements. When the transition metal A-site elements changes from VIIB to IIB, the bonding tendencies of MAX phases are dominated by the VEC_M. The increasing of itinerant electrons of A-site elements in the same period will increases the bonding electrons of M-A *d-p* (Fig. S2I and S2II). Especially, the M-A (M=Cr, Mo, W) *d-p* becomes saturated and the anti-bond of M-M *d-d* becomes the main component of negative contribution (Fig. S2II a-f).


The effect of *geometrical* factor which due to the different atomic radii for different periods is discussed as follows. With the increase of the atomic size of MAX phases, especially in the a-axis direction (Fig. 2a), the bonding state of M-A $p \& d_{t2g} - p_z$ is dispersed; that is, the gradient of bonding state becomes smaller for the filling of electron energy level and the directionality of bonding is weakened (Fig. S4 I *vs* II). This leads to a lack of numerical gradients in the VEC characterization of the MAX (A= transition metal) phases at high periods.

3.2 The investigation of the variance of mechanical properties

In this chapter, the mechanical properties of MAX phases are studied, including: 1) bulk modulus (B), 2) shear modulus (G), 3) Young's modulus (E), 4) Poisson's ratio, 5) B/G and 6) representative independent modulus of elasticity C₁₁, C₃₃, C₄₄, as shown in Fig. 4 a-h. From the numerical point of view, the B/G (Poisson's ratio) of MAX (A= main groups) phases show the same rule as before: when VEC < 8.4 [45], the MAX phases show intrinsic brittleness; while greater than 8.4, MAX phases show the trend of low G which mainly due to the low C₄₄, showing potential as dry lubricant materials. In addition, based on Zhou et al. [11], we have observed the effects of VEC_M on C₄₄ for different elemental period cases, wavelike dependence can be found for all VEC_M, although high VEC_M leads to a generally decreasing trend with VEC_A (Fig. S5a i-iii). For $C_{11}(C_{33})$, with the change of the number of itinerant electrons of A, there is a tendency to decrease (increase) first and then increase(decrease) in the case of low VEC_M except for C_{11} of M = Zr (Fig. S5 b,c); C₁₁ and C₃₃ are highly correlated, and these MAX phases tend to be isotropic and have a wider distribution as the VEC_M increases (Fig. 5 a-c). As for the MAX (A = transition metal) phases, C_{11} and C_{33} show a monotonic decreasing trend with the itinerant electron of A-site and increasing trend with the valence electron of M-site. When M-site are in the 5th and 6th period, the values of C₁₁, C_{33} , B, E of MAX (A-site in VIIB and VIII groups) phases are larger than those with A=major groups on the whole. In addition, due to the partial absence of electrons in the bonding band of M-A d-p, the C₄₄ increases obviously (while M= Ti, V, Zr, Nb, Hf, Ta) with A, and the smaller G shows the ductility of M-A layer; when M = Cr, Mo, W, C_{44} decrease with A. With the increase of M-site periods, it can be seen the gradient of increasing or decreasing gradually decreases in agreement with the effect of geometrical factors. The new trend of MAX (A = transition metal) phases is supposed to provide a new direction for the development of structural materials and dry lubricant materials.







Cr

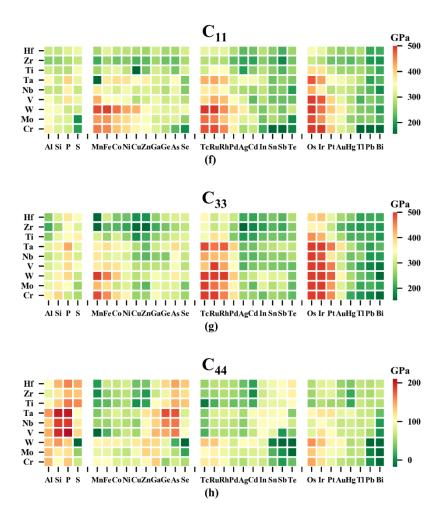


Fig. 4. (a) Heatmaps of bulk modulus, B; (b) Heatmaps of shear modulus, G; (c) Heatmaps of Young's modulus, E; (d) Heatmaps of Poisson's ratios, v; (e) Heatmaps of B/G values; (f) Heatmaps of elastic constant C_{11} values; (g) Heatmaps of elastic constant C_{33} values; and (h) Heatmaps of elastic constant C_{44} values.

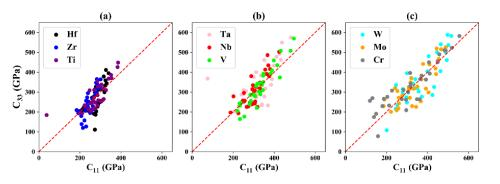


Fig. 5. The correlation between elastic constants C_{11} and elastic constant C_{33} in different VE_M that (a) M = Hf, Zr, Ti, (b) M = Ta, Nb, V, (c) M = W, Mo, Cr.

As mentioned in the previous section, the mechanical properties of MAX phases as a transition metal carbide and nitride are significantly modulated by VEC. Meanwhile, the characteristics of electronic properties including TBOD, ICOHP, bond order and electronegativity have shown correlations with the force constants of MAX phases [24, 43, 45]. In this work, the COHP also played a key role in the analysis of mechanical performance trends.

For MAX (A-site in IIIA group) phases, as for many transition metal carbides [46], VEC = 8.4 e is the dividing line between M-A d-p bonding and M-M d-d antibonding, showing a trend of increasing hardness > 3

first and then decreasing hardness [11, 47]. Due to the lack of flexible slip system [24, 47], the hardness of MAX phases is often related to the elastic constant C₄₄. However, while the element selectivity of M-site and A-site (main groups) becoming widespread, we have to consider the restriction of M-A *d-p* antibonding. As mentioned in the previous section, when VEC > 8.4 for MAX (M = Cr, Mo, W; A = main groups) phases, the negative contribution of M-M *d-d* anti-bond will be intensified leading to the decrease of C₄₄ in the traditional MAX phases even when the number of itinerant electrons of A-site increases (whatever the M-A *d-p* bonding contribution is positive or negative). It means that the negative contribution of M-M *d-d* anti-bond is dominant. Since the M-A (A= main groups) *d-p* antibonding always occurs with A-site elements about in VA group, most C₄₄ of MAX phases will decrease in this case. For MAX (M = Ti, Zr, Hf; A = In, Sn, Sb, Te) phases, the decrease of C₄₄ may be not observed because M-site elements can provide enough states for electrons. From these COHP (Fig. S3 II - (a-b) instead of II - (c-f)), we observe that only on these periods, the M-A *d-p* antibonds have not been filled, as an alternative perspective. This may be attributed to the larger size of the A-site atom, where the requirement for the electron concentration of fully bonded lightly increasing, resulting in the interesting phenomenon that the effect of the *geometrical* factor leads to a shift in the trend.

As for the MAX (M-site in fourth period; A= transition metal) phases, the C₄₄ still satisfies the rule of M-a $p\&d_{t2g}-p_z$, that is, M-A bonding increases with Ti and V, but saturates and antibonding increases with Cr. And in the case of M-site elements for the sixth period, C₄₄ does not show the same trend in elastic constants as they did in the fourth period. This may be explained by the dispersion behavior of M-A $p\&d_{t2g}-p_z$ bonding as the atomic mentioned above increasing.

Considered the weakening of the C_{44} characteristic gradient, for the MAX (A= transition metal) phases with alloyed M-A-M layers, the hardness should be evaluated jointly with the role of C_{11} and C_{33} . Finally, the ICOPH intensity of M-A *d-d* is found to be significantly positively correlated with C_{33} (Fig. 6). Therefore, the valence electron concentration, the *geometrical* factor and the binding strength of M-A *d-d* need to be considered simultaneously in the design of the material.

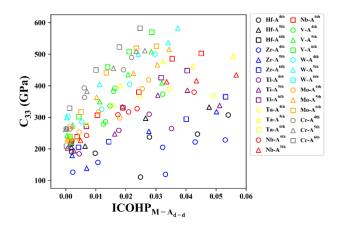


Fig. 6. The relationship between elastic constants C33 and calculated ICOHP of M-Ad-d.

4. Summary

In summary, through a comprehensive theoretical study of the stability of 288 MAX phases, we have shown that the cohesion and structural stability could be characterized by the *electron concentration* (to evaluate the bonding energy) and factor (to evaluate the expansion energy). We have studied the electronic structure of the MAX phases as the A-site shift from VIIB to VIA groups and classified them into four main hybridization bonding states. Importantly, within the constraints of the rigid band model, the filling state of the bonding electrons of the M-site (A-site) elements more strongly (lightly) influence the formation of bonding or antibonding of M-A *d-p* and M-M *d-d*, determining the effect of the continuous increase of valence electrons within the same period on the mechanical properties of MAX phases (especially on C_{44} and G). This directly leads to the overall low shear modulus of MAX phases at low VEC (M in IVB group, A in VIIB and VIII groups) or hight VEC (M in VIB group, A in VA and VIA groups) and their potential as dry lubricant materials; while MAX (M in VIB group, A in VIIB and VIII groups) phases are predicted to have more appropriate B and G which may have both ceramic and metallic double-optimal properties due to the saturation of M-A *d-p* bonding. Whereas, as the elemental period increases (the increase in atomic radius leads to a difference in the *geometrical* factor), the bonding effect and orientation of these bonds are weakened, leading to a decrease in

the efficiency of the effect of bonding electron on the mechanical properties. For MAX phases where the Asite element is transition metal, the C_{33} of MAX phases show a negative correlation with the arrangement of A-site element within the same period due to the addition of the A-site *d*-electron; in particular, values (C_{33} , B) of MAX (M=M in VIB group, A in VIIB and VIII groups) phases are much higher than those of other MAX phases within the same period due to the more significant M-A *d-d* interactions. This study summarizes the overall trends and characteristics of the stability, electronic and mechanical properties of MAX phases, and reveals the mechanism how the electronic structure of MAX phases affects their mechanical properties from different perspectives.

Acknowledgments

The authors acknowledge the financial support of the National Key Research and Development Program of China (No. 2016YFB0700100, 2019YFB1901001), the Zhejiang Province Key Research and Development Program (No. 2019C01060), National Natural Science Foundation of China (Grants No. 21875271, 21707147, 11604346, 21671195, 51872302), K.C.Wong Education Foundation (rczx0800), the Foundation of State Key Laboratory of Coal Conversion (Grant J18-19-301), the project of the key technology for virtue reactors from NPIC, and the defense industrial technology development program JCKY 2017201C016.

References

[1] M.W. Barsoum, The MN+1AXN phases: A new class of solids: Thermodynamically stable nanolaminates, Prog. Solid State Chem., 28 (2000) 201-281.

[2] Z.M. Sun, Progress in research and development on MAX phases: a family of layered ternary compounds, Int. Mater. Rev., 56 (2011) 143-166.

[3] H. Fashandi, M. Andersson, J. Eriksson, J. Lu, K. Smedfors, C.M. Zetterling, A. Lloyd Spetz, P. Eklund, Single-step synthesis process of Ti3SiC2 ohmic contacts on 4H-SiC by sputter-deposition of Ti, Scr. Mater., 99 (2015) 53-56.

[4] M.F. Cover, O. Warschkow, M.M.M. Bilek, D.R. McKenzie, A comprehensive survey of M2AX phase elastic properties, J. Phys.: Condens. Matter, 21 (2009) 305403.

[5] D.J. Tallman, E.N. Hoffman, E.a.N. Caspi, B.L. Garcia-Diaz, G. Kohse, R.L. Sindelar, M.W. Barsoum, Effect of neutron irradiation on select MAX phases, Acta Mater., 85 (2015) 132-143.

[6] Z.J. Lin, M.S. Li, J.Y. Wang, Y.C. Zhou, High-temperature oxidation and hot corrosion of Cr2AlC, Acta Mater., 55 (2007) 6182-6191.

[7] B. Wang, A. Zhou, Q. Hu, L. Wang, Synthesis and oxidation resistance of V2AlC powders by molten salt method, Int. J. Appl. Ceram. Technol., 14 (2017) 873-879.

[8] J. Ward, D. Bowden, E. Prestat, S. Holdsworth, D. Stewart, M.W. Barsoum, M. Preuss, P. Frankel, Corrosion performance of Ti3SiC2, Ti3AlC2, Ti2AlC and Cr2AlC MAX phases in simulated primary water conditions, Corros. Sci., 139 (2018) 444-453.

[9] P. Eklund, J. Rosen, P.O.Å. Persson, Layered ternary Mn+1AXnphases and their 2D derivative MXene: an overview from a thin-film perspective, J. Phys. D: Appl. Phys., 50 (2017) 113001.

[10] M. Naguib, M. Kurtoglu, V. Presser, J. Lu, J. Niu, M. Heon, L. Hultman, Y. Gogotsi, M.W. Barsoum, Two-Dimensional Nanocrystals Produced by Exfoliation of Ti3AlC2, Adv. Mater., 23 (2011) 4248-4253.
[11] Y. Zhou, Z. Sun, X. Wang, S. Chen, Ab initiogeometry optimization and ground state properties of layered ternary carbides Ti3MC2(M = Al, Si and Ge), J. Phys.: Condens. Matter, 13 (2001) 10001-10010.
[12] Y.L. Du, Z.M. Sun, H. Hashimoto, W.B. Tian, First-principles study of polymorphism in Ta4AlC3, Solid State Commun., 145 (2008) 461-464.

[13] Y.L. Du, Z.M. Sun, H. Hashimoto, First-principles study on phase stability and compression behavior of Ti2SC and Ti2AlC, Physica B: Condensed Matter, 405 (2010) 720-723.

[14] G. Hug, E. Fries, Full-potential electronic structure of Ti2AlC and Ti2AlN, Phys. Rev. B, 65 (2002) 5 113104.

[15] Z. Sun, R. Ahuja, S. Li, J.M. Schneider, Structure and bulk modulus of M2AlC (M=Ti, V, and Cr), Appl. Phys. Lett., 83 (2003) 899-901.

[16] N.I. Medvedeva, D.L. Novikov, A.L. Ivanovsky, M.V. Kuznetsov, A.J. Freeman, Electronic properties of Ti3SiC2-based solid solutions, Phys. Rev. B, 58 (1998) 16042-16050.

[17] Z. Sun, Y. Zhou, Ab initio calculation of titanium silicon carbide, Phys. Rev. B, 60 (1999) 1441-1443.

[18] A. Jain, G. Hautier, C.J. Moore, S. Ping Ong, C.C. Fischer, T. Mueller, K.A. Persson, G. Ceder, A high-throughput infrastructure for density functional theory calculations, Comput. Mater. Sci., 50 (2011) 2295-2310.

[19] S. Curtarolo, W. Setyawan, G.L.W. Hart, M. Jahnatek, R.V. Chepulskii, R.H. Taylor, S. Wang, J. Xue, K. Yang, O. Levy, M.J. Mehl, H.T. Stokes, D.O. Demchenko, D. Morgan, AFLOW: An automatic framework for high-throughput materials discovery, Comput. Mater. Sci., 58 (2012) 218-226.

[20] J.E. Saal, S. Kirklin, M. Aykol, B. Meredig, C. Wolverton, Materials Design and Discovery with High-Throughput Density Functional Theory: The Open Quantum Materials Database (OQMD), JOM, 65 (2013) 1501-1509.

[21] S. Curtarolo, G. Hart, M. Buongiorno Nardelli, N. Mingo, S. Sanvito, O. Levy, The high-throughput highway to computational materials design, Nature materials, 12 (2013) 191-201.

[22] V.J. Keast, S. Harris, D.K. Smith, Prediction of the stability of the Mn+1AXn phases from first principles, Phys. Rev. B, 80 (2009) 214113.

[23] M. Dahlqvist, B. Alling, J. Rosén, Stability trends of \$MAX\$ phases from first principles, Phys. Rev. B, 81 (2010) 220102.

[24] S. Aryal, R. Sakidja, M.W. Barsoum, W.-Y. Ching, A genomic approach to the stability, elastic, and electronic properties of the MAX phases, physica status solidi (b), 251 (2014) 1480-1497.

[25] M. Ashton, R.G. Hennig, S.R. Broderick, K. Rajan, S.B. Sinnott, Computational discovery of stable M2AX phases, Phys. Rev. B, 94 (2016) 054116.

[26] D. Ohmer, G. Qiang, I. Opahle, H.K. Singh, H. Zhang, High-throughput design of 211-M2AX compounds, Physical Review Materials, 3 (2019) 053803.

[27] D. Ohmer, I. Opahle, H. Singh, H. Zhang, Stability predictions of magnetic M2AX compounds, J. Phys.: Condens. Matter, 31 (2019).

[28] R. Khaledialidusti, M. Khazaei, S. Khazaei, K. Ohno, High-throughput computational discovery of ternary-layered MAX phases and prediction of their exfoliation for formation of 2D MXenes, Nanoscale, 13 (2021) 7294-7307.

[29] S.-H. Jhi, J. Ihm, Electronic structure and structural stability of TiCxN1-x alloys, Phys. Rev. B, 56 (1997) 13826-13829.

[30] W.-Y. Ching, Materials Informatics Using Ab initio Data: Application to MAX Phases, 2016, pp. 187-212.

[31] G. Kresse, J. Furthmüller, Efficiency of ab-initio total energy calculations for metals and semiconductors using a plane-wave basis set, Comput. Mater. Sci., 6 (1996) 15-50.

[32] G. Kresse, J. Furthmüller, Efficient iterative schemes for ab initio total-energy calculations using a plane-wave basis set, Phys. Rev. B, 54 (1996) 11169-11186.

[33] G. Kresse, D. Joubert, From ultrasoft pseudopotentials to the projector augmented-wave method, Phys. Rev. B, 59 (1999) 1758-1775.

[34] Y. Wang, J.P. Perdew, Correlation hole of the spin-polarized electron gas, with exact small-wave-

vector and high-density scaling, Phys. Rev. B, 44 (1991) 13298-13307.

[35] I. Štich, R. Car, M. Parrinello, S. Baroni, Conjugate gradient minimization of the energy functional: A new method for electronic structure calculation, Phys. Rev. B, 39 (1989) 4997-5004.

[36] Z. Sun, S. Li, R. Ahuja, J.M. Schneider, Calculated elastic properties of M2AlC (M=Ti, V, Cr, Nb and Ta), Solid State Commun., 129 (2004) 589-592.

[37] Y. Li, R.B. Thompson, Relations between elastic constants Cij and texture parameters for hexagonal materials, J. Appl. Phys., 67 (1990) 2663-2665.

[38] M. Khazaei, M. Arai, T. Sasaki, M. Estili, Y. Sakka, Trends in electronic structures and structural properties of MAX phases: a first-principles study on M2AlC (M = Sc, Ti, Cr, Zr, Nb, Mo, Hf, or Ta), M2AlN, and hypothetical M2AlB phases, J. Phys.: Condens. Matter, 26 (2014) 505503.

[39] V.L. Deringer, A.L. Tchougréeff, R. Dronskowski, Crystal Orbital Hamilton Population (COHP) Analysis As Projected from Plane-Wave Basis Sets, The Journal of Physical Chemistry A, 115 (2011) 5461-5466.

[40] S. Maintz, V.L. Deringer, A.L. Tchougréeff, R. Dronskowski, Analytic projection from plane-wave and PAW wavefunctions and application to chemical-bonding analysis in solids, J. Comput. Chem., 34 (2013) 2557-2567.

[41] S. Maintz, V.L. Deringer, A.L. Tchougréeff, R. Dronskowski, LOBSTER: A tool to extract chemical bonding from plane-wave based DFT, J. Comput. Chem., 37 (2016) 1030-1035.

[42] K. Momma, F. Izumi, VESTA 3 for three-dimensional visualization of crystal, volumetric and morphology data, J. Appl. Crystallogr., 44 (2011) 1272-1276.

[43] M. Khazaei, A. Ranjbar, K. Esfarjani, D. Bogdanovski, R. Dronskowski, S. Yunoki, Insights into exfoliation possibility of MAX phases to MXenes, Phys. Chem. Chem. Phys., 20 (2018) 8579-8592.

[44] A. Jain, S.P. Ong, G. Hautier, W. Chen, W.D. Richards, S. Dacek, S. Cholia, D. Gunter, D. Skinner,G. Ceder, K.A. Persson, Commentary: The Materials Project: A materials genome approach to

accelerating materials innovation, APL Materials, 1 (2013) 011002.

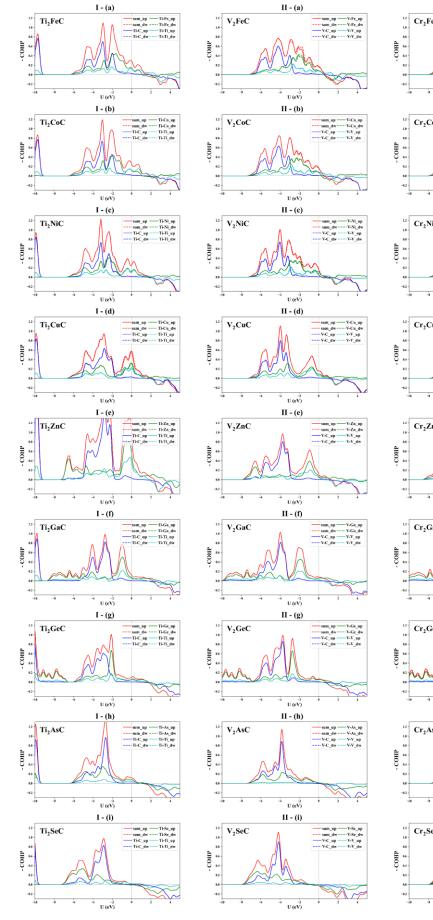
[45] J. Wang, Y. Zhou, Dependence of elastic stiffness on electronic band structure of nanolaminate M2AIC (M=Ti, V, Nb, and Cr) ceramics, Phys. Rev. B, 69 (2004) 214111.

[46] K. Balasubramanian, S.V. Khare, D. Gall, Valence electron concentration as an indicator for mechanical properties in rocksalt structure nitrides, carbides and carbonitrides, Acta Mater., 152 (2018) 175-185.

[47] S.-H. Jhi, J. Ihm, S.G. Louie, M.L. Cohen, Electronic mechanism of hardness enhancement in transition-metal carbonitrides, Nature, 399 (1999) 132-134.

Supporting Information

The Rendering from the Periodic System of the Elements on the stability, elastic, and electronic properties of M_2AC phases



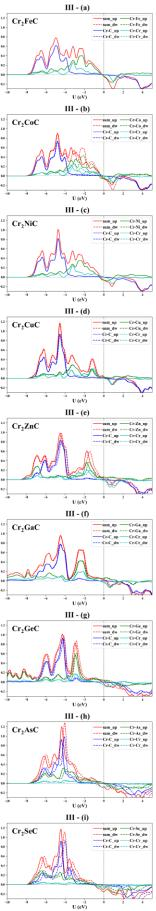


Fig. S1. The crystal orbital Hamilton population (COHP) of the main bonds (blue present M-X and green present M-A) in M₂AC (M = (I) Ti, (II) V, (III) Cr, A = (a) Fe, (b) Co, (c) Ni, (d) Cu, (e) Zn, (f) Ga, (g) Ge, (h) As, (i) Se), where the solid and dashed lines respectively present the COHP for spin-up and spin-down orbitals.

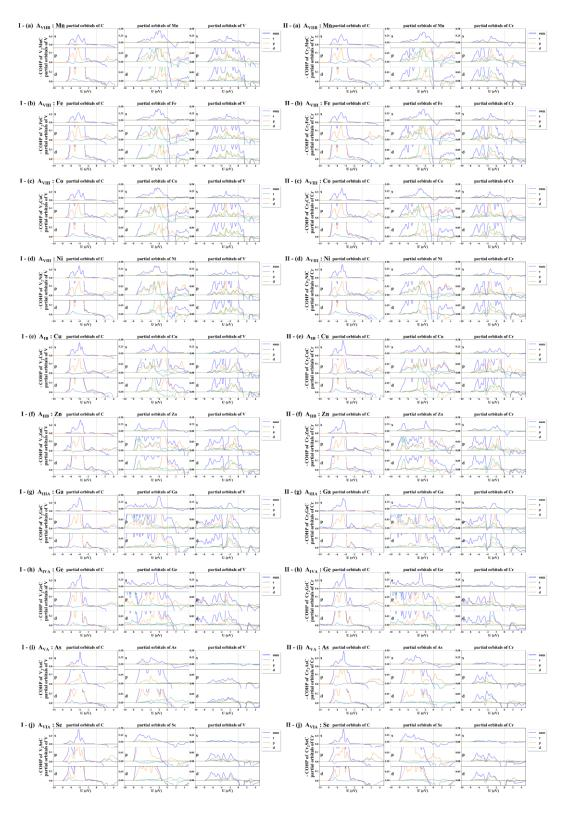


Fig. S2 The crystal orbital Hamilton population (COHP) of the main orbital of bonds in M_2AC (M = (I) V, (II) Cr, A = (a) Mn, (b) Fe, (c) Co, (d) Ni, (e) Cu, (f) Zn, (g) Ga, (h) Ge, (i) As, (j) Se).



Fig. S3. The crystal orbital Hamilton population (COHP) of the main orbital of bonds in M_2AC (A = (I) S, (II) Se, (III) Te, M = (a) Ti, (b) Hf, (c) V, (d) Ta, (e) Cr, (f) W.

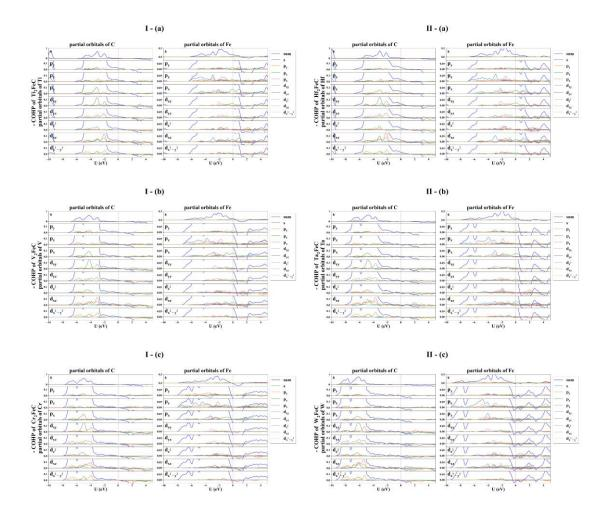


Fig. S4. The crystal orbital Hamilton population (COHP) of the partial orbital of bonds in M₂FeC (M = I - (a) Ti, I- (b) V, I - (c) Cr, II - (d) Hf, II - (e) Ta, II - (f) W, where I (II) presents M-site elements in fourth (sixth) period.

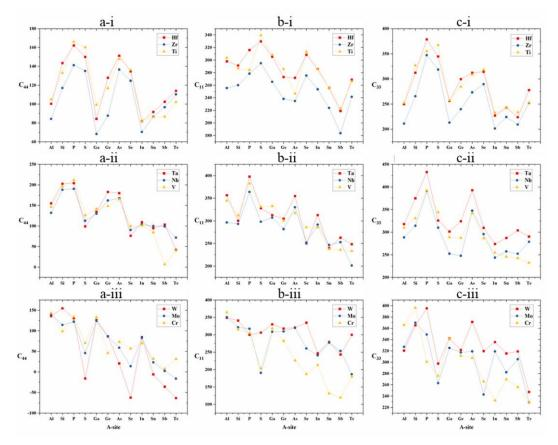


Fig. S5. Elastic constants C_{44} (a), C_{11} (b) and C_{33} (c) of MAX (M= Ti, Zr, Hf (i), M= V, Nb, Ta (ii), M= Cr, Mo, W (iii)) phases.