The most metal-rich stars in the universe: chemical contributions of low and intermediate mass asymptotic giant branch stars with metallicities between $0.04 \le Z \le 0.10$.

Giulia C. Cinquegrana,^{1,2 *} Amanda I. Karakas,^{1,2}

¹School of Physics & Astronomy, Monash University, Clayton VIC 3800, Australia ²ARC Centre of Excellence for All Sky Astrophysics in 3 Dimensions (ASTRO 3D)

Accepted XXX. Received YYY; in original form ZZZ

ABSTRACT

Low and intermediate mass stars with super solar metallicities comprise a known portion of the universe. Yet yields for asymptotic giant branch (AGB) stars with metallicities greater than Z = 0.04 do not exist in the literature. This contributes a significant uncertainty to galactic chemical evolution simulations. We present stellar yields of AGB stars for $M = 1 - 8M_{\odot}$ and Z = 0.04 - 0.10. We also weight these yields to represent the chemical contribution of a metal-rich stellar population. We find that as metallicity increases, the efficiency of the mixing episodes (known as the third dredge up) on the thermally pulsing AGB (TP-AGB) decrease significantly. Consequently, much of the nucleosynthesis that occurs on the TP-AGB is not represented on the surface of very metal-rich stars. It instead remains locked inside the white dwarf remnant. The temperatures at the base of the convective envelope also decrease with increasing metallicity. For the intermediate mass models, this results in the occurrence of only partial hydrogen burning at this location, if any burning at all. We also investigate heavy element production via the slow neutron capture process (*s*-process) for three $6M_{\odot}$ models: Z = 0.04, 0.05 and 0.06. There is minor production at the first *s*-process peak at strontium, which decreases sharply with increasing metallicity. We find the chemical contributions of our models are dominated by proton capture nucleosynthesis, mixed to the surface during first and second dredge up events. This conclusion is mirrored in our stellar population yields, weighted towards the lower mass regime to reflect the mass distribution within a respective galaxy.

Key words: stars: AGB and post-AGB – stars: evolution – nuclear reactions, nucleosynthesis, abundances – ISM: abundances

1 INTRODUCTION

Stars with super-solar metallicities ($Z \gtrsim 2Z_{\odot}$) are most commonly located in the central regions and bulges of galaxies, such as the Milky Way, (Lépine et al. 2011; Feltzing & Chiba 2013; Do et al. 2015) and in giant ellipticals such as M49 (Cohen et al. 2003). Metal-rich stars are also found in open clusters such as NGC 6253 (Twarog et al. 2003), NGC 6475 (Sestito et al. 2003) and NGC 6791 (Origlia et al. 2006). Here, we define stellar metallicity as the abundance of elements heavier than helium in a star. Irrespective of these known sources, there are only a few studies of very metal-rich stellar models in the literature (see review by Meynet et al. (2006) and as discussed in Karakas et al. (2021)). There are even fewer studies including AGB stars (e.g., Bertelli et al. 2008; Choi et al. 2016; Marigo et al. 2017). In particular, there are no published stellar yields of AGB stars for metallicities greater than about twice solar ($Z \approx$ 0.04). Stellar yields quantify the mass that is lost from a star over its lifetime and returned to the interstellar medium. They are an essential ingredient in models of galactic chemical evolution (e.g., Kobayashi et al. 2020; Romano et al. 2010; Gibson et al. 2003; Prantzos et al. 2018). The surface abundances used to calculate the yields help us to decipher the mixing and nucleosynthesis processes that occur in stellar interiors. Metal-rich stars are structurally distinct to their low metallicity counterparts (Meynet et al. 2006) and this significantly impacts upon their chemical contributions to the universe. We will show in this paper that the yields of the most metal-rich stars do not follow a linear progression from those of solar metallicity. Given the galactic mass distribution favours low mass stars, we begin our investigation by looking at the contributions of metal-rich AGB stars.

In the later phases of their lives, low and intermediate mass stars contribute a significant amount of mass back to the interstellar medium due to strong stellar winds that erode their envelopes. For solar metallicity stars, most of the mass loss occurs when the star is on the TP-AGB phase, which is also when the richest nucleosynthesis occurs. However, in metal-rich stars mass-loss on the early part of the AGB may be so significant, as to remove the envelope before stars even begin thermal pulses (TPs) (Karakas et al. 2021). For those that do make it to TP-AGB, we find fewer TPs and mixing events that are less efficient with increasing metallicity. The question that motivates our research is as follows: how does the chemical contribution of low and intermediate mass stars change as we increase the initial stellar metallicity from roughly twice solar (Z = 0.04) to about 7 times solar (Z = 0.10), which is the limit of our calculations. In this work, we take solar metallicity to be $Z_{\odot} = 0.014$ (Asplund et al. 2009).

^{*} E-mail: giulia.cinquegrana1@monash.edu

2 Cinquegrana and Karakas

Two major mixing events can occur on the AGB that can significantly alter the chemical composition of the stellar surface. These include the second dredge up (SDU) on the early-AGB and the third dredge up (TDU) during the TP-AGB (see Fig. 1). SDU occurs after the end of core helium burning, when the onset of helium-shell burning causes the outer layers of the star to expand. This causes a decrease in the temperature in this region, sufficient to extinguish the hydrogen burning shell and increase the opacity of the outer layers. For stars with masses greater than $\approx 4M_{\odot}$ (depending on metallicity), the base of the convective envelope can move inwards and mix the products of complete hydrogen burning to the surface. Third dredge up (TDU) occurs in a similar manner, the star expands from the helium-rich intershell region outwards as a result of the instability caused by the geometrically thin helium shell (also known as a TP) (Yoon et al. 2004). As opposed to SDU, TDU is usually not a lone event. An AGB star can potentially endure TDU after each TP, which can be tens to thousands of events. The efficiency (and occurrence) of TDU depends heavily on the initial mass and metallicity of the star, with TDU efficiency predicted to increase with decreasing metallicity and/or increasing stellar mass (Karakas et al. 2002).

AGB nucleosynthesis operates in various regions throughout the star. We briefly review the main regions of the star where burning occurs, for further details we refer the reader to Busso et al. (1999), Herwig (2005), Karakas & Lattanzio (2014) and Nomoto et al. (2013). Most of the nuclear energy is generated via the CNO cycle in the hydrogen burning shell. Ne-Na and Mg-Al chains can initiate at temperatures here of $\approx 1.5 \times 10^7 \text{K}$ (Mowlavi 1999). A smaller amount of energy is generated from the helium burning shell via the triple α reaction, with some energy derived from the ${}^{12}C(\alpha, \gamma){}^{16}O$ reaction. Further hydrogen burning can occur at the base of the convective envelope in intermediate mass stars ($\approx 4 - 5M_{\odot}$, but dependent on Z). This process is known as hot bottom burning (HBB) and requires higher temperatures to initiate given the lower densities at the base of the envelope. At temperatures of $\approx 5 \times 10^7$ K, we see the activation of the CN cycle, where $\approx 8 \times 10^7 \text{K}$ is required for the complete CNO cycle. Temperatures of $\approx 0.8 - 1.0 \times 10^8$ K are required during HBB for the Ne-Na and Mg-Al chains to operate here (Forestini & Charbonnel 1997; Ventura et al. 2013; Karakas & Lattanzio 2003a).

AGB stars are also a rich source of heavy elements beyond iron through the slow neutron capture process, or *s*-process (Sneden et al. 2008; Busso et al. 1999; Käppeler et al. 2011; Busso et al. 2004; Gallino et al. 1998). In AGB stars, *s*-process elements are produced through a dual combination of neutron sources. The major neutron contributions are provided by the ${}^{13}C(\alpha, n){}^{16}O$ reaction during the interpulse phase and lesser contributions from the ${}^{22}Ne(\alpha, n){}^{25}Mg$ reaction during TPs. Given that the *s*-process operates in the region between the two shells, efficient TDU is necessary to see the heavy products on the stellar surface. The efficiency of TDU decreases with increasing metallicity (Karakas et al. 2002; Boothroyd & Sackmann 1988) and so yields rich in *s*-process elements are favoured in low metallicity stars.

There are currently no papers that provide stellar yields from low and intermediate mass stars for metallicities greater than ~ $2Z_{\odot}$. The metal-rich yields that do exist include the low mass AGB yields $(M = 2, 3M_{\odot})$ provided by Battino et al. (2019) with $Z_{max} = 0.03$. Ventura et al. (2020) and Karakas & Lugaro (2016) produced yields spanning the entire low and intermediate mass range $(M = 1 - 8M_{\odot})$ with $Z_{max} = 0.04$ ($\approx 2Z_{\odot}$) and $Z_{max} = 0.03$. Super-AGB yields are provided by Siess (2010) for $M = 9, 9.5M_{\odot}$ models, with $Z_{max} =$ 0.04. There are currently no TP-AGB yields that extend further than Z = 0.04, although we do find some surface abundances published at higher metallicities. Surface mass fractions of CNO elements along isochrones are provided by Marigo et al. (2017), these extend to metallicities of Z = 0.06. Final surface C/O ratios of TP-AGB models are provided by Bertelli et al. (2008) with $Z_{max} = 0.07$ and Weiss & Ferguson (2009) with $Z_{max} = 0.04$.

In Karakas et al. (2021), we present new stellar evolutionary sequences of the most metal-rich stars for the range $M = 1 - 8M_{\odot}$ and Z = 0.04 - 0.10. We follow the deviations in the evolutionary tracks of high metallicity stars in comparison to their lower metallicity counterparts. We find distinct variances in the thresholds for nucleosynthetic and mixing processes on the AGB compared to solar metallicity, including the initial mass for core carbon burning. In this paper, we will investigate the consequences of these distinctions on the nucleosynthetic contributions of the most metal-rich stars. We calculate stellar yields for individual stars, as well as collective yields for a metal-rich population. We also present *s*-process yields for Z = 0.04 - 0.06 at $6M_{\odot}$.

In the next section, § 2, we review the specifics of how metallicity affects the structure and processes within the star, as well as the direct consequences for the AGB. In § 3, we discuss the methods and input physics involved in our research, specific to the nucleosynthesis calculations. § 4 contains our results, comprised of: surface abundance composition, individual stellar yields, population yields and heavy element yields. Finally, we discuss the implications of these results for the interstellar medium in § 5.

2 THE IMPACT OF A HIGH METALLICITY ON AGB STARS

Metallicity has a significant impact on two key stellar variables, opacity (κ) and mean molecular weight (μ). The effect on these two variables propagates to the nucleosynthesis, mixing processes and mass loss rates of AGB stars (Meynet et al. 2006; Mowlavi et al. 1998). Briefly, as metallicity increases, both κ and μ of the stellar gas increases. A higher κ results in both lower luminosities and effective temperatures. This is exhibited in the behaviour of the $6M_{\odot}$, Z = 0.014 and Z = 0.03 models in the evolutionary tracks shown in Fig. 1. A higher μ has the opposite effect: as μ increases, a gas becomes hotter and more luminous. The effect of the mean molecular weight begins to dominate at metallicities significantly greater than solar. From Fig. 1, we can see that the Z = 0.04 model experiences a slightly hotter and more luminous main sequence lifetime than Z = 0.03. The models become progressively hotter as metallicities surpass Z = 0.04. In fact, the $6M_{\odot}$, Z = 0.08 model experiences a hotter and more luminous main sequence lifetime than the solar metallicity model.

A higher metallicity immensely impacts the efficiency of both nucleosynthetic and mixing processes. Due to the lower densities in their envelopes, metal-rich stars have much cooler temperatures at the base of the convective envelope. For intermediate mass stars, this inhibits the efficiency and occurrence of HBB on the AGB. It also means that a higher initial stellar mass is required for the onset of HBB. In Karakas et al. (2021), we noted that TDU is much less efficient in metal-rich stars; accordingly, we see less nuclear burning products mixed to the surface of the star on the TP-AGB. However, by definition, metal-rich stars will have higher quantities of CNO elements in their initial stellar gas. This results in higher levels of production of some secondary isotopes such as ¹⁴N, which can be mixed to the surface through SDU in intermediate mass stars. The combination of these factors indicates that metal-rich AGB stars will

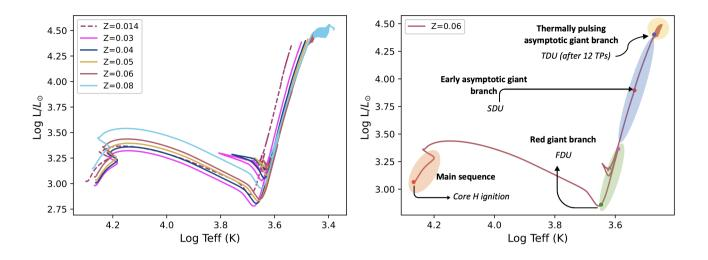


Figure 1. Left panel: Evolutionary tracks of $6M_{\odot}$ models with metallicity varying from Z = 0.014 to Z = 0.08. The Z = 0.03 evolutionary track is from Karakas (2014) and the solar metallicity track from Karakas & Lugaro (2016). Right panel: Isolated track of the $6M_{\odot}$, Z = 0.06 model with significant phases of evolution and mixing events labelled. The red shaded area designates the main sequence, green the red giant branch, blue the early asymptotic giant branch and yellow the thermally pulsing asymptotic giant branch.

produce significantly different stellar yields than their metal-poor counterparts.

network of 328 species for the $6M_{\odot}$ models with $0.04 \le Z \le 0.06$, this is the same nuclear network as described in Karakas et al. (2018).

3 METHODS

For this paper we performed a series of nucleosynthesis calculations using the Monash post-processing nucleosynthesis code (Cannon 1993; Lattanzio et al. 1996; Lugaro et al. 2012). These calculations were executed on stellar evolutionary sequences that are published in Karakas et al. (2021). For details of the methods and input physics involved in running the evolution, we refer the reader to the discussion in Karakas et al. (2021) and references therein. Here, we focus on the nucleosynthesis code.

3.1 Modelling light element nucleosynthesis

We ran the nucleosynthesis code on the evolutionary sequences calculated by the Monash evolution code which covers the mass and metallicity range $1 - 8M_{\odot}$ and Z = 0.04 - 0.10. As detailed in Lugaro et al. (2012) and Cannon (1993), the nucleosynthesis code takes key structural properties from the evolution code: temperature, density and convective velocities, as a function of time and mass coordinate. It then generates an updated and much more extensive set of abundance changes, due to convective mixing episodes and nuclear reactions, using a larger nuclear reaction network. For the majority of our models, we used a nuclear network of 77 isotope species from hydrogen to sulphur, along with a few iron-peak nuclei (Karakas 2010). This generates the surface abundance changes from their initial values on the main sequence, through first dredge-up to their final values following the AGB. The initial composition of the elements are scaled solar, with solar abundances provided by Asplund et al. (2009). We use 589 nuclear reaction rates to calculate the nuclear evolution of the models, all rates are from the 2016 default REACLIB database (Cyburt et al. 2010). To study the slow neutron capture process in metal-rich models, we also computed a nuclear

3.2 Modelling heavy element nucleosynthesis

AGB stars are an important source of *s*-process elements (Karakas & Lattanzio 2014; Herwig 2005; Busso et al. 1999). In this context, *s*-process elements are produced through two neutron sources. The ¹³C(α , n)¹⁶O reaction operates during the interpulse phase, at temperatures of approximately 90 × 10⁶ K (Straniero et al. 1995; Gallino et al. 1998). This reaction releases a steady, low density stream of neutrons over thousands of years (Herwig 2005), with densities of $\leq 10^8$ n cm³ (Fishlock et al. 2014). Intermediate mass AGB stars can produce temperatures in the intershell region that exceed $3 - 3.5 \times 10^8$ K during thermal pulses. Where this is reached, the ²²Ne(α , n)²⁵Mg reaction can be activated. Contrary to the ¹³C reaction, the ²²Ne source initiates a short (≈years) burst of high neutron density that can approach $10^{12} - 10^{14}$ n cm³ (Fishlock et al. 2014).

A significant problem with modelling *s*-process nucleosynthesis in AGB stars concerns the abundance of ¹³C and ²²Ne in the intershell. ²²Ne is produced through a process of double α capture on ¹⁴N (Lugaro et al. 2012), of which there is sufficient quantity. The general CNO cycle does not produce enough ¹³C to be a viable neutron source (Busso et al. 1999). Observations however suggest that low-mass stars are the main source of *s*-process elements (Wallerstein & Knapp 1998; Busso et al. 1999), which means that a way of making ¹³C in the intershell is needed. It has been suggested that protons from the envelope can be mixed into the top of the He-shell, making a ¹³C pocket.

The mechanism to generate a pocket of 13 C in the intershell is not fully understood and producing enough 13 C is attempted by various methods in different codes. Some suggested means for the formation of the 13 C pocket include convective boundary mixing (e.g. Herwig 2000; Cristallo et al. 2009), magneto-hydro-dynamical processes (e.g. Trippella et al. 2016; Busso et al. 2021) and internal gravity waves (Denissenkov & Tout 2003). We calculate *s*-process nucleosynthesis in $6M_{\odot}$ models, since only intermediate-mass models show TDU at these high metallicities (see Karakas et al. (2021)). In our case, we force the formation of ¹³C pockets by inserting protons into the top of the helium shell, creating a partially mixed zone in the same manner as Karakas et al. (2018) with a mass extent of $1 \times 10^{-4} M_{\odot}$. The protons can then be captured by the abundant ¹²C nuclei to produce small pockets of ¹³C.

This method allows us to activate the ¹³C neutron source, but we do need to consider the realistic nature of proton availability in our chosen models. There will likely be an obtainable source of protons if temperatures are low enough to prevent burning at the base of the envelope during TDU. This is known as hot TDU and has been shown to obstruct *s*-process nucleosynthesis by Goriely & Siess (2004) and Herwig (2004a). Our metal-rich $6M_{\odot}$ models are cooler than lower metallicity intermediate mass stars. At the hottest TP, the Z = 0.04, $6M_{\odot}$ model reaches a maximum temperature of 4.6×10^7 K at the base of the convective envelope at the maximum extent of dredge up. This is below the required conditions for hydrogen burning at this density, it is consequently reasonable to consider that ¹³C pockets can form under these conditions.

4 RESULTS

4.1 Surface abundances

In this section, we focus on the surface composition of our models during the TP-AGB. We first provide a summary of the main features of the metal-rich models presented in Karakas et al. (2021), in terms of the mixing experienced on the AGB.

As metallicity increases, the mass threshold for TDU and HBB also increases. For example, TDU begins at $2M_{\odot}$ at solar metallicity, $5M_{\odot}$ for Z = 0.06 and $7M_{\odot}$ for Z = 0.08. As discussed in our first paper, we find no TDU for models with $Z \ge 0.09$. HBB initiates at $4.5M_{\odot}$ at solar metallicity, this is delayed until $7M_{\odot}$ at Z = 0.10. Additionally, the efficiency for both processes decreases with increasing metallicity. We will discuss the implications of this in more detail in § 5, given their importance for nucleosynthesis. We refer the reader to Karakas et al. (2021) for further information regarding our models, where we have tabulated some important features of each model (occurrence of SDU, number of TPs, maximum luminosities and temperatures, lifetimes) for each metallicity. Prior to divulging the results of our stellar yields, we first review the isotopic ratios ¹²C/¹³C, C/O and ¹⁴N/¹⁵N at the stellar surface. These ratios are commonly used in AGB modelling to indicate the quantity, duration and efficiency of TDU and HBB. In the context of this paper, we are most interested in how these ratios change as a function of metallicity.

Fig. 2 shows the ¹²C/¹³C, C/O and ¹⁴N/¹⁵N ratios as functions of TP number for Z = 0.04 and 0.06 (where TP is a proxy for time on the TP-AGB). A PDF containing the rest of the metallicity range is available as part of our online material. The ¹²C/¹³C ratio comprises the first column of Fig. 2, where the low mass models that are not capable of TDU produce a horizontal line. As TDU ensues, the ¹²C produced in the helium burning shell is mixed to the surface, this increases the ¹²C/¹³C ratio. This occurs at $3.5M_{\odot}$ for Z = 0.04 and $5M_{\odot}$ for Z = 0.06. With the onset of HBB ($5.5M_{\odot}$ for Z = 0.04 and $6M_{\odot}$ for Z = 0.06), ¹²C is burnt into ¹⁴N, lowering the ¹²C/¹³C ratio. Similar designations apply to the C/O ratio in the second column of Fig. 2. Given that the surface abundances of ¹⁴N and ¹⁵N are unaffected by TDU, the ¹⁴N/¹⁵N ratio remains almost constant for low mass stars. With the onset of HBB, the ratio increases with the subsequent production of ¹⁴N.

No TDU episodes occur at $Z \ge 0.09$, for the entire low and

intermediate mass range. As a result, we predict that there will be very little positive movement in both the ${}^{12}C/{}^{13}C$ and C/O ratio plots as we reach the highest metallicities. Even from our lowest metallicity, Z =0.04, carbon star formation is completely prevented (defined where $C/O \ge 1$) (Wallerstein & Knapp 1998; Karakas 2014). However, even with the lower temperatures at the base of the convective envelope, there is still significant indication of HBB in the Z = 0.06 models. The Z = 0.1 models (Fig. ??) behave vastly different to the lower metallicities plotted here. Within the $1 - 8M_{\odot}$ mass range, only three models enter the thermally pulsing AGB phase: 5, 5.5 and $6M_{\odot}$. Of the Z = 0.10 models that endure thermal pulses, there is no TDU. Mild HBB is found in the 7 and $7.5M_{\odot}$ models, occurring on the early-AGB. The inability of the $M > 6M_{\odot}$ models to endure thermal pulses is due to extreme mass loss at the maximum metallicity range. We show in our first paper that a $6.5M_{\odot}$, Z = 0.10 model without mass loss can enter the TP-AGB, with 37 thermal pulses. This model (with no mass loss) also endures HBB, but shows no evidence of any TDU.

4.2 Stellar yields

Stellar yields represent the integrated mass that is expelled from a star over its lifetime. In other terms, they represent the contribution of a star to the interstellar medium. The stellar yields are shaped by the same processes discussed in section 4.1, along with mass-loss which is responsible for ejecting the outer layers back to the interstellar medium. Using stellar models, we can predict the chemical output of stars of various metallicities and masses in a population. By doing so, we aim to match elemental production (and destruction) within a respective galaxy with the responsible stellar mechanisms. Quantitatively, Karakas & Lattanzio (2007) define the yield of a species, i, as:

$$M_{i} = \int_{0}^{\tau} [X(i) - X_{0}(i)] \frac{dM}{dt} dt.$$
 (1)

The yield of species *i* is denoted by M_i (in M_{\odot}), $\frac{dM}{dt}$ represents the current mass loss rate at time t, the species current and initial mass fractions at the surface are given by X(i) and $X_0(i)$ and τ is the lifetime of the model. A negative yield reflects the quantity of species *i* that is destroyed inside the star over its lifetime (compared to the initial amount present in the wind). Conversely, a positive yield quantifies the amount of species *i* produced over the star's lifetime. For low and intermediate mass stars, stellar yield contributions occur mainly on the giant branches (especially the AGB) given that this is where stellar winds begin to significantly erode their extended envelopes. In the following sub sections, we will follow 17 isotopes that are known to be affected on the AGB and examine how their yields are altered due to increasing metallicity. We have included solar metallicity models from Karakas & Lugaro (2016) in the following figures for comparison. Tabulated yields are available as part of our online material.

4.2.1 Helium

⁴He is the main product of hydrogen burning, consequently both first dredge up (FDU) on the red giant branch and second dredge up (SDU) on the early AGB cause an increase in the surface ⁴He abundance (Becker & Iben 1979). Fig. 3 shows a steep increase in ⁴He at $4M_{\odot}$, which corresponds to the approximate mass threshold for SDU. Further contributions will be made by intermediate mass stars on the AGB with temperatures sufficient for HBB. However, for

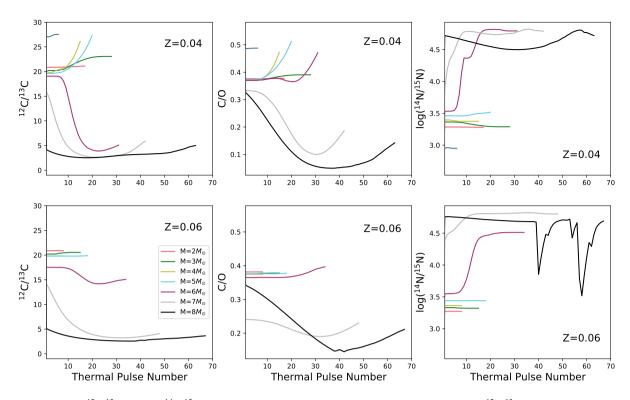


Figure 2. Isotopic ratios ${}^{12}C/{}^{13}C$, C/O and ${}^{14}N/{}^{15}N$ for Z = 0.04 (top) and Z = 0.06 (bottom). The first column shows ${}^{12}C/{}^{13}C$, where horizontal lines indicate that models are not massive enough to endure TDU. A positive gradient indicates the onset of TDU and a negative gradient indicates the onset of HBB. The second column, C/O, shows the same indications for TDU and HBB as previously mentioned. The third column plots $log10({}^{14}N/{}^{15}N)$ on the y axis, the onset of HBB results in a large increase in ${}^{14}N$.

the cases of Z = 0.09 and 0.10 which undergo very little HBB, their abundances are primarily the result of FDU and SDU for the intermediate mass models. From Karakas et al. (2021), we found SDU to be relatively metallicity invariant in intermediate mass models.

Low-mass stars ($M \le 2M_{\odot}$) are the main sources of ³He. This begins pre main sequence, where initial deuterium is converted to ³He, then further built up by p-p reactions on the main sequence. We note that in our models, we assume zero ³He abundance initially. Thus, all production of this isotope in our models stems from hydrogen burning on the main sequence which is mixed to the stellar surface with FDU (Iben Jr 1967a,b; Charbonnel & do Nascimento Jr 1998). The ³He yield is indicative of the depth of FDU, as well as the burning conditions during the main sequence. From Fig. 3, we see a peak in this yield for all metallicities at $\approx 1.5 M_{\odot}$. From Karakas et al. (2021), the true maximum depth of FDU is between $2-2.5M_{\odot}$. For the solar metallicity model, we see a sharp decline in Fig. 3 with the onset of HBB between 4 and $4.5M_{\odot}$. ³He is destroyed during this process to produce ⁷Li, due to p-p reactions that occur at the hot base of a well-mixed envelope (Smith & Lambert 1989, 1990; Travaglio et al. 2001).

4.2.2 Carbon

AGB stars produce ¹²C via the triple α process in the helium burning shell. Consequently, surface changes in ¹²C occur with the onset of TDU. The greatest surface enrichment of this isotope then correlates to the models that endure the largest number of TDU episodes (with temperatures low enough to avoid destruction by HBB) (Marigo 2001; Ventura et al. 2013). At solar metallicity, this occurs in models with initial masses between 2 – 4.5 M_{\odot} (Karakas 2014). From Fig. 3, maximum ¹²C production at Z = 0.014 in our models occurs at an initial mass of approximately $3.5M_{\odot}$. Beyond $3.5M_{\odot}$ for the same metallicity, the ¹²C yield negatively trends with the onset of HBB where ¹²C is burnt into ¹³C and ¹⁴N during the interpulse phase (Lattanzio 2003; Ventura et al. 2013, 2018). Fig. 3 demonstrates that as metallicity increases above Z = 0.014, there is little to no production of ¹²C. In fact, the destruction of this isotope increases with increasing initial mass. This is a consequence of the inefficient TDU that correlates with increasing metallicity.

The ¹³C yields experience an initial increase as a result of FDU, with further contributions from mild HBB. The peaks of $0.04 \le Z < 0.08$ correspond to the onset of HBB. We also see smaller peaks for lower initial masses at $0.08 \le Z \le 0.10$. These correlate to the mass range for the onset of SDU. The greatest temperatures at the base of the convective envelope (by proxy, the most efficient HBB) occur in the solar metallicity model. Yet regardless of this, the Z = 0.014 models exhibited in Fig. 3 show the lowest production of ¹³C. This is indicative that the higher abundances of ¹³C as Z increases are a mix of both secondary ¹³C, mixed to the surface during FDU (and SDU in intermediate mass stars) and some primary ¹³C produced during HBB on the AGB.

4.2.3 Nitrogen

From Fig. 3, the first significant increase in ¹⁴N (for all metallicities) occurs around the $\approx 4M_{\odot}$ threshold with the onset of SDU. There is a subsequent increase in production of ¹⁴N in models capable of enduring HBB on the AGB, this boundary is $\approx 4.5M_{\odot}$ at Z = 0.014 and $6-7M_{\odot}$ for Z = 0.04-0.10. Due to the anti-correlation of metallicity and the temperatures at the base of the convective envelope (i.e.

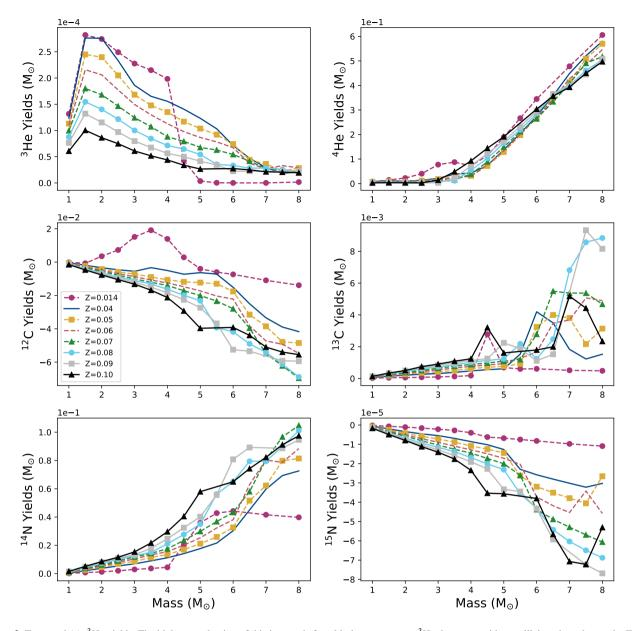


Figure 3. Top panel (a): ³He yields. The highest production of this isotope is found in low mass stars. ³He decreases with metallicity, given that as the Z mass fraction increases, the hydrogen mass fraction decreases. There is a steep drop-off in the solar metallicity model at $4.5M_{\odot}$ where ³He is destroyed in HBB. Top panel (b): ⁴He yields. ⁴He is less dependent on metallicity. Given that ⁴He is the main product of hydrogen burning, we see a steep increase in the ⁴He yields with both SDU and the onset of HBB. Middle panel (a): ¹²C yields. Production increases with TDU in the Z = 0.014 model, until the onset of HBB where it is destroyed. For Z > 0.014, the isotope is solely destroyed. Middle panel (b): ¹³C yields. The production of this isotope occurs mainly in FDU and mild HBB. Bottom panel (a): ¹⁴N yields. The highest levels of ¹⁴N are created in stars capable of both SDU and HBB (i.e. those greater than $4M_{\odot}$). For the higher metallicity models, this is likely a combination of both primary and secondary nitrogen production. Bottom panel (b): ¹⁵N yields. There is a net destruction of this isotope for all metallicities. This destruction increases with both high metallicity and the onset of HBB.

low metallicity stars endure the full CNO cycle during HBB at lower initial masses), low metallicity stars are generally more efficient producers of ¹⁴N (Ventura et al. 2013). However, our models actually show that greater quantities of ¹⁴N are produced as metallicity increases. This is due to a greater contribution of secondary ¹⁴N from the higher metallicity models. Given the conservation of ingredients when TDU is inefficient, metal-rich gas will produce more ¹⁴N prior to the AGB than a lower metallicity gas (and destroy more ¹²C and ¹⁶O, ¹⁸O). These products are then mixed to the surface during FDU and SDU in intermediate mass stars. In the models without efficient TDU and HBB, the dominant mode of nitrogen production will be

secondary. In the models that experience some TDU and HBB, there will be a mix of some primary production of ^{14}N at the expense of ^{12}C (mixed up from the helium burning shell), alongside some secondary ^{14}N .

There is a net destruction of ¹⁵N for all metallicities exhibited in Fig. 3. The destruction of ¹⁵N in stars with initial masses below $3 - 4M_{\odot}$ is due to hydrogen burning on the main sequence, where the surface is diluted during FDU (Marigo 2001). Stars with initial masses greater than $4M_{\odot}$ can experience further depletion from both HBB and SDU. At $5 - 6M_{\odot}$, the destruction rates deepen with increasing metallicity. The greater initial CNO content of the very metal-rich gases allows for greater destruction of 15 N during HBB and SDU.

4.2.4 Oxygen

Oxygen is composed of three stable isotopes: ¹⁶O, ¹⁷O and ¹⁸O. The dominant isotope, ¹⁶O, is primarily formed via α capture in the reaction ¹²C(α , γ)¹⁶O. Given the composition of the intershell region is heavily dominated by ⁴He (rather than the necessary ¹²C) and combined with the short timescale of TPs, any production of ¹⁶O is relatively minor (Karakas & Lattanzio 2014). As a consequence, surface abundance changes of ¹⁶O increase marginally with the operation of TDU. Peak ¹⁶O abundance in AGB stars is subsequently associated with low mass, low metallicity models that do not endure HBB (given that ¹⁶O is destroyed during the ON cycle to produce ¹⁴N) and experience a greater number of efficient TDU episodes (Herwig 2004a,b; Karakas 2010). For the Z = 0.10 models that do not undergo HBB, destruction of this isotope occurs prior to the AGB during hydrogen burning on the main sequence and is reflected on the surface as a result of SDU.

There is some production of ¹⁷O during hydrogen burning, conditional upon the reactions ${}^{16}O(p, \gamma){}^{17}F(\beta^+\nu){}^{17}O$ dominating over the destruction channels ${}^{17}O(p, \gamma){}^{18}F$ and ${}^{17}O(p, \alpha){}^{14}N$ (Marigo 2001). As discussed previously within the context of ${}^{14}N$, high metallicity models begin with greater initial quantities of CNO elements. Thus as shown in Fig. 4, the isotopes ${}^{16}O$ and ${}^{18}O$ are more readily destroyed for high metallicity. By the same notion, larger quantities of ${}^{17}O$ are produced simultaneously.

Given that SDU efficiency increases with initial stellar mass, the models at the top end of the mass range endure deep SDU (see Fig. 5 from Karakas et al. (2021)). This results in significant amounts of ¹⁸O dredged into the envelope, which can then be burned to ¹⁹F with the onset of HBB. We note that the unusually high ¹⁸O yield for Z = 0.10 is a result of the evolution code cutting off prior to the occurrence of any HBB. We speculate that if the evolution were to be continued that the ¹⁸O would be destroyed in a similar fashion to the rest of the intermediate mass range.

4.2.5 Fluorine

AGB stars are a recognized production site for ¹⁹F in the Galaxy (Lugaro et al. 2004; Cristallo et al. 2009; Jorissen et al. 1992). In AGB stars, ¹⁹F is produced during the convective thermal pulses as well as during the interpulse periods, in the top layer of the helium intershell region. As detailed in Lattanzio & Forestini (1999), ¹⁸O requires protons produced via neutron capture on ¹⁴N through the ¹⁴N(*n*, *p*)¹⁴C reaction. If the ¹⁸O can capture these protons (potentially also from ²⁶Al(*n*, *p*)²⁶Mg), then the following series can occur: ¹⁸O(*p*, α)¹⁵N(α , γ)¹⁹F.

We note that the work of Abia et al. (2019) and Vescovi et al. (2021) have shown recently that the contributions of ¹⁹F from AGB stars are a significantly smaller percentage of the budget than originally predicted by Jorissen et al. (1992). Vescovi et al. (2020, 2021) incorporate *magnetically induced* ¹³C pockets in their models which result in lower proton abundances. They thus produce less ¹⁴N and ¹⁹F than models with ¹³C pockets produced by convective overshoot. However, the discussion of overproduction of ¹⁹F applies to models that contain a ¹³C pocket, of which the models discussed in this section do not. Our models that *do* contain pockets are of intermediate mass, and so are not significant producers of this isotope.

¹⁹F production in AGB stars is heavily dependent on TDU efficiency (Lugaro et al. 2004), given that it is needed to mix the ¹⁹F

produced in the intershell into the envelope. From Fig. 4, we can see that ¹⁹F production peaks with the highest TDU efficiency, which correlates to the solar metallicity $3.5M_{\odot}$ model. There are also relative increases in abundances for Z = 0.04, 0.05 and 0.06 when TDU begins. A downwards trend is observed into the intermediate mass range. The relative abundance of ¹⁹F that has been successfully mixed into the envelope will decrease with the onset of HBB, as a result of the main destruction channel ¹⁹F(p, α)¹⁶O (La Cognata et al. 2011).

Some interesting behaviour can be seen at the highest metallicities. For the models of $M > 7M_{\odot}$ and $Z \ge 0.08$, we see an increase in the yields of ¹⁹F. The increase is caused by a deep SDU (see Fig. 5 in Karakas et al. (2021)). The convective envelope is able to reach into the top of the helium exhausted shell and dredge up a significant quantity of ¹⁸O. In Fig. 5, we have plotted the surface mass fractions of ¹⁸O and ¹⁹F as a function of model number (where model number is a proxy for time). We use the 7.5 and $8M_{\odot}$, Z = 0.08 models as examples. For both masses, ¹⁸O is brought into the envelope during SDU. From model numbers 6,300 (7.5 M_{\odot}) and 13,400 (8 M_{\odot}), temperatures at the base of the envelope exceed 5×10^7 K. From there, the ¹⁸O(p, γ)¹⁹F reaction can ensue. As the ¹⁸O concentration runs out and temperatures increase, ¹⁹F begins to be destroyed via the destruction channel mentioned above, ${}^{19}F(p, \alpha){}^{16}O$. The lower temperatures of our metal-rich models minimise the destruction of ¹⁹F once it has been produced. As temperatures increase significantly, as in the case of the $8M_{\odot}$ model, this isotope is quickly destroyed.

4.2.6 Neon and sodium

In this section we focus on only one of the three stable neon isotopes, ²²Ne. This is the main neon isotope that we predict is produced in AGB stars, as suggested by elemental neon enhancements in planetary nebulae (PNe) (Karakas & Lattanzio 2003b). Evidence for substantial ²²Ne production is observed in silicate carbide (SiC) grains. SiC grains condense in the carbon-rich environment surrounding low mass AGB stars and trap noble gases such as Neon, providing a strong constraint on theoretical nucleosynthesis models (Gallino et al. 1990; Anders & Zinner 1993; Lugaro et al. 2003; Heck et al. 2007).

In AGB stars, the intershell region between the inner helium burning shell and the outer hydrogen burning shell is enriched in ¹⁴N. This ¹⁴N can undergo α captures to form ²²Ne. If temperatures in the intershell region exceed 3 – 3.5 × 10⁸K, the ²²Ne can be subject to further α captures to form ²⁵Mg and ²⁶Mg (Denissenkov & Herwig 2003; Karakas et al. 2006). Otherwise, with the next TP, the ²²Ne is dredged up into the convective envelope. In the next interpulse period, the Ne-Na chain can be activated in both the hydrogen burning shell and at the base of the convective envelope.

A maximum ²²Ne yield will occur in models with the most efficient dredge up episodes (Cristallo et al. 2015; Karakas 2010), but that are not hot enough at the base of the envelope to initiate the Ne-Na chain. Karakas & Lattanzio (2003b) found that peak intershell abundances of ²²Ne occur at $3M_{\odot}$ for their metallicity range (Z = 0.004 - 0.02). This is reflected in the solar metallicity model in Fig. 4. For our metallicity range, this peak shifts to higher initial masses, given that efficient TDU is a requirement. There is no substantial increase in ²²Ne for Z > 0.06, due to very inefficient TDU (Z = 0.07, 0.08) or a complete lack of TDU (Z = 0.09 and 0.10). Temperatures high enough to activate the Ne-Na chain are only achieved for the $7-8M_{\odot}$ range at Z = 0.04 and $8M_{\odot}$ for $0.04 < Z \le 0.09$. Thus our ²²Ne yields are more largely a factor of inefficient dredge up rather than destruction via the Ne-Na chain.

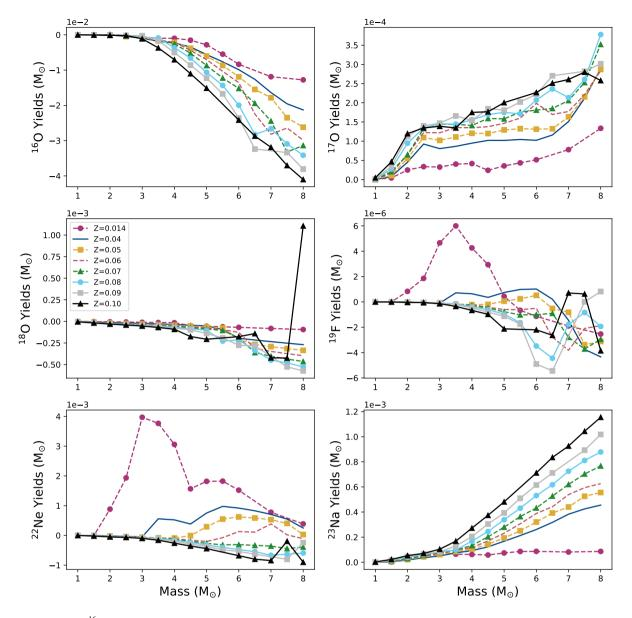


Figure 4. Top panel (a): ¹⁶O yields. This isotope is formed primarily during α capture and is thus dependent on TDU for this to be reflected on the stellar surface. All models show consistent destruction. Top panel (b): ¹⁷O yields. There is some production during hydrogen burning which increases with metallicity. This is due to the greater quantity of CNO seeds in their initial gas. Middle panel (a): ¹⁸O yields. For the same reason, destruction increases with metallicity for both ¹⁶O and ¹⁸O. Middle panel (b): ¹⁹F yields. Given that ¹⁹F is predominantly made in the helium intershell region, TDU is needed to mix this isotope to the surface. Hence, its peak value will correspond to the mass range with the most efficient TDU. We see this only reflected in the *Z* = 0.014 model. The main destruction of ¹⁹F occurs as a result of HBB. Bottom panel (a): ²²Ne yields. ²²Ne is produced via α capture in the helium rich intershell region and is mixed to the surface with TDU. The highest production of this isotope will be in the low mass, low metallicity range. ²²Ne is destroyed with the onset of HBB. Bottom panel (b): ²³Na yields. We expect to see ²³Na production in models that experience strong HBB (with temperatures sufficient to activate the Ne-Na chain). In the *Z* = 0.014 there is relatively no production. The higher metallicity models all show relatively strong sodium production, increasing with Z. This implies that the ²³Na is secondary and thus depends on the initial CNO quantity in the gas.

The ²³Na yields in Fig. 4 show a relative plateau until about $3 - 4M_{\odot}$. With the onset of HBB, there is some competition between the production of ²³Na via the Ne-Na chain and the two main destruction channels: ²³Na(p, α)²⁰Ne and ²³Na(p, γ)²⁴Mg. These reactions depend heavily on the temperature in the envelope and the extent of the burning that occurs (Hale et al. 2001; Vaughan et al. 2018; Slemer et al. 2016). Although the intermediate mass models endure HBB, none reach temperatures capable of activating the Ne-Na chain until $M \ge 7M_{\odot}$. However, the ²³Na surface abundance also

increases during SDU, which occurs consistently with the increase in sodium for our range.

It is interesting to note here that there is very little production of 23 Na in the solar metallicity models in comparison to the metalrich models presented in Fig. 4. In fact, the yield of 23 Na scales with increasing metallicity. This implies that 23 Na is secondary in AGB models and strongly dependent on the initial seeds of CNO present in the gas. This is likely to be different to production at lower metallicities where substantial 12 C production occurs, see for example Cristallo et al. (2006).

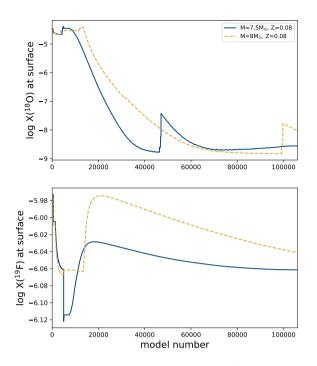


Figure 5. Surface abundances (in mass fraction) of ¹⁸O and ¹⁹F as a function of model number, where model number serves as a proxy for time. A deep SDU mixes a significant quantity of ¹⁸O in the envelope of these models. As temperatures at the base of the convective envelope increase, ¹⁹F is produced at the expense of ¹⁸O. Once the concentration of ¹⁸O is significantly depleted and temperatures surpass 7×10^7 K, the ¹⁹F is then destroyed at a rate proportional to the maximum temperatures reached.

4.2.7 Magnesium and aluminium

Intermediate mass AGB stars are one of the main production sites of 25 Mg and 26 Mg (Karakas & Lattanzio 2003a) as well as 26 Al (Forestini et al. 1991; Arnould 1987; Norgaard 1980; Frantsman 1989). The ratio of magnesium and aluminium isotopes are re-arranged via the Mg-Al chain. Analogous to the requirements of the Ne-Na chain, the Mg-Al can occur in AGB stars in both the hydrogen burning shell and at the base of the convective envelope. 25 Mg and 26 Mg can also be produced in a third site, in the helium burning shell. α captures on 22 Ne can produce significant amounts of these isotopes. There is no aluminium production in the helium burning shell, however depletion of 26 Al can occur via the 26 Al(n, p) 26 Mg and 26 Al(n, α) 23 Na reactions (Karakas & Lattanzio 2003a).

Fig. 6 shows substantial destruction of ²⁴Mg at solar metallicity and lesser destruction for $0.04 \le Z \le 0.06$ at $8M_{\odot}$. There is very little change in ²⁴Mg for models with Z > 0.06, given these high metallicity models do not reach temperatures sufficient for significant ²⁴Mg depletion via the Mg-Al chain. The Z = 0.014 models also experience substantial ²⁵Mg production in Fig. 6 as a result of efficient TDU mixing this isotope from the helium burning shell to the surface. Again, there is some production of ²⁵Mg at $8M_{\odot}$ for Z = 0.04 - 0.06. Modest destruction occurs for the rest of the range, which increases with metallicity. There is a uniform increase in ²⁶Mg for all models, except for Z = 0.014 which tapers off once it reaches a maximum at $5.5M_{\odot}$.

Given that the production of ²⁶Al and ²⁷Al requires high temperatures both in the hydrogen burning shell and at the base of the convective envelope, it follows that the lower metallicity models will be richer in these isotopes. Fig. 6 shows that there is relatively no production of ²⁶Al before the onset of HBB. For ²⁷Al, production gradually increases in the Z = 0.014 model starting at $2M_{\odot}$, indicating that there is some ²⁷Al production in the hydrogen burning shell that is mixed to the surface with TDU. For the rest of the metallicity range, we see a tapered production of increasing ²⁷Al with decreasing metallicity.

4.3 Comparison of yields with other studies

The only published yields in the literature that fall within our mass and metallicity range are those of Ventura et al. (2020) (hereafter, V20). We confirm the comparison they make to the yields published in Karakas & Lugaro (2016) based on the Z = 0.03 models from Karakas (2014). We update this to our current nucleosynthesis yields at Z = 0.04. In the low mass range $(1 - 3M_{\odot})$, we see very similar yields between the two codes. Particularly for ¹³C, ¹⁴N, ¹⁶O, ¹⁷O, ¹⁸O, ²²Ne and ²³Na. From Fig. 7, V20 produces higher ¹²C yields for the $2 - 3M_{\odot}$ range, this is due to the earlier activation of TDU at $1.25M_{\odot}$ in V20, as opposed to the $3.5M_{\odot}$ minimum in this work.

For $M > 3M_{\odot}$, the V20 models exhibit significantly higher temperatures at the base of the convective envelope. HBB initiates at a lower initial mass of $3.5M_{\odot}$ (rather than the $5.5M_{\odot}$ required in this work). A strong variance develops in yields of isotopes involved in hydrogen burning, such as ¹⁴N in Fig. 7. As discussed in V20, this can largely be attributed to the different treatment of convection between the two codes. V20 uses the full spectrum of turbulence model (FST) as opposed to the mixing length theory of convection used in the Monash code. The FST results in hotter temperatures at the base of the convective envelope, allowing for more efficient nucleosynthesis. Occurring alongside the onset of HBB, TDU efficiency drops from $\lambda = 0.48$ (at $3.5M_{\odot}$) to $\lambda = 0.15$ at $4M_{\odot}$. This is reflected in the lower ¹²C yields for V20 at $M > 3.5M_{\odot}$ in Fig. 7. From Ventura & D'Antona (2005a) and Ventura et al. (2012), the authors discern the depressed λ values are a combination of greater luminosities caused by stronger HBB, together with the heavily luminosity-dependent choice of mass loss approximation of Blöcker (1995).

4.4 Stellar population yields

The stellar yields calculated with Eq. 1 provide us insight into the contributions of a single star to the interstellar medium. To decipher the chemical evolution of a galaxy, it is more useful to study the chemical contribution from a population of low and intermediate mass stars. We do this in a manner similar to Tinsley (1980) and Marigo (2001) by calculating yields of a stellar population, given by:

$$M_{i}^{\text{pop}} = \frac{\int_{M_{\text{low}}}^{M_{\text{up}(\text{AGB})}} f(m) \times m^{-2.35} dm}{\int_{M_{\text{low}}}^{M_{\text{up}(\text{tot})}} m^{-2.35} dm}.$$
 (2)

Here, M_{low} is the lower mass bound for a simple population, taken in this work to be $M_{\text{low}} = 1M_{\odot}$. $M_{\text{up}(\text{AGB})}$ is the upper mass bound for AGB stars and $M_{\text{up}(\text{tot})}$ the total upper mass bound for the population, given by values of 8 and $100M_{\odot}$, respectively. In the numerator of Eq. 2, f(m) is a function we generate by interpolating the data points of the individual yields. This represents how the stellar yields vary as a function of mass for a given metallicity. f(m) is weighted with the initial mass function (IMF) (Salpeter 1955). The stellar IMF describes the number density of stars on the zero-age main sequence in a population as a function of stellar mass. Salpeter (1955) measured the IMF to be a power law for masses between 0.4 and $10M_{\odot}$, $\xi(m) = Cm^{-x}$, where x=2.35. On the

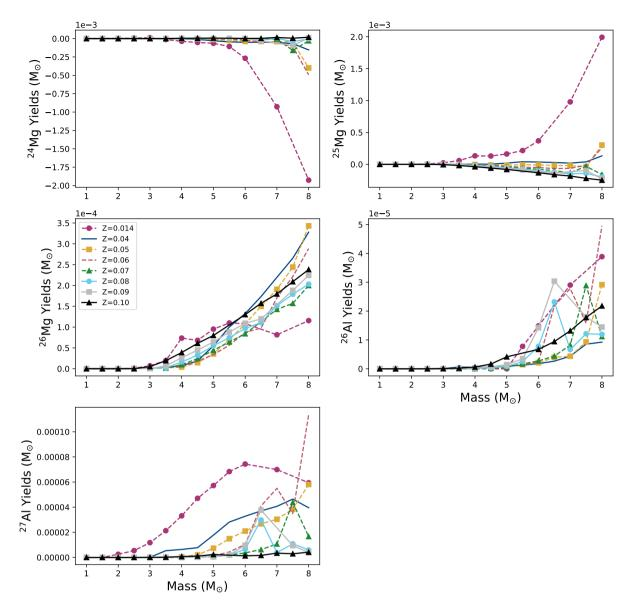


Figure 6. Top panel (a): ²⁴Mg yields. AGB stars are not substantial producers of ²⁴Mg, variations in abundance occur only for those that reach temperatures capable of burning ²⁴Mg to produce aluminium. In this case, this occurs only in the solar metallicity models. Top panel (b): ²⁵Mg yields. ²⁵Mg is produced in substantial quantities in the helium burning shell. Thus, changes in the surface abundance of this isotope require TDU for it to be reflected on the surface. This favours low metallicity stars. Middle panel (a): ²⁶Mg yields. The production of ²⁶Mg increases with both mass and metallicity, except in the *Z* = 0.014 model. Middle panel (b): ²⁶Al yields. The highest production of ²⁶Al ensues in models that reach temperatures sufficient for HBB. It is therefore expected that lower metallicity models will experience the highest production. In this case however, the *Z* = 0.10 model has the second highest production of this isotope following *Z* = 0.014, likely a result of SDU. Bottom panel (a): ²⁷Al yields. For *Z* = 0.014, we see some evidence of ²⁷Al produced in the higher metallicity models that undergo HBB.

denominator, we simply integrate the IMF again, however now for the total mass within the population. M_i^{pop} then represents the chemical contribution (of species *i*) produced by low and intermediate mass AGB stars, proportional to the total mass distribution in a population.

Other IMFs provide slightly different power law slopes compared to Salpeter, along with a turnover for the lowest mass stars (e.g. Kroupa et al. (1993)). The turnover refers to the over prediction of low mass stars ($M < 0.5M_{\odot}$) but this is outside of the mass range of our models. Kroupa (2001) measured a similar power law for stars with $M > 0.5M_{\odot}$, $x = 2.3 \pm 0.7$ with a 99% confidence interval. Power laws within this range can reproduce the mass distribution

in Milky Way type spiral galaxies (Zhang et al. 2018). The uncertainty in measuring stellar IMFs increases when changing the focus galaxy from local spiral disks to distant starburst galaxies. These rapid star forming galaxies require a top heavy stellar IMF to reproduce the metallicity distributions within the galaxy (Ballero et al. 2007; Zhang et al. 2018; Marks et al. 2012) which suggests that there are more supernovae events than a Salpeter power law predicts. This is more likely to impact a higher mass range than the yields we cover in this paper (i.e. stars massive enough to undergo core collapse supernovae). To pursue this further is beyond the scope of our research, but we emphasize this is a notable uncertainty and could the increase

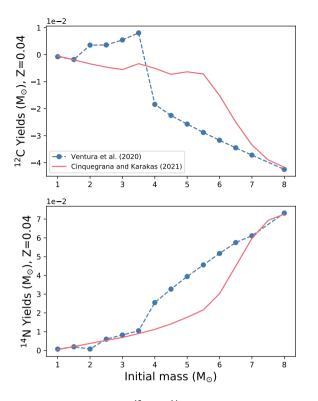


Figure 7. Comparison of the 12 C and 14 N yields of Ventura et al. (2020) and those in this work for Z = 0.04.

the importance of the most massive of our mass range, super-AGB stars.

Figs. 8 and 1 show the population yields from our calculations, they cover the same range of isotopes discussed in § 4.2. These plots reflect many of the same trends previously discussed, with the major difference being that they are weighted towards the lower mass range. For example, the population yields of ³He in Fig. 8 show a decreasing trend with increasing metallicity. This correlates to the individual ³He yields in Fig. 3 for the low mass range. However, for intermediate mass models with $M > 4.5M_{\odot}$, the Z = 0.014 models produce the lowest quantity of ³He in Fig. 3. Due to the excess of low mass stars in a stellar population, Fig. 8 indicates that Z = 0.014 has the highest production of ³He, irrespective of its behaviour at $4.5M_{\odot}$ and greater.

Figs. 8 and 1 show that there are clear decreases with increasing metallicity in the isotopes ³He, ⁴He, ¹²C, ¹⁵N, ¹⁶O, ¹⁸O, ²⁵Mg, ²⁷Al, ²²Ne and ¹⁹F. We predict that the yields of isotopes produced in the burning shells and the intershell region will decrease with increasing metallicity, given that they rely on efficient TDU to mix the products up to the surface. With the conservation of CNO elements, higher levels of CNO ingredients in the initial gas of high metallicity stars results in higher destruction of ¹⁵N, ¹⁶O and ¹⁸O in metal-rich stars. This is consistent amongst the entire mass range and so transfers to the population yields.

Consistent increases with increasing metallicity are observed in the isotopes ¹³C, ¹⁴N, ²⁴Mg, ¹⁷O and ²³Na. For the same reason that we have a moderate destruction of ¹⁵N, ¹⁶O and ¹⁸O with increasing Z, we have increasing production of ¹⁴N, ¹³C and ¹⁷O. There is a large net increase in ²³Na as metallicity increases. The strong metallicity dependence that favours an increasing metallicity is observed in both AGB stars and type II supernovae, the other prevalent site of sodium production (Vaughan et al. 2018; Kobayashi et al. 2006, 2020; Ventura et al. 2013). ²⁴Mg is destroyed at lower metallicities, this tapers off for high metallicity models that do not reach temperatures sufficient to deplete ²⁴Mg.

4.5 Production of heavier isotopes in high metallicity models

Fig. 9 shows the stellar yield [X/Fe] ratios for elements heavier than iron predicted by our $6M_{\odot}$ models of Z = 0.04, 0.05 and 0.06. These abundances depend not only on the efficiency of the *s*-process in high metallicity models, but also on the efficiency of TDU and the level of dilution that will occur with the large envelopes of intermediate mass stars.

The *s*-process produces peaks in abundance that follow the magic nuclei ⁸⁸Sr, ¹³⁸Ba and ²⁰⁸Pb. As outlined in Lugaro (2016), these nuclei are particularly stable to neutron capture and therefore act as bottlenecks. The level of production at each peak (and the ratios between the peaks) give us insight into the neutron exposure within the star. The neutron exposure defines the integral of the neutron flux with respect to time. We find most heavy element production occurs around the first s-process peak at strontium (Z=38). The size of the peak decreases as metallicity reaches Z = 0.06. Production around the first peak is expected for solar and super solar metallicities (Karakas & Lugaro 2016). The neutron exposure is proportional to the number of neutrons per iron seed. Given that higher metallicity gases, by definition, contain more iron seeds, more neutrons are required to produce the same abundance peak found in a lower metallicity model. Thus, even with the addition of partial mixing zones to assist the activation of the ¹³C neutron source, the neutron exposure is so low that abundances only reach the first *s*-process peak.

Each of the $6M_{\odot}$ models reach maximum temperatures in the intershell region that surpass 300 MK. This suggests that the ²²Ne neutron source also makes contributions to our models. Although activated at 300 MK, the ²²Ne neutron source operates most efficiently for T > 300 MK (Fishlock et al. 2014). The highest temperature reached is 330 MK, approached for the last \approx 5 TPs of the Z = 0.04 model. At Z = 0.05, the maximum temperature reached declines to approximately 320 MK for \approx 3 TPs, further to 310 MK for Z = 0.06 for only 1 TP. As a result, there is likely some contribution of the ²²Ne neutron source for all three models, but this becomes increasingly mild as metallicity increases.

5 DISCUSSION

Our results show that metal-rich stars are characterized by very low levels of helium burning products and *s*-process nucleosynthesis with relatively high quantities of hydrogen burning products. This follows from the extremely inefficient mixing processes on the TP-AGB as well as mixing processes that occur prior to the TP-AGB. In this section, we will attempt to provide further insight as to why variances in the nucleosynthesis of AGB stars occur as metallicities increase beyond solar.

5.1 Third dredge up

Very low quantities of He-shell burning products are mixed to the surface of our AGB models. This indicates that TDU becomes much less efficient as metallicity increases. Quantitatively, we can measure this change using the TDU efficiency parameter, λ . λ quantifies the ratio of the mass brought to the stellar surface by the convective envelope, ΔM_{dredee} , to the amount with which hydrogen burning

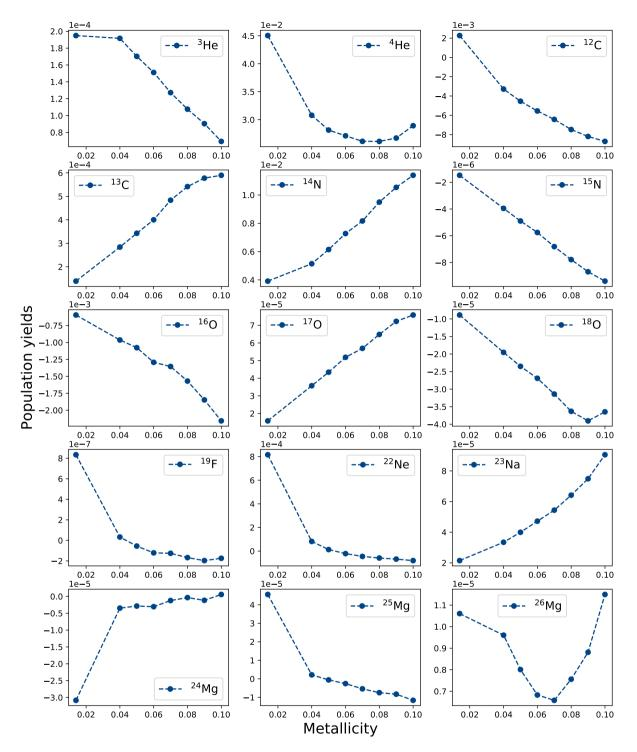


Figure 8. Population yields. Many of the same trends are observed in these plots as we found in sub section 4.2, weighted to a lower mass regime.

increases the core mass during the previous interpulse period, ΔM_c (Karakas et al. 2002):

$$\lambda = \frac{\Delta M_{\rm dredge}}{\Delta M_c}.$$
(3)

There is a strong metallicity dependence for TDU to operate, with a decreasing metallicity favouring higher TDU efficiency (Boothroyd & Sackmann 1988; Karakas et al. 2002; Straniero et al. 2003). This is reflected in our models (Karakas et al. 2021). In Fig. 10 we show λ as a function of TP number for $3-8M_{\odot}$ models with varying metallicities. This depicts the stark contrast between the TDU efficiency of solar versus super solar metallicity stars. The models with solar metallicity reach $\lambda \approx 1$ early, spending most of their time of the TP-AGB at high efficiencies. The Z = 0.04 and 0.05 models of equal mass struggle to reach anywhere near the same λ value. Due to their increasingly short

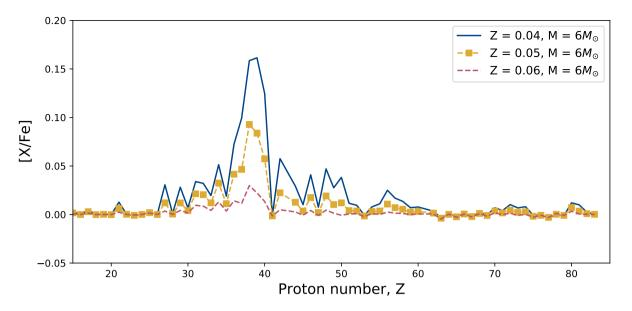


Figure 9. [X/Fe] ratios of the stellar yields for $6M_{\odot}$ models with $0.04 \le Z \le 0.6$.

lives on the AGB, once they have reached their respective maximum, λ begins to almost immediately decline again.

The efficiency of TDU is linked to the strength of helium shell flashes and how variables such as opacity, core mass, initial stellar mass and the temperature at the base of the convective envelope during a thermal pulse change as a consequence of the variances in initial composition (Karakas et al. 2002; Marigo et al. 1999; Wood & Zarro 1981). The helium burning luminosity is the most likely cause given that it consistently decreases with metallicity. Fig. 11 shows the decreasing magnitude of the helium burning luminosity for models of $6M_{\odot}$ for Z = 0.014, 0.06 and 0.10. We observe an indirect relationship between λ and the magnitude of the helium burning luminosity, given that the size of the thermonuclear runaway is proportional to the extent with which the outer layers of the star expand (Pols & Tout 2001; Frost & Lattanzio 1996). This suggests that for our higher metallicity models, there is less thermal energy available to convert to mechanical energy, which results in a shallower dredge up.

There are a few disadvantages to our highest TDU efficiency values occurring in intermediate mass stars. Firstly, the intershell regions of low mass stars are more massive than those of intermediate mass by roughly an order of magnitude. This in essence means that regardless of λ efficiency, less material will be dredged into the envelope for an intermediate mass star. The other shortcoming is the dilution of that smaller quantity of material into a massive envelope. This is particularly relevant in analysing our *s*-process nucleosynthesis results as shown in Fig. 9, given that the observation of heavy elements (and production, for the case of the ¹³C neutron source) requires dredge up.

Determining the boundaries of convective regions in our models directly impacts the occurrence and efficiency of TDU in our calculations. If we underestimate the extent to which the convective envelope can reach into the central depths of the star, we will significantly reduce the quantity of helium burning and *s*-process nucleosynthesis products that we will calculate for the stellar surface. As we discuss in Karakas et al. (2021), we do not include formal overshoot in our models, such as convective boundary mixing (e.g. Herwig 2000; Davis et al. 2019; Cristallo et al. 2015). We have run a few exploratory calculations of $3M_{\odot}$, Z = 0.04 - 0.07 with convective overshoot as described in Karakas et al. (2010). In Fig. 12, we show the TDU efficiency as a function of TP number for varying metallicities and pressure scale heights (H_p) of $H_p=1$ to 4. Without overshoot, we find no TDU at any metallicity for the low mass range. With overshoot values of $H_p=1$ to 4, we find that we can generate TDU episodes for $3M_{\odot}$ at metallicities of Z = 0.04 - 0.06, with a metallicity ceiling of Z = 0.07. Thus, if we were to include overshoot with similar pressure scale height values to Kamath et al. (2012), it is very likely that the convective envelope is capable of reaching further into the central regions of our models than we have shown. This would increase both the number and efficiency of TDU events, as well as extending the maximum metallicity ceiling for which TDU events can occur. We emphasize that our overall conclusions would not change, the quantity of helium burning and s-process nucleosynthesis products found on the stellar surface will still decrease with increasing metallicity. However, the absolute levels of these isotopes may be higher than what we have calculated.

5.2 Proton capture nucleosynthesis

In contrast to the low levels of helium burning products, our yields show very high levels of proton capture nucleosynthesis. These emanate from various sources; HBB on the TP-AGB, SDU on the early-AGB and FDU on the first giant branch.

Whether burning will or will not occur at the base of the convective envelope is dependent on the temperatures reached at this location. Metal-rich stars are much puffier than their compact, lower metallicity counterparts. This is due to the positive relationship between the opacity of stellar gas and initial metal content. In Fig. 13, we show the density and temperature at the base of the convective envelope for the $6M_{\odot}$ models of solar metallicity and Z = 0.06. Since the metal-rich model is more extended, the density at the base of the convective envelope significantly decreases with increasing metallicity, where the solar metallicity model has a peak value nearly 3.5 times the value of the Z = 0.06 model. As a result, Fig. 13 shows the significantly lower temperatures in the Z = 0.06 model. The decreasing temperature at the base of the convective envelope

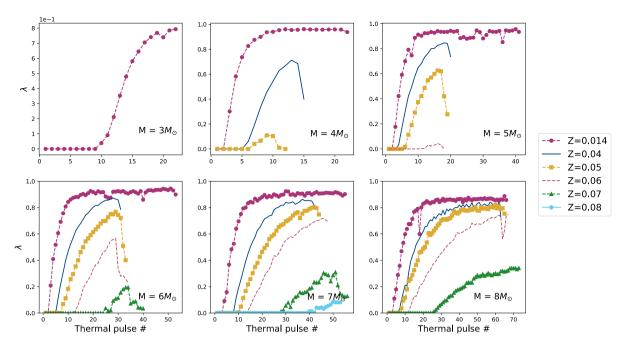


Figure 10. TDU efficiency decreases with increasing metallicity. This is demonstrated by following the TDU efficiency parameter, λ , which is defined in Sub Section 5.1. The mass threshold for TDU increases with increasing metallicity, at $3M_{\odot}$ TDU is significantly active only for Z = 0.014. The intermediate mass range boasts decent values of λ for the entire metallicity range.

with increasing metallicity is consistent across the entire mass range. Fig. 14 exhibits the maximum temperature reached at the base of the convective envelope as a function of mass for each metallicity. At $T \approx 0.5 \times 10^8$ K, temperatures are sufficiently high to begin CN burning at the base of the convective envelope, represented by the blue shaded region. Above $T \approx 0.8 \times 10^8$ K, temperatures are high enough for full CNO burning, represented by the orange shaded region. As *T* increases beyond $0.8 - 1.0 \times 10^8$ K the Mg-Al and Ne-Na chains may operate (Forestini & Charbonnel 1997; Ventura et al. 2013; Karakas & Lattanzio 2003a). As metallicity increases, the peak temperature values decrease.

From Fig. 10, we see that as Z increases, the maximum λ values reached also decrease. This is key to distinguish between primary and secondary production from hydrogen burning. Low metallicity stars rely on TDU to bring fresh, primary carbon into the envelope to produce primary nitrogen. High metallicity stars experience much less efficient TDU and thus to an extent rely on their inherent higher levels of carbon to make secondary nitrogen in the envelope. This is important given that primary nucleosynthesis will increase the global metallicity of the stellar gas expelled from a star over its lifetime, contributing fresh metals back to the host galaxy over time. Secondary nucleosynthesis is simply re-arranging the initial isotopic composition of the gas, providing no fresh metals to the galaxy.

For the highest metallicity models, Z = 0.10, the temperatures at the base of the convective envelope are only high enough for mild HBB to occur in the 7 and $7.5M_{\odot}$ models. Yet we can see in Fig. 3 that the Z = 0.10 models produce the largest quantities of ¹⁴N over the span of a lifetime. In this case, proton capture levels will be exclusively due to FDU on the red giant branch for low mass stars. FDU mixes the products of partial hydrogen burning from the main sequence to the surface. For intermediate mass stars, this will be a combination of FDU and SDU, where SDU mixes the products of full hydrogen burning to the surface on the early-AGB. From Karakas et al. (2021) we found that mixing episodes prior to the thermally pulsing AGB, SDU in particular, are relatively independent of metallicity. Consequently, the high proton-capture yields of the highest metallicity models likely represent secondary production. For the models that undergo TPs and some TDU, Z = 0.04 - 0.08, their yields will be some combination of both primary and secondary production in their envelopes.

5.3 Presolar grains

In this work, we have solely addressed the composition of gas expelled from the most metal-rich stars. Also important to their story is the composition and behaviour of *dust and grain* production in the circumstellar environment. The main sources of pre-solar grains are AGB stars and core collapse supernovae (Zinner 2014; Nittler & Ciesla 2016; Gallino et al. 1990). By studying the isotopic composition of these grains, we are provided with another way to constrain our stellar evolution and nucleosynthesis modelling. None of the models in this work become carbon rich, so they are likely to produce dust comprised mainly of oxygen rich silicates. However, given the uncertainties in modelling third dredge up (see section 5.1), it is possible that stars with $Z \ge 0.04$ could expel carbon rich winds, forming grains such as silicon carbides (SiC). Although there are various types of pre-solar grains, SiC grains are the most well studied in the literature. The majority of large SiC grains were formed in carbon rich stars of super solar metallicities (Lugaro et al. 2018, 2020). Lugaro et al. (2018) conclude that these higher than solar metallicity models (in their work, $Z_{max} = 0.03$) address the Zr, Sr and Ba isotopic ratios in the grains very well.

The parent stars of SiC grains require stellar surfaces with C/O ≥ 1 , which is a necessary condition for the grains to condense. The Monash models of Z = 0.03 referenced in Lugaro et al. (2020) (originally published in Karakas (2014)) were able to become carbon rich for masses between $2.5 - 4M_{\odot}$ when including a small amount of convective overshoot (as described in Karakas & Lugaro (2016)).

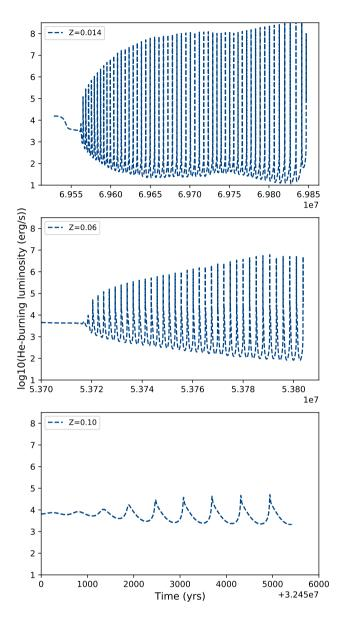


Figure 11. Helium burning luminosity for $6M_{\odot}$ of Z = 0.014, 0.06 and 0.10.

Whether or not AGB models are able to satisfy the surface $C/O \ge 1$ condition depends heavily on the treatment of TDU and mass loss rates. The models in this work with $Z \ge 0.04$ experience less efficient TDU at higher masses than their solar and Z = 0.03 metallicity counterparts from Karakas (2014) and endure much shorter lifetimes in general. Consequently, none of the Z = 0.04 models here can reach $C/O \ge 1$ at the surface. As discussed in section 5.1, it is possible that we have measured a lower limit for TDU in our models given that we do not include convective overshoot. Combined with the uncertainties in mass loss rates, this may mean that some of our Z = 0.04 models could become carbon rich if they experienced more efficient TDU and longer lifetimes on the TP-AGB. To explore this further is beyond the scope of the paper, however we do note that both Nanni et al. (2014) and Ventura et al. (2020) studied dust production at super solar metallicities (Z = 0.04 - 0.06 for the former, Z = 0.03 - 0.04for the latter). The Z = 0.03 models in Ventura et al. (2020) reached $C/O \ge 1$ for the mass range $2 - 3.5M_{\odot}$, the $2.5M_{\odot} Z = 0.04$ model

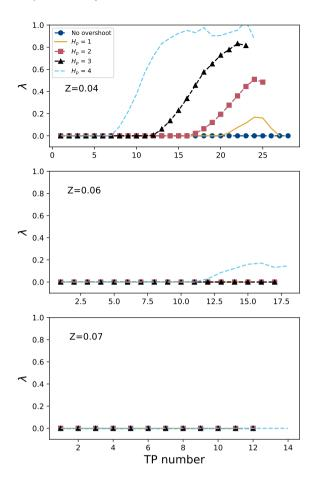


Figure 12. Investigating the effects of convective overshoot on $3M_{\odot}$ models. Results for the Z = 0.04 models are displayed in the top panel, Z = 0.06 in the centre panel and Z = 0.07 in the lower panel. The navy-blue tracks with circles indicate our original $3M_{\odot}$ models with no overshoot. We emphasize here that normally (i.e. with no forced overshoot) there are virtually no TDU events in this mass range for $Z \ge 0.04$. When we include overshoot, we can generate quite significant mixing efficiency for Z = 0.04 models by increasing the pressure scale height, H_p , from 1–4. At higher metallicities of Z = 0.06, we require H_p =4 to force very inefficient mixing. Z = 0.07 acts as our metallicity ceiling for the low mass range, where no mixing can occur, even with H_p =4 is a suitable and realistic constraint). However, it allows us to quantitatively conclude that there is likely an uncertainty of $Z = \pm 0.01$ in deciding the metallicity ceiling for TDU for a given mass range.

also achieves this. In Nanni et al. (2014), only the $5M_{\odot}$, Z = 0.04 model reaches C/O ≥ 1 . Both found that the majority of models with metallicities of $Z \ge 0.04$ completed their evolution as oxygen rich, with dust dominated by silicates.

5.4 Uncertainties and limitations of our work

The primary uncertainties that impact stellar nucleosynthesis calculations are mirrored in those of stellar evolution calculations. These are discussed in Karakas et al. (2021) and cover mainly the mass loss rates for the giant branches, numerical methods for treating convection and determination of convective boundaries. Additional uncertainties accompany the large reaction networks we use in nucleosynthesis codes which can have a significant impact on the final surface abundances (e.g. Izzard et al. 2007; Van Raai et al. 2008; Lu-

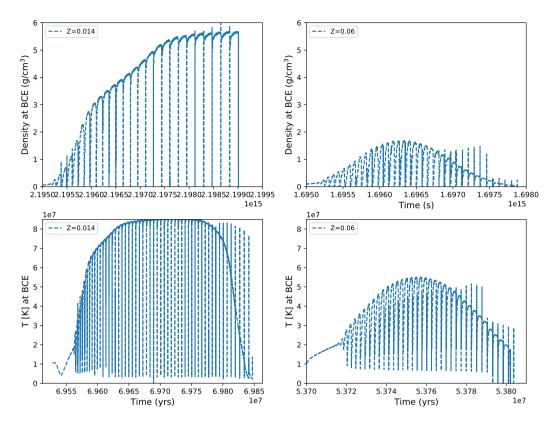


Figure 13. Top panel: density at the border of the convective region. Given the higher opacities of very metal-rich stars, they are much less compact than their metal poor counterparts. This is emphasized by the significantly lower densities in this region for the Z = 0.06 model in comparison to the solar metallicity model. Bottom panel: Temperatures at the base of the convective envelope. As a consequence of the much lower density in this region at Z = 0.06, the associated temperature peaks are equally lower than for Z = 0.014.

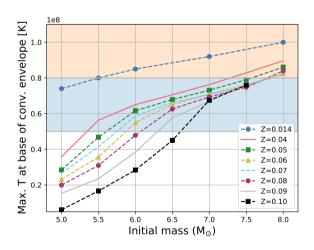


Figure 14. The maximum temperature reached at the base of the convective envelope as a function of initial mass. At $\approx 0.5 \times 10^8$ K, temperatures are sufficiently high to begin CN burning at the base of the convective envelope (blue shaded region). Above $\approx 0.8 \times 10^8$ K, temperatures may be high enough for full CNO burning and possibly the Mg-Al and Ne-Na chains to operate (orange shaded region).

garo et al. 2004; Herwig et al. 2006). In this section we will discuss how these uncertainties can directly affect our yields.

5.4.1 Mass-loss rates

In our models we use the mass loss approximation of Reimers (1975) for the red giant branch and Vassiliadis & Wood (1993) for the AGB. Vassiliadis & Wood (1993) was calibrated from AGB stars in our Galaxy (approximately solar metallicity) and in the Magellanic Clouds, which have metallicities a factor of 3-5 less than solar. It is unclear how applicable these approximations are to very metal-rich stars. Higher mass loss rates will significantly reduce the number of TPs, while a lower mass loss rate will extend the AGB lifetime. The consequence of a lower mass loss rate on the stellar yields could mean more TDU episodes, this would result in higher levels of chemical enrichment. For our most metal-rich models, an increase in the number of TPs does not likely lead to more-or indeed any-TDU episodes. Regarding HBB, the faster the outer envelope is eroded, the faster the temperatures at the base of the envelope will cool, which will inhibit any burning at the base of the envelope. In Karakas et al. (2021), we looked at the example of the Z = 0.10 case. With the standard mass loss rates used, only 3 of the models at this metallicity (5, 5.5 and $6M_{\odot}$) reach the thermally pulsing stage and only the 7 and 7.5 M_{\odot} models reach temperatures sufficient for HBB on the early-AGB. Without mass loss, the $6.5M_{\odot}$ model achieves 37 thermal pulses and reaches maximum temperatures capable of HBB (75 MK). This example is an extreme case, but it does show that lower massloss rates on the AGB can lead to more TPs and in the case of the $6.5M_{\odot}$, the activation of HBB (e.g. Ventura & D'Antona 2005b).

5.4.2 Lack of calibration for modelling approximations in metal-rich stars

A further uncertainty, relatively unique to our work in metal-rich nucleosynthesis, is that most of the theoretical assumptions we use are calibrated for solar or metal-poor observations. Given that the primary goal of theoretical research is to physically represent what is seen in nature, it is a crucial step that our models are constrained to observation. However, the difficulty of observing AGB stars is almost on par with the challenges in modelling these stars. This is both due to low numbers of AGB stars (given the short timescale of the AGB) and difficulty in resolving individual stars in the infrared (Boyer et al. 2019). There are some metal-rich AGB stars that have been resolved in the bulge of the Milky Way, for example 2M17445261-2914110 and 2M17452187-2913443 (Schultheis et al. 2003, 2020) which have respective metallicities of [M/H]=0.13 and [M/H]=0.21. An effective method to constrain theoretical AGB models that avoids resolving actual AGB stars is to compare theoretical abundances to those detected in planetary nebulae (PNe). A PNe is comprised of a dense stellar remnant surrounded by ionized gas, of which is made up of the outer layers of the progenitor star. Thus, the composition of the ejected gas is a direct reflection of the nucleosynthetic and mixing processes the star endured, primarily on the AGB. Type I PNe show high He/H and N/O ratios that are signatures of protoncapture nucleosynthesis (Karakas et al. 2009). Consequently, Type I PNe provide a good constraint on the efficiency and extent of HBB (and the lack of TDU). An example of these studies is Ventura et al. (2015), who compared theoretical AGB models to the abundances of PNe in the Large Magellanic Cloud (LMC). An example of their findings was that their $M \ge 6M_{\odot}$ models, with surface abundances dominated by HBB, quite accurately reproduced the abundances of the nitrogen rich PNe in their sample. There is extensive observational data available for the LMC, however given the average metallicity of the stellar populations within are sub-solar (Carrera et al. 2008) this is not comparative or useful for this work. PNe studies of metal-rich regions centre around the Galactic Bulge, which has a higher average metallicity than the disk of the Milky Way. For example, Perea-Calderón et al. (2009) studies the dual-dust chemistry phenomenon using data from the Galactic Bulge, investigating the link between carbon rich PNe to possible low mass, oxygen rich AGB progenitors. Heavy element abundances in PNe also provide useful constraints on the s-process. For example, Lugaro et al. (2016) suggest Krypton and Xenon observations could be used as a proxy for the [hs/ls] s-process index.

5.4.3 Extra mixing on the red and asymptotic giant branches

It is important to note that the low mass yields of some light elements, particularly ³He and ⁴He (including a few others such as ⁷Li that we do not discuss), are likely affected by extra mixing mechanisms prior to the TP-AGB that we do not include in our calculations. Standard nucleosynthesis calculations (such as that used in this paper) can significantly over-estimate the quantity of ³He produced in comparison to observations of these isotopes in the Galaxy (Rood et al. 1976; Lagarde et al. 2012). It has since been proposed that extra mixing is necessary to reduce the amount of ³He produced in low mass stars, this is likely linked to thermohaline mixing on the red giant branch (Rood et al. 1984; Ulrich 1972; Charbonnel & Zahn 2007; Angelou et al. 2011). Galactic chemical evolution models with input yields that include thermohaline and rotational mixing match helium observations more closely than those without (Lagarde et al. 2012, 2011). However, it is important to note that the efficiency of both mixing

mechanisms (rotation induced and thermohaline) decrease with increasing metallicity (for further details see Charbonnel & Lagarde (2010); Lagarde et al. (2011)). Also, the magnitude of production (and destruction) of some light isotopes is highly dependent on the numerical details of how each code models thermohaline mixing and the choice of diffusion coefficient values (Lattanzio et al. 2015; Angelou et al. 2015; Henkel et al. 2017). Consequently, it is not clear how much of an impact this extra mixing has on our very metal-rich, low mass models.

Whilst there is general agreement amongst the literature that some extra mixing is required on the first giant branch, the consensus is mixed as to whether this also applies to the AGB. Unlike the red giant branch, extra mixing on the AGB is unlikely to be a result of thermohaline mixing. Stancliffe (2010) shows that although thermohaline mixing can produce lithium-rich carbon stars, it does not operate for long enough on the TP-AGB to significantly lower the ${}^{12}C/{}^{13}C$ ratio. Karakas et al. (2010) can explain the ${}^{12}C/{}^{13}C$ ratios of most AGB stars using models that assume extra mixing on the red giant branch alone. Some AGB stars have very low ¹²C/¹³C ratios that are inconsistent with their results. Their models remain lithium poor, however they note that roughly 10% of AGB stars are both carbon and lithium rich. This suggests extra mixing may operate in a small fraction of the population. Busso et al. (2010) require extra-mixing in their models to constrain oxygen and aluminium ratios in pre-solar grains. They suggest that the extra-mixing is driven by magnetic buoyancy, supported by Palmerini et al. (2021). More recently, Abia et al. (2017) find that although extra mixing on the AGB may be required for some stars, it is likely to be rare. What these research groups do agree on is that extra mixing is likely to be much more efficient at metallicities lower than solar. Consequently, again it is unclear of the impact extra mixing would have on our models.

5.4.4 Further uncertainties in ¹³C pocket formation

In Section 3.2, we briefly discussed the various methods available in the literature to form a ¹³C pocket. In this work we insert an artificial partial mixing zone. We refer the reader to Lugaro et al. (2018) for a very detailed discussion of the proton profile used in the Monash code, depicted in Fig. 1 of their paper. Briefly, we use an exponential profile to describe the extent of mixing from the envelope into the intershell region. This reaches down to a chosen mass extent (in this work that is $1 \times 10^{-4} M_{\odot}$). Abundances of ¹³C and ¹⁴N are then determined by ¹²C and ¹³C proton capture rates. There is some concern of the impact of the chosen proton profile on ¹³C and ¹⁴N abundances, and the downstream impact this can enact on the efficiency of the s-process and some lighter elements such as ²²Ne. Buntain et al. (2017) explored the impact of the proton profile in an artificially implemented partial mixing zone. For models with metallicities around solar (where ¹³C pockets are burned radiatively), they find that the impact of changing the mixing profile produces a very similar effect to that of changing the mass extent of the partial mixing zone (e.g. Fishlock et al. (2014)). Both impact absolute abundances, but the relative distribution of the [Ba/Sr] and [Pb/Ba] ratios remains the same (Buntain et al. 2017). Consequently, similar to our discussions of TDU efficiency and yield trends in general-the absolute values of the s-process elements may vary, but the relative ratio of the peaks should be similar.

5.4.5 Single star nucleosynthesis

Lastly, there are undeniably limitations to studying the nucleosynthesis of single stars, given that many stars (if not the majority) are expected to be part of a binary system. If our post-AGB stars are able to accrete enough mass from a companion star to reach the Chandrasekhar mass, the resulting type Ia supernovae will release these previously locked metals to pollute the surrounding interstellar medium (Travaglio et al. 2015; Maoz et al. 2014). Binary systems rely on the complex interplay between far more initial factors than are required for single star calculations (Izzard et al. 2006) and extend beyond the scope of this work, but this remains an interesting study.

6 CONCLUSION

The most metal-rich stars in the universe, $0.014 \leq Z \leq 0.10$, are consistently missing from the published stellar yields of AGB stars. The motivation for our research is to fill this missing gap by determining how the chemical contributions of AGB stars vary as metallicity increases. Based on the evolutionary sequences published in Karakas et al. (2021), our research provides the first set of surface abundances and stellar yields with super solar metallicities up to Z = 0.10 and the first *s*-process yields for metal-rich stars with $Z \ge 0.04$.

Our models indicate that as metallicity increases, TDU efficiency is significantly reduced. Consequently, much of the nucleosynthesis that occurs in the central regions of metal-rich TP-AGB stars remains locked inside the star and is not mixed to the surface. As a result, our models show destruction of ¹²C, ¹⁶O and very little production of ²⁵Mg, ²⁶Mg, ¹⁹F, ²⁶Al and ²²Ne. ²³Na scales with higher metallicity, indicating that is mainly secondary production mixed to the surface prior to the TP-AGB. We conclude that the surface abundances of low mass metal-rich stars are primarily governed by FDU and a lack of TDU.

Metal-rich stars are much less dense than their lower metallicity counterparts due to their higher opacities. This severely impacts the maximum temperatures they can reach at the base of the convective envelope, which allows for solely partial hydrogen burning by HBB (if any burning occurs at all). However, we see meaningful production of ¹⁴N, ¹⁷O, ¹³C and destruction of ¹⁵N, ¹⁶O and ¹⁸O that deepens with increasing metallicity and mass, regardless of the temperature at the base of the convective envelope. This indicates that in metal-rich intermediate mass AGB stars, the majority of the proton capture nucleosynthesis in their yields is likely a combination of both FDU and SDU with only some contribution from HBB. Accordingly, we have a mix of both primary and secondary isotope production in metal-rich stars, weighted towards secondary production as metallicity increases. The chemical contributions of metal-rich stellar populations denote similar trends but are weighted towards the lower mass end of the spectrum. Thus, they are primarily governed by partial hydrogen burning mixed to the surface by FDU, given the majority of stars are those below the mass threshold for SDU.

Our analysis of the *s*-process in high metallicity intermediate mass stars (for the range Z = 0.04 - 0.06) shows there is some production that centres around the first *s*-process process peak at strontium. The magnitude of the peak is small in comparison to lower metallicity models and decreases with increasing metallicity. This is predominantly due to inefficient TDU, the dredged mass of which is then diluted into massive envelopes. We conclude that metal-rich single stars are unlikely candidates for major contributions to the heavy element enrichment of the ISM, but while small-their contributions are non-negligible.

Stellar yields are one of the theorists' best methods of refining our understanding of nuclear and mixing processes in the central regions of stars. In this work, we attempt to extend this understanding to the most metal-rich regions in the universe. An obvious extension to our research is to propagate these stellar yields to the galactic scale, by inputting metal-rich yields into galactic chemical evolution (GCE) simulations. GCE simulations allow us to derive a chronology of stellar events that lead us to the current abundances we see in a galaxy (Romano et al. 2010; Kobayashi et al. 2011, 2020). Work such as Côté et al. (2017) have found that regardless of the models' intricacy, the input stellar yields define the accuracy of the galactic model.

ACKNOWLEDGEMENTS

We thank the Referee, M. Busso, for his detailed comments and suggestions which have helped to improve the manuscript. We are also grateful to C. Doherty, M. Hampel, J. Lattanzio and R. Willcox for useful discussions. This research was supported by the Australian Research Council Centre of Excellence for All Sky Astrophysics in 3 Dimensions (ASTRO 3D), through project number CE170100013.

DATA AVAILABILITY

The data underlying this article are available in the article and in its online supplementary material.

REFERENCES

- Abia C., Hedrosa R., Domínguez I., Straniero O., 2017, Astronomy & Astrophysics, 599, A39
- Abia C., Cristallo S., Cunha K., De Laverny P., Smith V., 2019, Astronomy & Astrophysics, 625, A40
- Anders E., Zinner E., 1993, Meteoritics, 28, 490
- Angelou G. C., Church R. P., Stancliffe R. J., Lattanzio J. C., Smith G. H., 2011, The Astrophysical Journal, 728, 79
- Angelou G. C., D'Orazi V., Constantino T. N., Church R. P., Stancliffe R. J., Lattanzio J. C., 2015, Monthly Notices of the Royal Astronomical Society, 450, 2423
- Arnould M., 1987, Phil. Trans. R. Soc. Lond., 323, 251
- Asplund M., Grevesse N., Sauval A. J., Scott P., 2009, Ann. Rev. of A & A, 47, 481
- Ballero S. K., Kroupa P., Matteucci F., 2007, Astronomy & Astrophysics, 467, 117
- Battino U., et al., 2019, Monthly Notices of the Royal Astronomical Society, 489, 1082
- Becker S., Iben I., 1979, ApJ, 232, 831
- Bertelli G., Girardi L., Marigo P., Nasi E., 2008, A & A, 484, 815
- Blöcker T., 1995, A&AS, 297, 727
- Boothroyd A. I., Sackmann I., 1988, The Astrophysical Journal, 328, 671
- Boyer M., et al., 2019, ApJ, 879, 109
- Buntain J., Doherty C., Lugaro M., Lattanzio J., Stancliffe R., Karakas A. I., 2017, Monthly Notices of the Royal Astronomical Society, 471, 824
- Busso M., Gallino R., Wasserburg G., 1999, Annual Review of Astronomy and Astrophysics, 37, 239
- Busso M., Straniero O., Gallino R., Abia C., 2004, Origin and Evolution of the Elements, p. 67
- Busso M., Palmerini S., Maiorca E., Cristallo S., Straniero O., Abia C., Gallino R., La Cognata M., 2010, The Astrophysical Journal Letters, 717, L47
- Busso M., Vescovi D., Palmerini S., Cristallo S., Antonuccio-Delogu V., 2021, The Astrophysical Journal, 908, 55
- Cannon R. C., 1993, MNRAS, 263, 817
- Carrera R., Gallart C., Hardy E., Aparicio A., Zinn R., 2008, The Astronomical Journal, 135, 836
- Charbonnel C., Lagarde N., 2010, Astronomy & Astrophysics, 522, A10

- Charbonnel C., Zahn J.-P., 2007, Astronomy & Astrophysics, 467, L15
- Charbonnel C., do Nascimento Jr J. D., 1998, arXiv preprint astro-ph/9805235
- Choi J., Dotter A., Conroy C., Cantiello M., Paxton B., Johnson B. D., 2016, ApJ, 823, 102
- Cohen J. G., Blakeslee J., Côté P., 2003, ApJ, 592, 866
- Côté B., O'Shea B. W., Ritter C., Herwig F., Venn K. A., 2017, ApJ, 835, 128
- Cristallo S., Gallino R., Straniero O., Piersanti L., Dominguez I., 2006, Mem. Soc. Astron. Ital., 77, 774
- Cristallo S., Straniero O., Gallino R., Piersanti L., Domínguez I., Lederer M., 2009, ApJ, 696, 797
- Cristallo S., Straniero O., Piersanti L., Gobrecht D., 2015, ApJ Supp. Series, 219, 40
- Cyburt R. H., et al., 2010, ApJ Supp. Ser., 189, 240
- Davis A., Jones S., Herwig F., 2019, Monthly Notices of the Royal Astronomical Society, 484, 3921
- Denissenkov P. A., Herwig F., 2003, ApJ Lett., 590, L99
- Denissenkov P. A., Tout C. A., 2003, Monthly Notices of the Royal Astronomical Society, 340, 722
- Do T., Kerzendorf W., Winsor N., Støstad M., Morris M. R., Lu J. R., Ghez A. M., 2015, ApJ, 809, 143
- Feltzing S., Chiba M., 2013, New Astron. Rev., 57, 80
- Fishlock C. K., Karakas A. I., Lugaro M., Yong D., 2014, The Astrophysical Journal, 797, 44
- Forestini M., Charbonnel C., 1997, A&AS Supp. Series, 123, 241
- Forestini M., Arnould M., Paulus G., 1991, A&A, 252, 597
- Frantsman Y. L., 1989, Sov. Astr., 33, 565
- Frost C., Lattanzio J., 1996, ApJ, 473, 383
- Gallino R., Busso M., Picchio G., Raiteri C., 1990, Nature, 348, 298
- Gallino R., Arlandini C., Busso M., Lugaro M., Travaglio C., Straniero O., Chieffi A., Limongi M., 1998, The Astrophysical Journal, 497, 388
- Gibson B. K., Fenner Y., Renda A., Kawata D., Lee H.-c., 2003, Publications of the Astronomical Society of Australia, 20, 401
- Goriely S., Siess L., 2004, Astronomy & Astrophysics, 421, L25
- Hale S., Champagne A., Iliadis C., Hansper V., Powell D., Blackmon J., 2001, Phys. Rev. C, 65, 015801
- Heck P. R., Marhas K. K., Hoppe P., Gallino R., Baur H., Wieler R., 2007, The Astrophysical Journal, 656, 1208
- Henkel K., Karakas A. I., Lattanzio J. C., 2017, Monthly Notices of the Royal Astronomical Society, 469, 4600
- Herwig F., 2000, arXiv preprint astro-ph/0007139
- Herwig F., 2004a, ApJ Supp. Series, 155, 651
- Herwig F., 2004b, The Astrophysical Journal, 605, 425
- Herwig F., 2005, Annu. Rev. Astron. Astrophys., 43, 435
- Herwig F., Austin S. M., Lattanzio J. C., 2006, Physical Review C, 73, 025802
- Iben Jr I., 1967a, Annual Review of Astronomy and Astrophysics, 5, 571
- Iben Jr I., 1967b, The Astrophysical Journal, 147, 624
- Izzard R. G., Dray L. M., Karakas A. I., Lugaro M., Tout C. A., 2006, Astronomy & Astrophysics, 460, 565
- Izzard R. G., Lugaro M., Karakas A. I., Iliadis C., van Raai M., 2007, A&A, 466, 641
- Jorissen A., Smith V., Lambert D., 1992, A&A, 261, 164
- Kamath D., Karakas A. I., Wood P. R., 2012, The Astrophysical Journal, 746, 20
- Käppeler F., Gallino R., Bisterzo S., Aoki W., 2011, Rev. Mod. Phys., 83, 157
- Karakas A. I., 2010, MNRAS, 403, 1413
- Karakas A. I., 2014, MNRAS, 445, 347
- Karakas A. I., Lattanzio J. C., 2003a, Publ. Astron. Soc. Aus., 20, 279
- Karakas A. I., Lattanzio J. C., 2003b, Publications of the Astronomical Society of Australia, 20, 393
- Karakas A., Lattanzio J. C., 2007, Pub. Astron. Soc. Aus., 24, 103
- Karakas A. I., Lattanzio J. C., 2014, Pub. Astron. Soc. Aus., 31
- Karakas A. I., Lugaro M., 2016, ApJ, 825, 26
- Karakas A. I., Lattanzio J., Pols O. R., 2002, Publ. Astron. Soc. Aus., 19, 515
- Karakas A. I., Lugaro M. A., Wiescher M., Görres J., Ugalde C., 2006, ApJ, 643, 471
- Karakas A. I., van Raai M. A., Lugaro M., Sterling N. C., Dinerstein H. L., 2009, The Astrophysical Journal, 690, 1130

- Karakas A. I., Campbell S. W., Stancliffe R. J., 2010, The Astrophysical Journal, 713, 374
- Karakas A. I., Lugaro M., Carlos M., Cseh B., Kamath D., García-Hernández D., 2018, MNRAS, 477, 421
- Karakas A., Cinquegrana G., Joyce M., 2021, The most metal-rich asymptotic giant branch stars (arXiv:2111.01308)
- Kobayashi C., Umeda H., Nomoto K., Tominaga N., Ohkubo T., 2006, ApJ, 653, 1145
- Kobayashi C., Karakas A. I., Umeda H., 2011, Monthly Notices of the Royal Astronomical Society, 414, 3231
- Kobayashi C., Karakas A. I., Lugaro M., 2020, The Astrophysical Journal, 900, 179
- Kroupa P., 2001, Monthly Notices of the Royal Astronomical Society, 322, 231
- Kroupa P., Tout C. A., Gilmore G., 1993, Monthly Notices of the Royal Astronomical Society, 262, 545
- La Cognata M., et al., 2011, ApJ Lett., 739, L54
- Lagarde N., Charbonnel C., Decressin T., Hagelberg J., 2011, Astronomy & Astrophysics, 536, A28
- Lagarde N., Romano D., Charbonnel C., Tosi M., Chiappini C., Matteucci F., 2012, Astronomy & Astrophysics, 542, A62
- Lattanzio J., 2003, in Symp.-Int. Astron. Un.. pp 73-81
- Lattanzio J., Forestini M., 1999, in Symp.Int. Astro. Un.. pp 31-40
- Lattanzio J., Frost C., Cannon R., Wood P., 1996, Memorie della Società astronomica italiana, 67, 729
- Lattanzio J. C., Siess L., Church R. P., Angelou G., Stancliffe R. J., Doherty C. L., Stephen T., Campbell S. W., 2015, Monthly Notices of the Royal Astronomical Society, 446, 2673
- Lépine J. R., et al., 2011, MNRAS, 417, 698
- Lugaro M., 2016, in Journal of Physics: Conference Series. p. 012003
- Lugaro M., Davis A. M., Gallino R., Pellin M. J., Straniero O., Käppeler F., 2003, The Astrophysical Journal, 593, 486
- Lugaro M., Ugalde C., Karakas A. I., Görres J., Wiescher M., Lattanzio J. C., Cannon R. C., 2004, The Astrophysical Journal, 615, 934
- Lugaro M., Karakas A. I., Stancliffe R. J., Rijs C., 2012, ApJ, 747, 2
- Lugaro M., Karakas A. I., Pignatari M., Doherty C. L., 2016, Proceedings of the International Astronomical Union, 12, 86
- Lugaro M., Karakas A. I., Pető M., Plachy E., 2018, Geochimica et Cosmochimica Acta, 221, 6
- Lugaro M., et al., 2020, The Astrophysical Journal, 898, 96
- Maoz D., Mannucci F., Nelemans G., 2014, Annual Review of Astronomy and Astrophysics, 52, 107
- Marigo P., 2001, A&AS, 370, 194
- Marigo P., Girardi L., Garching A. W. M., Padova D. A., Observ. P., 1999, Astronomy and Astrophysics, 344, 123
- Marigo P., et al., 2017, ApJ, 835, 77
- Marks M., Kroupa P., Dabringhausen J., Pawlowski M. S., 2012, Monthly Notices of the Royal Astronomical Society, 422, 2246
- Meynet G., Mowlavi N., Maeder A., 2006, ArX. Pre. astro-ph/0611261
- Mowlavi N., 1999, arXiv preprint astro-ph/9910542
- Mowlavi N., Meynet G., Maeder A., Schaerer D., Charbonnel C., 1998, ArX. Pre. astro-ph/9804155
- Nanni A., Bressan A., Marigo P., Girardi L., 2014, Monthly Notices of the Royal Astronomical Society, 438, 2328
- Nittler L. R., Ciesla F., 2016, Annual Review of Astronomy and Astrophysics, 54, 53
- Nomoto K., Kobayashi C., Tominaga N., 2013, Annual Review of Astronomy and Astrophysics, 51, 457
- Norgaard H., 1980, The Astrophysical Journal, 236, 895
- Origlia L., Valenti E., Rich R. M., Ferraro F. R., 2006, ApJ, 646, 499
- Palmerini S., Cristallo S., Piersanti L., Vescovi D., Busso M., 2021, Universe, 7, 175
- Perea-Calderón J., García-Hernández D., García-Lario P., Szczerba R., Bobrowsky M., 2009, Astronomy & Astrophysics, 495, L5
- Pols O. R., Tout C. A., 2001, Memorie della Societa Astronomica Italiana, 72, 299
- Prantzos N., Abia C., Limongi M., Chieffi A., Cristallo S., 2018, Monthly Notices of the Royal Astronomical Society, 476, 3432

- Reimers D., 1975, in , Problems in stellar atmospheres and envelopes. Springer, pp 229–256
- Romano D., Karakas A. I., Tosi M., Matteucci F., 2010, A & A, 522, A32
- Rood R. T., Steigman G., Tinsley B. M., 1976, ApJ, 207, L57
- Rood R. T., Bania T., Wilson T., 1984, The Astrophysical Journal, 280, 629 Salpeter E. E., 1955, ApJ, 121, 161
- Schultheis M., Lançon A., Omont A., Schuller F., Ojha D., 2003, Astronomy & Astrophysics, 405, 531
- Schultheis M., et al., 2020, Astronomy & Astrophysics, 642, A81
- Sestito P., Randich S., Mermilliod J.-C., Pallavicini R., 2003, A & A, 407, 289
- Siess L., 2010, Memorie della Societa Astronomica Italiana, 81, 980
- Slemer A., et al., 2016, MNRAS, 465, 4817
- Smith V. V., Lambert D. L., 1989, The Astrophysical Journal, 345, L75
- Smith V. V., Lambert D. L., 1990, The Astrophysical Journal, 361, L69
- Sneden C., Cowan J. J., Gallino R., 2008, Annu. Rev. Astron. Astrophys., 46, 241
- Stancliffe R. J., 2010, Monthly Notices of the Royal Astronomical Society, 403, 505
- Straniero O., Gallino R., Busso M., Chiefei A., Raiteri C., Limongi M., Salaris M., 1995, The Astrophysical Journal, 440, L85
- Straniero O., Dominguez I., Cristallo S., Gallino R., 2003, Pub. Astron. Soc. Aus., 20, 389
- Tinsley B. M., 1980, Fund. of cosm. phys., 5, 287
- Travaglio C., Randich S., Galli D., Lattanzio J., Elliott L. M., Forestini M., Ferrini F., 2001, The Astrophysical Journal, 559, 909
- Travaglio C., Gallino R., Rauscher T., Röpke F. K., Hillebrandt W., 2015, The Astrophysical Journal, 799, 54
- Trippella O., Busso M., Palmerini S., Maiorca E., Nucci M., 2016, The Astrophysical Journal, 818, 125
- Twarog B. A., Anthony-Twarog B. J., De Lee N., 2003, ApJ, 125, 1383
- Ulrich R. K., 1972, The Astrophysical Journal, 172, 165
- Van Raai M., Lugaro M., Karakas A. I., Iliadis C., 2008, Astronomy & Astrophysics, 478, 521
- Vassiliadis E., Wood P., 1993, ApJ, 413, 641
- Vaughan S. P., Davies R. L., Zieleniewski S., Houghton R. C., 2018, MNRAS, 479, 2443
- Ventura P., D'Antona F., 2005a, Astronomy & Astrophysics, 431, 279
- Ventura P., D'Antona F., 2005b, A & A, 439, 1075
- Ventura P., et al., 2012, Monthly Notices of the Royal Astronomical Society, 424, 2345
- Ventura P., Di Criscienzo M., Carini R., D'Antona F., 2013, MNRAS, 431, 3642
- Ventura P., Stanghellini L., Dell'Agli F., García-Hernández D., Di Criscienzo M., 2015, Monthly Notices of the Royal Astronomical Society, 452, 3679
- Ventura P., Karakas A., Dell'Agli F., García-Hernández D., Guzman-Ramirez L., 2018, Monthly Notices of the Royal Astronomical Society, 475, 2282
- Ventura P., Dell'Agli F., Lugaro M., Romano D., Tailo M., Yagüe A., 2020, Astronomy & Astrophysics, 641, A103
- Vescovi D., Cristallo S., Busso M., Liu N., 2020, The Astrophysical Journal Letters, 897, L25
- Vescovi D., Cristallo S., Palmerini S., Abia C., Busso M., 2021, arXiv preprint arXiv:2106.08241
- Wallerstein G., Knapp G. R., 1998, Annual Review of Astronomy and Astrophysics, 36, 369
- Weiss A., Ferguson J. W., 2009, A&AS, 508, 1343
- Wood P., Zarro D., 1981, ApJ, 247, 247
- Yoon S.-C., Langer N., Van Der Sluys M., 2004, Astronomy & Astrophysics, 425, 207
- Zhang Z.-Y., Romano D., Ivison R., Papadopoulos P. P., Matteucci F., 2018, Nature, 558, 260
- Zinner E., 2014, Meteorites and cosmochemical processes, 1, 181

This paper has been typeset from a TEX/LATEX file prepared by the author.

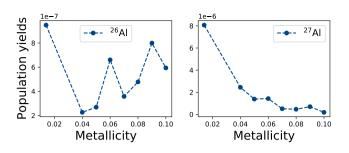


Figure 1. Population yields. Many of the same trends are observed in these plots as we found in sub section 4.2, weighted to a lower mass regime.