Not All Fabrics Are Created Equal: Exploring eFPGA Parameters For IP Redaction

Jitendra Bhandari, Abdul Khader Thalakkattu Moosa, Benjamin Tan, *Member, IEEE*, Christian Pilato, *Senior Member, IEEE*, Ganesh Gore, Xifan Tang, *Member, IEEE*, Scott Temple, Pierre-Emmanuel Gaillardon, *Senior Member, IEEE*, and Ramesh Karri *Fellow, IEEE*

Abstract—Semiconductor design houses rely on third-party foundries to manufacture their integrated circuits (IC). While this trend allows them to tackle fabrication costs, it introduces security concerns as external (and potentially malicious) parties can access critical parts of the designs and steal or modify the Intellectual Property (IP). Embedded FPGA (eFPGA) redaction is a promising technique to protect critical IPs of an ASIC by redacting (i.e., removing) critical parts and mapping them onto a custom reconfigurable fabric. Only trusted parties will receive the correct bitstream to restore the redacted functionality. While previous studies imply that using an eFPGA is a sufficient condition to provide security against IP threats like reverseengineering, whether this truly holds for all eFPGA architectures is unclear, thus motivating the study in this paper. We examine the security of eFPGA fabrics generated by varying different FPGA design parameters. We characterize the power, performance, and area (PPA) characteristics and evaluate each fabric's resistance to SAT-based bitstream recovery. Our results encourage designers to work with custom eFPGA fabrics rather than off-the-shelf commercial FPGAs and reveals that only considering a redaction fabric's bitstream size is inadequate for gauging security.

Index Terms—Embedded FPGA, Hardware Security, IP Redaction

I. Introduction

As technology advances, integrated circuit (IC) complexity has grown significantly and led to increased outsourcing of the steps of the design flow to third-party entities in the supplychain, as shown in Fig. 1(a). Outsourcing and globalization introduce many players in the supply-chain and this presents challenges of intellectual property block (IP) theft, reverse-engineering, and malicious manipulation [1]. Consider IC layout design files which are sent to the foundry for fabrication,

This work was supported in part by NYU CCS. Ganesh Gore, Xifan Tang, Pierre-Emmanuel Gaillardon are supported by AFRL and DARPA under agreement number FA8650-18-2-7855, and Scott Temple, Pierre-Emmanuel Gaillardon are supported by AFRL and DARPA under agreement number FA8650-18-2-7849.

- J. Bhandari and A. Khader Thalakkattu Moosa contributed equally to this work.
- J. Bhandari, A. Khader Thalakkattu Moosa, and R. Karri are with the Center for Cybersecurity, New York University, New York City, NY, 11201 USA. Email: {jb7410, at4856, rkarri}@nyu.edu
- B. Tan is with the Department of Electrical and Software Engineering, University of Calgary, Calgary, AB, T2N 1N4, Canada. Email: benjamin.tan1@ucalgary.ca
- C. Pilato is with the Dipartimento di Elettronica, Informazione e Bioingegneria, Politecnico di Milano, Milano, 20133, Italy. Email: christian.pilato@polimi.it
- G. Gore, X. Tang, S. Temple, P.-E. Gaillardon are with the Laboratory for NanoIntegrated Systems, Electrical and Computer Engineering Department, University of Utah, Salt Lake City, UT 84112 USA. E-mail: {ganesh.gore, xifan.tang, scott.temple, pierre-emmanuel.gaillardon}@utah.edu

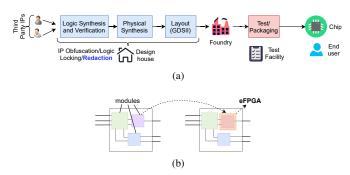


Fig. 1. (a) IC design and fabrication flow and possible way to secure in the design house stage. (b) eFPGA redaction takes a module of an IP and implements it as a reprogrammable fabric replacing the redacted function.

malicious (or compromised) employees can access these files and reverse-engineer the function to steal the IP of critical design portions or to insert hardware Trojans. Malicious endusers can obtain working ICs to analyze the I/O relationships and reverse-engineer the correct function (in collusion with a malicious foundry) to make unauthorized clones.

In response, researchers have proposed a myriad of solutions that aim to protect the confidentiality of the hardware IP, including design obfuscation and logic locking (e.g., [2]–[11]). All these techniques obscure a design's function by adding modules whose correct functionality depends on an external key [11] or by withholding information such as algorithm constants that only a legitimate user can later restore [2]. Incorrect keys corrupt the IC's functionality, rendering the design useless to the malicious party. To date, attacks have overcome the protections. The most notable class of attacks is based on Boolean satisfiability (SAT) [3], [12], [13]. These SAT-based attacks assume an adversary with access to an unlocked implementation (the Oracle). Recently, redacting parts of an IP by using embedded field programmable gate arrays (eFPGAs), as depicted in Fig. 1(b), has emerged as a promising, SAT-attack resilient defense [5], [7]. The intuition is that even small eFPGAs fabrics are insurmountable for SAT solvers because of their complexity and their size when converted into a representation for SAT solving [5]. Prior work has begun to characterize the feasibility of this defense by studying the overhead associated with this technique assuming a fixed eFPGA architecture [14].

However, are all eFPGAs the same from a security perspective? To the best of our knowledge, the literature does not yet offer insights on how different eFPGA parameters, such as

look-up table size, affect the security offered by eFPGA-based redaction. In logic locking approaches, security is distilled into a single parameter: the key size [3] - a designer can choose a key size, as a measure of security, and incur follow-on impacts on power, performance, and hardware area (PPA) metrics. In eFPGAs, the counterpart is the configuration bitstream size, which is determined by the conflation of multitudinous design choices, from logic element configuration through to routing channel width (see Section III) - in other words, the eFPGA design space is vast [15]. From a practical standpoint, it is crucial for designers to understand the relationships between security and other design factors. Thus, we address this gap in literature by performing an empirical study of eFPGA architecture configurations and resistance to bitstream recovery through SAT-attack as the security metric. For insights into eFPGA-based IP redaction, we adapt an opensource FPGA design flow [16] to produce different eFPGAs fabrics, with different configurations, and explore how eFPGA parameters affect security. Our contributions are threefold:

- An analysis of eFPGA architectures that can be used for redaction. We analyze PPA and security effects and explore how the parameter choices of an eFPGA fabric "contribute" to the security provided by it.
- A formulation of SAT-based attack for bitstream recovery of eFPGAs used for redaction and an experimental evaluation of eFPGA-based defense.
- Insights into the practical considerations for adopting eFPGA-based redaction and a perspective on the future outlook of this IP protection technique.

In Section II, we present the hardware IP protection problem alongside prior work to tackle this issue. This is followed by an introduction to eFPGA and their architectural parameters in Section III, and architecture settings that we explore. Section IV details our initial attempts at eFPGA bitstream recovery, including threat model and assumptions. Section V revises our approach for eFPGA bitstream recovery, with more insights into the security of eFPGA fabrics. We discuss the insights from our study in Section VI and then conclude in Section VII.

II. RELATED WORK AND MOTIVATION

A. Key-based Hardware IP Protection

Logic locking is a popular technique for hardware IP protection [3], [4]. Designers insert additional gates (controlled by an input key) to thwart reverse engineering of the real functionality. The key is known to the design house but unknown to the foundry. The correct key is installed into the chip after fabrication, assuming it is the only one that restores the correct functionality. So, **the key is the one and only secret to be protected (by the designers) or retrieved (by the attackers).** Attackers may also have access to a working chip (called *Oracle*) to attempt key recovery by analyzing I/O relationships with SAT-based formulations [12], [13], [17]–[20]. Otherwise, they can analyze the existence of structural artifacts [21], [22] to guess the correct key bits. On the other hand, designers need to design their locking techniques such that they 1) protect the essential semantics of the circuit, 2)

guarantee that the key is not easy to be retrieved, and 3) minimize the hardware overhead.

For protecting essential semantics, locking is applied at register transfer level (RTL), even though these methods incur in significant area overhead [2]. Other methods aim at trading off different security metrics, like SAT resilience and corruptibility [23], but these approaches have structural vulnerabilities, leading to key recovery [24]. In all cases, the security of such key-locked design is proportional to the number of key bits. However, the key cannot grow indefinitely because of technological constraints like the size of the tamper-proof memory where it is installed.

B. eFPGA-based Redaction

IP redaction is an alternative method to logic obfuscation. In this case, designers select specific modules - the ones they want to protect – to conceal and replace them with soft eFPGAs (i.e., reconfigurable fabrics described in RTL and designed using standard-cells with the rest of the chip). The key idea is that only a sub-design gives the design house a competitive market advantage. An eFPGA is a soft IP module that includes configurable logic blocks (CLBs) containing look-up tables (LUTs), flip-flops, and routing logic that can be fabricated and programmed to implement the desired functionality. The specific configuration of such devices is called bitstream. A bitstream must include the configuration of each configurable module of the eFPGA. When used for redaction, the designer will insert the eFPGA module to replace the "sensitive" parts of the design that are thus unknown to untrusted parties during fabrication. On the contrary, the attacker must recover the complete bitstream to implement the correct functionality in each eFPGA, which is now the "secret" to be protected. eFPGA-based redaction is particularly attracting for thwarting several reverse-engineering attacks. On one hand, structural attacks are difficult to be applied because the eFPGA is regular and generic, able to implement an arbitrary functionality. On the other hand, the size of the configuration bitstream grows exponentially with the complexity of the eFPGA architecture, significantly enlarging the key space and so thwarting SAT-based attacks [5], [7], [14].

Fig. 2 shows the general flow for eFPGA-based redaction. After selecting the portion of the design to be redact, it goes through the *fabric generation step*, while the rest of the chip is designed and optimized as usual. The fabric netlist describes the eFPGA architecture and is then recombined with the rest of the chip to go through the physical design flow. The redacted module is instead compiled into a bitstream to configure the eFPGA after manufacturing. While the approach is promising, there are several open issues to be addressed. Which module(s) should a designer redact? What is the impact of inserting eFPGAs into the ASIC design flow? How can the designer generate the proper eFPGA architecture? Are all eFPGA architectures equally secure?

When deciding which module(s) to redact, the designer could know the "sensitive" parts of the design, manually driving the selection [5], or use methods based on high-level synthesis (HLS) to identify the logic that differentiates

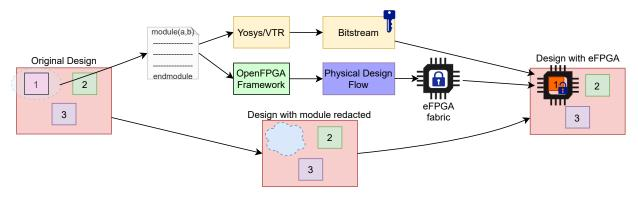


Fig. 2. An eFPGA-based redaction flow for RTL IP. The redacted portion (module) is picked by a designer. We adapt the OpenFPGA flow to produce the required eFPGA fabric, which we treat as a macro and connect to the remaining portion of the design.

variants of the same design [6]. In all cases, the designer assumes a standard or even off-the-shelf implementation of the eFPGA, incurring in significant overheads. Several opensource and complete CAD flows can be used to generate the eFPGA architectures and the corresponding bitstream for the modules to be redacted. Yosys and VTR/VPR can be used to identify the fabric parameters, along with a Chiselbased generator [5]. OpenFPGA is an open-source generator of highly-customizable FPGA architectures that can be combined with the associated logic synthesis flows to generate the proper configuration bit-stream [25]. While these approaches allow the exploration of different fabric parameters, their security and design implications have never been adequately explored in the case of IP redaction. The security of eFPGA-based redaction comes, in principle, with the size of the configuration bitstream rendering traditional SAT-based attacks infeasible [5]. However, the impact of different eFPGA architectures on SAT resilience is unclear; exploring this impact is the topic of our work.

We base our exploration on OpenFPGA, i.e., an open-source eFPGA generator, precisely because we can explore different parameters and produce the corresponding fabrics – specifically for redaction – that are smaller than commercial eFPGAs. In fact, commercial eFPGA fabrics are less flexible, closed, and typically larger as they prioritize other design goals (e.g., FlexLogic fabrics [26] start at ~1K LUTs). We note as well that redacting parts of an IP with small fabrics can already incurs considerable overheads [5]. Next, we will introduce the eFPGA architecture, describing which parameters we consider in our analysis.

III. BACKGROUND ON EFPGA

This section provides a brief overview of FPGAs, covering the most crucial parts, i.e., architectural choices and EDA toolchains for agile hardware development techniques. These are the essential factors for enabling eFPGA redaction, as explored in this paper. We refer the readers to the work of Boutros and Betz for more details on FPGA architectures [15].

A. FPGA Architectures

FPGAs are reconfigurable fabrics that are (re)-programmable "in the field" to implement a specific

digital design. Modern FPGAs are designed using a tile-based architecture, where the FPGA comprises repeatable tiles and a "sea" of routing resources, as shown in Fig. 3 (**1**). A $B \times B$ architecture means there are B tiles distributed in horizontal and vertical direction, respectively. For example, Fig. 3 (**0**) shows a 5×5 FPGA architecture. The predominant tiles in an FPGA are CLB tiles that implement logic functions. An example of a CLB tile is shown in Fig. 3 (2); it contains a CLB and blocks for setting the connection between signals within and outside the tile. Modern FPGAs can also include some specialized tiles, such as block RAM (BRAM) or digital signal processing (DSP) tiles. A heterogeneous tile-based FPGA gives the designer flexibility to meet design requirements and also control the power, performance, and area (PPA) aspects of the architecture. Tile-based architectures offer a better trade-off between programmability and efficiency compared to alternatives [15]; designers can also separately focus on the problem of how to route and connect signals within a tile, and problem of interconnecting tiles "globally". This allows engineers to focus on optimizing the layout of a tile and spend less time on placing and routing tiles. At a lower level of abstraction, the building blocks of an FPGA include the following:

Configurable Logic Blocks are used to implement combinational and sequential logic. Fig. 3 (3) shows a detailed CLB architecture, where there are N basic logic elements (BLEs) which are connected through a local routing architecture. A BLE is the primitive module implementing logic functions and comprises a LUT, a flip-flop (FF) and a 2-input multiplexer, as shown in Fig. 3 (4). One can map a K-input single-output Boolean function to a single K-input LUT. By configuring 2input multiplexer, a BLE can operate in either combinational or sequential mode. To route interconnect CLB inputs and BLE inputs and outputs, the local routing architecture, typically implemented as a crossbar, includes a set of programmable multiplexers. The local routing guarantees that BLEs can be fully connected to each other and also to every CLB input pin. The logic capacity of a CLB is determined by the following parameters: (1) input size of LUTs, K; (2) numbers of BLEs in a CLB, N; and (3) number of inputs to the CLB, I. These parameters are chosen based on the trade-off between the logic capacity and impact on the area, delay and power. To

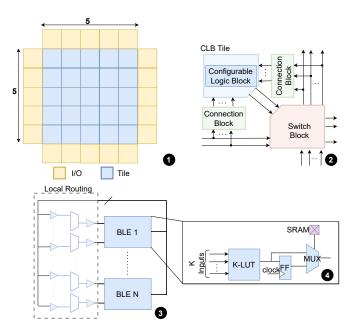


Fig. 3. Simplified view of an FPGA and its constituent parts.

have better resource utilization in a CLB, for any LUT size, $I = \frac{K(N+1)}{2}$ has been shown to give good PPA [27].

The Global Routing Architecture determines the signal routing outside CLBs, and comprises of connection blocks (CBs) and switch blocks (SBs). Both CBs and SBs employ programmable multiplexers for routing. CBs are used to connect the input and output of CLBs to routing tracks (that connect different tiles) and SBs connect routing blocks together for producing longer routes between tiles [15]. Typically, a sparse connection is used for global routing where a routing multiplexer is connected to a subset of routing tracks to have a better trade-off between routing area and routability. Parameters for routing include: (1) the number of routing tracks grouped together in a channel, W; (2) the fraction of routing track connected to a CLB input, $F_{c,in}$; (3) the fraction of routing track connected to a CLB output, $F_{c,out}$; and (4) the number of routing tracks that can be connected to one routing track, F_s . In modern FPGAs, uni-direction global routing is preferred over classical bi-directional routing [28], as it can save 25% area and improve delay by 9%. Fig. 4 illustrates an example of a unidirectional global routing architecture, where CLB CLB0 is surrounded by a SB SB0 and CB CB0, with a channel width (W) of 4. $F_{c,in}$ of inputs pins INO, INI, and IN2 are 2/4 = 0.5, 3/4 = 0.75 and 4/4 = 1 respectively. $F_{c,out}$ of output pins OUT1 and OUT2 have the same value of 2/4 = 0.5. Each routing track connects to 3 other tracks, thus F_s , = 3 in SBO. Usually, a routing path starts from a CLB input, and connect to routing track through a CB, and then passes through SB, to finally reach a CLB output through another CB. But, if CLBs are far from each other, the routing may have to go through a number of SBs, which will eventually increase the delay. To tackle this problem, routing tracks are allowed to span multiple CLBs. This parameter is defined as the length of routing track L, i.e., the number of CLBs spanned by a routing track.

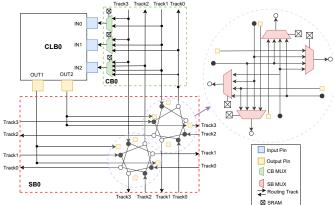


Fig. 4. Global Routing Structure.

The FPGA is configured by loading a *bitstream*, where each bit sets some element of the fabric, such as routing configurations and LUT contents. One can load the bitstream with frame-based [29] and scan-chain based [25], [30] configurations. For the purpose of our study, we focus on scan-chain based bitstream programming, where the whole bitstream is loaded sequentially, one bit per cycle, with a dedicated clock (prog_clk) for this purpose.

B. Open Source (e)FPGA Design Flows

Heterogeneous computing have renewed interest in embedded field programmable gate arrays (eFPGAs) fabrics due to their flexibility and adaptability. Commercially, field programmable gate arrays (FPGAs) are coupled tightly to processors in a single-chip so that they can act as a programmable accelerator or co-processor [31], [32], with benefits like increasing the peak performance of a System-on-Chip (SoC) by 3.4× along with a 2.9× power reduction. Different SoCs can be customized with different eFPGA fabrics to best serve a specific application's requirements, e.g., eFPGAs for machine learning require a high density of *Digital Signal Processing* (DSP) blocks, embedded memories, and other arithmetic accelerators (such as for multiply and accumulate operations).

Recently, open-source (e)FPGA prototyping tools have emerged [16], [29], [33]. Fig. 5 illustrates principles of the OpenFPGA framework for prototyping customizable eFPGAs [16]. The framework provides a unified environment for FPGA IP Prototyping and supporting FPGA CAD tools. In the XML-to-layout flow, designers produce fabrication-ready eFPGA layouts by specifying designs with XML-based architecture description languages [34], [35], customizing circuit elements, standard cells, and flexible hardware IPs. The core engine converts the architecture description Verilog netlists (either tech-mapped or synthesizable). The auto-generated netlists are post-processed [36], with a focus on easing the physical design flow, and then followed by Place & Route (P&R) tools for generating GDSII layouts and design signoffs. For functional verification, OpenFPGA also produces Verilog testbenches. The testbenches validate the correctness of a generated fabric, simulating a complete process, including

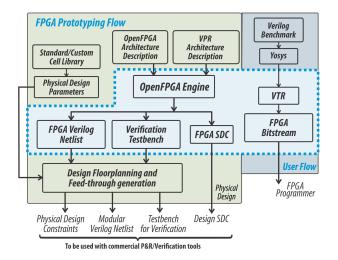


Fig. 5. Open-source eFPGA design flows: (a) XML-to-layout generation for IC designers; and (b) Verilog-to-Bitstream generation for end-users.

bitstream downloading and eFPGA operation. The ability to create custom fabrics is a better fit for redaction compared with off-the-shelf (commercial) eFPGA IP [5]. In the *Verilog-to-Bitstream flow*, end-users can implement HDL designs on the eFPGAs. HDL designs are first synthesized by Yosys [37] and physically mapped (packed, placed, and routed) on the eFPGA programmable resources using VPR [38] tool. The implemented design is translated to a bitstream which is compatible with configuration protocols of eFPGAs.

Open-source efforts aim to overcome two major technical barriers of contemporary eFPGA development: (1) the time-consuming physical design process—by leveraging the sophisticated ASIC design tools rather than manual layouts, and (2) the increasing design complexity of associated electronic design automation (EDA) tool-chain—by using well-known open-source FPGA architecture exploration tools, e.g., VPR [38], rather than developing ad hoc, in-house tools. Using the design flows in Fig. 5, the development cycle of a 160k-LUT FPGA layout is ~24 hours and its performance is competitive against commercial products [16], [36]. We thus adopt the OpenFPGA framework to implement eFPGA fabrics [16] for redaction and provide insights into our experience.

C. eFPGA Architecture for this Study

Given the different FPGA architectural parameters, as we described in Section III-A, we are interested in understanding how changing the parameters affects security. As the design space is considerable, we limit our study to exploring the K and N parameters, as these are the factors that have direct impact on complexity and hardware utilization. In the FPGA fabric netlists, LUTs comprise a tree-of-MUXes, so varying N and K changes the MUX sizes.

To summarize, Table I describes the architecture settings that we explore for generating eFPGA redaction fabrics. For this study, we use a tile-based FPGA to emulate complexity similar to that in a commercial FPGA, and vary the overall fabric size from 4×4 to 6×6 tiles. For consistency of results, we use uni-directional routing. These parameters are set on the

basis of the prior studies of FPGA designs [15], [27], which showed that these ranges of parameters give the best power, performance, and area (PPA) results. In this work, we first characterize the fabrics' bitstream size, area, power, and delay, and then evaluate their security in Section IV and Section V.

- 1) Tool Setup for Fabric Design: To generate the fabrics and determine the cost of the redaction fabrics based on area, power, and delay, we synthesize, place, and floorplan fabrics that we generate using the OpenFPGA flow [35]. This flow is depicted in Fig. 2. For synthesis we use Cadence Genus 18.14 and for layout implementation we use Cadence Innovus 18.10. The timing, area, and power reports are generated by Innovus. For floorplanning we set utilization to 70% for faster timing closure. We use FreePDK 45 nm library [39] for our study.
- 2) Bitstream Characteristics: Table II reports the number of bits required for the configuration bitstream, and this can be taken as a measure of the overall "programmability" of the fabric. It is important to note that there are overlaps in bitstream sizes across tile sizes (e.g., 4×4 K7N8 fabric has more bits in its bitstream compared to 5×5 K5N7).
- 3) Area Characteristics: Table III shows how the area is affected by varying N and K. For a given N value, as we increase K the number of inputs to the CLB increases (as a result of the relationship between I, K, and N mentioned in Section III-A); increasing the LUT sizes in the BLEs and also slightly affecting local and global routing. For a given K however, an increase in N has more impact in increasing the area, as entire BLEs are added; this increases the complexity of both local and global routing, as suddenly there is a jump of another K inputs to the CLBs, resulting in added pressure on local routing to route this additional set of inputs to CLBs. This will also force the global routing (CBs and SBs) to increase the routing complexity as more number of inputs are being fed to CLBs.
- 4) Delay Characteristics: Compared to our study on area, the impact on the critical path delay from varying N and K is less obvious, as shown in Table IV. As observed in prior work [15], [27], the impact on delay is not a linear function of K and N. In our fabrics, we observe that for a given N, the delay values improve as one increases K, where the least delay is generally achieved for the largest K (= 7).
- 5) Power Characteristics: Power is shown in Table V. Similar to what we observed from area, power increases with increasing complexity of the fabric (increasing K and N). If one look at the two extremes for a given fabric size, $\{K=3 \text{ and } N=2\}$ and the other being $\{K=7 \text{ and } N=8\}$, there is almost $10\times$ increase in power consumption.

D. General Observations

There is considerable variation in bitstream size, area, delay, and power as we vary K and N, given a fabric size. Given a module to redact, a designer will naturally be drawn to the fabric configuration with the least area/power/delay that can fit the redaction target. However, let us consider bitstream size as our security parameter (intuition: more bits in the bitstream, more security). Seeing as there are fabrics that have similar configuration bitstream sizes with different fabric sizes and

TABLE I EFPGA FABRIC ARCHITECTURE PARAMETERS USED IN THIS WORK.

Parameter	Range	Description
K	[3,7]	Input size of a LUT
N	[2,8]	Number of BLEs in a Configuration Logic Block
I	$I = \frac{K(N+1)}{2}$	Number of inputs to a CLB.
W	40 2	Number of routing tracks in a channel.
$F_{c,in} \ F_{c,out} \ F_{s}$	0.15	Fraction of routing tracks to which each CLB input pin connects
$F_{c,out}$	0.1	Fraction of routing tracks to which each CLB output pin connects.
F_s	3	Number of routing tracks to which each incoming routing track can connect in a SB.
L	4	The length of a routing track in term of the number of CLBs spanned by the track

TABLE II
BITSTREAM SIZE FOR DIFFERENT EFPGA FABRICS FOR DIFFERENT CONFIGURATION PARAMETERS.

K		F	abric: 4>	<4			F	abric: 5	×5		Fabric: 6×6					
N _	3	4	5	6	7	3	4	5	6	7	3	4	5	6	7	
2	642	680	856	1166	1712	1265	1553	1958	2684	3893	2090	2739	3322	5037	7313	
3	766	851	1107	1559	2475	1539	1908	2493	3501	5725	2574	3309	4430	6635	10326	
4	878	1090	1518	2019	3262	1786	2370	3344	4974	7150	3533	4392	6137	8598	13144	
5	982	1357	1782	2775	3958	2354	3161	3926	6748	8710	3935	5369	6786	11510	15525	
6	1195	1509	2053	2969	4661	2429	3302	4780	6948	10693	4679	6059	8251	11947	18348	
7	1284	1688	2312	3388	5552	3030	3948	5379	7598	12714	5134	6766	9310	13770	21660	
- 8	1434	1890	2614	4030	6361	3321	4356	6007	9211	14378	5647	7487	10420	16116	25305	

TABLE III ${\rm Area}~(mm^2)~{\rm for}~{\rm different}~{\rm eFPGA}~{\rm fabrics}.$

K		F	abric: 4×	4			F	abric: 5×	:5		Fabric: 6×6					
N \	3	4	5	6	7	3	4	5	6	7	3	4	5	6	7	
2	0.006	0.007	0.008	0.011	0.016	0.012	0.016	0.019	0.025	0.037	0.020	0.028	0.034	0.051	0.070	
3	0.007	0.008	0.011	0.016	0.023	0.015	0.018	0.026	0.033	0.053	0.025	0.032	0.047	0.066	0.096	
4	0.009	0.011	0.016	0.024	0.031	0.018	0.024	0.035	0.049	0.069	0.036	0.046	0.068	0.087	0.127	
5	0.010	0.014	0.018	0.029	0.040	0.025	0.033	0.040	0.069	0.085	0.042	0.056	0.067	0.122	0.159	
6	0.013	0.016	0.022	0.032	0.046	0.027	0.035	0.052	0.077	0.107	0.053	0.065	0.086	0.128	0.183	
7	0.014	0.019	0.026	0.038	0.058	0.034	0.043	0.059	0.087	0.133	0.058	0.073	0.101	0.150	0.220	
8	0.017	0.023	0.031	0.047	0.068	0.039	0.050	0.068	0.104	0.155	0.067	0.086	0.117	0.156	0.224	

K/N parameter values, this begs the question: Can we gauge security by considering only the bitstream size? Take, for instance, the 4×4 K7N8 fabric uses 6361 bits for its bitstream, does this mean better security compared to the 5×5 K5N7 fabric, which $\sim\!1000$ fewer bits and requires smaller area? In the next section, we perform a security analysis on all the fabrics to try to see if this is indeed the case.

IV. ASSESSING EFPGA-BASED REDACTION FABRICS

This section describes the threat model and assumptions under which our study operates, outlines our intuitions about the characteristics of eFPGAs generally that contribute to their security, and then present the results of our experiments. We perform all our experiments using a High Performance Computing (HPC) environment, with jobs running in parallel, each of them on an independent compute node that has an Intel Xeon Platinum 8268 processor running at 2.9 GHz and 256 GB of RAM.

A. Assumptions and Threat Model

For insight into the security offered by using eFPGA-based redaction, we explore SAT-attack resilience of the various fabrics (as described earlier in Section III-C), as this has been used to gauge the security of redaction in prior work [5] and has proven to be a challenge to overcome for prior IP protection approaches [3]. Previous work suggests that large FPGA bitstream lengths make SAT-based attacks impractical [7] and the evaluation results in [5] appear to support this claim.

As we want to investigate how structural variations of the eFPGA contribute to complexity parameters of SAT-based attacks, we perform a security evaluation by launching a SAT-based attack on the fabrics described in Section III-C. In our analyses, we assume that the designers already know which parts of the design must be protected to stay competitive in the market. Hence, this paper does not address the selection of the modules to be redacted; we assume that a given fabric is already selected as sufficient for their desired redaction. For worst-case analysis, our threat model overwhelmingly favors the attacker. We assume the attacker has access to the redacted

TABLE IV CRITICAL PATH DELAY (ns) FOR DIFFERENT EFPGA FABRICS.

K		Fa	abric: 4>	<4			Fa	abric: 5	×5		Fabric: 6×6					
N _	3	4	5	6	7	3	4	5	6	7	3	4	5	6	7	
2	1.85	1.96	1.91	1.22	1.68	3.74	2.82	2.24	2.24	1.67	6.47	4.41	3.74	3.84	4.46	
3	1.86	1.52	1.91	1.39	1.10	3.15	2.37	3.63	3.58	2.64	5.64	3.78	5.91	3.81	4.11	
4	1.88	1.29	1.41	1.28	1.56	3.99	3.21	3.15	3.59	2.48	6.93	5.24	5.07	4.23	3.61	
5	1.77	2.06	1.65	1.77	1.35	5.34	3.45	4.14	3.36	3.37	8.92	6.21	4.89	6.19	3.74	
6	2.58	1.67	1.65	1.88	1.41	5.30	3.39	3.93	3.21	2.52	8.72	6.21	4.86	5.28	3.51	
7	2.55	2.43	1.83	1.59	1.23	6.43	4.83	3.99	3.21	2.58	8.73	5.89	4.74	5.22	3.65	
8	2.43	2.12	1.77	1.82	1.83	6.52	4.71	3.72	3.06	2.81	8.74	5.94	4.54	5.02	3.33	

TABLE V POWER (mW) FOR DIFFERENT EFPGA FABRICS.

K		Fa	abric: 4>	×4				Fabric: 5	×5		Fabric: 6×6					
	3	4	5	6	7	3	4	5	6	7	3	4	5	6	7	
2	0.71	0.79	0.98	1.31	1.94	1.56	2.06	2.45	3.19	4.85	2.62	3.75	4.45	6.76	9.24	
3	0.89	0.98	1.39	1.92	2.84	1.88	2.36	3.33	4.25	6.98	3.22	4.18	6.44	8.64	13.06	
4	1.07	1.39	1.99	2.63	3.87	2.33	3.34	4.68	6.35	9.14	4.84	6.34	9.31	11.63	17.23	
5	1.31	1.77	2.35	3.75	5.03	3.30	4.52	5.46	9.35	11.16	5.74	7.92	9.48	16.57	21.44	
6	1.62	2.09	3.02	4.02	5.58	3.53	4.86	7.44	10.35	13.68	7.36	9.44	12.61	17.56	23.13	
7	1.92	2.51	3.58	4.86	7.14	4.89	6.19	8.69	11.41	16.12	8.46	10.80	15.12	20.63	28.31	
8	2.20	3.07	4.28	5.97	8.17	5.65	7.33	10.21	14.14	19.52	9.73	12.98	17.95	21.44	30.43	

IC's netlist and to a fully-scanned¹ and fully-unlocked design (i.e., access to an Oracle with the bitstream loaded).

The adversary has to override three challenges before they can launch a SAT-based attack on eFPGA fabric. First, they have to isolate the eFPGA fabric from the rest of the IP; this is possible since the regular structure of the fabric is distinguishable from the rest of the design. Second, for the Oracle, the adversary should have complete control over the inputs, outputs and internal flip-flops, excluding configurable flip-flops. We endow the attacker with these capabilities although there are orthogonal efforts to mitigate this Oraclebased threat model [11]. Third, the adversary cannot extract the FPGA bitstream [7], i.e., the attacker does *not* have access to the configuration flip-flops, so cannot simply steal the bitstream directly. While there are a number of attacks on FPGA security [40], we consider such attacks orthogonal to this study. Physical attacks (e.g., optical probing [41]) are out of scope. Our threat model and assumptions are consistent with prior work [5].

B. Security Evaluation Setup

In an eFPGA, the bitstream is loaded into configuration FFs. The configuration FFs are interconnected as a scan-chain driven by a programming clock (prog_clk). To prepare the fabrics that we generated in Section III-C, we need to transform the gate-level netlist and produce a netlist understood

¹For those unfamiliar with Design-for-Test concepts, a fully-scanned design means that all flip-flops have been replaced with scan flip-flops that are connected to each other into a long scan chain, essentially acting as a large shift register. A tester is able to scan-in values and then scan-out the combinational logic outputs a clock cycle later, thus deducing the input/output relationship for the logic in the design.

by an attack tool, with the configuration bitstream as a set of "key inputs". To identify the configuration scan chain, we do a depth-first search of the netlist, starting from the scan_in_head port, until we reach the scan_in_tail. All FFs in the traversal path driven by the programming clock (prog_clk) store the configuration bitstream. The order in which the configuration FFs are detected corresponds to the bitstream order. The detected configuration FFs are exposed as primary key inputs to convert the eFPGA netlist into a netlist suitable for SAT attack. This netlist is fed to IcySAT [13] to unroll hard loops (as will be explained next). To model an Oracle, we use the same locked netlist, but set the key bits to the configuration values from the bitstream generated in the OpenFPGA flow. The unrolled netlist and the oracle netlist are used with the KC2 attack tool [20].

C. On Combinational Loops in eFPGAs

The SAT-based attack requires an attacker to model a miter circuit featuring the design-under-attack as input to a SAT solver [12]; for an eFPGA fabric, the configuration bitstream is the "key". There are several factors that make a SAT solver's task challenging. SAT solvers fail in the presence of combinational loops [19], as these lead to unstable results or repeated distinguishing input patterns. Note that, in well-formed designs, circuits with structural combinational loops are usually designed such that the overall design behaves as though it is acyclic. The structure of eFPGAs includes several instances of such loops due to the re-configurable routing network in the fabric. The sequence of re-configurable logic represented by the chain of LUTs/CLBs interconnected by this re-configurable network adds a polynomial complexity to a SAT formulation.

To launch a SAT attack on designs with loops, like in eFPGAs, one needs to preprocess the netlist to break the loops and create an acyclic equivalent. Researchers have proposed multiple approaches to modify the SAT attack for cyclic designs [13], [18], [19]. We observe that eFPGAs have hard combinational loops that CycSAT [19] cannot resolve. These hard loops are intertwined such that, when CycSAT breaks a loop to make the circuit acyclic, at least one loop remains. The acyclic constraints generated by CycSAT overlook such loops and live-locks the solver into repeating the same distinguishing input patterns (DIPs). Be-SAT [18] can break such loops by pruning the keys leading to live-lock DIPs. However, it has exponential complexity in key size. IcySAT² [13] is a loop-breaking alternative that finds a subset of feedback nets that, when "removed", make the netlist acyclic. The circuit is "unrolled" with respect to these feedback nets, with an unroll factor equal to the size of the feedback set. Unrolling involves replicating a circuit several times and connecting the feedback wires (that caused the loops) across replicas to represent different time frames (refer to Shamsi et al.'s work for the definitive explanation [13]). The unrolled circuit can be fed into a SAT attack tool.

D. Relating Attack Complexity to eFPGA Parameters

There are several ways to thwart an attacker (or at least, their SAT solver). One is to make the circuit very large, such that its representation as a Boolean formula requires an impractical amount of memory to load for the solver the need to "unroll" loops increases security in this way, as formula sizes grow due to the need for circuit replication or additional constraining clauses. In fact, the time complexity of the IcySAT attack that we use is directly related to the total number of clauses and variables that needs to be solved by the solver in retrieving the eFPGA bitstream. This complexity can be directly related to the constraints added in a single SAT attack iteration, which is proportional to the gate size of fabric-under-attack. Since IcySAT requires unrolling as part of preprocessing to eradicate combinational cycles, the net gate size of the unrolled netlist is proportional to the unroll factor. eFPGA fabrics are naturally loop-ridden, arising from the sophisticated intra-CLB (local routing) and inter-CLB (global routing) routing networks. Also, another source of variables in the formula is the presence of LUTs within the CLBs, where the contents of LUT should be determined to reverseengineer the logic functionality. Prior work [42] explains how programmable logic renders SAT complexity. A SAT solver might encounter difficulties due to the polynomial complexity in solving interdependent clauses despite the total number of clauses being very nominal, as is the case with the LUTs within the eFPGA fabric.

Recall that, from an architecture perspective, increasing K increases the complexity of local routing within a CLB, while slightly improving the complexity of global routing. Larger LUTs require larger numbers of crossbar multiplexers to multiplex the LUT fanout and the inputs from connection

TABLE VI
ICYSAT ATTACKS ON ARCHITECTURAL VARIANTS OF 4X4 EFPGA
FABRIC, TO REPRESENTS time-out.

Fabric	Unroll factor	Bitstream	#Gates	Time	Variables	Clauses
K3N2	64	601	4227	127.6	551293	1433840
K3N3	70	725	5179	283.8	737293	1922216
K3N4	79	837	6355	6998.15	1019357	2681792
K3N5	73	941	7686	14035.9	1135927	3006984
K3N6	105	1154	9284	TO	_	_
K3N7	85	1243	10823	TO	_	_
K3N8	130	1393	12405	TO	_	_
K4N2	55	639	4053	103.54	454039	1167026
K4N3	57	810	5439	896.15	629232	1642049
K4N4	63	1049	8230	TO	_	_
K4N5	113	1316	10141	TO	_	_
K4N6	112	1468	12352	TO	_	_
K4N7	85	1647	14616	TO	_	_
K4N8	132	1849	17406	TO	_	_
K5N2	65	815	5185	267.8	685187	1773156
K5N3	68	1066	7235	25135.2	996664	2618621
K5N4	105	1477	11274	TO	_	_
K5N5	136	1741	13817	TO	_	_
K5N6	104	2012	17170	TO	_	_
K5N7	144	2271	20836	TO	_	_
K5N8	162	2573	24635	TO	_	_
K6N2	69	1125	6831	2033.91	955817	2481464
K6N3	70	1518	9976	TO	_	_
K6N4	93	2089	14762	TO	_	_
K6N5	93	2694	20357	TO	_	_
K6N6	144	2928	24089	TO	_	_
K6N7	143	3347	28946	TO	_	_
K6N8	164	3989	35073	TO	_	_
K7N2	54	1671	9559	TO	_	_
K7N3	95	2434	14700	TO	_	_
K7N4	93	2089	14762	TO	_	_
K7N5	84	3221	21285	TO	_	_
K7N6	101	3917	27075	TO	_	_
K7N7	146	4620	34003	TO	_	_
K7N8	151	5511	41913	TO	_	_

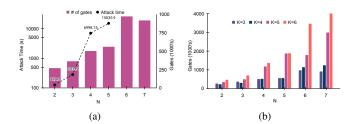


Fig. 6. (a) Attack time and # of gates in the unrolled 4×4 fabric for fixed K = 3. The attack timed-out for N = 6, 7. (b) # of gates in unrolled 4×4 fabric for various K, N.

block. This increases local routing complexity. Meanwhile, increasing N (number of K-input LUTs in a CLB), should slightly increase the local routing complexity while significantly increasing the global routing complexity.

E. Results

Table VI gives the attack-time for different K and N in a 4×4 tile configuration, and the corresponding bitstream sizes, fabric size (measured as number of gates after producing an equivalent fabric netlist using 2-input gates for the attack), and the number of variables/clauses in the Boolean formula for the attack as reported by the KC2 attack tool on a successful

²More specifically, IcySAT-II, which we will simply refer to as IcySAT in this paper

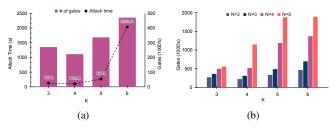


Fig. 7. (a) Attack time and # of gates in the unrolled 4×4 fabric for N=2. The attack timed-out for K=7. (b) # of gates in the unrolled 4×4 fabric for various K, N.

attack. We set a time-out of 2 days. All 6×6 and all but one 5×5 fabrics timed-out (smallest 5×5 fabric, K3N2, bitstream size: 1204, was recovered in 18190 s).

Focusing on the data from the successful attacks, the unroll factor does not show a monotonous or significant change as one varies K while keeping N constant. This suggests that there is no significant progress / change in the complexity of combinational cycles in increasing the size of LUTs in CLB. A higher K adds higher complexity to local routing while maintaining or decreasing complexity of global routing. In contrast, increasing N value while maintaining constant K was found to cause a significant monotonic increase in unroll factor for distinct constant K values. Increasing N with constant K significantly increased the global routing complexity, while maintaining the local routing complexity. From these experiments, we can infer that the unroll factor, and hence the SAT attack complexity, is related to the complexity of the global routing network.

Fig. 6(a) shows the attack times for different values of N, with a fixed K=3 (note that N=6 and N=7 timed-out). These are plotted against the size of the unrolled fabric. This validates our claim that attack time increases with gate-size of the unrolled eFPGA fabric netlist. Although the attack timed out for K > 3, we expect the attack complexity trend for K > 3 would continue, given the unrolled gate-size for K > 3 as shown in Fig. 6(b).

Fig. 7(a) shows the attack complexity as a function of K with fixed N=2. As anticipated, the attack complexity increases with increasing K. Increasing K with fixed N is associated with increasing SAT hardness due to presence of larger LUTs. Although it also renders more complex local routing, previously we found that local routing does not appear to significantly change the unroll factor and hence does not contribute to the complexity arising from combinational cycles. Hence we can say that the attack complexity in this case is primarily sourced from SAT hardness of LUTs. For K=3, the attack time trend in Fig. 7(a) aligns with the trend seen for total 2 input gate-size shown in Fig. 7(a), which once again validates our claim that SAT attack complexity is directly related to the gate-size of unrolled eFPGA fabric.

Fig. 7(b) shows the total unrolled gate-size for various N, K values. The increase in SAT attack time-complexity due to increasing N dominates vis-a-vis the increase in attack complexity due to increasing K. This result hints at the fact that SAT attack complexity from cyclic networks within the

eFPGA fabric contributes more to SAT attack complexity compared to the SAT attack complexity from SAT hardness of LUTs within the fabric.

V. WHAT HAPPENS IF WE PARTIALLY UNROLL?

In the previous section, we found that the complexity of the cyclic network and the associated SAT complexity of the eFPGA fabric is related to the complexity of global routing. The unroll factor required for a complete IcySAT attack is expected to increase significantly with more complex global routing. Since the unrolled gate-size of the eFPGA fabric is directly proportional to the size of the unroll factor, this is the primary quantifiable parameter to gauge SAT complexity.

A. The Unroll Factor

In Shamsi et al.'s original presentation of IcySAT [13], the recommendation is to set the unroll factor equal to the cardinality of the non-optimal subset of nets that must be broken iteratively to remove the cycles in the circuit. With increasing complexity from cyclic networks in global routing of eFPGAs, more nets have to be broken to render an acyclic eFPGA netlist. For the general case, Shamsi et al. propose that a circuit should be unrolled unroll factor number of times to perfectly replicate the functions of a cyclic circuit with an acyclic equivalent. This is a based on a worst-case assumption that there might exist at least one trace between any pair of broken nets that traverses through all other broken nets, in which case, to perfectly replicate the intended acyclic behavior, the circuit has to be unrolled unroll factor times - we will refer to this as the original IcySAT's "ideal" unroll factor. We contend that this worst-case scenario is a rare, at least in the context of eFPGA fabrics, which suggests that a partial unrolling might be sufficient for a successful attack. If we can unroll a circuit partially, the resulting Boolean formula will be smaller, and therefore more easily digested by a SAT solver.

Thus, to investigate the possibility of recovering the bitstream after only unrolling a redaction fabric partially in the pre-processing step, we study the attack under three unroll factors: 10, 20 and 30. From the perspective of an adversary, the recovered bitstream is correct only if the locked netlist is found to be formally equivalent to the functional Oracle with the recovered bitstream applied. We follow the experimental setup in Section IV.

B. Results

Table VII presents the attack results on partially unrolled variants of 4×4 and 5×5 eFPGA fabrics. The attack was incrementally performed for different unroll factors until we recovered a bitstream that rendered the locked fabric netlist formally equivalent to the Oracle netlist. The (\mathcal{X}) in the table represents a failed attempt in which the recovered bitstream rendered a nonequivalent fabric, whereas the (\mathcal{I}) represents a correct bitstream solution. Upon getting a correct solution, further unrolling is skipped which is represented by (–). We observed that the bitstream for most of the fabrics in 4×4

TABLE VII

RESULTS FROM ATTACKS USING PARTIALLY UNROLLED 4×4 and 5×5 EFPGA fabrics. The % columns represent how much unrolling was performed relative to the "ideal" unroll factor used by the original IcySAT attack.

			4x4 Fabric							5x5 Fabric				
Fabric				Uni	roll Fa	ctor					Unı	oll Fa	ctor	
Tuoric	Time	Variables	Clauses	10	20	30	%	Time	Variables	Clauses	10	20	30	%
K3N2	14.2	259505	674076	Х	1	_	31	376.6	535654	1397911	Х	Х	1	20
K3N3	27.6	317373	826296	X	✓	_	29	217	445372	1164011	X	1	_	11
K3N4	53.1	260145	682636	X	✓	_	25	6066.7	822049	2170856	X	X	✓	19
K3N5	165.3	313473	827836	X	✓	_	27	79473.1	1148329	3053506	X	X	✓	13
K3N6	225.4	567108	1500081	X	✓	_	19	65301.6	1254310	3349951	X	X	✓	11
K3N7	48.13	222211	593346	✓	_	_	12	_	_	_	X	X	X	_
K3N8	1119.3	505917	1355976	X	✓	_	15	_	_	_	X	X	X	_
K4N2	14.1	248639	628326	X	✓	_	36	162.8	421978	1099551	X	✓	_	13
K4N3	FAIL	_	_	X	X	X	_	1298.1	544679	1433976	X	✓	_	14
K4N4	23.6	169281	446096	✓	_	_	16	9592.47	750851	1995976	X	✓	_	11
K4N5	265.6	414398	1097191	X	✓	_	18	_	_	_	X	X	X	_
K4N6	926.1	503270	1344271	X	1	_	18	25951.8	1153969	3093536	X	✓	_	7
K4N7	2915.2	593303	1601046	X	✓	_	24	_	_	_	X	✓	_	_
K4N8	5395	707405	1920016	X	1	_	15	_	_	_	X	✓	_	_
K5N2	38.14	317687	820946	X	✓	_	31	378.2	534513	1397656	X	✓	_	12
K5N3	172.2	295576	774461	X	1	_	29	2311	1086874	2868501	X	X	1	14
K5N4	293.3	459865	1220356	X	✓	_	19	_	_	_	X	X	X	_
K5N5	976	563633	1499516	X	✓	_	15	_	_	_	X	1	_	8
K5N6	105.5	351822	943831	✓	_	_	10	_	_	_	X	X	X	_
K5N7	10589.3	847415	2292606	X	X	✓	21	_	_	_	X	X	X	_
K5N8	5582.6	999937	2722796	X	✓	_	12	_	_	_	X	X	X	_
K6N2	71	279617	723756	X	1	_	29	930.2	672571	1752806	X	1	_	12
K6N3	32.85	205732	536881	✓	_	_	14	4130.3	978498	2583981	X	✓	_	11
K6N4	557.5	600741	1589936	X	✓	_	22	_	_	_	X	X	X	_
K6N5	3552	826572	2204601	X	✓	_	22		_	_	X	X	X	_
K6N6	4563.2	978410	2630371	X	✓	_	14		_	_	X	X	X	_
K6N7	170	1173923	3183426	✓	_	_	7	_	_	_	X	X	X	_
K6N8	300.2	717045	1938196	✓	_	_	6		_	_	X	X	X	_
K7N2	68.6	389775	1006366	X	✓	_	37	1697.1	945518	2460251	X	✓	_	10
K7N3	45	303460	786641	✓	_	_	11	4376	1449330	3792581	X	✓	_	9
K7N4	1426.3	864697	2278516	X	✓	_	24	_	_	_	X	X	X	_
K7N5	172.4	555561	1437396	/	_	_	10	_	_	_	X	X	X	
K7N6	3356	1380126	3693231	X	✓	_	14	_	_	_	X	X	X	_
K7N7	443.9	1699415	1938196	✓	_	_	7	_	_	_	X	X	X	_
K7N8	28407.7	2089178	5644891	X	✓	_	11	_	_	_	X	X	X	_

variants could be successfully recovered by partial unrolling, in contrast to the results of Section IV,

The % column in Table VII shows that the adversary could successfully recover the bitstream, even when the unroll factor is as low as 6% compared to the "ideal" unroll factor that would be used in the original IcySAT attack formulation. This demonstrates that the "actual" SAT complexity imparted by the cyclic networks of eFPGAs is lower than the expected complexity suggested by using the typical IcySAT algorithm. Although we do not have data representing the minimum unroll factor required to correctly recover the bitstream for each fabric, the data collected from successful attacks in this partial case might suggest that fabrics with higher "ideal" unroll factor (as determined by the original IcySAT algorithm) but smaller circuit size (in terms of the number of 2-input gates in the netlist) are more attack resilient compared to

fabrics with lower "ideal" unroll factors but larger circuit size. In any case, the fact the bitstreams for so many of our fabrics were recovered in the partial unrolling case does raise concerns about the security of eFPGA-based redaction and merits further study.

VI. DISCUSSION

Gauging Security: Given the results of our security assessment in Section IV, we now revisit the question: can we gauge security by considering only the bitstream size? As we alluded earlier, the bitstream, being the "key" in eFPGA redaction, might be thought of as the security parameter. This is the case in prior work [5] and other attempts at logic locking/obfuscation. In the case of eFPGA-based redaction, however, our experimental results indicate a more complex picture. Fig 8(c) depicts the attack times for fabrics of different

bitstream size. Although we can observe that the attack time generally increases with larger bitstream size, the distribution is scattered and hence the relationship between security and bitstream size is not definitive. One can argue that increasing the number of LUTs and LUT inputs makes SAT attacks harder; however, given that designers must also consider PPA overheads, our findings show that the story is more complex when also considering security. We note that the attack time appears better correlated with the total number of gates in the unrolled netlist, which is similar to the trend observed in the product of unroll factor and the gate size of the netlist (Section IV). For instance, K5N3 with a bitstream size of 1066 is found to have approximately 10× attack time compared to K6N2 with a bitstream size of 1125. When we examine gate size however, notice that the gate size of the K5N3 fabric is significantly more than that of K6N2, resulting in more clauses for the SAT attack. This potentially explains the difference in attack time.

To further explore the possible contribution of bitstream towards attack complexity, we examined the bitstream in terms of the number of bits used to configure the different parts of the of eFPGA. Since the eFPGAs used for redaction have fixed IO configuration bits, the overall bitstream could be categorized into three parts: (1) Logic configuration bits that set the contents of LUTs within the CLB; (2) Local routing configuration bits that select the input of the crossbar multiplexer that multiplex the CB outputs to the LUTs; and (3) Global routing configuration bits, being the sum of CB configuration bits and the SB configuration bits. Fig. 8(d), Fig. 8(e), and Fig. 8(f) (where, *LR* and *GR* stands for Local Routing and Global Routing respectively) demonstrate how the attack time varies with logic, local routing, and global routing configuration bits.

eFPGA Fabric Resource Utilization: The cost associated with the redaction techniques tremendously increases as one move towards a more complex or different fabric size as shown in Table III and Table V. This ensures that a designer should have an idea of how much resources in terms of logic and I/Os are available in a fabric. This will lead to a better resource utilization in the fabric when one redacts a module, especially if one adopts a High Level Synthesis (HLS)-based "top-down" approach [6], [7]. There can be two cases which limits the choice of a fabric: (1) Logic: This constitute the number of CLBs required to map a design; (2) I/Os: The number of inputs and outputs of a modules. For the first point, one can try to increase either K and N values in a fixed fabric size, to increase its logic capacity rather than moving to some bigger fabric sizes. To increase the number of I/Os, one can simply increase the capacity of the I/O tiles, but this comes at a cost greater routing complexity, but lower increase in overhead compared to the next sized fabric.

Area vs Security: Our results from Table VI and Table VII suggest that the security of a fabric is dependent on multiple parameters like fabric size, unroll factor, and their relative measures. We have shown that, even within a fixed fabric size, by varying K and N, the resulting SAT-based attack duration can vary considerably. Hence from a designer's perspective with a fixed area budget, a smart choice is to chose a fabric

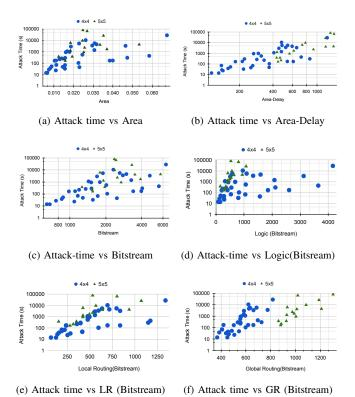


Fig. 8. Characteristics of different parameters of eFPGA, vis-a-vis SAT-attack

with the right size of resources while maximizing security by considering the insights from Section IV and Section V. For better visualization, we have plotted the time taken by the successful attacks in against the area of the attacked fabric, shown in Fig. 8(a), where one can observe that, for a particular fixed value of area, the attack times can be significantly different for different fabric configuration. This implies that the security of a fabric is not solely dependant on the area, but on the combination of the various parameters of the FPGA architecture.

Area-delay vs Security: The Area-delay product provides a more general measure of the trade-off between area and delay [27]. As shown in Table IV, delay decreases with increasing K and N as more logic can be clustered in one CLB and there are fewer paths that need to traverse through inter-cluster routing (CBs and SBs), where the delay will be quite large compared to intra-cluster routing. We have seen similar sort of results when we consider attack-time vs areadelay in Fig. 8(b), where one can select a fabric with better area-delay and security parameters.

Study Limitations and Future Work: Our study explores the security implications of eFPGA fabrics by varying two parameters: K and N from Table I. The study in this paper motivates further scrutiny of eFPGA architectures for redaction to better enable better trade-offs between PPA and security. There are more parameters that can be configured in redaction fabric design as our future work. This includes alternative LUT designs, such as $fracturable\ LUTs$, which have been shown to facilitate better resource utilization as

more than one function can be mapped to a LUT with the cost of only a few gates to separate the different outputs of a LUT. This will somewhat increase the routing complexity (both local and global), with more numbers of input and outputs to consider, but could result in only a slight change in the overhead compared to mapping two different functions to separate LUTs in a conventional FPGA design [15], [27]. In future work, we will extend the analysis to include BRAMs and DSPs as these elements in the fabric represent more points in the design space [15].

For our study we fixed W, $F_{c,in}$, $F_{c,out}$, F_s and L. These present knobs that further expand the design space, and their implications on security should also be studied. With regards to our security evaluation, our partially-unrolled IcySAT experiments featured a limited number of unroll factors. In future work, we will find the minimum unroll factor at which a given bitstream can be recovered by more comprehensively sweeping unroll factors. Moreover, for designs where all 3 unroll factors failed to recover the correct bitstream, note that higher unroll factors and higher time-outs may still recover the correct keys. For instance, the partially unrolled IcySAT could successfully recover the keys for K4N3 variant of 4x4 eFPGA fabric for an unroll factor of 40. Hence wider sweep of unroll factor is required to evaluate the security of fabrics more thoroughly.

VII. CONCLUSIONS

This study has presented some of the key characteristics and security inferences of eFPGA architecture that have to be considered while performing redaction-based logic obfuscation. The study was performed by analyzing architectural variants of an eFPGA fabric by varying two parameters of an eFPGA: K and N which signifies the size and number of LUTs in the fabric. This gave several inferences on how security parameters relate to the architectural parameters. We framed a SAT-based security framework to recover the bitstream of FPGA that used the state-of-art IcySAT attack algorithm [13] in the backend. We experimentally concluded that security offered by an eFPGA fabric is primarily sourced from the SAT hardness of LUTs and the cyclic routing networks within the fabric. In contradiction to the assumptions from earlier work which stated that security was directly related to fabric size, we proved that in addition to fabric size, the attack complexity depends upon unroll factor, a parameter of the IcySAT algorithm. We further showed that the primary contribution to an increasing unrolling factor is sourced from the complexity of global routing. We improvised the attack models to verify that existing attack parameters like unroll factor might not reflect the actual security strength of the process. Experiments showed that in most cases in 4x4 and 5x5 eFPGA fabrics, the adversary could recover the bitstream with an unroll factor of 7-36% of the ideal unroll factor. Further, we experimentally disproved the assumption that bitstream size or size of any of its component is directly correlated to the security strength. We finally demonstrated how security strength might not strictly increase in proportion with physical parameters like area.

Given that choice of fabric depends on individual circumstances, we cannot conclude that there is a single "good" or

"best" fabric for redaction from our experiments. We show that bigger fabrics do not necessarily imply more SAT resilience; one can achieve a comparable level of security with a similar overhead. Thus, if a designer needs to consider overhead (which we think is typical), our results point to a need for co-designing to balance overheads and security.

REFERENCES

- M. Rostami, F. Koushanfar, and R. Karri, "A Primer on Hardware Security: Models, Methods, and Metrics," *Proceedings of the IEEE*, vol. 102, no. 8, pp. 1283–1295, Aug. 2014.
- [2] C. Pilato, A. B. Chowdhury, D. Sciuto, S. Garg, and R. Karri, "ASSURE: RTL Locking Against an Untrusted Foundry," *IEEE Transactions on Very Large Scale Integration (VLSI) Systems*, pp. 1–13, 2021.
- [3] B. Tan *et al.*, "Benchmarking at the frontier of hardware security: Lessons from logic locking," *CoRR*, vol. abs/2006.06806, 2020.
- [4] K. Shamsi, M. Li, K. Plaks, S. Fazzari, D. Z. Pan, and Y. Jin, "IP Protection and Supply Chain Security through Logic Obfuscation: A Systematic Overview," ACM Transactions on Design Automation of Electronic Systems, vol. 24, no. 6, pp. 65:1–65:36, Sep. 2019.
- [5] P. Mohan, O. Atli, J. Sweeney, O. Kibar, L. Pileggi, and K. Mai, "Hardware Redaction via Designer-Directed Fine-Grained eFPGA Insertion," in *Design, Automation & Test in Europe Conference & Exhibition* (DATE). Virtual: IEEE, 2021, p. 6.
- [6] J. Chen, M. Zaman, Y. Makris, R. D. S. Blanton, S. Mitra, and B. C. Schafer, "DECOY: DEflection-Driven HLS-Based Computation Partitioning for Obfuscating Intellectual Property," in 2020 57th ACM/IEEE Design Automation Conference (DAC). San Francisco, CA, USA: IEEE, Jul. 2020, pp. 1–6.
- [7] B. Hu et al., "Functional Obfuscation of Hardware Accelerators through Selective Partial Design Extraction onto an Embedded FPGA," in Proceedings of the 2019 on Great Lakes Symposium on VLSI. Tysons Corner VA USA: ACM, May 2019, pp. 171–176.
- [8] H. M. Kamali, K. Z. Azar, H. Homayoun, and A. Sasan, "InterLock: an intercorrelated logic and routing locking," in *Proceedings of the 39th International Conference on Computer-Aided Design*. Virtual Event USA: ACM, Nov. 2020, pp. 1–9.
- [9] G. Kolhe et al., "Security and Complexity Analysis of LUT-based Obfuscation: From Blueprint to Reality," in 2019 IEEE/ACM International Conference on Computer-Aided Design (ICCAD). Westminster, CO, USA: IEEE, Nov. 2019, pp. 1–8.
- [10] B. Liu and B. Wang, "Embedded reconfigurable logic for ASIC design obfuscation against supply chain attacks," in *Design, Automation & Test* in Europe Conference & Exhibition (DATE), 2014. Dresden, Germany: IEEE, 2014, pp. 1–6.
- [11] N. Limaye, E. Kalligeros, N. Karousos, I. G. Karybali, and O. Sinanoglu, "Thwarting All Logic Locking Attacks: Dishonest Oracle with Truly Random Logic Locking," *IEEE Transactions on Computer-Aided Design* of Integrated Circuits and Systems, pp. 1–1, 2020.
- [12] P. Subramanyan, S. Ray, and S. Malik, "Evaluating the security of logic encryption algorithms," in 2015 IEEE International Symposium on Hardware Oriented Security and Trust (HOST), May 2015, pp. 137– 143, iSSN: null.
- [13] K. Shamsi, D. Z. Pan, and Y. Jin, "IcySAT: Improved SAT-based Attacks on Cyclic Locked Circuits," in 2019 IEEE/ACM International Conference on Computer-Aided Design (ICCAD), Nov. 2019, pp. 1–7, iSSN: 1558-2434.
- [14] J. Bhandari et al., "Exploring eFPGA-based redaction for IP protection," in 2021 IEEE/ACM International Conference on Computer-Aided Design (ICCAD), Nov. 2021, p. 9.
- [15] A. Boutros and V. Betz, "Fpga architecture: Principles and progression," IEEE Circuits and Systems Magazine, vol. 21, no. 2, pp. 4–29, 2021.
- [16] X. Tang, E. Giacomin, B. Chauviere, A. Alacchi, and P.-E. Gaillardon, "OpenFPGA: An Open-Source Framework for Agile Prototyping Customizable FPGAs," *IEEE Micro*, vol. 40, no. 4, pp. 41–48, Jul. 2020, conference Name: IEEE Micro.
- [17] K. Z. Azar, H. M. Kamali, H. Homayoun, and A. Sasan, "Smt attack: Next generation attack on obfuscated circuits with capabilities and performance beyond the sat attacks," *IACR Transactions on Cryptographic Hardware and Embedded Systems*, vol. 2019, no. 1, pp. 97–122, Nov. 2018.

- [18] Y. Shen, Y. Li, A. Rezaei, S. Kong, D. Dlott, and H. Zhou, "BeSAT: behavioral SAT-based attack on cyclic logic encryption," in *Proceedings* of the 24th Asia and South Pacific Design Automation Conference. Tokyo Japan: ACM, Jan. 2019, pp. 657–662.
- [19] H. Zhou, R. Jiang, and S. Kong, "CycSAT: SAT-based attack on cyclic logic encryptions," in 2017 IEEE/ACM International Conference on Computer-Aided Design (ICCAD), Nov. 2017, pp. 49–56, iSSN: 1558-2434.
- [20] K. Shamsi, M. Li, D. Z. Pan, and Y. Jin, "KC2: Key-Condition Crunching for Fast Sequential Circuit Deobfuscation," in 2019 Design, Automation & Test in Europe Conference & Exhibition (DATE). Florence, Italy: IEEE, Mar. 2019, pp. 534–539.
- [21] L. Li and A. Orailoglu, "Piercing Logic Locking Keys through Redundancy Identification," in 2019 Design, Automation Test in Europe Conference Exhibition (DATE), Mar. 2019, pp. 540–545, iSSN: 1530-1591.
- [22] Z. Han, M. Yasin, and J. J. Rajendran, "Does logic locking work with EDA tools?" in 30th USENIX Security Symposium (USENIX Security 21). USENIX Association, Aug. 2021, available: https://www.usenix. org/conference/usenixsecurity21/presentation/han-zhaokun.
- [23] B. Shakya, X. Xu, M. Tehranipoor, and D. Forte, "Cas-lock: A security-corruptibility trade-off resilient logic locking scheme," *IACR Transactions on Cryptographic Hardware and Embedded Systems*, vol. 2020, no. 1, pp. 175–202, Nov. 2019.
- [24] A. Sengupta, N. Limaye, and O. Sinanoglu, "Breaking cas-lock and its variants by exploiting structural traces," *IACR Transactions on Cryptographic Hardware and Embedded Systems*, vol. 2021, no. 3, pp. 418–440, Jul. 2021.
- [25] X. Tang, E. Giacomin, A. Alacchi, B. Chauviere, and P.-E. Gaillardon, "OpenFPGA: An Opensource Framework Enabling Rapid Prototyping of Customizable FPGAs," in 2019 29th International Conference on Field Programmable Logic and Applications (FPL), Sep. 2019, pp. 367–374, iSSN: 1946-1488.
- [26] "TSMC 40ULP & 40LP EFLX 1K eFPGA Tile: GDS AVAILABLE," https://flex-logix.com/wp-content/uploads/2020/09/ 2020-09-EFLX-1K-TSMC-40ULP40LP-AVAILABLE-product-brief. pdf.
- [27] E. Ahmed and J. Rose, "The effect of lut and cluster size on deepsubmicron fpga performance and density," *IEEE Transactions on Very Large Scale Integration (VLSI) Systems*, vol. 12, no. 3, pp. 288–298, 2004.
- [28] G. Lemieux, E. Lee, M. Tom, and A. Yu, "Directional and single-driver wires in fpga interconnect," in *Proceedings. 2004 IEEE International Conference on Field- Programmable Technology (IEEE Cat. No.04EX921)*, 2004, pp. 41–48.
- [29] D. Koch, N. Dao, B. Healy, J. Yu, and A. Attwood, "FABulous: An Embedded FPGA Framework," in *The 2021 ACM/SIGDA International* Symposium on Field-Programmable Gate Arrays. Virtual Event USA: ACM, Feb. 2021, pp. 45–56.
- [30] P. Mohan, O. Atli, O. Kibar, M. Zackriya, L. Pileggi, and K. Mai, "Top-down Physical Design of Soft Embedded FPGA Fabrics," in *The 2021 ACM/SIGDA International Symposium on Field-Programmable Gate Arrays*. Virtual Event USA: ACM, Feb. 2021, pp. 1–10.
- [31] "Intel Xeon+FPGA Platform for the Data Center," https://reconfigurablecomputing4themasses.net/files/2.2%20PK.pdf.
- [32] P. D. Schiavone et al., "Arnold: An eFPGA-Augmented RISC-V SoC for Flexible and Low-Power IoT End Nodes," IEEE Transactions on Very Large Scale Integration (VLSI) Systems, vol. 29, no. 4, pp. 677–690, Apr. 2021.
- [33] A. Li and D. Wentzlaff, "PRGA: An Open-Source FPGA Research and Prototyping Framework," in *The 2021 ACM/SIGDA International Symposium on Field-Programmable Gate Arrays*. Virtual Event USA: ACM, Feb. 2021, pp. 127–137.
- [34] J. Luu, J. H. Anderson, and J. S. Rose, "Architecture Description and Packing for Logic Blocks with Hierarchy, Modes and Complex Interconnect," in *Proceedings of the 19th ACM/SIGDA International Symposium* on Field Programmable Gate Arrays, ser. FPGA '11. New York, NY, USA: Association for Computing Machinery, 2011, p. 227–236.
- [35] X. Tang, E. Giacomin, G. D. Micheli, and P.-E. Gaillardon, "FPGA-SPICE: A Simulation-Based Architecture Evaluation Framework for FPGAs," *IEEE Transactions on Very Large Scale Integration (VLSI) Systems*, vol. 27, no. 3, pp. 637–650, Mar. 2019.
- [36] G. Gore, X. Tang, and P.-E. Gaillardon, "A Scalable and Robust Hierarchical Floorplanning to Enable 24-hour Prototyping for 100k-LUT FPGAs," in *Proceedings of the 2021 International Symposium on Physical Design*. Virtual Event USA: ACM, Mar. 2021, pp. 135–142.

- [37] C. Wolf, J. Glaser, and J. Kepler, "Yosys-a free verilog synthesis suite," in *Proceedings of Austrochip*, 2013.
- [38] K. E. Murray et al., "VTR 8: High-performance CAD and Customizable FPGA Architecture Modelling," ACM Transactions on Reconfigurable Technology and Systems, vol. 13, no. 2, pp. 1–55, Jun. 2020.
- [39] "FreePDK45:Contents NCSU EDA Wiki," https://www.eda.ncsu.edu/ wiki/FreePDK45:Contents.
- [40] S. M. Trimberger and J. J. Moore, "FPGA Security: Motivations, Features, and Applications," *Proceedings of the IEEE*, vol. 102, no. 8, pp. 1248–1265, Aug. 2014, conference Name: Proceedings of the IEEE.
- [41] M. T. Rahman, S. Tajik, M. S. Rahman, M. Tehranipoor, and N. Asadizanjani, "The Key is Left under the Mat: On the Inappropriate Security Assumption of Logic Locking Schemes," in 2020 IEEE International Symposium on Hardware Oriented Security and Trust (HOST). San Jose, CA, USA: IEEE, Dec. 2020, pp. 262–272.
- [42] H. Mardani Kamali, K. Zamiri Azar, K. Gaj, H. Homayoun, and A. Sasan, "Lut-lock: A novel lut-based logic obfuscation for fpgabitstream and asic-hardware protection," in 2018 IEEE Computer Society Annual Symposium on VLSI (ISVLSI), 2018, pp. 405–410.