# Weight, Block or Unit? Exploring Sparsity Tradeoffs for Speech Enhancement on Tiny Neural Accelerators

#### Marko Stamenovic

Bose Corp.
Boston, MA
marko\_stamenovic@bose.com

#### Nils L. Westhausen

University of Oldenburg and Bose Corp.
Oldenburg, Germany
nils.westhausen@uol.de

**Li-Chia Yang**Bose Corp.
Boston, MA

Carl Jensen Bose Corp. Boston, MA Alexander Pawlicki Bose Corp. Boston, MA

## **Abstract**

We explore network sparsification strategies with the aim of compressing neural speech enhancement (SE) down to an optimal configuration for a new generation of low power microcontroller based neural accelerators (microNPU's). We examine three unique sparsity structures: weight pruning, block pruning and unit pruning; and discuss their benefits and drawbacks when applied to SE. We focus on the interplay between computational throughput, memory footprint and model quality. Our method supports all three structures above and jointly learns integer quantized weights along with sparsity. Additionally, we demonstrate offline magnitude based pruning of integer quantized models as a performance baseline. Although efficient speech enhancement is an active area of research, our work is the first to apply block pruning to SE and the first to address SE model compression in the context of microNPU's. Using weight pruning, we show that we are able to compress an already compact model's memory footprint by a factor of 42× from 3.7MB to 87kB while only losing 0.1 dB SDR in performance. We also show a computational speedup of 6.7 × with a corresponding SDR drop of only 0.59 dB SDR using block pruning.

# 1 Introduction

Recent years have seen a step function increase in performance of deep learning based SE and source separation in the research community [1]. Consequently, SE has recently gained wide adoption in industry and has quickly become a key piece of the modern telecommunications stack with applications from voice communication [2–4] to audio compression [5–7] to studio production [8, 9]. In a short time, these applications have redefined what users have come to expect from their audio devices. However, the models that power modern SE applications can often be large and processor-intensive. Computation is generally performed on powerful mobile, desktop or cloud hardware with access to robust processing and abundant power.

While there has been continued interest in real-time augmented hearing applications on battery powered wearable devices, from hearing aids to consumer products[10–12], most of these experiences are currently powered by non AI-based signal processing. SE has long shown promise for hearing aid (HA) applications in particular [13], but its successful implementation has been elusive due to the constraints imposed by the HA hardware and use-case.

Historically, the SE literature has prioritized objective and perceptual audio quality [14–19] over model efficiency or realizability. Recently, however, there has been a flurry of research with the goal of high quality SE which can also be deployed in realtime use-cases and run on streaming audio. In [20], Fedorov *et. al.* design a SE framework to satisfy hearing aid hardware constraints, restricting their attention to unit pruning. Choi *et. al.* target similar hardware in [21] where they describe a parameter efficient network which nevertheless consumes approximately 2.27 billion operations per second (GOPS/s), far beyond the computational limits of modern MCU's and microNPU's. Tan and Wang perform weight and unit pruning across various SE architectures along with Huffman Coding based quantization [22] using an iterative offline approach. Other studies focus on latency and computational complexity of full precision SE networks [23, 24].

Concurrently, a new generation of micro-controller-based neural processing units (microNPU's) have been surfacing [25–27], promising low-power embedded execution of AI workloads such as efficient SE. There are some similarities and trends we identify across the emerging landscape of edge neural network accelerators including 1) a fixed point multiply-accumulate (MAC) unit which is able to parallelize small amounts of vector-vector operations over a single CPU cycle and 2) the ability to support sparse tensor data types and operations to further reduce memory footprint, increase efficiency and potentially speed execution.

We enumerate four specific constraints which must be met in order for a neural SE algorithm to be deployable on a microcontroller-based hearable device based on Fedorov *et. al.* [20]:

- 1. The model must be causal in order to enable inference on streaming audio. Total audio latency must be kept at a minimum, ideally below 30ms.
- Model inputs, weights and activations must be quantized to symmetrical fixed point precision such that they can run on embedded hardware processors which often do not support floating point execution
- 3. Computational latency, or the time it takes to compute one inference of the model, must be less than or equal to the time until the next inference is required. For frame-based signal processing this also known as the frame or hop rate.
- 4. Total memory footprint, the sum of the model weights and working memory (model activations), must fit within the device's SRAM.

Our goal is to study the effects of compression on SE in the context of real-time edge deployment on microNPU's. We present various methodologies to compress and quantize SE networks in order to meet the constraints defined above with a focus on trade-offs in computational throughput, memory footprint and model quality. Firstly, we demonstrate an offline (post-training) method for pruning SE models in both unstructured and structured regimes. Next, we extend the online pruning method from [20] to support both unstructured weight and structural block pruning. Although block pruning has been studied elsewhere in the literature [28, 29], it is the first time to our knowledge that this type of structural sparsity has been applied to speech enhancement. We further propose a simple and efficient method for symmetrically quantizing networks for SE which we refer to as Quantization EQ. We use this method alongside all of our sparsification strategies. Finally, we compare the online method for inducing sparsity to the offline method and provide benchmarks for the three types of sparsity that we explore, namely unit block and weight, on the popular CHiME2 [30] dataset.

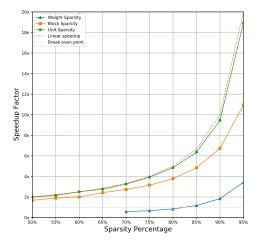
# 2 Background

# 2.1 Speech Enhancement

Given a noisy time-domain monaural audio mixture y=x+v where x is the clean speech signal and v is unwanted noise, the goal of SE is to extract the denoised speech signal  $\hat{x}$ . We formulate neural SE as

$$Y = \mathcal{F}(y),$$
  $Z = (G|Y|)^{0.3},$  (1)  
 $M = f_{\theta}(Z),$   $\hat{x} = \mathcal{I}(G^T M \odot Y)$ 

where  $\mathcal{F}$  and  $\mathcal{I}$  denote forward and inverse short time Fourier transforms (STFT), respectively. The output of  $\mathcal{F}$  is a complex STFT  $Y \in \mathbb{C}^{B_f \times B_t}$  where  $B_f$  is number of frequency bins and  $B_t$  is number



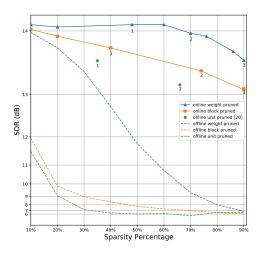


Figure 1: Plot of sparsity vs. computational speedup based on data aggregated from [33, 28] for the three sparsity structures we consider.

Figure 2: SDR vs. Sparsity percentage, each point represents a model checkpoint presented in Table 1.

of STFT frames. Y is then preprocessed by taking the magnitude and passing through a mel-filterbank  $G \in \mathbb{R}^{B_g \times B_f}$  where  $B_g$  is the mel dimension, before being power law compressed with an exponent of 0.3. The preprocessing step is done to map to a logarithmic frequency scale, compress dynamic range, and remove phase, respecively. Our SE network f, parametrized by learnable parameters  $\theta$ , predicts a time-frequency mask in the mel space  $M \in \mathbb{R}^{B_g \times B_t}$ . We invert M to the frequency domain using the transpose  $G^T$  and apply the mask to Y using pointwise multiplication  $\odot$  before resynthesizing with  $\mathcal{I}$ , resulting in the denoised time-domain speech signal  $\hat{x}$ .

The SE network parameters,  $f_{\theta}(\cdot)$ , are learned by minimizing a phase-sensitive spectral approximation loss [31]:

 $L(\theta) = 0.1 \left\| |X|^{0.3} - |\hat{X}|^{0.3} \right\|_2 + 0.9 \left\| X^{0.3} - \hat{X}^{0.3} \right\|_2, \tag{2}$ 

where X are the clean target frames and  $\hat{X} = \mathcal{F}(\hat{x})$  are the output frames calculated from the output time series  $\hat{x}$ . The extra STFT transform is done to ensure consistency in the output frames [32]. The frames are also power-law compressed with an exponent of 0.3 to reduce the dominance of large values.

## 2.2 Baseline Model Architecture

Our goal is to study the effects of compression on SE in the context of real-time edge deployment on microNPU's. We begin with a unidirectional recurrent architecture due to its causality and ability to effectively model time while retaining a frame-in, frame-out inference regime. This is in contrast to other architectures such as for example temporal convolutions [34, 35] or transformers [36] which can yield impressive performance on time-series data but require an explicit, often large, receptive field which must be cached in memory to yield acceptable latency. We note that caching large amounts of dense audio can quickly overwhelm working memory constraints on embedded hardware.

Our network consists of two LSTM[37] layers with hidden states of dimensionality 256 and have update rules  $i^t = \sigma(W_{xi}x^t + h^{t-1}W_{hi} + b_i), f^t = \sigma(W_{xf}x^t + h^{t-1}W_{hf} + b_f), o^t = \sigma(W_{xo}x^t + h^{t-1}W_{ho} + b_o), u^t = \tanh(W_{xc}x^t + h^{t-1}W_{hc} + b_u), c^t = f^t \odot c^{t-1} + i^t \odot u^t, h^t = o^t \odot \tanh(c^t).$  The LSTMs are followed by two dense layers of dimensionality 128; our first dense layer uses a tanh nonlinearity to bound the dynamic range of our activations for quantization while the second one uses a sigmoid in order to bound our mel mask prediction. We configure the network to operate on a frame size of 512 samples and hop size of 256 samples, with a 128 bin mel projection. During training, we perform data augmentation by re-framing the speech and noise into 0.8s segments. and continuously shuffling and mixing the speech with noise at an SNR generated by a uniform distribution determined by the SNR limits of the dataset (e.g. U(-6,9) dB for CHiME2). Note that we calculate SNR using Loudness units full scale (LUFS) [38] in order to give a more perceptually meaningful SNR and avoid over-saturating mixtures where noise is dominated by small amounts




Figure 3: Visualizations of sparsity in a 60% sparse LSTM weight matrix in weight, block, and unit pruning. In weight and block pruning, we note that the  $W_C$  matrices retain less sparsity than the gate matrices, indicating a higher importance to overall model performance. Black pixels indicate weights that are pruned and white pixels indicate weights that remain.

of impulsive noise. Finally, we apply an additional amplitude scaling of U(-5,5) dB on top of the noisy mixture.

# 3 Model Compression

Network connection pruning is a well-studied approach to compress neural models [39–41]. Our contribution centers on the exploration of various compression schemes applied to SE under the constraints of battery-powered microNPU's.

## 3.1 Quantization EQ

We adopt a standard training-aware quantization approach based on Benoit et al. [42]. The model inputs, weights, and activations are all quantized to 8 bits, while the final layer is quantized to 16 bits for improved output quality.

We design our model to use a [-1, 1] quantization dynamic range throughout the layers. This approach eliminates the need to learn dynamic ranges for each quantization node, but introduces the risk of information loss from overflow. To compensate, we propose a simple mechanism called Quantization EQ (QEQ) where a learnable gain vector, g, and bias, b, are applied to the input features from (1), changing them to  $\hat{Z} = g \odot (G|Y|)^{0.3} + b$ . This simple modification to the inputs is sufficient to maintain high performance from the fixed dynamic range used throughout the rest of the model.

# 3.2 Sparse Structures

We begin by grouping weights in  $\theta$  into a set  $\Gamma$ , where  $w_g \in \Gamma$  denotes the set of weights in a particular group. The organization of the groups defines the kind of structures we can learn and how they might interact with particular computer hardware. General sparse linear algebra operations offer speedups only for highly sparse matrices in most compute hardware, while other pruning structures might better reflect the underlying computer architecture and produce a more worthwhile trade-off between sparsity and performance.

This tendency can be seen in Fig. 1, where sparsity is plotted vs. computational speedup for three types of pruning structures: weight, block and unit. Unit pruning achieves nearly linear speedup while block pruning shows slightly sublinear performance. Weight pruning shows negative speedup below approximately 85% sparsity. These structures will be discussed in more detail below but the data demonstrates the significant differences in performance at a given level of sparsity for different types of pruning. The data in the figure is an aggregation from studies examining relative speedups of unit and weight pruning on CPUs [33] and block pruning on GPUs [28]. We adopt this as a guide for evaluating speedup of computational throughput in microNPUs across the rest of the paper. Visualization of the effects of each grouping structure are demonstrated in Fig. 4.

## 3.2.1 Weight Pruning

Weight pruning operates on individual weights  $w_g$  in matrices and not groups. As such it is considered a form of unstructured or random pruning, since the sparsity is dispersed randomly throughout the weight matrices. We apply weight pruning uniformly to both dense and LSTM layers.

#### 3.2.2 Unit Pruning

In unit pruning, a form of structural pruning, we aim to consider groups  $\Gamma$  corresponding to entire rows of a weight matrix, or neurons. Numerous works have found that unit pruning leads to favorable computational throughput compared to unstructured pruning [33, 43, 44]. Additionally, unit pruning does not require any specialized hardware instruction-set for sparse data-types or operations, since unit pruning is equivalent to simply decreasing the size of the weight matrix, making it especially attractive for resource constrained microcontrollers.

For dense layers we simply adopt a row-wise grouping of the weights with exception of the output layer, which we do not prune to preserve the output shape. For LSTM layers, however, we group weights based on the index of the LSTM output,  $h^t$ , to which they are connected, similar to [33]. This grouping is necessary to avoid intra-LSTM shape inconsistencies that could arise from pruning different LSTM weight matrices at different rates.

## 3.2.3 Block Pruning

Block pruning is another form of structural pruning in which weights are grouped into blocks  $\Gamma \in \mathbb{R}^{B_w \times B_h}$  where  $B_w$  corresponds to the width of the block and  $B_h$  the height. We note that unit pruning can be considered a special case of block pruning where  $B_w = B_r$  and  $B_h = 1$ . In block pruning, both dense and LSTM layers are pruned in the same way, since we are not structurally affecting the shape of LSTM sub-matrices, in contrast to unit pruning.

Previous work [28, 29] has found that block sparsity can lead to large throughput gains on parallel processors. Additionally, since blocks are often more compact than rows (in our experiments, we consider  $B_w = 8 \times B_h = 1$ ) they allow for more fine-grained pruning of the weight matrices, potentially resulting in higher model quality at equal sparsity levels to unit pruning.

Our motivation for investigating block pruning arises from the desire to capitalize on the parallelism of the new class of edge AI accelerators introduced in Section 1. We do so by inducing network sparsity in such a way as to skip entire computational cycles, a form of hardware-aware model design. Concretely, an edge accelerator such as the Tensilica HiFi 1 can process 4 16-bit or 8 8-bit MAC's in parallel [25], thus by pruning in blocks of  $B_w = 4 \times B_h = 1$  at 16-bit or  $B_w = 8 \times B_h = 1$  at 8-bit, we could skip entire cycles of processing.

#### 3.3 Sparsification Strategies

For online pruning, we adopt the approach described in [20], learning a pruning threshold directly from the data by adding a term to the loss function (Eq. 2) which encourages sparsification of the network along with the primary task.

As a baseline for offline pruning we use weight magnitude as an importance criteria where structures (weights, units or blocks) with an L1 norm below a certain threshold are set to zero. The threshold is chosen as a percentile of the distribution of values for each layer of the model. In order to meet the target sparsity for the whole model, we need to find an optimal sparsity per layer that meets the overall target sparsity while achieving the highest performance. This is done by calculating all possible combinations that meet the targeted sparsity with an iterative search going in 10% steps for all layers while limiting the maximum sparsity allowed per layer to 20% above the overall target for the 80% and 90% sparsity targets, a maximum of 95% per layer is chosen. For weight and block pruning, all layers are considered, while, for unit pruning, the last layer is excluded to maintain the output dimensionality.

All combinations that meet the target sparsity constraint are evaluated on the test set and the optimal sparsity is chosen based on a heuristic combining STOI [45], PESQ [46] and SI-SDR [47]:

$$Q = 0.1 \cdot STOI + 0.2 \cdot PESQ + 0.6 \cdot SI\text{-}SDR. \tag{3}$$

This is chosen to prioritize separation quality as measured by SI-SDR but also lend some weight to quality (PESQ) and intelligibility (STOI) metrics too.

	BSS SDR (dB)	SISDR (dB)	PESQ	STOI	Params (M)	Size (MB)	Speedup
Baseline (FP32) [20]	13.70	-	-	-	0.97	3.70	1×
Baseline QEQ (FP32)	14.08	13.31	2.85	0.92	0.97	3.70	$1 \times$
Baseline QEQ (INT8)	14.04	13.21	2.81	0.92	0.97	1.04	$1 \times$
Online Weight Pruned 1 (INT8)	14.08	13.22	2.78	0.92	0.50	0.48	0.6×
Online Block Pruned 1 (INT8)	13.77	12.80	2.79	0.92	0.58	0.55	$1.7 \times$
Online Unit Pruned 1 (INT8) [20]	13.58	-	-	-	0.61	0.58	$2.2 \times$
Online Weight Pruned 2 (INT8)	13.97	13.15	2.74	0.92	0.29	0.27	0.6×
Online Block Pruned 2 (INT8)	13.42	12.57	2.68	0.91	0.25	0.24	$2.7 \times$
Online Unit Pruned 2 (INT8) [20]	13.18	-	-	-	0.33	0.31	$3.3 \times$
Online Weight Pruned 3 (INT8)	13.59	12.67	2.69	0.91	0.09	0.09	1.84×
Online Block Pruned 3 (INT8)	13.11	12.33	2.62	0.91	0.09	0.09	6.7×

Table 1: Online pruning performance comparison on CHiME2 test set. We select the best performing weight and block pruning models that fall under the capacity constraints of the 2 pruned models proposed in TinyLSTMs[20].

# 4 Experimental Results

Our experiments explore the weight, block, and unit pruning methods using the online and offline sparsification strategies, all using integer quantized models. For online pruning, we train each model from scratch with both quantization and pruning objectives in effect.

For objective evaluations, we focus on signal-to-distortion ratio (SDR)[48] to compare model quality across different sparsity percentages, as shown in Fig. 2. We also include SI-SDR[47], STOI[45], and PESQ[46] as additional data points in Table 1.

#### 4.1 Quantization EQ

The effect of QEQ on the baseline architecture was tested by training the model in both floating point (FP32) and quantized (INT8) arrangements. The floating point model achieved an SDR of 14.08dB SDR, which is a 0.38dB improvement with QEQ compared to previous work using learnable quantization ranges [20]. In addition, the INT8 model shows very little performance difference across all objective measures compared to the FP32 model.

## 4.2 Pruning

The interplay between sparsity structure, level and strategy is illustrated in Fig. 2. We show that our online pruning strategy is able to retain much higher model quality as sparsity increases compared to our offline baseline. The trade-off becomes more significant as the grouping of the weights increases, hence, weight pruning retains the most performance as model size decreases, followed by block pruning, and lastly unit pruning.

To add additional context to the discussion of sparse structures in online pruning, we include three proposed models from TinyLSTMs [20] as online unit pruning benchmarks and a baseline.

Offline pruning may be convenient due to its ease and simplicity and can be used to trim up to 25% from the model's memory footprint post training without much performance loss (0.5 dB SDR) but is strictly inferior to online pruning.

Comparing models with similar performance in Table 1, we note that our *Online Weight Pruned 3* at 13.59 SDR is similar to *Online Unit Pruned 1* at 13.58 dB SDR but with  $6.4 \times \text{smaller}$  model size. We also highlight that our *Online Block Pruned 1* actually exceeds the performance of *Baseline* while retaining a  $6.2 \times \text{smaller}$  footprint and a speedup of  $1.7 \times \text{illustrating}$  the versatility of block pruning.

## 5 Conclusions

Using our methods, we compress an already compact model's memory footprint by a factor of  $42 \times$  from 3.7MB to 87kB while losing negligible performance. We also show a computational speedup of  $6.7 \times$  with a corresponding SDR drop of only 0.59 dB SDR using block pruning. Overall we conclude each pruning method has its own benefits and drawbacks: weight pruning is best for minimizing

memory footprint with minimal performance drop, but has a small or negative computational impact. Block pruning strikes a balance between weight and unit pruning, with moderate performance drops at higher pruning ratios but the potential for meaningful throughput increase. And unit pruning provides both throughput increases and memory footprint savings but at a large quality penalty.

# Acknowledgments and Disclosure of Funding

This work was partially supported by the Deutsche Forschungsgemeinschaft (DFG, German Research Foundation) under Germany's Excellence Strategy – EXC 2177/1 - Project ID 390895286.

#### References

- [1] Fabian-Robert Stöter and Stefan Uhlich. Current trends in audio source separation. In AES Virtual Symposium on Applications of Machine Learning in Audio, Sept 2020.
- [2] Robert Aichner. Reduce background noise in microsoft teams meetings with ai-based noise suppression, Dec 2020. URL https://techcommunity.microsoft.com/t5/microsoft-teams-blog/reduce-background-noise-in-microsoft-teams-meetings-with-ai/ba-p/1992318.
- [3] Emily Protalinski. Google meet noise cancellation is rolling out now here's how it works, Jun 2020. URL https://venturebeat.com/2020/06/08/google-meet-noise-cancellation-ai-cloud-denoiser-g-suite/.
- [4] Bret Kinsella. Agora launches marketplace with extensions from bose and voicemod, pledges 100 million to fund new ecosystem, 2021. URL https://voicebot.ai/2021/09/06/agora-launches-marketplace-with-extensions-from-bose-and-voicemod-pledges-100-million-to-fund-new-ecosystem/.
- [5] W. Kleijn, Andrew Storus, Michael Chinen, Tom Denton, Felicia S. C. Lim, Alejandro Luebs, J. Skoglund, and Hengchin Yeh. Generative speech coding with predictive variance regularization. In *ICASSP IEEE International Conference on Acoustics, Speech and Signal Processing*, pages 6478–6482, 2021.
- [6] Janusz Klejsa, Per Hedelin, Cong Zhou, Roy Fejgin, and Lars Villemoes. High-quality speech coding with sample rnn. In *ICASSP IEEE International Conference on Acoustics, Speech and Signal Processing*, pages 7155–7159, 2019. doi: 10.1109/ICASSP.2019.8682435.
- [7] Neil Zeghidour, Alejandro Luebs, Ahmed Omran, Jan Skoglund, and Marco Tagliasacchi. Soundstream: An end-to-end neural audio codec. arXiv:2107.03312, 2021.
- [8] Tristan Greene. Izotope's new rx8 repair tool cleans up your noisy audio with ai, Sep 2020. URL https://thenextweb.com/news/izotopes-new-rx8-repair-tool-cleans-up-your-noisy-audio-with-ai.
- [9] Russ Hughes. Software takes aim at izotope rx descript studio sound tested, Jul 2021. URL https://www.pro-tools-expert.com/production-expert-1/impressive-software-takes-aim-at-izotope-rx-studio-sound-tested.
- [10] Bose hearphones make it easy to talk in noisy places, Dec 2016. URL https://www.engadget.com/2016-12-10-bose-hearphones.html. Accessed: 2021-09-22.
- [11] Dean Takahashi. Nuheara's iqbuds2 max earbuds use ai to personalize a wearer's 'sound-scape', Jan 2020. URL https://venturebeat.com/2020/01/05/nuhearas-iqbuds2-max-hearing-buds-use-ai-to-personalize-a-wearers-soundscape/. Accessed: 2021-09-22.
- [12] Sam Rutherford. Apple's innovative conversation boost feature for the airpods pro is now available in beta, Sept 2021. URL https://gizmodo.com/apples-innovative-conversation-boost-feature-for-the-ai-1847427776. Accessed: 2021-09-22.

- [13] Eric Healy, Sarah Yoho, Yuxuan Wang, and DeLiang Wang. An algorithm to improve speech recognition in noise for hearing-impaired listeners. *The Journal of the Acoustical Society of America*, 134:3029–3038, 2013. doi: 10.1121/1.4820893.
- [14] Zhong-Qiu Wang, Jonathan Le Roux, and John R. Hershey. Alternative objective functions for deep clustering. In 2018 IEEE International Conference on Acoustics, Speech and Signal Processing (ICASSP), pages 686–690, 2018. doi: 10.1109/ICASSP.2018.8462507.
- [15] Y. Isik, Jonathan Le Roux, Zhuo Chen, Shinji Watanabe, and J. Hershey. Single-channel multi-speaker separation using deep clustering. In *INTERSPEECH*, 2016.
- [16] Liwen Zhang, Ziqiang Shi, Jiqing Han, Anyan Shi, and Ding Ma. Furcanext: End-to-end monaural speech separation with dynamic gated dilated temporal convolutional networks. In Yong Man Ro, Wen-Huang Cheng, Junmo Kim, Wei-Ta Chu, Peng Cui, Jung-Woo Choi, Min-Chun Hu, and Wesley De Neve, editors, *MultiMedia Modeling*, pages 653–665, Cham, 2020. Springer International Publishing. ISBN 978-3-030-37731-1.
- [17] Morten Kolbaek, Dong Yu, Zheng-Hua Tan, Jesper Jensen, Morten Kolbaek, Dong Yu, Zheng-Hua Tan, and Jesper Jensen. Multitalker speech separation with utterance-level permutation invariant training of deep recurrent neural networks. *IEEE/ACM Trans. Audio, Speech and Lang. Proc.*, 25(10):1901–1913, October 2017. ISSN 2329-9290. doi: 10.1109/TASLP.2017.2726762.
- [18] Yi Luo and N. Mesgarani. Tasnet: Time-domain audio separation network for real-time, single-channel speech separation. 2018 IEEE International Conference on Acoustics, Speech and Signal Processing (ICASSP), pages 696–700, 2018.
- [19] Neil Zeghidour and David Grangier. Wavesplit: End-to-end speech separation by speaker clustering. *IEEE/ACM Transactions on Audio, Speech, and Language Processing*, 29:2840– 2849, 2021. doi: 10.1109/TASLP.2021.3099291.
- [20] Igor Fedorov, M. Stamenovic, Carl Jensen, Li-Chia Yang, Ari Mandell, Yiming Gan, Matthew Mattina, and P. Whatmough. Tinylstms: Efficient neural speech enhancement for hearing aids. In *INTERSPEECH Conference of the International Speech Communication Association*, 2020.
- [21] Hyeong-Seok Choi, Sungjin Park, Jie Hwan Lee, Hoon Heo, Dongsuk Jeon, and Kyogu Lee. Real-time denoising and dereverberation with tiny recurrent u-net. *ICASSP IEEE International Conference on Acoustics, Speech and Signal Processing*, pages 5789–5793, 2021.
- [22] Ke Tan and Deliang Wang. Towards model compression for deep learning based speech enhancement. *IEEE/ACM Transactions on Audio, Speech, and Language Processing*, 29: 1785–1794, 2021.
- [23] Nils L. Westhausen and Bernd T. Meyer. Dual-Signal Transformation LSTM Network for Real-Time Noise Suppression. In *Proc. Interspeech* 2020, pages 2477–2481, 2020. doi: 10.21437/Interspeech.2020-2631.
- [24] Efthymios Tzinis, Zhepei Wang, and Paris Smaragdis. Sudo rm-rf: Efficient networks for universal audio source separation. In 2020 IEEE 30th International Workshop on Machine Learning for Signal Processing (MLSP), pages 1–6. IEEE, 2020.
- [25] Tensilica hifi dsp family datasheet, 2021. URL https://www.cadence.com/content/dam/cadence-www/global/en\_US/documents/ip/tensilica-processor-ip/hifi-dsps-ds.pdf.
- [26] Allan Skillman and Tomas Edsö. A technical overview of cortex-m55 and ethos-u55: Arm's most capable processors for endpoint ai. In 2020 IEEE Hot Chips 32 Symposium (HCS), pages 1–20, 2020. doi: 10.1109/HCS49909.2020.9220415.
- [27] Bryon Moyer. Making sense of new edge-inference architectures, Mar 2021. URL https://semiengineering.com/making-sense-of-new-edge-inference-architectures/.
- [28] Scott Gray, Alec Radford, and Diederik P. Kingma. Gpu kernels for block-sparse weights. 2017.

- [29] Sharan Narang, Eric Undersander, and G. Diamos. Block-sparse recurrent neural networks. ArXiv. abs/1711.02782, 2017.
- [30] Emmanuel Vincent, Jon Barker, Shinji Watanabe, Jonathan Le Roux, Francesco Nesta, and Marco Matassoni. The second 'chime'speech separation and recognition challenge: Datasets, tasks and baselines. In 2013 IEEE International Conference on Acoustics, Speech and Signal Processing, pages 126–130. IEEE, 2013.
- [31] Hakan Erdogan, John R Hershey, Shinji Watanabe, and Jonathan Le Roux. Phase-sensitive and recognition-boosted speech separation using deep recurrent neural networks. In 2015 IEEE International Conference on Acoustics, Speech and Signal Processing (ICASSP), pages 708–712. IEEE, 2015.
- [32] Scott Wisdom, John R. Hershey, Kevin W. Wilson, Jeremy Thorpe, Michael Chinen, Brian Patton, and Rif A. Saurous. Differentiable consistency constraints for improved deep speech enhancement. *CoRR*, abs/1811.08521, 2018. URL http://arxiv.org/abs/1811.08521.
- [33] Wei Wen, Chunpeng Wu, Yandan Wang, Yiran Chen, and Hai Li. Learning structured sparsity in deep neural networks. In *Proceedings of the 30th International Conference on Neural Information Processing Systems*, NIPS'16, page 2082–2090, Red Hook, NY, USA, 2016. Curran Associates Inc. ISBN 9781510838819.
- [34] Colin Lea, René Vidal, Austin Reiter, and Gregory D. Hager. Temporal convolutional networks: A unified approach to action segmentation. *CoRR*, abs/1608.08242, 2016. URL http://arxiv.org/abs/1608.08242.
- [35] Aäron van den Oord, Sander Dieleman, Heiga Zen, Karen Simonyan, Oriol Vinyals, Alex Graves, Nal Kalchbrenner, Andrew W. Senior, and Koray Kavukcuoglu. Wavenet: A generative model for raw audio. CoRR, abs/1609.03499, 2016. URL http://arxiv.org/abs/1609.03499.
- [36] Ashish Vaswani, Noam Shazeer, Niki Parmar, Jakob Uszkoreit, Llion Jones, Aidan N. Gomez, Lukasz Kaiser, and Illia Polosukhin. Attention is all you need. *CoRR*, abs/1706.03762, 2017. URL http://arxiv.org/abs/1706.03762.
- [37] Sepp Hochreiter and Jürgen Schmidhuber. Long short-term memory. *Neural Comput.*, 9(8): 1735–1780, November 1997. ISSN 0899-7667. doi: 10.1162/neco.1997.9.8.1735.
- [38] E.M. Grimm, R. Van Everdingen, and M. J. L. C. Schöpping. Toward a recommendation for a european standard of peak and lkfs loudness levels. *SMPTE Motion Imaging Journal*, 119(3): 28–34, 2010. doi: 10.5594/J11396.
- [39] Yann Le Cun, John S. Denker, and Sara A. Solla. Optimal brain damage. In *Advances in Neural Information Processing Systems*, pages 598–605. Morgan Kaufmann, 1990.
- [40] Michael C. Mozer and Paul Smolensky. Skeletonization: A technique for trimming the fat from a network via relevance assessment. In *Proceedings of the 1st International Conference on Neural Information Processing Systems*, NIPS'88, page 107–115, Cambridge, MA, USA, 1988. MIT Press.
- [41] Song Han, Huizi Mao, and W. Dally. Deep compression: Compressing deep neural network with pruning, trained quantization and huffman coding. *arXiv: Computer Vision and Pattern Recognition*, 2016.
- [42] Benoit Jacob, S. Kligys, Bo Chen, Menglong Zhu, Matthew Tang, Andrew G. Howard, Hartwig Adam, and Dmitry Kalenichenko. Quantization and training of neural networks for efficient integer-arithmetic-only inference. 2018 IEEE/CVF Conference on Computer Vision and Pattern Recognition, pages 2704–2713, 2018.
- [43] Sharan Narang, G. Diamos, Shubho Sengupta, and Erich Elsen. Exploring sparsity in recurrent neural networks. *ArXiv*, abs/1704.05119, 2017. 95% pruned rnn shows 1.16x 2.8x speedup, 95% pruned gru shows 3.5 to 6.8x speedup.

- [44] Sharan Narang and Greg Diamos. An update to deepbench with a focus on deep learning inference, June 2017. URL https://svail.github.io/DeepBench-update/. 4x speedup for a 90% pruned kernel on nvidia 1080ti.
- [45] Cees H Taal, Richard C Hendriks, Richard Heusdens, and Jesper Jensen. A short-time objective intelligibility measure for time-frequency weighted noisy speech. In 2010 IEEE international conference on acoustics, speech and signal processing, pages 4214–4217. IEEE, 2010.
- [46] Itu-t p. 862: Perceptual evaluation of speech quality (pesq): An objective method for end-to-end speech quality assessment of narrow-band telephone networks and speech codecs., 2001.
- [47] Jonathan Le Roux, Scott Wisdom, Hakan Erdogan, and John R Hershey. Sdr–half-baked or well done? In *ICASSP 2019-2019 IEEE International Conference on Acoustics, Speech and Signal Processing (ICASSP)*, pages 626–630. IEEE, 2019.
- [48] Emmanuel Vincent, Rémi Gribonval, and Cédric Févotte. Performance measurement in blind audio source separation. *IEEE transactions on audio, speech, and language processing*, 14(4): 1462–1469, 2006.

# 6 Appendix

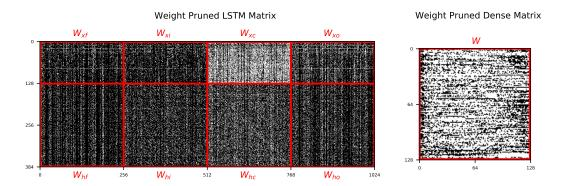


Figure 4: Visualizations of weight sparsity in a  $\sim$ 60% sparse LSTM (left) matrix and a  $\sim$ 40% sparse dense (right) matrix where black pixels indicate weights that are pruned and white pixels indicate weights that remain. We note that the  $W_C$  matrices retain more active nodes than the gate matrices, and the appearance of a distinct diagonal structure in  $W_{hc}$ .

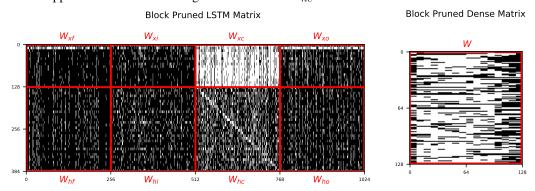


Figure 5: Visualizations of  $1 \times 8$  block sparsity in a ~60% sparse LSTM (*left*) matrix and a ~40% sparse dense (*right*) matrix where black pixels indicate weights that are pruned and white pixels indicate weights that remain. We note that the  $W_C$  matrices retain more active nodes than the gate matrices, and the appearance of a distinct diagonal structure in  $W_{hc}$ , even though in this case the diagonal structure contains a coarse approximation of the identity matrix.

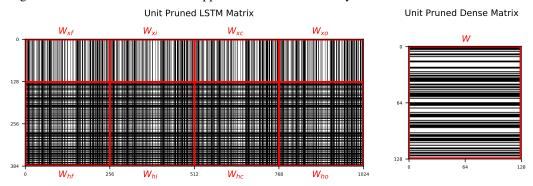


Figure 6: Visualizations of unit sparsity in a  $\sim$ 60% sparse LSTM (left) matrix and a  $\sim$ 50% sparse dense (right) matrix where black pixels indicate weights that are pruned and white pixels indicate weights that remain. We note the uniformity in pruning across LSTM weight matrices  $W_f, W_i, W_C, W_o$  due to the higher level grouping described in Section 3.1.2. We also note the horizontal banding across all  $W_h$  matrices, induced by pruned units feeding back into the recurrent part of the cell.