The effects of draw restrictions on knockout tournaments

László Csató*

Institute for Computer Science and Control (SZTAKI)
Eötvös Loránd Research Network (ELKH)
Laboratory on Engineering and Management Intelligence
Research Group of Operations Research and Decision Systems

Corvinus University of Budapest (BCE) Department of Operations Research and Actuarial Sciences

Budapest, Hungary

29th November 2022

Wir haben diese einfachen Vorstellungen an die Wirklichkeit angeknüpft und so den Weg gezeigt, wie man aus der Wirklichkeit zu jenen einfachen Vorstellungen wieder zurückgelangen und also festen Grund gewinnen kann, damit man nicht genötigt sei, im Räsonnement zu Stützpunkten seine Zuflucht zu nehmen, die selbst in der Luft schweben.

(Carl von Clausewitz: Vom Kriege)

Abstract

The paper analyses how draw constraints influence the outcome of a knockout tournament. The research question is inspired by European club football competitions, where the organiser generally imposes an association constraint in the first round of the knockout phase: teams from the same country cannot be drawn against each other. Its effects are explored in both theoretical and simulation models. An association constraint in the first round(s) is found to increase the likelihood of same nation matchups to approximately the same extent in each subsequent round. If the favourite teams are concentrated in some associations, they will have a higher probability to win the tournament under this policy but the increase is less than linear if it is used in more rounds. Our results might explain the recent introduction of the association constraint for both the knockout round play-offs with 16 teams and the Round of 16 in the UEFA Europa League and UEFA Europa Conference League.

Keywords: draw procedure; knockout tournament; OR in sports; simulation; UEFA

Europe League

MSC class: 62F07, 90-10, 90B90

JEL classification number: C44, C63, Z20

^{*} E-mail: laszlo.csato@sztaki.hu

[&]quot;We have connected these simple ideas with reality, and therefore shown the way by which we may return again from the reality to those simple ideas, and obtain firm ground, and not be forced in reasoning to take refuge on points of support which themselves vanish in the air." (Source: Carl von Clausewitz: On War, Book 6, Chapter 8 [Methods of Resistance]. Translated by Colonel James John Graham, London, N. Trübner, 1873. http://clausewitz.com/readings/OnWar1873/TOC.htm)

1 Introduction

The Operational Research community has recently made a substantial effort to understand the unforeseen and probably unintended consequences of various sports rules and rule changes (Csató, 2021b; Kendall and Lenten, 2017; Lenten and Kendall, 2021; Wright, 2014). The present paper examines how imposing draw constraints affect the outcome of a knockout tournament. Our study is inspired by the club competitions of the Union of European Football Associations (UEFA). In these tournaments, more than one team can participate from certain countries. Therefore, UEFA generally imposes an association constraint both in the group stage and the first round of the subsequent knockout phase, that is, teams from the same country cannot be drawn against each other.

Unfortunately, it remains unknown why UEFA aims to avoid games between teams from the same country (Boczoń and Wilson, 2018, Footnote 33). The organiser likely has an underlying preference to maintain the international character of the competitions in their early stages since this restriction is not applied in later rounds. It is also possible that the matches played by teams from different nations attract more viewers because teams from the same country play against each other in their domestic league, too. While this lack of information on the reality of the decision-making process undertaken by UEFA and on the arguments for the association constraint does not allow for a proper cost-benefit analysis, the restrictions clearly have some potential disadvantages which are worth exploring.

Table 1: The national association of the UEFA Europa League finalists between the 2009/10 and 2020/21 seasons

Season		Association of the
DCasOII	winner	runner-up
2009/10	Spain	England
2010/11	Portugal	Portugal
2011/12	Spain	Spain
2012/13	England	Portugal
2013/14	Spain	Portugal
2014/15	Spain	Ukraine
2015/16	Spain	England
2016/17	England	Netherlands
2017/18	Spain	France
2018/19	England	England
2019/20	Spain	Italy
2020/21	Spain	England

The secondary club football tournament of Europe, the UEFA Europa League, has recently been dominated by English and Spanish teams, see Table 1. Among the 12 winners, three have come from England and eight from Spain (more than 90%), while there have been seven English and nine Spanish finalists out of 24 (two-thirds). A question arises naturally: To what extent does the association constraint contribute to the probability that the winner comes from a country with several representatives?

In addition, as Table 2 reveals, some clashes have taken place between teams from the same association in the rounds without the restriction (Round of 16, quarterfinals, semifinals). This observation inspires the second issue that our study wants to address:

Table 2: Same nation matchups in the UEFA Europa League knockout stage between the 2009/10 and 2020/21 seasons

SeasonRoundAssociation2009/10quarterfinalsSpain2010/11semifinalsPortugal2010/11finalPortugal2011/12semifinalsSpain2011/12finalSpain
2010/11semifinalsPortugal2010/11finalPortugal2011/12semifinalsSpain2011/12finalSpain
2010/11 finalPortugal2011/12 semifinalsSpain2011/12 finalSpain
2011/12 semifinals Spain 2011/12 final Spain
2011/12 final Spain
2012/13 —
2013/14 Round of 16 Italy
2013/14 Round of 16 Spain
2013/14 semifinals Spain
2014/15 Round of 16 Italy
2014/15 Round of 16 Spain
2015/16 Round of 16 England
2015/16 Round of 16 Spain
2015/16 quarterfinals Spain
2016/17 Round of 16 Belgium
2016/17 Round of 16 Germany
2017/18 —
2018/19 quarterfinals Spain
2018/19 final England
2019/20 —
2020/21 —

What is the effect of the association constraint in the Round of 32 on the likelihood of a same nation matching in the subsequent rounds?

Academic researchers have extensively discussed draw constraints in the group stage of sports tournaments. The FIFA World Cup draw has been demonstrated to be unevenly distributed due to geographical restrictions (Jones, 1990; Rathgeber and Rathgeber, 2007; Guyon, 2015). Several papers have made suggestions to create more balanced groups in the FIFA World Cup (Guyon, 2015; Laliena and López, 2019; Cea et al., 2020). Draw constraints can be a powerful tool to avoid matches where a team has misaligned incentives (Csató, 2022c). Guyon (2022a) proposes a novel format for hybrid tournaments consisting of a preliminary group stage followed by a knockout phase and adapts it to the constraints put by the UEFA on the draw.

On the other hand, draw restrictions in knockout tournaments have received far less attention. According to Kiesl (2013) and Klößner and Becker (2013), the mechanism used in the UEFA Champions League Round of 16 draw implies that every result of the draw could not have the same probability. However, the UEFA draw procedure remains close to a constrained-best in terms of fairness (Boczoń and Wilson, 2022).

Our main contributions to the topic can be summarised as follows:

- First in the literature, the effects of using draw constraints in a knockout tournament are investigated in a theoretical model.
- Introducing an association constraint in the first round(s) is documented to

increase the likelihood of same nation matchups to approximately the same extent in each subsequent round.

- We show that, if the favourite teams are concentrated in some national associations, they will have a higher probability to win the tournament in the presence of an association constraint. This is especially important for international tournaments where higher-ranked countries can delegate more teams such as in the competitions organised by the UEFA. However, the increase is *less than linear* if the restriction is imposed in more rounds.
- According to simulations based on empirical data, the UEFA policy of banning the same nation matchups in the first round of the knockout stage (Round of 32) in the UEFA Europa League is a strange compromise between maintaining the international character of the tournament and avoiding the dominance of certain nations. Imposing the association constraint in later rounds is an option worth further consideration.

While some of the above results might seem obvious at first sight, we think the insights written in italics are far from trivial and can be important for tournament design.

The simulation model is based on the format of the UEFA Europa League used between the 2009/10 and 2020/21 seasons, when the knockout phase started with the Round of 32. Currently, the Europa League—and the UEFA Europa Conference League, the third tier European competition launched in the 2021/22 season—contains knockout round play-offs with 16 teams, followed by the Round of 16, quarterfinals, semifinals, and the final. Our last finding says that preventing teams from the same national association to meet against each other only in the Round of 32 can hardly be justified. Since now the association constraint is used in the draw of both the knockout round play-offs and the Round of 16, the results can explain this recent decision of the UEFA.

The paper has some connections to Boczoń and Wilson (2022) who analyse the UEFA Champions League Round of 16 draw in order to quantify how the draw mechanism affects expected assignments and alters expected tournament prizes. A former version of the paper, Boczoń and Wilson (2018) also show in Figure 10 that allowing one same nation pairing in the draw decreases the aggregated number of same nation matchups in the subsequent rounds by about 10%. However, our investigation has important novelties since Boczoń and Wilson (2022) neither attempt to formulate a mathematical model for analysing the effects of restrictions imposed in different rounds nor consider their implications for the probability that the winner comes from a given national association. Therefore, while the choice of UEFA administrators for the draw mechanism is verified by Boczoń and Wilson (2022), the current work sheds much more light on the alternatives to the current structure of draw constraints. To summarise, tournament organisers will definitely not understand the effects of draw restrictions used in knockout tournaments from Boczoń and Wilson (2022)—but they can get insight into this issue from our study.

The remainder of the paper is laid out as follows. Section 2 outlines the design of the UEFA Europa League between the 2009/10 and 2020/21 seasons and presents the draw policies to be compared. A basic mathematical model is provided in Section 3. Section 4 investigates the consequences of the association constraint in 12 recent Europa League seasons via simulations. In particular, the methodology is detailed in Section 4.1 and the results are discussed in Section 4.2. Section 5 provides concluding remarks and some directions for future research.

2 The rules of the UEFA Europa League

Between the 2009/10 and 2020/21 seasons, the group stage of the UEFA Europa League has consisted of 12 groups with four teams each. The top two from each group—altogether 24 clubs—have qualified for the knockout stage, where eight third-placed teams from the UEFA Champions League (the most prestigious club football tournament of the continent) group stage have joined them. In this period, the design of the knockout phase has not changed. The Round of 32 pairings have been determined by a draw according to the following constraints (UEFA, 2020b, Article 17):

- The 12 Europa League group winners and the four best third-placed teams from the Champions League group stage are drawn against the 12 Europa League group runners-up and the remaining four third-placed teams from the Champions League group stage;
- Clubs from the same national association cannot play against each other;
- The winners and runners-up of the same Europa League group cannot play against each other.

In the Round of 32 draw, the group constraint can hardly be debated; repeated matchups are worth avoiding as they are probably less interesting for the spectators. The association constraint might be explained by a similar argument because these teams play against each other in their domestic leagues, too. But the knockout phase of the parallel UEFA Champions League starts with the Round of 16, where both the group and association constraints are in use. Hence, the association constraint would be reasonable to require in the Europa League Round of 16 draw.

To understand the effects of the association constraint, three alternatives to draw a knockout tournament with 32 teams are considered:

- $Method \emptyset$: there are no restrictions in the draw due to the associations of the teams.
- Method 32: two teams from the same association cannot be drawn against each other in the Round of 32.
- Method 16: two teams from the same association can be drawn against each other neither in the Round of 32 nor in the Round of 16.

The three options will be evaluated first in a simple mathematical model, followed by a simulation based on the historical results of the UEFA Europa League.

Even though the Europa League is a less prestigious competition compared to the UEFA Champions League, we think it provides a better starting point to study the role of draw restrictions because a knockout tournament with 32 teams offers more opportunities to use an association constraint. In particular, the rules of the Champions League allow since the 2015/16 season (UEFA, 2015, Article 3.08) that five teams from the same country play in the quarterfinals, the second round of the knockout phase, when the association constraint cannot be satisfied. Furthermore, even if a valid assignment exists under the association constraint, this restriction may severely reduce the number of feasible pairings. For example, three English and three Spanish teams played in the quarterfinals of the

2021/22 Champions League, hence, the association constraint would have reduced the number of solutions by 60% from $7 \times 5 \times 3 = 105$ to 42.²

3 A basis mathematical model

Some consequences of the draw constraints can be uncovered in a simple probabilistic framework. Assume that there are two teams from the same country W in a knockout tournament with 32 teams, each of them having a probability of w to advance against any of the remaining 30 teams. Inspired by Section 1, two measures will be analysed:

- The probability that the two teams from country W play against each other;
- The probability that the winner comes from country W.

Thus, it is sufficient to distinguish only two types of teams, teams from country W and teams from outside W. Consequently, the winning probabilities against the same type are irrelevant with respect to both metrics.

While using a uniform w for both teams of country W is a simplification, we can capture with it an important aspect of the problem without the need of investigating a complex interaction of several variables. Note that introducing different probabilities w_1 and w_2 for winning against the remaining 30 teams implies three types of teams. Hence, the outcome of a match between the two teams from country W should be a third parameter, or it should be modelled as a function of w_1 and w_2 , which can be controversial. Furthermore, it will be seen in Section 4 that the results of the simulation analysis reinforce those of the mathematical model, and might justify the assumption of a unique probability w. Finally, analytical findings seem to be difficult to derive even under this restrictive condition if there are three or more teams from country W as the number of their possible pairings to be accounted for increases rapidly.

Consider Method \emptyset . The probability of a same nation matching in the Round of 32 is:

$$P_{32}^{(\emptyset)} = \frac{1}{31}.$$

In the Round of 16, it is:

$$P_{16}^{(\emptyset)} = \left(1 - P_{32}^{(\emptyset)}\right) \cdot \frac{1}{15} \cdot w^2 = \frac{30}{31} \cdot \frac{1}{15} \cdot w^2.$$

In the quarterfinals, it is:

$$P_8^{(\emptyset)} = \frac{30}{31} \cdot \frac{14}{15} \cdot \frac{1}{7} \cdot w^4.$$

In the semifinals, it is:

$$P_4^{(\emptyset)} = \frac{30}{31} \cdot \frac{14}{15} \cdot \frac{6}{7} \cdot \frac{1}{3} \cdot w^6.$$

In the final, it is:

$$P_2^{(\emptyset)} = \frac{30}{31} \cdot \frac{14}{15} \cdot \frac{6}{7} \cdot \frac{2}{3} \cdot w^8.$$

² The number of cases when two English teams play against each other is $3 \times 5 \times 3 = 45$ as they come from a set of three teams and the remaining six teams should be matched. Analogously, there are 45 cases when two Spanish teams are paired. The sum is 90, however, $3 \times 3 \times 3 = 27$ among them contain matches between both English and Spanish teams. Thus, the number of valid assignments is $105 - 2 \times 45 + 27 = 42$.

Consider Method 32. The probability of a same nation matchup in the Round of 32 is $P_{32}^{(32)} = 0$. In the Round of 16, it is:

$$P_{16}^{(32)} = \frac{1}{15} \cdot w^2.$$

In the quarterfinals, it is:

$$P_8^{(32)} = \frac{14}{15} \cdot \frac{1}{7} \cdot w^4.$$

In the semifinals, it is:

$$P_4^{(32)} = \frac{14}{15} \cdot \frac{6}{7} \cdot \frac{1}{3} \cdot w^6.$$

In the final, it is:

$$P_2^{(32)} = \frac{14}{15} \cdot \frac{6}{7} \cdot \frac{2}{3} \cdot w^8.$$

Consider Method 16. The probability of a same nation matchup in the Round of 32 is $P_{32}^{(16)} = 0$. In the Round of 16, it is $P_{16}^3 = 0$, too. In the quarterfinals, it is:

$$P_8^{(16)} = \frac{1}{7} \cdot w^4.$$

In the semifinals, it is:

$$P_4^{(16)} = \frac{6}{7} \cdot \frac{1}{3} \cdot w^6.$$

In the final, it is:

$$P_2^{(16)} = \frac{6}{7} \cdot \frac{2}{3} \cdot w^8.$$

Now we turn to the second issue. Consider Method \emptyset . A team from country W can win the tournament in two ways. First, the two teams from country W might play a match against each other, hence the probability that one of them will be the final winner is:

$$P_{32}^{(\emptyset)} \cdot w^4 + P_{16}^{(\emptyset)} \cdot w^3 + P_8^{(\emptyset)} \cdot w^2 + P_4^{(\emptyset)} \cdot w + P_2^{(\emptyset)}.$$

Second, the other team from country W might be eliminated before it plays against the winner, which has the following probability:

$$2w^{5} \cdot \left[\frac{30}{31} \left(1 - w \right) + \frac{30}{31} \cdot \frac{14}{15} w \left(1 - w \right) + \frac{30}{31} \cdot \frac{14}{15} \cdot \frac{6}{7} w^{2} \left(1 - w \right) + \frac{30}{31} \cdot \frac{14}{15} \cdot \frac{6}{7} \cdot \frac{2}{3} w^{3} \left(1 - w \right) \right].$$

The sum of the two terms provides the chance that the winner comes from association W. Consider Method 32. The following formula gives the probability that the winner is from association W and plays against the other team from its association:

$$P_{32}^{(32)} \cdot w^4 + P_{16}^{(32)} \cdot w^3 + P_8^{(32)} \cdot w^2 + P_4^{(32)} \cdot w + P_2^{(32)}$$

Analogously, the probability that the winner comes from association W and does not play against the other team from its association in the tournament is:

$$2w^{5} \cdot \left[(1-w) + \frac{14}{15}w(1-w) + \frac{14}{15} \cdot \frac{6}{7}w^{2}(1-w) + \frac{14}{15} \cdot \frac{6}{7} \cdot \frac{2}{3}w^{3}(1-w) \right].$$

Consider Method 16. The following formula gives the probability that the winner is from association W and plays against the other team from its association:

$$P_{32}^{(16)} \cdot w^4 + P_{16}^{(16)} \cdot w^3 + P_8^{(16)} \cdot w^2 + P_4^{(16)} \cdot w + P_2^{(16)}$$
.

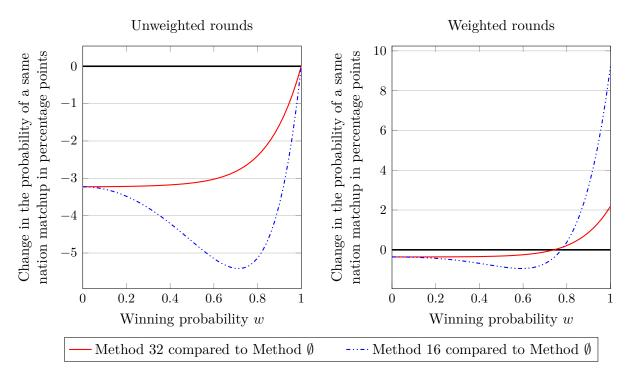


Figure 1: The effect of draw restrictions on the probability of a match between two teams from the same national association, analytical model

Similarly, the probability that the winner comes from association W and does not play against the other team from its association in the tournament is:

$$2w^{5} \cdot \left[(1-w) + w(1-w) + \frac{6}{7}w^{2}(1-w) + \frac{6}{7} \cdot \frac{2}{3}w^{3}(1-w) \right].$$

These calculations can be easily generalised to a knockout tournament with 2^k teams. If the association constraint holds only in the Round of 32 (Method 32), the probability that the two teams from country W meet against each other is multiplied by the same factor in any subsequent rounds since $P_{16}^{(32)}/P_{16}^{(\emptyset)} = P_8^{(32)}/P_8^{(\emptyset)} = P_4^{(32)}/P_4^{(\emptyset)} = P_2^{(32)}/P_2^{(\emptyset)} = 31/30$. Analogously, if the association constraint holds in both the Round of 32 and the Round of 16 (Method 16), the probability of such a clash is multiplied by the same factor in any subsequent rounds since $P_{16}^{(16)}/P_{16}^{(\emptyset)} = P_8^{(16)}/P_8^{(\emptyset)} = P_4^{(16)}/P_4^{(\emptyset)} = P_2^{(16)}/P_2^{(\emptyset)} = 31/30 \cdot 15/14$. However, the sums of these probabilities are naturally not linear functions of each other because they depend on the winning probability w.

According to the left panel of Figure 1, Method 32 is able to reduce the probability of a same nation matchup by at most 1/31 (≈ 3.23 percentage points), which is the chance that the two teams from country W are paired in the Round of 32 in the absence of the draw constraint (Method \emptyset). On the other hand, Method 16 becomes the most effective when the winning probability is around 0.7, that is, association W is relatively strong. The explanation is obvious: prohibiting a particular match in the Round of 16 can be useful if the two teams reach this stage with a substantial probability. The chart suggests a theoretical result, too.

Proposition 3.1. The probability that the two teams from country W play against each other during the whole tournament is not increased by the draw restrictions.

Proof. For Method 32,

$$\begin{split} P_{32}^{(\emptyset)} + P_{16}^{(\emptyset)} + P_{8}^{(\emptyset)} + P_{4}^{(\emptyset)} + P_{2}^{(\emptyset)} &= \frac{1}{31} + \frac{30}{31} \cdot \left(P_{16}^{(32)} + P_{8}^{(32)} + P_{4}^{(32)} + P_{2}^{(32)} \right) \geq \\ &\geq P_{16}^{(32)} + P_{8}^{(32)} + P_{4}^{(32)} + P_{2}^{(32)} \end{split}$$

because the latter sum is a probability, hence it cannot be greater than one.

The calculation for Method 16 is also elementary and left to the reader.

The association constraint aims to prevent same nation matchups, probably because a match between the two teams from the same country W decreases attention and diversity. However, these costs for a match between the two teams from the same country W are not necessarily uniform, and they can be higher in a later round of the tournament where fewer matches are played. For this purpose, a weighted cost is computed with the weights derived from the 2019/20 UEFA club competitions revenue distribution system (UEFA, 2019). Qualification for the knockout stage of the Europa League is awarded by the following amounts: (a) 0.5 million Euros for the Round of 32; (b) 1.1 million Euros for the Round of 16; (c) 1.5 million Euros for the quarterfinals; (d) 2.4 million Euros for the semifinals; and (e) 4.5 million Euros for the final. Since the prize money provides the weights, the weighted cost of a same nation matchup under Method \emptyset is:

$$\frac{0.5P_{32}^{(\emptyset)} + 1.1P_{16}^{(\emptyset)} + 1.5P_{8}^{(\emptyset)} + 2.4P_{4}^{(\emptyset)} + 4.5P_{2}^{(\emptyset)}}{0.5 + 1.1 + 1.5 + 2.4 + 4.5}.$$

This value serves mainly for comparative purposes; its maximum is less than one as the two dominating teams do not necessarily meet in the final even if w = 1.

The right panel of Figure 1 shows the effects of restrictions on the weighted cost of a match between the two teams from country W. While Methods 32 and 16 are better than Method \emptyset if w does not exceed 0.75, the prohibition of such a clash in the first round(s) becomes detrimental in the case of strong teams.

Turning to the second question of our study, Figure 2 reveals how the impact of the draw constraint depends on the winning probability w with respect to the likelihood that the winner of the tournament comes from country W. Obviously, if the teams of this association are weak (w < 0.5), both Methods 32 and 16 are unfavourable for them as they cannot play against each other at the beginning of the tournament. On the other hand, the effects are more serious—although still moderated in absolute terms—when they often defeat any other team. Again, the result is intuitive; banning a match between the strong teams helps them to win the tournament. It is also worth noting that imposing the constraint in the first two rounds rather than only in the first round is far from doubling the effect.

To summarise, the abstract mathematical model conveys two important messages:

- If draw constraints apply in the first round(s), the probability of a clash between the two teams from the same association is multiplied by the same factor in each subsequent round.
- If the association with two teams is relatively strong, imposing an association constraint favours its teams. On the other hand, excluding same nation matchups in the first two rounds is substantially less than doubling the effect of using this restriction only in the first round.

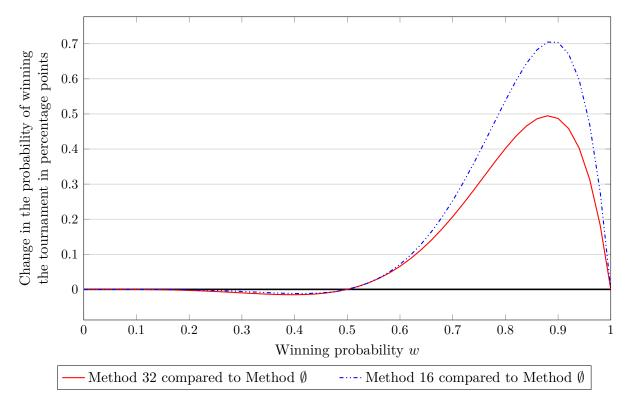


Figure 2: The effect of draw restrictions on the probability that a team from the association with two teams wins the tournament, analytical model

The second observation is especially relevant because the winning probability w is more likely to be above 0.5 in the real world. The reason is that the teams qualifying for similar knockout tournaments are not chosen randomly, countries with better teams usually get more places in the group stage and their clubs also have a higher probability to qualify for the knockout stage.

4 Simulation results

In the following, the effects of the association constraint in the UEFA Europa League will be quantified. As Section 3 has demonstrated, an exact mathematical computation remains impossible due to the complex interactions between the constraints for different national associations. Therefore, the research questions will be addressed via Monte Carlo simulations, a standard approach in the analysis of tournament designs (Scarf et al., 2009; Goossens et al., 2012; Lasek and Gagolewski, 2018; Csató, 2021a). To that end, the draw procedure should be replicated and it needs to be determined which team advances to the next stage from a given match. We will also try to connect the results of the simulations to the analytical findings.

4.1 Methodology

If there are some draw constraints, it is a non-trivial problem to pair the competitors since a valid matching should be obtained. UEFA has followed its usual procedure (Boczoń and Wilson, 2022; Guyon, 2014; Kiesl, 2013; Klößner and Becker, 2013) in the Europa League Round of 32 draw between the 2009/10 and the 2020/21 seasons. In particular, the 16

unseeded teams (12 Europa League group runners-up and four lower-ranked third-placed teams from the Champions League) are drawn randomly from an urn. For each team, the set of possible opponents is established by a computer program in order to avoid any dead-end, a situation when the remaining teams cannot be paired. Then a club is drawn randomly from this set of possible opponents, and the pair of the two drawn teams is added to the matching. The video of the 2020/21 UEFA Europa League Round of 32 draw is available at https://www.uefa.com/uefaeuropaleague/draws/2021/2001241/.

Example 1. Assume that there are four seeded teams T1-T4 and four unseeded teams T5-T8 still to be drawn under the following constraints:

- Certain pairs of clubs have played in the same group, hence they cannot be drawn against each other (T1-T5, T2-T6, T3-T7, T4-T8);
- Some clubs are from the same national association: teams $\{T2, T5\}$ from country A and teams $\{T1, T4, T6\}$ from country B.

First, T5 is drawn. It has two possible opponents, T3 and T4, because T1 is excluded by the group constraint and T2 is excluded by the association constraint. However, if T5 plays against T3, there remains no feasible assignment for T6 (T2 is prohibited by the group constraint, whereas T1 and T4 are excluded by the association constraint). Hence, T5 should be drawn against T4 since a draw condition is anticipated to apply. Second, T6 is drawn and paired with T3. Finally, there are two group winners and two group runners-up without any restriction, thus the opponent of T7 will be either T1 (implying a match between T8 and T2) or T2 (implying a match between T8 and T1).

According to Example 1, the draw in the Round of 32 is more complicated than it might seem at first glance. For instance, the conditions affecting the clubs still to be drawn should be taken into account, and the cardinality of the set of teams against which an unseeded team is allowed to play is not necessarily decreasing.

Our simulation is based on the UEFA mechanism above if there exists any draw restriction, that is, in the Round of 32 under Method 32, as well as in the Round of 32 and in the Round of 16 under Method 16. In all other rounds, a random matching is picked up due to the absence of draw constraints.

The UEFA emergency panel ruled on 17 July 2014 that Ukrainian and Russian clubs could not be drawn against each other due to the political unrest between the countries. This constraint is never taken into account in our study.

Regarding the likelihood of advancing, we use separate assumptions for the two issues addressed:

- Same nation matchup: the probability of winning depends on the past performance of the club. Four cases are distinguished according to the rules of the Round of 32 draw (Europa League group winner, Europa League runner-up, seeded Champions League third-placed team, unseeded Champions League third-placed team).
- The winner comes from a particular country: the probability of winning depends on the national association of the club. Three cases are distinguished as suggested by Table 1 (English clubs, Spanish clubs, clubs from all other countries).

In both cases, the winning probability is determined by historical data from the 12 Europa League seasons organised between 2009/10 and 2020/21. They are presented in

Table 3: Winning probabilities in the UEFA Europa League knockout stage between the 2009/10 and 2020/21 seasons

(a) By type of the qualification

Team 1	Team 2	Winning probability of Team 1
EL group winner	EL group runner-up	$85/139 \approx 0.612$
EL group winner	CL seeded	$22/43 \approx 0.512$
EL group winner	CL unseeded	$30/59 \approx 0.508$
EL group runner-up	CL seeded	$14/53 \approx 0.264$
EL group runner-up	CL unseeded	$5/11 \approx 0.455$
CL seeded	CL unseeded	11/16 = 0.6875

Abbreviations: EL group winner = UEFA Europa League group winner;

(b) By national association

Team 1	Team 2	Winning probability of Team 1
English	Spanish	$6/16 \approx 0.375$
English	Other	$50/67 \approx 0.746$
Spanish	Other	$58/73 \approx 0.795$

Table 3. For example, Europa League group winners have played 139 matches against Europa League group runners-up, and the former team has won 85 times (Table 3.a). Analogously, there have been 67 clashes between clubs from England and all other nations except for Spain, among which 50 have been won by the English club (Table 3.b). Interestingly, the data align with the assumption of strong stochastic transitivity of the pairwise winning probability matrix, that is, if a team x is stronger than another team y, then x defeats any third team with a higher probability than y. This property is often used in the probabilistic analysis of knockout tournaments (Arlegi, 2022; Arlegi and Dimitrov, 2020; Hwang, 1982; Horen and Riezman, 1985; Schwenk, 2000). If the two clubs have the same type, the probability of winning is assumed to be 0.5.

The effect of the association constraint depends on the identity of the participants. Table 4 details the association constraints in each season. Note that at least two Spanish teams have qualified for the Round of 32 every year, while the association constraint for England and Germany have not influenced the tournament in one season only, respectively. Therefore, all simulations are run separately for the 12 seasons with 10 million iterations.

4.2 Assessing the implications of the association constraint

In the following, the numerical results of the simulations will be presented. They always indicate *relative* changes; for instance, if the probability of a particular event under Method \emptyset is 40%, which is changed by 5% under Method 32, then the corresponding probability of this event under Method 32 is 42%.

Figure 3 shows how the association constraint influences the frequency of a match played by clubs from the same country. The UEFA policy has increased the probability of

EL group runner-up = UEFA Europa League group runner-up;

CL seeded = higher-ranked third-placed team from the UEFA Champions League group stage;

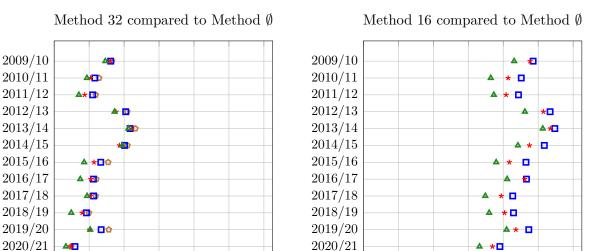
CL unseeded = lower-ranked third-placed team from the UEFA Champions League group stage.

Table 4: National associations with more than one club in the UEFA Europa League knockout stage by season

	2009/10	2010/11	2011/12	2012/13	2013/14	2014/15	2015/16	2016/17	2017/18	2018/19	2019/20	2020/21
AUT										1 1 0 0	1 0 1 0	0 1 0 1
BEL	1 1 0 1		3 0 0 0			1 0 0 1		1 2 0 0		1 0 0 1	1 0 0 1	0 1 1 0
CZE				1 1 0 0	0 1 0 1					0 1 0 1		
ENG	0 2 0 1	2 0 0 0	0 1 2 0	1 2 1 0	1 1 0 0	1 1 0 1	2 0 1 0	0 1 1 0		2 0 0 0	2 1 0 0	3 0 1 0
FRA	0 1 1 0	1 1 0 0					0 0 0 0	1 0 1 0	0 3 0 0			
GER	1 2 1 0	2 0 0 0	1 1 0 0	1 3 0 0		1 1 0 0	1 2 1 0	1 0 0 1	0 0 1 1	2 0 0 0	0 2 0 1	2 0 0 0
GRE		0 2 0 0	1 0 1 0					0 2 0 0				
ITA	1 0 1 0		0 2 0 0	1 2 0 0	1 1 1 1	3 1 0 1	2 1 0 0	2 0 0 0	3 0 0 1	0 1 2 0	0 1 1 0	3 0 0 0
NED	1 2 0 0	1 0 2 0	2 1 0 1		1 0 0 1	1 1 0 1		1 1 0 0			0 1 1 0	1 0 1 0
POL			0 2 0 0									
POR	2 0 0 0	2 0 1 1	1 1 0 1		0 0 1 1		1 1 1 0		1 0 1 0	0 1 1 0	2 1 1 0	0 2 0 0
ROU				1 0 1 0								
RUS		2 0 1 1	0 2 0 0	1 1 0 1	1 1 0 0	1 0 1 0	2 0 0 0	1 1 0 1	2 0 1 1	1 1 0 0		
SCO											1 1 0 0	
SRB									0 2 0 0			
ESP	1 2 0 1	1 1 0 0	2 0 1 0	0 2 0 0	2 1 0 0	0 2 1 0	1 1 0 2	0 3 0 0	2 1 1 0	3 0 1 0	2 1 0 0	1 2 0 0
SUI		0 1 0 1										
TUR	2 0 0 0		1 0 0 1			1 1 0 0	1 1 0 1	2 0 1 0		0 1 0 1		
UKR		1 1 0 0		2 0 0 1	0 3 1 0	1 1 0 0				1 0 0 1		0 0 1 1

Abbreviations: AUT = Austria; BEL = Belgium; CZE = Czech Republic; ENG = England; FRA = France; GER = Germany; GRE = Greece; ITA = Italy; NED = Netherlands; POL = Poland; POR = Portugal; ROU = Romania, RUS = Russia; SCO = Scotland; SRB = Serbia; ESP = Spain; SUI = Switzerland; TUR = Turkey; UKR = Ukraine.

third-placed teams from the Champions League group stage, and ℓ the number of unseeded third-placed teams from the Champions League group stage. The Note: In any tuple $i|j|k|\ell$, i indicates the number of Europa League group winners, j the number of Europa League runners-up, k the number of seeded total number of exclusions generated by an association in the Round of 32 draw equals $(i+k) \times (j+\ell)$.



Average

0

*Semifinals

A * 🗖

10

12

8

Relative increase in %

▲Final

Figure 3: The effect of draw restrictions on the probability of a match between two teams from the same national association, UEFA Europa League by season, winning probabilities derived from empirical data

Quarterfinals

10

Relative increase in %

◦Round of 16

12

Average

0

۵₩۵

2

such a clash in each round of the Europa League other than the Round of 32 by about 2-3% and at most 5% in the period considered. Remarkably, the changes are mostly driven by the distribution of the teams between the national associations in the given season, that is, they almost coincide for the Round of 16, quarterfinals, semifinals, and the final, which reinforces the finding from the basic mathematical model. This observation remains valid if the association constraint is introduced in the Round of 16, too, when the probability of same nation matchups grows by at least 6% but not more than 12% in every subsequent round.

Imposing the association constraint raises the likelihood of a game played by two teams from the same country in all subsequent rounds. Thus, Figure 4 plots the cumulated impact both in the unweighted and weighted settings; in the latter case, a match at the end of the tournament is punished more strongly, similar to Section 3. Although UEFA has reduced the probability of such an unwanted matchup by at most 60%, the average gain is only 20% and the decrease always remains below 30% if the rounds of these clashes are taken into account. On the other hand, extending the association constraint to the Round of 16 would have cut the chance of a same nation matchup by at least 60% in the unweighted, and by more than 30% even in the weighted scenario such that the expected reduction is about 45% even in the latter case. Shortly, the effectiveness of Method 16 in the worst case almost coincides with the effectiveness of Method 32 in the best case.

The introduction of the association constraint may contribute to the dominance of countries with outstanding teams. According to Table 3, Spanish clubs progress against any non-English team with a probability of 80%, which explains their excellent performance in the Europa League (see Table 1). As Figure 5 presents, the UEFA rule has only marginally increased the already high winning probability of Spanish teams, which has been above 40% in each season. Nonetheless, other teams have lost each year because of prohibited clashes

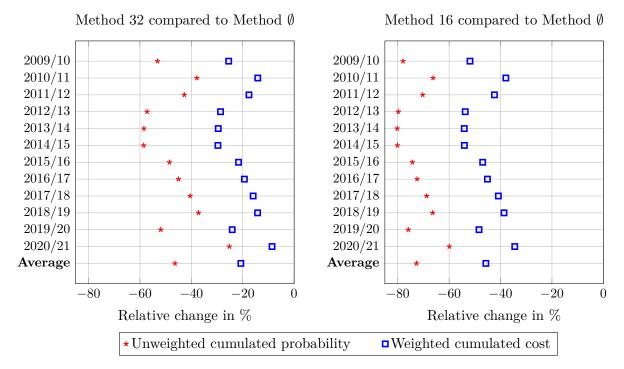


Figure 4: The effect of draw restrictions on the cumulated probability of a match between two teams from the same national association, UEFA Europa League by season, winning probabilities derived from empirical data

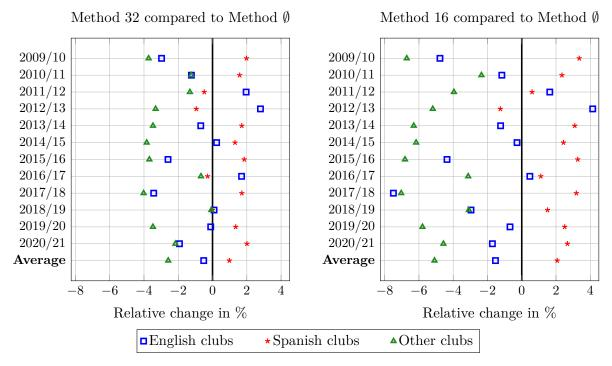


Figure 5: The effect of draw restrictions on the probability that clubs from some national associations win the tournament, UEFA Europa League by season, winning probabilities derived from empirical data

in the Round of 32. Imposing the association constraint in the Round of 16 (Method 16), too, would have decreased further the chances of teams outside England and Spain, but the effects seem to remain at a tolerable level. The simulation reinforces our result

obtained from the mathematical model, namely, the association constraint favours the teams of relatively strong countries with respect to their winning probabilities. However, the increase is less than linear if the restriction is imposed in more rounds.

Consequently, the rules of the draw in the UEFA Europa League knockout stage can hardly be justified: requiring the association constraint only in the Round of 32 is a strange compromise between avoiding same nation matchups and the dominance of English and Spanish clubs. Banning such clashes in the Round of 16 would have significantly reduced the likelihood of a match played by clubs from the same country at a moderate price (although this is mostly paid by the clubs outside England and Spain). UEFA is encouraged to investigate the issue more deeply and consider applying the association constraint in later rounds.

5 Conclusions

Inspired by the recent seasons of the UEFA Europa League, the present paper has attempted to uncover some consequences of applying draw constraints in a knockout tournament. First, we have formulated a simple mathematical model to understand how such a restriction can affect the probability of a match played by two teams from the same country, as well as the likelihood that the winner comes from a particular country. After that, the role of the association constraint has been analysed via Monte Carlo simulations based on historical results of the Europa League.

The main findings of the study can be summarised in the following way:

- Imposing the association constraint in the Round of 32 draw has increased the chance of a same nation matchup by about 2-3% and at most by 5% in any subsequent round. Extending the restriction to the Round of 16 draw would have led to a rise of 6–12%.
- Imposing the association constraint in the Round of 32 draw has reduced the probability of such an unwanted matchup by at most 60%, but the average gain is only about 20% and never more than 30% if the higher cost of a match played in a later round is taken into account. Extending the restriction to the Round of 16 draw would have led to a decrease of at least 60% with an average decline of 45% in the weighted setting. The effectiveness of Method 16 in the worst case almost coincides with the effectiveness of Method 32 in the best case.
- The association constraint used in the Round of 32 draw has increased the likelihood that a Spanish club wins the Europa League in most seasons, with a mean of 1% in relative terms. The winning probability of teams outside England and Spain has declined by at most 4%. Extending the restriction to the Round of 16 draw would have doubled these relative changes.

The results are in line with the implications of the mathematical model, that is, a draw constraint applied in a given round of a knockout tournament increases the probability of same nation matchups to approximately the same degree in each subsequent round, and it supports the teams of the strongest associations.

Consequently, the international character of the Europa League could have been improved further by prohibiting matches between teams from the same country even in the Round of 16 draw.

With the start of a new competition called UEFA Europa Conference League—the third tier of European club football—from the 2021/22 season, the Europa League has also been reformed to contain knockout round play-offs with 16 teams (contested by the eight group runners-up and the eight third-placed teams from the Champions League group stage) and a knockout stage starting with the Round of 16 (contested by the eight group winners and the eight winners of the play-offs). Analogously, the Europa Conference League group stage is followed by knockout round play-offs with 16 teams (contested by the eight group runners-up and the eight third-placed teams from the Europa League group stage) and a knockout stage starting with the Round of 16 (contested by the eight group winners and the eight winners of the play-offs). Since there exists an association constraint in both the Europa League (UEFA, 2021b, Articles 17 and 18) and the Europe Conference League (UEFA, 2021a, Articles 17 and 18) draws of the knockout round play-offs and the Round of 16, UEFA has essentially implemented our recommendation above.

There are several ways to continue our research. Even though the complex interactions between competitors from many countries are difficult to handle with analytical tools, the mathematical results might be developed. The simulation model can be refined with respect to the winning probabilities. Finally, this study has ignored the problem that the restrictions make the draw unevenly distributed, which is unfair (Klößner and Becker, 2013). However, these distortions can be mitigated only by slacking the constraints (Boczoń and Wilson, 2022).

Last but not least, it remains to be seen how the conclusions of our work can be exported to other tournaments. UEFA uses the same association constraint in the Champions League Round of 16 draw. However, this restriction is more effective in the Champions League compared to the Europa League as clubs from the top European leagues dominate the knockout stage of the former tournament to a higher degree and these national associations have usually more teams playing in the Champions League. As an illustration, consider the 2022/23 Champions League Round of 16 draw, where Bayern Munich was the only German group winner and Liverpool was the only English runner-up. Due to the presence of three English group winners and three German runners-up, the association constraint more than doubled the probability of a match between Bayern Munich and Liverpool from $1/7 \approx 14.29\%$ to 37.12% (Guyon, 2022b). Therefore, the effects of the association constraint are probably substantially higher in the Champions League. Hence, as we have argued at the end of Section 2, imposing the association constraint in the quarterfinals of the Champions League cannot be recommended.

Regarding different draw restrictions, we do not know that constraints other than prohibited clashes are used in knockout contests. Nonetheless, this possibility cannot be excluded since the draws of tournaments with round-robin groups sometimes contain further restrictions: at most two European nations can play in a FIFA World Cup group (Csató, 2022b; FIFA, 2022; Guyon, 2015), and the criteria used in the draw of the European Qualifiers for the 2022 FIFA World Cup (Csató, 2022a,c; UEFA, 2020a) are even more complex. In our opinion, it would be hazardous to estimate the effects of these constraints on the basis of the computations above; but the presented results can persuade the decision-makers to allocate resources to build a customised simulation model for this purpose.

Acknowledgements

This paper could not have been written without my father (also called $L\acute{a}szl\acute{o}$ $Csat\acute{o}$), who has primarily coded the simulations in Python.

Dóra Gréta Petróczy and six anonymous reviewers provided valuable comments and suggestions on earlier drafts.

We are indebted to the Wikipedia community for summarising important details of the sports competitions discussed in the paper.

References

- Arlegi, R. (2022). How can an elimination tournament favor a weaker player? *International Transactions in Operational Research*, 29(4):2250–2262.
- Arlegi, R. and Dimitrov, D. (2020). Fair elimination-type competitions. *European Journal of Operational Research*, 287(2):528–535.
- Boczoń, M. and Wilson, A. J. (2018). Goals, constraints, and public assignment: A field study of the UEFA Champions League. Technical Report 18/016, University of Pittsburgh, Kenneth P. Dietrich School of Arts and Sciences, Department of Economics. https://www.econ.pitt.edu/sites/default/files/working_papers/Working%20Paper.18.16.pdf.
- Boczoń, M. and Wilson, A. J. (2022). Goals, constraints, and transparently fair assignments: A field study of randomization design in the UEFA Champions League. *Management Science*, in press. DOI: 10.1287/mnsc.2022.4528.
- Cea, S., Durán, G., Guajardo, M., Sauré, D., Siebert, J., and Zamorano, G. (2020). An analytics approach to the FIFA ranking procedure and the World Cup final draw. *Annals of Operations Research*, 286(1-2):119–146.
- Csató, L. (2021a). A simulation comparison of tournament designs for the World Men's Handball Championships. *International Transactions in Operational Research*, 28(5):2377–2401.
- Csató, L. (2021b). Tournament Design: How Operations Research Can Improve Sports Rules. Palgrave Pivots in Sports Economics. Palgrave Macmillan, Cham, Switzerland.
- Csató, L. (2022a). Fairer group draw for sports tournaments with restrictions. Manuscript. DOI: 10.48550/arXiv.2109.13785.
- Csató, L. (2022b). Group draw with unknown qualified teams: A lesson from 2022 FIFA World Cup. *International Journal of Sports Science & Coaching*, in press. DOI: 10.1177/17479541221108799.
- Csató, L. (2022c). Quantifying incentive (in)compatibility: A case study from sports. European Journal of Operational Research, 302(2):717–726.
- FIFA (2022). Draw procedures. FIFA World Cup Qatar 2022TM. https://digitalhub.fifa.com/m/2ef762dcf5f577c6/original/Portrait-Master-Template.pdf.

- Goossens, D. R., Beliën, J., and Spieksma, F. C. R. (2012). Comparing league formats with respect to match importance in Belgian football. *Annals of Operations Research*, 194(1):223–240.
- Guyon, J. (2014). A Better Way to Rank Soccer Teams in a Fairer World Cup. The New York Times. 13 June. https://www.nytimes.com/2014/06/14/upshot/abetter-way-to-rank-soccer-teams-in-a-fairer-world-cup.html.
- Guyon, J. (2015). Rethinking the FIFA World CupTM final draw. *Journal of Quantitative Analysis in Sports*, 11(3):169–182.
- Guyon, J. (2022a). "Choose your opponent": A new knockout design for hybrid tournaments. *Journal of Sports Analytics*, 8(1):9–29.
- Guyon, J. (2022b). Ligue des champions: le Bayern Munich, adversaire le plus probable du PSG en huitièmes de finale. Le Monde. 7 November. https://www.lemonde.fr/sport/article/2022/11/07/ligue-des-champions-le-bayern-munich-adversaire-le-plus-probable-du-psg-en-huitiemes-definale 6148779 3242.html.
- Horen, J. and Riezman, R. (1985). Comparing draws for single elimination tournaments. *Operations Research*, 33(2):249–262.
- Hwang, F. K. (1982). New concepts in seeding knockout tournaments. *The American Mathematical Monthly*, 89(4):235–239.
- Jones, M. C. (1990). The World Cup draw's flaws. The Mathematical Gazette, 74(470):335–338.
- Kendall, G. and Lenten, L. J. A. (2017). When sports rules go awry. European Journal of Operational Research, 257(2):377–394.
- Kiesl, H. (2013). Match me if you can. Mathematische Gedanken zur Champions-League-Achtelfinalauslosung. *Mitteilungen der Deutschen Mathematiker-Vereinigung*, 21(2):84–88.
- Klößner, S. and Becker, M. (2013). Odd odds: The UEFA Champions League Round of 16 draw. *Journal of Quantitative Analysis in Sports*, 9(3):249–270.
- Laliena, P. and López, F. J. (2019). Fair draws for group rounds in sport tournaments. *International Transactions in Operational Research*, 26(2):439–457.
- Lasek, J. and Gagolewski, M. (2018). The efficacy of league formats in ranking teams. *Statistical Modelling*, 18(5-6):411–435.
- Lenten, L. J. A. and Kendall, G. (2021). Scholarly sports: Influence of social science academe on sports rules and policy. *Journal of the Operational Research Society*, in press. DOI: 10.1080/01605682.2021.2000896.
- Rathgeber, A. and Rathgeber, H. (2007). Why Germany was supposed to be drawn in the group of death and why it escaped. *Chance*, 20(2):22–24.
- Scarf, P., Yusof, M. M., and Bilbao, M. (2009). A numerical study of designs for sporting contests. *European Journal of Operational Research*, 198(1):190–198.

- Schwenk, A. J. (2000). What is the correct way to seed a knockout tournament? The American Mathematical Monthly, 107(2):140–150.
- UEFA (2015). Regulations of the UEFA Champions League 2015-18 Cycle. 2015/16 Season. http://web-old.archive.org/web/20201018192502/https://www.uefa.com/MultimediaFiles/Download/Regulations/uefaorg/Regulations/02/23/57/51/2235751_DOWNLOAD.pdf.
- UEFA (2019). 2019/20 UEFA club competitions revenue distribution system. 11 July. https://www.uefa.com/insideuefa/stakeholders/clubs/news/newsid=2616265.html.
- UEFA (2020a). FIFA World Cup 2022 qualifying draw procedure. https://www.uefa.com/MultimediaFiles/Download/competitions/WorldCup/02/64/22/19/2642219 DOWNLOAD.pdf.
- UEFA (2020b). Regulations of the UEFA Europa League 2018-21 Cycle. 2020/21 Season. http://web.archive.org/web/20210517095618/https://documents.uefa.com/r/Regulations-of-the-UEFA-Europa-League-2020/21-Online.
- UEFA (2021a). Regulations of the UEFA Europa Conference League 2021-24 Cycle. 2021/22 Season. https://web.archive.org/web/20220208043024/https://documents.uefa.com/r/Regulations-of-the-UEFA-Europa-Conference-League-2021/22-Online.
- UEFA (2021b). Regulations of the UEFA Europa League 2021-24 Cycle. 2021/22 Season. https://web.archive.org/web/20220207235133/https://documents.uefa.com/r/Regulations-of-the-UEFA-Europa-League-2021/22-Online.
- Wright, M. (2014). OR analysis of sporting rules A survey. European Journal of Operational Research, 232(1):1–8.