CLOSED GEODESICS IN DILATION SURFACES

ADRIEN BOULANGER, SELIM GHAZOUANI, AND GUILLAUME TAHAR

ABSTRACT. We introduce the notion of exotic dilation surface, which provides a way to produce a weak form of compactification of the moduli space of dilation surfaces. This notion is devised to enable one to keep track of dynamical properties of their directional foliations along degenerating sequences. We derive from this construction a proof that every dilation surface contains a closed regular geodesic.

1. INTRODUCTION

We consider in this article the problem of the existence of regular closed geodesics in dilation surfaces. Our main theorem is the following.

Theorem 1. For any closed dilation surface Σ , there is a dense set of directions θ such that the directional foliation \mathcal{F}_{θ} has a periodic orbit. Equivalently, the set of directions covered by a cylinder is dense in the circle S^1 .

In particular, any dilation surface Σ carries at least one closed geodesic. This generalises to the context of dilation surfaces a celebrated theorem of Masur [Mas86] for translation surfaces.

As the two equivalent formulations of Theorem 1 suggest, it can be viewed from either a dynamical or geometric perspective. From the geometric point of view, it guarantees that every dilation surface contains the simplest building block that can be imagined, a cylinder, thus giving valuable insight into the geometric structure of the arbitrary dilation surface.

On the dynamical side, this theorem guarantees the ubiquity of periodic orbits in some particular (but very natural) one-parameter families of unidimensional of dynamical systems, in the form of the following corollary.

Corollary 2. For every affine interval exchange transformation $T_0 : [0,1] \rightarrow [0,1]$, the set of parameters t such that the map $x \mapsto T_0(x) + t \mod 1$ has a periodic orbit is dense in \mathbb{R} .

Results about particular families of dynamical systems of this type are usually difficult to prove; a result analogous to Corollary 2 where T_0 is an arbitrary generalised interval exchange map seems out of reach of current methods.

1.1. Affine structures on surfaces. The question of the existence of closed geodesics can be considered in the wider context of affine (complex or real) structures on surfaces¹. For Riemannian structures, the existence of closed

¹A real (resp. complex) affine structure on a surface is an atlas of charts taking values in \mathbb{R}^2 (resp. \mathbb{C}) such that transition maps lie in the group of real affine transformations

2 ADRIEN BOULANGER, SELIM GHAZOUANI, AND GUILLAUME TAHAR

geodesics as been known for a long time (see for example [GM69] and references therein). The case of translation surfaces, which lie in the intersection of the affine and Riemannian world, is now very well understood. On the contrary, for general affine structures very little is known. We therefore pose the following problem.

Problem. Characterise the affine structures on closed surfaces which carry a regular closed geodesic.

Note that a complete solution to this problem is likely to be very difficult, as it contains as a particular case the notoriously hard question of determining whether the billiard flow of every polygonal table has a periodic orbit. We conclude this digression on affine structures with the following conjecture.

Conjecture. The set of **real** affine structures on a given closed surface Σ carrying a closed geodesic has **full measure** in the (finite dimensional) parameter space of real affine structures on Σ .

This conjecture is supported by considerations on the dynamical nature of the geodesic foliations of generic affine structures, numerical simulations and the genus one case where many examples can be worked out explicitly.

1.2. Dilation surfaces vs general affine surfaces. Dilation surfaces are particular complex affine surfaces whose structural group is the set of transformations of the form $z \mapsto a \cdot z + b$ where a is a positive real number and $b \in \mathbb{C}$. Whilst it is expected that the generic complex affine surfaces does not have any closed geodesic, the main theorem we prove in this article predicts that any dilation surface does.

We explain what the condition on the structural group defining dilation surfaces implies at the dynamical level. Every (complex or real) affine structure induces a "geodesic" foliation on $T^1\Sigma$ the unit tangent bundle of the surface and the existence of a closed regular geodesic is equivalent to the existence of a closed for this foliation. $T^1\Sigma$ is a 3-dimensional manifold thus the dynamical system induced by the foliation is essentially 2-dimensional. In the particular case of dilation surfaces, $T^1\Sigma$ decomposes into a 1-parameter family of invariant surfaces for the foliation. While this gives no indication as to which affine structures always have periodic orbits, it explains why dilation surfaces are essentially different from the general case:

- the problem for dilation surfaces is about finding periodic orbits in *one-parameter families* of unidimensional dynamical systems;
- the problem for the generic affine surface is about finding a periodic orbit for a *given* 2-dimensional dynamical system.

The analysis of 2-dimensional dynamical systems is far more intricate than that of their 1-dimensional counterparts; furthermore with dilation surfaces we have an entire 1-parameter family of one-dimensional dynamical systems (which are easier to analyse) to find a periodic orbit. This discussion also

 $[\]operatorname{Gl}_2(\mathbb{R}) \ltimes \mathbb{R}^2$ (resp. complex affine transformations $\mathbb{C}^* \ltimes \mathbb{C}$), with possibly finitely many cone-type singularities.

explains why, despite the fact that in principle it is plausible that a lot of real affine surfaces carry closed geodesics, the dilation case is of a different nature and probably easier to analyse.

1.3. Action of $Sl_2(\mathbb{R})$ and strategy of proof. We now explain the ideas behind the proof of Theorem 1. It is very much inspired by the translation case, and we remind the reader of the general structure of the proof in this case.

Both moduli spaces of dilation and translation surfaces carry an action of the group $\operatorname{Sl}_2(\mathbb{R})$. This action is naturally defined by the post-composition of the charts defining the dilation/translation structure. It has the following important property : two surfaces are on the same $\operatorname{Sl}_2(\mathbb{R})$ -orbit if and only if they define the same underlying real affine structure. In particular, if a surface has a closed geodesic, it is the case for every surface in its $\operatorname{Sl}_2(\mathbb{R})$ -orbit.

In the translation case, the proof goes by induction on the combinatorial complexity² of the surface.

- (1) It is easy to check that translation surfaces of lowest complexity, flat tori, always carry closed geodesics.
- (2) Assume that we know that all surfaces of complexity lesser than k do carry closed geodesics and consider a translation surface Σ of complexity k. It is not hard to find a sequence (Σ_n) of surfaces in the Sl₂(ℝ)-orbit of Σ which diverges *i.e.* does not converge in the moduli space of surfaces of complexity n.
- (3) Geometric tools building on the Riemannian structure of translation surfaces allow to show the following dichotomy : either (Σ_n) Gromov-Haussdorff converges (up to passing to a subsequence) towards a translation surface of lesser complexity or the Riemannian diameter of Σ_n tends to infinity.
- (4) In the first case, since having a cylinder is a property that is open in parameter space and by the induction hypothesis, for n large enough Σ_n has a closed geodesic. Since Σ_n induces the same real affine structure as Σ , so does Σ .
- (5) An elegant lemma due to Masur and Smillie [MS91][Corollary 5.5] ensures that a translation surface of large diameter contains a long flat cylinder and thus contains a closed geodesic, which concludes the proof.

This strategy relies heavily on the Riemannian nature of translation surfaces to get a rather simple analysis of the ways a sequence of translation surfaces can degenerate; this part of the proof breaks down when trying to generalise it to the case of dilation surfaces. Most of the work done in the present article is to replace the last three points of the strategy outlined above by a suitable analysis of the different ways a sequence of dilation surfaces can degenerate, which we explain thereafter.

 $^{^{2}}$ We define the complexity to be the number of triangles in a triangulation whose set of vertices is the set of singular points

1.4. Exotic dilation surfaces. In order to do so, we introduce a class of objects aimed at providing some sort of appropriate compactification of the moduli space of dilation surfaces having the following properties:

- they contain dilation surfaces as a subset;
- they carry directional foliations and it makes sense to talk about closed geodesics for these objects;
- the property of having a closed geodesic is open in their parameter space;
- the Sl₂(R)-action extends to their parameter space in such a way that the property of having a closed geodesic is Sl₂(R)-invariant;
- the parameter space is sequentially compact;
- there is a notion of complexity for these objects that can be decreased by taking limits in the Sl₂(\mathbb{R})-orbit of any such object;
- finally, it is easy to prove that objects of lowest complexity have closed geodesics.

These properties are exactly what is needed to formally implement the inductive scheme of proof discussed in the previous paragraph for translation surfaces.

The construction of such objects, which we call *exotic dilation surfaces*, and the proof of the above properties occupies the bulk of the article.

- In Section 4, we give a formal definition of exotic dilation surfaces. Very roughly, these are objects obtained by gluing polygons together, but allowing for edges to be glued onto vertices and degenerate (1-dimensional) polygons, in order to encode infinite changes of scale that can occur when a dilation surface degenerates (think of a hyperbolic cylinder whose multiplier tends to infinity for instance).
- Extending the notions of directional foliations, closed geodesic, the $Sl_2(\mathbb{R})$ -action is completely straightforward from the definition of an exotic dilation surface and is also done in Section 4.
- The first difficult point is to define what it means for a sequence of exotic dilation surfaces to converge; this is done in Section 5 using in a crucial way Delaunay polygonations of dilation surfaces that were first introduced in [Vee97] in the particular setting of complex affine structures.
- The second point is to show that with this unusual notion of convergence, the property of having a closed geodesic is open in parameter space; this is done in Section 6. It is probably fair to say that if a lot of what is done in this article is giving the good formal setting to be able to do proofs, the heart of the mathematical argument is contained in Section 6.
- Finally, a minor difficulty is to show that some sequence of elements in the Sl₂(\mathbb{R})-orbit of any exotic dilation surfaces actually degenerates, which is done in Proposition 12.

With all these elements in place, the reader should be convinced that an inductive scheme of proof as outlined earlier can easily be carried out to prove that every dilation surface carries a closed geodesic. In Section 7 we give a

rigorous proof of the slightly more general statement that the set of directions corresponding to a closed geodesic is actually dense in the circle. The proof of this statement follows the same lines but is a little more technically involved.

1.5. An important shortcoming and an open problem. We prove that every dilation surface contains a closed geodesic but unfortunately we were not able to infer anything as to the nature of the cylinder carrying this closed geodesic. In particular, our proof does not preclude the existence of a strict dilation surface all of whose cylinders are flat (although the existence of such a surface seems highly unlikely).

Problem. Show that a dilation surface whose cylinders are all flat is a translation surface.

Acknowledgements. The second author is greatly indebted to Bertrand Deroin for introducing him to the topic of affine structures on surfaces and asking him the question that lead to the present article. The third author is supported by the Israel Science Foundation (grant No. 1167/17) and the European Research Council (ERC) under the European Union Horizon 2020 research and innovation programme (grant agreement No. 802107). He would also like to thank Dmitry Novikov for valuable remarks and discussions.

2. DILATION SURFACES

The symbol Σ will always stand for a compact surface of genus $g \ge 0$ with a finite number of boundary components.

2.1. Generalities. The main objects we will deal with in this article are dilation structures, defined as follows.

Definition 1. A dilation structure on a topological surface Σ - possibly with boundary - is given by a finite set $S \subset \Sigma$, the singularities of Σ , and an atlas of charts $\mathcal{A} = (U_i, \varphi_i)_{i \in I}$ on $\Sigma \setminus S$ such that

- the transition maps are locally restriction of elements of $\operatorname{Aff}_{\mathbb{R}^*_+}(\mathbb{C}) = \{z \mapsto az + b \mid a \in \mathbb{R}^*_+, b \in \mathbb{C}\};\$
- seen in any chart, any connected component of the boundary if any
 must be a straight line;
- each singularity in the interior of Σ has a punctured neighbourhood which is affinely equivalent to a punctured neighbourhood of the cone point of a dilation cone;
- each singularity on the boundary of Σ has a punctured neighbourhood which is affinely equivalent to a neighbourhood of the centre of a Euclidean angular sector of arbitrary angle.

A particularly simple way of constructing a dilation surface is to glue polygons in the plan by using dilations as illustrated in Figure 1. We will see that, from the perspective of the existence of cylinder, the study can be reduced to the case of dilation surfaces that can be described this way. Such a dilation surface is called **polygonable**.

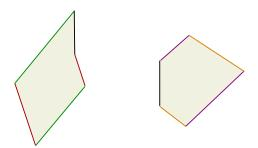


FIGURE 1. The sides of the two polygons are glued according to the colours. Topologically, the resulting surface has genus 2 and has only one singularity which corresponds to the extremal points of these two polygons.

Note that the notion of straight line on the surface is well-defined since changes of coordinates are affine maps. Moreover, in any direction $\theta \in \mathbb{S}^1$ the foliation by straight lines of \mathbb{C} in the direction defined by θ being invariant by dilation maps, it gives rise to a well-defined oriented foliation \mathcal{F}_{θ} on any dilation surface. Such a foliation is called a **directional foliation**. We call the **directional foliations** the resulting family of foliations, therefore indexed by the circle, that we denote $(\mathcal{F}_{\theta})_{\theta \in \mathbb{S}^1}$. We shall call by extension a straight line any piece of leaves of one this foliations.

Definition 2. Let Σ be a dilation surface.

- A closed geodesic in Σ is a periodic leaf of a directional foliation.
- A saddle connection is a topological segment on the surface $\Sigma \setminus S$ which is also a straight line (a piece of leaf of a directional foliation) and whose boundary consists of two singularities.

We conclude this subsection by the following definition which will use to measure the complexity of a dilation surface.

Definition 3. We define the **complexity** of a polygonable dilation surface as the number of triangles of any triangulation whose set of vertices is exactly the set of singularities of the dilation surface.

The above definition is consistent since this number of triangles does not depend on the choice of such a triangulation. A quick way of proving this fact in two use the well know fact that the Euler characteristic $\chi(\Sigma)$ of the surface Σ equals the number of triangles + number of singularities (which is fixed) number of edges. But the number of triangles is determined by the number of edges since any edge is exactly shared by two triangles and since all triangles have exactly three edges on their boundary. This shows that the number of singularities and the genus determine the number of triangles.

2.2. Cylinders. Cylinders are the geometric counterpart of the periodic orbits of the directional foliations as, in particular, each cylinder contains a periodic orbits. A flat cylinder is a dilation surface with boundary obtained

by gluing a pair of the opposite sides of a parallelogram embedded in \mathbb{R}^2 . A **dilation cylinder** is a dilation surface (with boundary) obtained by cutting be a sector of \mathbb{C} of angle $\theta < 2\pi$ based at 0. The quotient of \mathcal{C}_{θ} by the dilation $z \mapsto \lambda z$ with $\lambda > 1$ real is called a dilation cylinder.

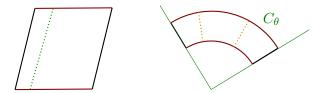


FIGURE 2. On the left a flat cylinder with a periodic leaf in dashed green (corresponding to the only direction in which there is a periodic leaf). On the right an affine cylinder with two periodic leaves of two different directional foliations (whose directions belong to the cone C_{θ}).

Modulus of a cylinder. In this paragrah we define a notion of modulus that extends the classical notion of modulus for flat cylinders/conformal annuli.

• Recall that the modulus of a flat cylinder obtained from a rectangle of base $(z_1, z_2) \in \mathbb{C}^2$ where the sides glued together are those corresponding to z_2 is by definition

$$\left|\frac{z_2}{z_1}\right|.$$

The intuition at the level of the flat structure is that the longer and thinner a cylinder is, the bigger its modulus is.

• For a dilation cylinder of angle θ and multiplier $\lambda > 1$, we define its modulus to be

$$\frac{2\tan\frac{\theta}{2}}{\lambda-1}.$$

This notion is devised to account for how "long and thin" a dilation cylinder is, in a way that a continuous deformation of cylinders from flat to strictly dilation makes the modulus continuous.

Non-polygonable surfaces. The following theorem ensures that dilation surfaces that do not carry cylinders of large angle are polygonable.

Theorem 3 (Veech). Any closed dilation surface which carries at least one singularity and which does not contain any cylinder of angle larger or equal than π is Delaunay polygonable.

This theorem is optimal since cylinders of angle greater than π are not polygonable as shown in Figure 3. See [DFG19] for a proof.

2.3. Action of $SL(2, \mathbb{R})$. We now define a natural action of $SL(2, \mathbb{R})$ on the space of dilation surfaces.

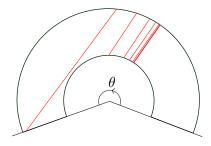


FIGURE 3. In black, a fundamental domain for the action of $z \mapsto 2z$ on a cone of angle $\theta > \pi$. Any leaf entering the cylinder is trapped within it forever regardless of the direction of the leaf, as the one represented here in red. This property prevents a polygonation to 'connect' both sides of the cylinder.

Let Σ be a dilation surface and consider $A \in \mathrm{SL}(2,\mathbb{R})$. Let $(U_i,\varphi_i)_{i\in I}$ a maximal atlas defining the dilation structure of Σ . Define

 $A \cdot \Sigma$

to be the dilation structure defined by the maximal atlas $(U_i, A \circ \varphi_i)_{i \in I}$ where A acts on \mathbb{C} via the standard identification $\mathbb{C} \simeq \mathbb{R}^2$. This new atlas indeed defines a dilation structure as $\mathrm{SL}(2, \mathbb{R})$ centralises the group $\mathrm{Aff}_{\mathbb{R}^*_+}(\mathbb{C})$. If the dilation surface was given by gluing a bunch of polygons together, the new surface is also polygonable. Indeed, the image of the initial set of polygons with edges identifications is mapped by the linear action of the matrix A to another set of polygons. Since A is linear, the sides of the polygon that were parallel are still parallel after applying the matrix A so that one can still glue them using dilations of the plane: the resulting dilation surface is the image of Σ under the matrix A, see Figure 4 for an example with the matrix $A := \begin{pmatrix} 2 & 0 \\ 0 & 1/2 \end{pmatrix}$

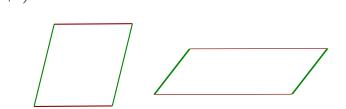


FIGURE 4. On the right a dilation torus. On the left the image of the polygon defining it under the matrix A defined above.

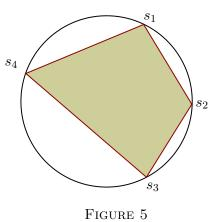
3. Delaunay polygonations

3.1. **Delaunay polygonation.** The goal of this subsection is to define the Delaunay polygonation of a (polygonable) dilation surface. The construction we will give actually is Veech's proof of Theorem 3: to show that surfaces that do not carry cylinders of angle larger than π are polygonable, he showed that

the following construction defines a polygonation. We refer to [DFG19] for the full proof. We will here only describe it.

The vertices of this polygonation are by definition the singularities of Σ . The edges of the polygonation are saddle connections: a given saddle connection between singularities s_1 and s_2 belong to the edges of the Delaunay triangulation if there is a closed disk in Σ such that s_1 and s_2 belongs to the boundary circle of this disk and such that there are no other singularities in it. A disk in Σ is said to be Delaunay if it does not contain any singularities in its interior but at least 3 on its boundary.

The faces correspond to what is left after suppressing the edges and the vertices: they are convex polygons whose extremal points belongs all to the same Delaunay disks. The Figure on the right illustrates the construction: the black disk is a Delaunay disk whose boundary contains the singularities $s_{i1\leq i\leq 4}$ corresponds to the singularities. In red the edges of the polygonation and in faded green one of its faces.



Note that the Delaunay polygonation gives you a way to recover from an 'abstract' polygonable dilation surface a concrete set of polygons that defines it.

3.2. Polygons up to dilation and their limits. In this paragraph we consider the space of polygons with exactly $p \ge 3$ vertices arising from Delaunay polygonation. We consider these polygons as marked and up to dilation, which means that

- these polygons are exactly the polygons the vertices of which lie on the same circle;
- we keep track of the role of each side which is what we mean by marked;
- a polygon an its image by a rotation are considered to be different (because polygons are considered up to dilation and not similarity).

We denote the set described above by \mathcal{P}_p , which can be parametrised the following way. Consecutive (marked) sides are parametrised by complex numbers z_1, \dots, z_p which are subjected to the following condition

$$\sum_{i} z_i = 0.$$

Two *p*-tuples parametrise the same element in \mathcal{P}_p if and only if they are scalar multiple of one another by a positive real constant. An abstract way to formulate this is that we obtain a natural parametrisation of \mathcal{P}_p by a subset of the sphere S^{2p-1} .

A diverging sequence of polygons is said to converge to a degenerate polygon if it converges in S^{2p-1} , in the aforementioned parametrisation. In the following definition we classify, in a way suitable to the analysis done in this paper, some of the possibilities for a sequence of polygons not to converge.

Definition 4. (See Figures 6 and 7) Let p be fixed. Consider a sequence of polygons $(P_k)_{k\in\mathbb{N}}$ in \mathcal{P}_p . We say that this sequence is

- of **convergent type** if $(P_k)_{k \in \mathbb{N}}$ converges in \mathcal{P}_p as defines above. Otherwise the polygon is said to **degenerate**, in which case we distinguish three different ways of doing so; a degenerating sequence of polygons is said to be
- of Type 1 if all the vertices of (P_k)_{k∈ℕ} converge towards a given point of the circle containing all vertices of P_k.
- of Type 2 if the set of vertices of (P_k)_{k∈ℕ} converges towards a set of exactly 2 points of the circle containing all vertices of P_k.
- of **Type 3** if $(P_k)_{k \in \mathbb{N}}$ converges geometrically towards a polygon of strictly fewer vertices but at least 3.

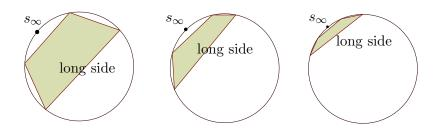


FIGURE 6. The three first polygons of a degenerating sequence of type 1 whose vertices all converge toward s_{∞} . The terminology long side is explained below.

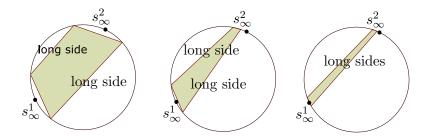


FIGURE 7. The three first polygons of a degenerating sequence of type 1 whose vertices all converge toward either s_{∞}^1 or s_{∞}^2 . The terminology long side is explained below.

We now introduce the following terminology which will be useful when proving our main theorem.

If (P_k)_{k∈ℕ} is of type 1, the longest side of the polygon, corresponding to the closest one from the center of the circle in which it is inscribed, is called the long side while the other sides will be called short.

If (P_k)_{k∈ℕ} is of type 2, the 2 longest sides, corresponding to the edges going from and out the 2 limits points, will be called the long sides while the others sides are called short.

3.3. Sequence of degenerating dilation surfaces. In this paragraph we consider sequences of dilation surfaces of fixed combinatorial type (that is, fixed genus, fixed number of singularities and prescribed angles at the singularities). We want to define what it means for a such a sequence to degenerate. Usually, what one would do is to define a moduli space of dilation surfaces and say that a sequence degenerates if the sequence of points in moduli space it defines eventually leaves every compact set. Because we want to avoid these considerations, and also because we want to have a concrete way to tell that a sequence is degenerating, we do things differently here.

Let $(\Sigma_n)_{n\in\mathbb{N}}$ be a sequence of dilation surfaces of same combinatorial type. Up to extracting a subsequence, we can assume that their Delaunay polygonations are all combinatorially equivalent. Precisely this means that for any $n, m \in \mathbb{N}$ their Delaunay polygonations have the same pattern: one can label for each n the set I of polygons, say as $(P_n(i))_{I\in i}$, in a way that

- the sequence $(P_n(i))_{n \in \mathbb{N}}$ has always the same numbers of sides
- one can mark the sides of the polygons in a way that the gluing pattern of the sides of the marked polygons $(P_n(i))_{i \in \mathbb{N}}$ is constant with respect to the marking.

In that case we say that the Σ_n 's have constant Delaunay pattern.

Definition 5. A sequence $(\Sigma_n)_{n \in \mathbb{N}}$ of constant Delaunay pattern is said to **degenerate** if at least one of its Delaunay polygons degenerates in the sense of Definition 4.

We conclude this section with some remarks on local constraints being imposed to a degenerating Delaunay polygonations. We will denote by (Σ_n) a sequence of polygonable dilation surfaces of constant Delaunay pattern.

As illustrated in the following figure, one cannot glue the long side of a degenerating polygon of type 1 to the long side of a degenerating polygon of type 2 or of type 1.

Another remark, that will be needed in Section 6, is that finitely many degenerating type 2 polygons glued along their long sides must be 'concavely shaped', see Figure 17, as shown in Figure 17.

4. EXOTIC DILATION SURFACES

This section is dedicated to giving a formal definition of *exotic dilation surfaces*, which are objects generalising dilations surfaces in a way to encode in some way their degenerations.

4.1. An informal account of what exotic dilation surfaces are. We consider a sequence of dilation surfaces $(\Sigma_n)_{n \in \mathbb{N}}$ that is degenerating in the sense given by Definition 5. As in the previous Section, we denote by $(P_n(i))_{i \in I}$ the polygons of the Delaunay polygonation of Σ_n . We want the limit Σ_{∞} to

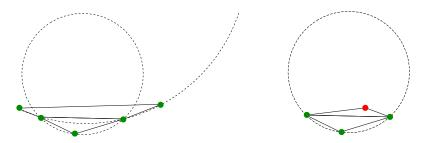


FIGURE 8. On the left, a Delaunay admissible configuration of two polygons of type 1: none of the singularities lies inside the 2 Delaunay circles. As the polygons shrink, the Delaunay circle tend to cover half a plane. On the right a Forbidden configuration: the red dot lies in inside a large Delaunay circle (becoming half a plane).

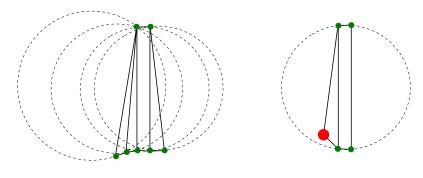


FIGURE 9

be "what is left from the Delaunay triangulation" when passing to the limit. At an intuitive level, we will do the following operations (see Figure 10, Figure 11 and Figure 12).

- (1) A sequence of Delaunay polygons $(P_n(i))_{n \in \mathbb{N}}$ which converges to a polygon P_{∞} is kept as it is: the limit will be given by the limit polygon (even if it does not carry has many edges than those of sequence).
- (2) Delaunay polygons which degenerate in a type 2 fashion are replaced with "two-sided" edges, with infinitely small sides represented by the end points of the edges (see Figure 7). These edges must be thought of as *degenerated polygons* of Type 2, as discussed in paragraph 3.2.
- (3) Delaunay polygons which degenerate in a type 1 fashion will eventually be removed, and neighbouring (possibly degenerate) polygons will be glued according to the pattern that these type 2 polygons suggest.

The three first drawings represent some terms of a degenerating dilation surface of genus 2 with one singularity whose 'connecting' flat cylinder degenerates as its modulus goes to infinity. At the level of the Delaunay polygonation, the two parts left after removing the connecting cylinder (the top polygon and the bottom one), converge as all the polygons converge **up to dilation**. The limit object we want to associate will be given by

12

CYLINDERS IN DILATION SURFACES

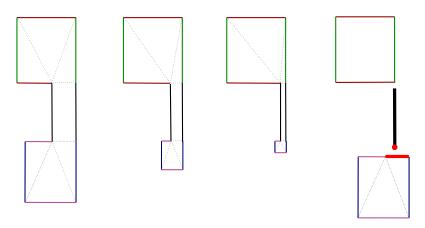


Figure 10

- two edges glued along their long sides to form an "infinitely long" cylinder;
- a flat torus, which is the "Delaunay limit" of the top part of the Figure;
- a non flat torus with one boundary component, which is attached to the edge representing the infinitely long cylinder.

This is just an informal account of what to expect from the formal construction that is to be explained in the next paragraph. Because in general degenerations (from the point of view of the Delaunay trianulation) can be fairly complicated, the formal construction is a bit involved; and it is good to keep in mind concrete examples as the one we have just explained.

4.2. Exotic dilation surfaces, formal definition. We define an *exotic dilation surface* to be a dilation surface (potentially with boundary, not necessarily connected) with boundary (which we call the **the core dilation surface** of the exotic dilation surfaces) and two extra building blocks defined as follows.

An edge is the datum of a (topological) segment with extremities p_1 and p_2 ; together with the datum of a direction $\theta(p_1, p_2) \in S^1$ (the direction from p_1 to p_2 , or simply from p_1) and a direction $\theta(p_2, p_1) \in S^1$ (the direction from p_2 to p_1 , or simply from p_2) such that $\theta(p_1, p_2) = -\theta(p_2, p_1)$. An edge has two sides corresponding formally to the angular sectors $[\theta(p_1, p_2), \theta(p_1, p_2) + \pi]$ and $[\theta(p_2, p_1), \theta(p_2, p_1) + \pi]$. The black edge and the red one of Figure 10 are edges.

(An edge is to be thought of as the limit of a degenerating sequence of polygons of Type 2. We will see in Section 5 that not all such sequences are kept in the limit, only "essential" ones.)

A hole is the datum (topological) segment together with the datum of a direction $\theta \in S^1$ and the choice of a sector $[\theta, \theta + \pi]$ or $[\theta - \pi, \theta]$ which is called the **entry** of the hole (see Figure 11).

14 ADRIEN BOULANGER, SELIM GHAZOUANI, AND GUILLAUME TAHAR

(A hole is to be thought of as the limit of a degenerating sequence of cylinders whose angle goes to π .)

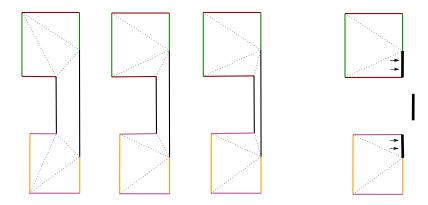


FIGURE 11. The first three drawing represent some terms of a degenerating dilation surface of genus 2 with one singularity whose "connecting" cylinder degenerates as its angle goes to π . At the level of the Delaunay polygonation, the two parts left after removing the connecting cylinder converge since all the polygons converge. The limit object we want to associate is a 2-components dilation surface with boundaries that are glued to a hole. Whenever a trajectory enters the hole it never comes out.

An exotic dilation surface (see the right part of Figure 10, 11 and 11) is the data of

- a dilation surface Σ (potentially with boudary, not necessarily connected);
- finitely many edges which we call of **type C**, for example the black edge of Figure 10 is a type C edge (C stands for cylinder);
- finitely many edges of **type P** (*P* stands for triangle);
- finitely many **holes**, for example the black segment in the right part of Figure 11.

with finitely many incidence relations :

- (1) sides of of edges of type P or segments of a boundary component of Σ can be attached to an extremity of an edge of any type;
- (2) a segment of a boundary component can also be attached to the entry side of a hole, or to a marked point of the dilation surface Σ .
- (3) a side of an edge of type P can also be attached to a point on Σ .

A point on the core dilation surface to which is attached either an edge of type P or a boundary component of the core dilation surface is called an **entry point**.

Another important precision is the following: *there is no limit on the number* of sides of edges or boundary components that can be attached to either an entry side of hole, an extremity of an edge or an entry point.

CYLINDERS IN DILATION SURFACES

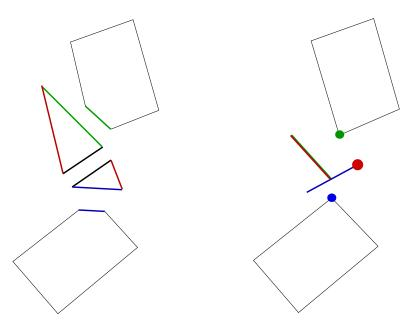


FIGURE 12

These incidence relations are subject to the following directions compatibility restrictions.

- (1) If an edge (of whichever type) is attached to a boundary segment of the core dilation surface Σ , the direction from the extremity of the edge that is attached to the boundary component must belong to the (closed) sector of outer directions of the segment (the sector of directions "coming out of the surface").
- (2) If an edge (of whichever type) is attached to the side of an edge of type T, the direction from the attaching point must belong to the (closed) angular sector of the side to which it is attached.
- (3) If a side of an edge of type T or a boundary component of Σ is glued to a point $p \in \Sigma$ and that the angle at p is larger than 2π , the exit angular sector at π must be specified.

Definition 6. An exotic dilation surface is said to be **closed** is every boundary segment of Σ , every side of an edge of type 1 and every entry side of each hole is attached to something.

4.3. Directional pseudo-foliation. The interest in putting forward this notion of exotic dilation surface is that it is a good notion to study degeneration of dilation surfaces without loosing any relevant dynamical information. To this end, we extend the notion of directional foliations to exotic dilation surfaces. The main point to address is how to extend a straight line in a coherent way outside Σ . The rules are the following: if a straight line on Σ in a direction θ_0 hits a boundary component, we look at what it is glued to.

- If it is glued to nothing, the trajectory stops.
- If it is glued to a point p on Σ , we continue it from p in direction θ_0 .
- If it is glued to an edge of type C, the trajectory stops.

16 ADRIEN BOULANGER, SELIM GHAZOUANI, AND GUILLAUME TAHAR

- If it is glued to a hole, the trajectory stops.
- If it is glued to an extremity of an edge of type T, and if the direction of the edge from the gluing extremity is different from θ_0 , the trajectory exits from the side the angular sector of which θ_0 belongs to. The trajectory is thus continued until it either stops, enters a hole or reenters Σ , from which point it is continued in the classical way.

Definition 7. A closed geodesic is a trajectory as above that is periodic.

We say that two closed geodesics have the same combinatorial structure if the sequence of consecutive edges crossed by each of them is the same (where edges are either edges of the exotic dilation structure or edges of the Delaunay polygonation of Σ).

Definition 8. A cylinder in an exotic dilation surface is either an equivalence class of closed geodesics which have same combinatorial structure, a hole or an edge of type C.

We extend the notion of modulus of cylinder defined in Section 2.2. The modulus of an edge of type C is infinite and the modulus of a cylinder containing a closed geodesic traversing at least one edge of type P is equal 0. We do not define a notion of modulus for holes.

4.4. The $Sl_2(\mathbb{R})$ -action. We just note here the following easy fact: the action of $Sl_2(\mathbb{R})$ on the space of dilation surfaces naturally extends to the set of exotic dilation surface. The image of a given exotic dilation surface by a matrix A is the exotic dilation surface

- whose core dilation surface is the image of the initial one by A;
- with same edges and holes, same incidence relations;
- whose associated angular sectors are the images by the projective action of A of those of the initial exotic dilation surface.

In particular the action is compatible with pseudo-foliations.

5. Delaunay limits of sequence of dilation surfaces

Having now defined exotic dilation surfaces, we need to define what it means for a sequence of (exotic) dilation surfaces (Σ_n) to converge to Σ_{∞} , which is what we do in this Section. Note that we do NOT consider any moduli space of (exotic) dilation surfaces and put a topology on it. We only define a notion of convergent sequences that will be sufficient for our purpose. It is likely that this notion of convergence actually leads to a compactification of the space of dilation surfaces, but we do not pursue this line of research any further here.

5.1. Sequence of dilation surfaces. As previously emphasised a sequence of bounded complexity of exotic dilation surfaces can be described by finitely many parameters: those encoding the finitely many sides of the edges/holes/polygons appearing in the Delaunay polygonation and a finite number of ways to glue these together. From every sequence of bounded complexity dilation surfaces, one can always extract a subsequence of constant pattern. With this in mind, we shall, through the following definition, refine a bit the usual topology one works with on the set of dilation surface of genus g and s singularities. **Definition 9.** A sequence of exotic dilation surfaces is said to be **Delaunayconvergent** if

- its exotic structure is combinatorially constant (i.e. each surface has the same number of building blocks and they are all glued together according to the same combinatorial pattern);
- the core dilation surfaces of the sequence have constant Delaunay pattern and all of the associated sequences of polygons converge (to a possibly degenerate polygon, see Section 3.2);
- the angular sectors associated to edges and holes converge.

5.2. **Delaunay pre-limit.** We have defined above what it means to converge, we now need to specify the limit. The first step, carried out in this paragraph, is simply to look at the degenerated polygons that are obtained by passing to the limit and build a hybrid object by keeping identification as they were. We will call this object the *Delaunay pre-limit*. In the next paragraph we will get rid of building blocks that are superfluous.

In the sequel, $(\mathcal{T}_n)_{n\geq 0}$ is a Delaunay-convergent sequence of exotic dilation surfaces whose associated dilation surfaces are denoted by $(\Sigma_n)_{n\geq 0}$. By definition of a Delaunay-convergent sequence, for all $n \geq 0$,

- the Delaunay polygonation of $(\Sigma_n)_{n\geq 0}$ are all topologically isomorphic, let *m* be the number of polygons of the Delaunay polygonation of any of the Σ_n 's.
- We denote by $P_n(i)$ for $1 \leq i \leq m$ the polygons of the Delaunay triangulation of Σ_n in such a way that for a given *i* and different values of *n* the $P_n(i)$ are mapped to one another via the homeomorphisms realising the identifications between the Delaunay polygonations of the Σ_n 's. By definition of a Delaunay-convergent sequence, the sequences $(P_n(i))_{n\geq 0}$ converge in the space of degenerated polygons.
- We define $P_{\infty}(i)$ to be the **limit** of $(P_n(i))_{n\geq 0}$ if $(P_n(i))_{n\geq 0}$ converges to a non-degenerate polygon, to be an **edge** if $(P_n(i))_{n\geq 0}$ degenerates in a type 2 fashion; we do not define anything in the case where $(P_n(i))_{n\geq 0}$ degenerates in a type 1 fashion (and we just keep the degenerate polygon that we obtain in the limit)³.

Edges which are limits of sequences $(P_n(i))_{n\geq 0}$ come with two extremities and a direction from one extremity to another. We keep track of the information of which sides/extremities are glued to what. Thus, at this point, each side of an edge or polygon obtained this way is glued to either

- (1) a side of another polygon/edge/type 2 degenerated polygon;
- (2) an extremity of an edge;
- (3) a vertex of a polygon.

This is the *Delaunay pre-limit*. Such a set of polygons/edges together with those identification does not define a exotic dilation surface yet, for the following reasons :

• some edges might be glued along one of their sides to a polygon;

³An edge is also to be thought of a degenerate polygon, but since type 1 degenerated polygons will eventually be removed, we do not bother giving them a proper name.

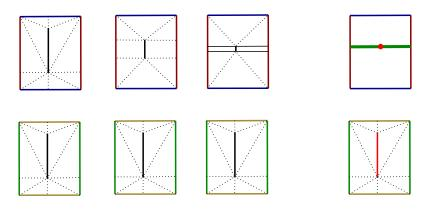


FIGURE 13. The first three drawing represent some terms of a degenerating dilation surface of genus 2 with one singularity. At the level of the Delaunay polygonation, nothing happens on the bottom but one gets a tiny quadrilateral on the top as the relative size of the strip vanishes. This quadrilateron leads to an edge, in green, which we want to get rid of. At the limit, the two sides of the red edge are connected to the red points (formally the bottom surface at the limit has two boundary components).

- there might be collections of edges glued together along their sides;
- some edges do not have a specified type C or T yet;
- we must get rid of Type 2 degenerated polygons as they do not feature the definition of a exotic dilation surface.

The next subsection aims at deleting all unnecessary edges/identifications in order to make the previously defined Delaunay pre-limit an actual exotic dilation surface.

5.3. From Delaunay pre-limit to exotic dilation surface. To clarify the structure, we shall explain all the steps one has to follow in order. These steps, taken altogether, may have to be repeated finitely many times.

Step 1 : Deleting unnecessary edges. We consider all edges one of whose (long) sides is glued to a polygon of the form $P_{\infty}(i)$. Let e be such an edge. We do the following :

• We delete e.

18

- Whatever was glued to to the other side of the edge is glued to the side of P_∞(i) to which e was initially glued to.
- Whatever was glued to the extremity of e is glued on to the corresponding vertex of $P_{\infty}(i)$.

Deleting this unnecessary edges is illustrated for example in Figures 13. We then repeat Step 1 until they is no edge glued along one of its sides to a polygon of the form $P_{\infty}(i)$.

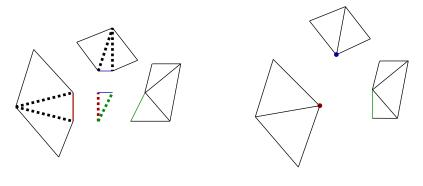


FIGURE 14

Step 2 : Grouping together degenerate polygons of Type 2. We simplify the picture further by considering maximal sequences of Type 2 degenerate polygons glued to one another via gluings always involving a long and a short side.

We replace these "trees" of Type 2 polygons by a single Type 2 degenerate polygon. The upshot of this operation is that after this step, the long side of Type 2 degenerate polygon is always glued to either an extremity of an edge or a non-degenerate polygon (it cannot be glued to a side of an edge by virtue of coming from a Delaunay triangulation).

Step 3 : Deleting Type 2s, the hole case. For this step, we consider all Type 2 degenerate polygons whose big side is glued to one of its short sides. We replace these with a hole, and whatever was glued to the other short sides is glued to the entry of the hole, to the exception of extremity of edges which we do not glue back. See Figure 11.

Step 4 : Deleting Type 2s, the non-degenerate case. We now turn to Type 2, degenerate polygons one of whose long side is glued to a nondegenerate polygon $P_{\infty}(i)$. Consider such a Type 2 polygon Q. Here we do the following (see Figure 15)

- (1) We subdivide the side s of $P_{\infty}(i)$ which is glued to the long side of Q according to the where are the extremities of the short sides of Q.
- (2) We subdivide $P_{\infty}(i)$ into finitely many polygons in such a way that subdivisions of s created become sides of polygons of this subdivision.
- (3) We glue whatever was glued to the short sides of Q to the sides of the newly created polygons corresponding to the subdivision of e induced by Q.

Step 5 : Deleting Type 2s, the edge case. Finally, we consider the case of Type 2, degenerate polygons whose long side is glued to the extremity of an edge. Again, let Q be such a degenerate polygon and let e be the edge to which its long side is glued. We delete Q, and glue back whatever was glued to small sides of Q to the extremity of e unless it was an edge glued to a small side via its extremity.

20

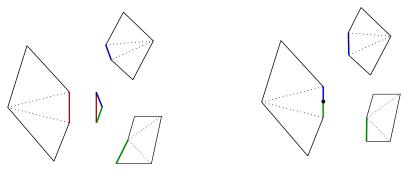


FIGURE 15

Step 6 : Deleting Type 2s, final touch. We then repeat Step 3, 4 and 5 until there are no Type 2 degenerate polygons left (as it might the case that in the process described by Step 4 and Step 5, we will have created cases that should have been dealt with by Step 3, for instance). Since they are but finitely many such degenerate polygons, the process terminates.

Step 7 : Deleting connections between edges. If two edges are glued along their extremities, we disconnect them.

Step 8 : Grouping edges together. Finally, we consider maximal collections of edges consecutively glued together along their long sides. For such a collection

- (1) If it loops, we replace it with an edge of type C.
- (2) If it does not loop, we replace it with an edge of type T.

At any rate, we deal with identifications on the extremities of the original collection of edges the following way. We distinguish extremities depending on which "end" of the collection of edges they were, and whatever was glued to an extremity of an edge in the initial collection is glue to extremity of the new edge that is on the corresponding extremity (see Figure 10).

The object thus obtained, after performing those eight steps, is an exotic dilation surface; it is by definition the **Delaunay limit of the sequence** $(\Sigma_n)_{n \in \mathbb{N}}$.

5.4. Some properties of Delaunay limits. We collect here a pair of obvious but important lemmata that we will be implicitly be using henceforth.

Lemma 4. Let $(\Sigma_n)_{n \in \mathbb{N}}$ be a Delaunay convergent sequence of exotic dilation surfaces. Then its Delaunay limit Σ_{∞} is not empty.

Proof. If at least one of the polygons of the Delaunay polygonation of the core dilation surface does not degenerate, then the limit is obviously non-empty. Assume that all these polygons degenerate. Then all degenerated polygons of the Delaunay pre-limit are Type 1 or 2.

• If they are all of Type 1, one can build a chain of consecutive Type 1 polygons, the long side of one always being glued the small side of the

next. Such a chain loops, giving rise to a hole. In that case, the limit is non-empty.

• Finally, if there is a least one Type 2, there will be at least an edge in the limit, as the only way one can suppress a Type 2 polygon is if one of its long side is glued to a non-degenerate polygon in the pre-limit.

The following lemma is obvious from the construction.

Lemma 5. Let $(\Sigma_n)_{n \in \mathbb{N}}$ be a Delaunay convergent sequence of closed exotic dilation surfaces. Then its Delaunay limit Σ_{∞} is closed.

Finally, we have the almost tautological

Lemma 6. Let $(\Sigma_n)_{n \in \mathbb{N}}$ be a sequence of exotic dilation surfaces of bounded complexity. Then it has a subsequence which Delaunay converges.

Remark. We have only defined the notion of convergent sequence and not a topology on the space of exotic dilation surfaces. It seems reasonable to expect that there exists a topology whose convergent sequences are Delaunay convergent sequence, but our approach does not yield the construction of such a topology.

Remark. The use of the Delaunay polygonation is probably an artefact for this construction, which might be possible to do in more abstract and intrinsic terms. It would be interesting (and conceptually more satisfactory) to have a definition of Delaunay limits which spares the use of Delaunay polygonations.

6. STABILITY OF CYLINDERS

This section is dedicated to proving the following Proposition, which can be thought of as the heart of the proof of Theorem 1.

Proposition 7. Let $(\Sigma_n)_{n\in\mathbb{N}}$ be a sequence of closed exotic dilation surfaces Delaunay-converging to a surface Σ_{∞} . Assume Σ_{∞} carries a cylinder, which covers the direction θ_0 . Then for any ϵ , there exists $n_0 > 0$ such that for all $n \in \mathbb{N}, n \ge n_0, \Sigma_n$ carries a cylinder which covers a direction that is ϵ -close to θ_0 . In addition to that, if the cylinder in Σ_{∞} is an edge of type C, the modulus

of the cylinder in Σ_n can be made arbitrarily large for n_0 sufficiently large.

In the proof of Proposition 7, we distinguish upon four cases depending whether the cylinder of Σ_{∞} is

- (1) a hole;
- (2) included within the core dilation surface of Σ_{∞} ;
- (3) an edge of type C;
- (4) contains an edge of type T or goes through a boundary component of the core dilation surface of Σ_{∞} which is glued to a point. We refer to this latter case as the "infinite dilation ratio" case.

The first three cases are pretty much straightforward, only the last one requires a careful analysis (and accounts for the main difficulty that degenerations of dilations surfaces present when compared to translation surfaces).

22 ADRIEN BOULANGER, SELIM GHAZOUANI, AND GUILLAUME TAHAR

6.1. The cylinder of Σ_{∞} is a hole. If this hole was already a hole in Σ_n , there is nothing to prove. Otherwise the hole was formed in the limit, which means that Σ_n contained a sequence of Type 1 polygons such that two consecutive polygons in that sequence were glued, the long side of first polygon being glued to a short side of the second. Such a sequence being cyclic, a short side s of the last polygon is glued back to the long side l of the first one. Consider the strip issued from s in the direction orthogonal to that of s and l, for n sufficiently large this strip is well-defined until it hits l (see Figure 16 below) and is thus glued back within itself, which defines a cylinder.

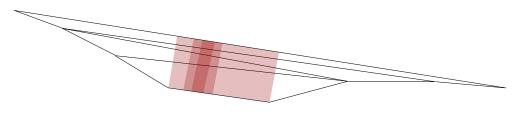


Figure 16

6.2. The cylinder of Σ_{∞} is an edge of type *C*. The argument here follows similar lines as the previous case. Again, if the edge of type *C* was already an edge of type *C* in Σ_n , then there is nothing to prove. Otherwise, this edge of type *C* came from a sequence of polygons of type 1 consecutively glued along their long sides. It is easily seen that for *n* sufficiently large, the segment joining the middle points of two extremal long sides (that are then glued to one another) is contained within the union of all polygons and that it defines in Σ_n a closed geodesics which in turn gives rise to a cylinder of very large modulus.

6.3. The cylinder of Σ_{∞} is contained within its core dilation surface. There always is a sequence of subsurfaces of $(\Sigma_n)_{n \in \mathbb{N}}$ converging geometrically to the core dilation surface of Σ_{∞} . The existence of a cylinder follows from the fact that the property of having a cylinder is open in the parameter space of (standard) dilation surfaces.

6.4. The cylinder of Σ_{∞} has infinite dilation ratio. We are now treating the last and main case. Let γ be the closed geodesic of Σ_{∞} . Recall that it consists of a sequence of adjacent edges of type T and bits of geodesics going from an entry point of the core dilation surface to a boundary component (itself is glued to either a entry point or an edge of type T).

Lift of γ in the core dilation surface. Consider a part of the closed geodesic γ in Σ_{∞} that is contained in the core dilation surface : this part goes from an entry point p to a boundary component ∂ . In Σ_n , the entry point of Σ_{∞} correspond to either a small side s of a Type 1 triangle or it was already an entry point. For n sufficiently large, all lines issued from s in the direction of the geodesic of Σ_{∞} cross the same sides of the Delaunay polygonation of Σ_n before intersecting the edge of the traingulation corresponding to the boundary component ∂ of Σ_{∞} (see Figure 18. Thus, we obtain for any component of

 γ travelling from an entry point of Σ_{∞} a "lift" to Σ_n for *n* sufficiently large. Such a lift is a strip issued from the edge of the Delaunay triangulation that had been contracted to an entry point in Σ_{∞} in the process of constructing Σ_{∞} (this strip being reduced to a line segment if the entry point *p* was already an entry point in Σ_n).

Lift of γ to the whole surface. We are now ready to lift the whole geodesic to Σ_n . By hypothesis, γ goes across edges of type T. Such an edge e was in Σ_n a collection of adjacent triangles of Type 1 glued along long sides. γ had to enter e via either another edge of type T or a boundary component of the core dilation surface. At any rate, this transition corresponds in Σ_n to entering through the short side of one the adjacent triangles of Type 1. Let s_0 be this side.

Recall that we have the following: given two adjacent type 2 polygons P_1 and P_2 whose short sides are on the same side, then the polygon formed by the union of P_1 and P_2 has to be concave, see Figure 17. In particular, this implies that for n sufficiently large, all line segments issued from $s_0 \in \Sigma$ in the direction of γ only cross long sides of the finitely many polygons of Type 2 that are glued along. By definition, θ the direction of γ is not the limiting direction of the long side. Thus if n is sufficiently large, any line segment issued from a short side in the direction of γ is going to exit the collection of triangles of type 1 via the long side of one of the extremal triangles, which we call l.

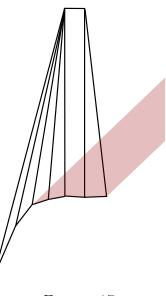


FIGURE 17

We can thus consider the strip issued from s_0 of line segment in direction θ which goes straight from s_0 to the boundary of the union of type 1 triangles. Furthermore, when n tends to infinity, the ratio between the intersection of this strip with the extremal long side l can be made arbitrarily small.

This strip issued from s_0 either enters a new collection of triangles of type 1 corresponding to another edge of type T in Σ_{∞} , for which l is now a short side, and the argument above can be repeated. Otherwise, it enters the core dilation surface via a side s which is the base of a lift of a part of γ in the core dilation surface, defined in paragraph 6.4. The strip issued at s_0 is from that point onwards contained within that lift until it hits the side of the triangulation corresponding to a boundary component of the core dilation surface of Σ_{∞} , see Figure 18. This side must be glued to either

24 ADRIEN BOULANGER, SELIM GHAZOUANI, AND GUILLAUME TAHAR

- a short side in a collection of type 1 triangles corresponding to an edge of type T in the limit;
- an edge of type T.

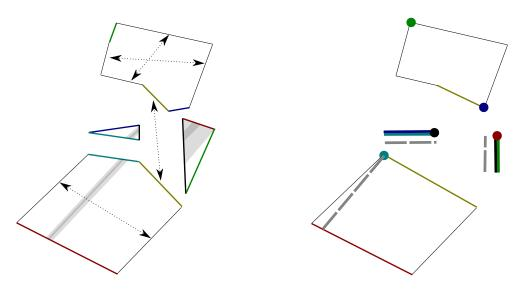


FIGURE 18

At any rate the argument can be carried over until the strip issued at s_0 gets back to s_0 . We have therefore managed to embed a strip in such a way that one extremity is glued to back to a segment in the interior of the other extremity (and the ratio between the extremity and the part to which the other extremity is glued can be made arbitrary small provided n is taken sufficiently large). This implies the existence of a cylinder of very large dilation ratio (which would be infinite if the lift of γ in Σ_n contains an edge of type T).

7. Proof of Theorem 1

In this Section we give a proof of Theorem 1, whose statement we recall for the convenience of the reader

Theorem 8. For any closed dilation surface Σ , there is a dense set of directions θ such that the directional foliation \mathcal{F}_{θ} has a periodic orbit. Equivalently, the set of directions covered by a cylinder is dense in the circle S^1 .

7.1. Reduction to Proposition 10. We first reduce the proof of Theorem 8 to a statement about exotic dilation surfaces. We assume by contradiction the existence of a dilation surface Σ_0 such that Σ_0 does not have any cylinder covering a direction in an angular sector (θ_1, θ_2) (thought as a subset of \mathbb{RP}^1 and not of S^1).

- Up to replacing Σ_0 by an element of its $SL(2, \mathbb{R})$ -orbit we can assume that (θ_1, θ_2) contains $[0, \frac{\pi}{2}]$.
- We consider the sequence defined by

$$\Sigma_n = \begin{pmatrix} e^n & 0\\ 0 & e^{-n} \end{pmatrix} \cdot \Sigma_0.$$

Up to passing to a subsequence, we can assume that $(\Sigma_n)_{n \in \mathbb{N}}$ Delaunay converges to an exotic dilation surface Σ_{∞} .

• Since the matrix $\begin{pmatrix} e^n & 0\\ 0 & e^{-n} \end{pmatrix}$ maps (θ_1, θ_2) onto an angular sector $(\theta_1(n), \theta_2(n))$ with $\theta_1(n) \to 0$ and $\theta_2(n) \to \pi$, by virtue of Proposition 7, any cylinder of Σ_{∞} is in the horizontal direction (and therefore is either a flat cylinder of an edge of type C).

We now want to control the moduli of cylinders of Σ_{∞} . We have the following Proposition, whose proof we postpone to paragraph 7.4.

Proposition 9. Let Σ be a dilation surface. There exists a constant $M = M(\Sigma)$ such that any cylinder in Σ has modulus less than Σ .

In particular the modulus of any dilation cylinder of Σ_0 is uniformly bounded by a constant M_0 . Consider such a cylinder C_0 , let θ_0 be its angle and $\lambda_0 > 1$ its multiplier. Recall that its modulus is $2\frac{\tan\frac{\theta_0}{2}}{\lambda-1}$. We make the following remark. The image of any angular sector (α_1, α_2) contained in the complement of (θ_1, θ_2) by a matrix of the form $\begin{pmatrix} e^n & 0\\ 0 & e^{-n} \end{pmatrix}$ is never more than $C|\alpha_2 - \alpha_1$ for a constant C depending only on (θ_1, θ_2) . Thus the modulus of any hyperbolic cylinder in Σ_n is never more than that of its pre-image in Σ_0 , up to multiplication by a constant depending only on θ_1 and θ_2 .

A similar but simpler argument guarantees that the images of flat cylinders in Σ_n have modulus uniformly bounded, independently on n. We thus get that cylinders in Σ_{∞} have uniformly bounded moduli.

Assuming the existence of a counterexample to Theorem 8, we have constructed a closed exotic dilation surface having the following property : all its cylinders are flat, horizontal with finite modulus. Theorem 8 is thus a consequence of the following Proposition.

Proposition 10. There is no closed exotic dilation surface all of whose cylinders are horizontal and have bounded modulus.

7.2. **Proof of Proposition 10.** The proof goes by induction on the complexity of the exotic dilation surface. We first prove the following claim to initialise the induction.

Lemma 11 (Initialisation of the induction). A closed exotic dilation surface of complexity 0 which does not contain an edge of type C has a closed geodesic in any direction that is not a direction of an edge or a boundary direction of an angular sector associated to a hole.

Proof. Consider any trajectory in a direction θ satisfying the hypothesis of the lemma. In a complexity 0 exotic dilation surface, a trajectory is just a sequences of edges. In the case where we exclude type C edges, such a trajectory either finishes in a hole or is eventually periodic. At any rate there is a closed geodesic in direction θ .

We can now carry out the induction. Assume that there is no closed exotic dilation surface of complexity less or equal to n satisfying the hypothesis of

Proposition 10. Now assume that there is one of complexity n + 1 that does, call it Σ . The core dilation surface of Σ is nonempty, thus Σ has saddle connections in at least two different directions (since it is polygonable). One can then assume that Σ_{∞} carries a non-vertical saddle connection, say in a direction d. Being given two directions d_1 and d_2 , we denote by $(g_t^{d_1,d_2})_{t\in\mathbb{R}}$ the Teichmüller flow (*i.e.* the flow generated by the associated one-parameter subgroup of $\mathrm{SL}(2,\mathbb{R})$) which contracts the direction d_1 and dilates the direction d_2 . The key tool we use to handle this case is contained in the statement of the following Proposition, whose proof we postpone to the next paragraph.

Proposition 12. Let Σ be a dilation surface with boundary and γ a saddle connection in direction d. For any $\theta \in]0, \pi[$, if the closure of the orbit in positive time of Σ under $g^{d,d+\theta}$ contains a dilation surface of same complexity as the one of Σ then γ must be on the boundary of a hyperbolic cylinder of angle θ .

By Lemma 6 the orbit of Σ under g^d has an accumulation point Σ_{∞} . The action of the flow decreases the moduli of every vertical cylinder of Σ so that Σ_{∞} also satisfies to the assumption of Proposition 10. Then, Proposition 14 implies that Σ_{∞} has strictly smaller complexity than Σ since we assumed that the only cylinders that carries Σ_{∞} are vertical, which contradicts the induction hypothesis.

7.3. **Proof of Proposition 12 (lowering the complexity).** This subsection is devoted to the proof of Proposition 12. We simplify a bit the statement of Proposition 12 by making the two following remarks

- one can only take into account the dilation part of the exotic dilation surface, a dilation surface with boundary, since the complexity is defined through it;
- once can conjugate everything by an element of $SL_2(\mathbb{R})$ mapping the direction d to the vertical one and $d + \theta$ to the horizontal;

Proposition 12 is then equivalent to

Proposition 13. Let Σ_0 a dilation surface with boundaries that carries a horizontal saddle connection and whose orbit under the Teichmüller flow contains a dilation surface with same complexity, then the saddle connection must be the boundary of at least one periodic hyperbolic cylinder of angle $\pi/2$.

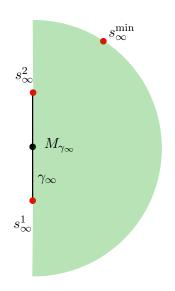
Proof. By assumption, there is a dilation surface Σ_{∞} with the same complexity as Σ_0 together with a sequence of times $t_n \xrightarrow[n\to\infty]{} \infty$ such that $\Sigma_n := g_{t_n}(\Sigma_0) \xrightarrow[n\to\infty]{} \Sigma_{\infty}$. Note that the property 'carrying a horizontal saddle connection' is a closed property as well as invariant under the action of the Teichmüller flow. In particular, the images of the saddle connection γ must not to collapse for otherwise we will have collided 2 singularities which would have lowered the complexity of Σ_{∞} , contradicting the main assumption of Proposition 12. Therefore, one knows a priori that Σ_{∞} has a horizontal saddle connection γ_{∞} . We will no longer use the assumption on the complexity of Σ_{∞} . The key point of the proof is the

Lemma 14. With the notation introduced in Theorem 13 and the paragraph above. The saddle connection γ_{∞} of Σ_{∞} is the boundary of a periodic hyperbolic cylinder of angle $\pi/2$.

Let us postpone the proof of the above key lemma to see first how to use it in order to get the conclusions of Theorem 13. Since the property 'carrying a hyperbolic cylinder (not necessary of angle $\pi/2$) whose boundary is a given horizontal saddle connection' is open and invariant under the Teichmüller flow, one knows that Σ_0 also carries a hyperbolic cylinder whose boundary is a horizontal saddle connection. Such a cylinder must be periodic (of angle $\pi/2$) since any other angle would lead to a divergent orbit under the Teichmüller flow, contradicting the assumption of Theorem 13.

Proof of Proposition 14. In order to show that Proposition 14 holds, we shall use the developing map associated to the middle point $M_{\gamma_{\infty}}$ of the saddle connection γ_{∞} .

We denote by s_{∞}^1 and s_{∞}^2 the 2 singularities on the boundary of γ_{∞} . We start by choosing a 'side' of γ_{∞} ; if γ_{∞} is on the boundary of Σ_{∞} , we choose the 'side' of it toward the interior of the dilation surface and if γ_{∞} is not then we choose whichever side (the other choice of side will give us another cylinder in this case). Let us define the 'closest' singularity s_{∞}^{\min} to γ_{∞} (with respect to the choice made on the developing map) on the left of γ as the first singularity encountered when developing disks from $M_{\gamma_{\infty}}$ in the (closed) half plane whose boundary is γ_{∞} which is not either s_{∞}^1 or s_{∞}^2 , as illustrated on the right.



The key point is to show that s_{∞}^{\min} is aligned with γ_{∞} . In order to show it, we argue by contradiction (we could have argued by considering the contrapositive of the statement but we decided not to for the sake of clarity). Assume that s_{∞}^{\min} is included in the open half plane left delimited by γ_{∞} . We will reach our contradiction by exhibiting another singularity which is closer to γ_{∞} . In order to do so, we rely on the assumption that Σ_{∞} is accumulated by images under the Teichmüller flow of Σ_0 . For any $n \in \mathbb{N}$ we denote analogously by γ_n the horizontal saddle connection $g_{t_n}(\gamma)$ of Σ_n , by $(s_n^i)_{i \in \{1,2\}}$ the two endpoints of γ_n , by M_{γ_n} the midpoint of γ_n and by s_n^{\min} the closest point to γ_n as defined above. Since developing maps are continuous and since we assumed that $\Sigma_n \xrightarrow[n\to\infty]{} \Sigma_{\infty}$, all the quantities indexed by n must converge toward their ∞ -indexed quantity through the developing map associated to M_{γ_n} . In particular for all ϵ one can find n large enough such that all $m \ge n$ all the quantities introduces above are ϵ close, see Figure 19. Let then m > nsuch that $t_m - t_n \ge 1$. By construction we have $g_{t_n-t_m}(\Sigma_m) = \Sigma_n$. Note that $t_n - t_m \le -1$ so that the Teichmüller flow is now dilating (by a definite amount independent on n, m and ϵ) in the horizontal direction and contracting the vertical one. Note also that the image of s_m^{\min} under $g_{t_n-t_m}$ must be a singularity of Σ_m . Since ϵ is arbitrary, one can take it as small as for the singularity $g_{t_n-t_m}(s_m^{\min})$ to be closer to γ_n than s_m^{\min} , see Figure 19, which gives the desired contradiction.

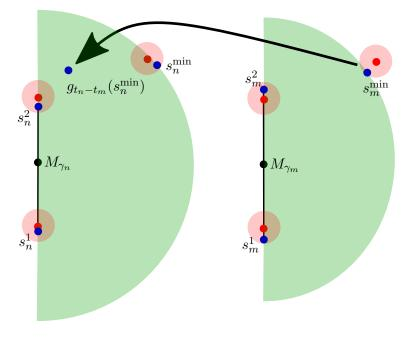


FIGURE 19. The quantity ϵ here corresponds to the radii of all small red circles. The assumption that Σ_{∞} is the limit of the Σ_{nn} allows us to measure with respect to all the developing maps making errors of size ϵ at most with respect to what will be measured with the developing map of Σ_{∞} . The red dots corresponds to the singularity of Σ_{∞} . On the left what happens on Σ_n and on the right on Σ_m . The two faded disks correspond to the definitions of s_n^{\min} and s_m^{\min} . The arrow symbolises that s_m^{\min} should be map to a singularity closed to γ_n that s_n^{\min} .

In particular, we proved that there is another horizontal saddle connection continuing γ_{∞} , the one relating s_{∞}^{\min} and one of the two endpoints of γ_{∞} . One can now repeat the previous argument with this new saddle connection together with γ_{∞} to get another horizontal saddle connection continuing the two previous ones. In the end, one is left with a sequence of saddle connections continuing one another. Since there are at most finitely many horizontal saddle connections in a dilation surface, such a sequence must be periodic. The concatenation of these horizontal saddle connections form a closed curve. Since any two consecutive saddle connections differ only by an angle π , this curve becomes simple if moved slightly toward the left. Such a simple curve must be the boundary of a cylinder and the angle of such a cylinder must be $\pi/2$ for otherwise, repeating the argument of the beginning of this proof, Σ_{∞} would not be in the closure of the Teichmüller orbit of Σ_0 .

7.4. Proof of Proposition 9. We will need the following lemma.

Lemma 15. If C_1 and C_2 are cylinders in a dilation surface, if $C_1 \cap C_2 \neq \emptyset$, the modulus of one of the two cylinders is less than 1.

Proof. A cylinder can always be presented as a trapezoid as in the Figure 20 below.

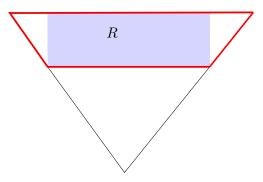


FIGURE 20. The modulus of a cylinder is the modulus of a rectangle inscribed in it.

The modulus of a cylinder is exactly the ratio length/height of the rectangle R inscribed in the trapezoid. Consider two cylinders C_1 , C_2 whose corresponding rectangles have respective heights h_1, h_2 and lengths l_1, l_2 . If C_1 and C_2 intersect (see Figure 21) we see that $l_1 \ge h_2$ and $l_2 \ge h_1$. Let $M_i = \frac{l_i}{h_i}$ be the modulus of C_i . We see that

$$M_1 M_2 \le 1.$$

In particular at least either M_1 or M_2 is less than 1.

We can now prove Proposition 9. Assume that there are cylinders of arbitrary large moduli. Since two different cylinders always define two different free homotopy class, we can always find arbitrary cylinders of arbitrarily large moduli which intersect. This contradicts Lemma 15.

References

- [DFG19] Eduard Duryev, Charles Fougeron, and Selim Ghazouani. Dilation surfaces and their Veech groups. J. Mod. Dyn., 14:121–151, 2019.
- [GM69] Detlef Gromoll and Wolfgang Meyer. Periodic geodesics on compact riemannian manifolds. Journal of Differential Geometry, 3(3-4):493 – 510, 1969.

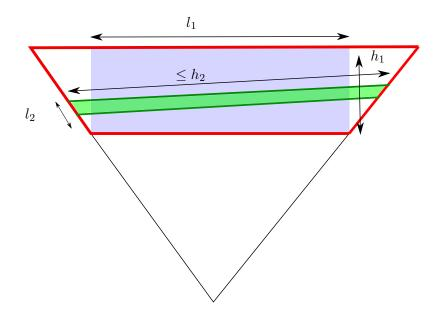


FIGURE 21. Two cylinders intersecting : the green and blue rectangles are the rectangles whose moduli are that of the respective cylinders.

- [Mas86] Howard Masur. Closed trajectories for quadratic differentials with an application to billiards. *Duke Math. J.*, 53(2):307–314, 1986.
- [MS91] Howard Masur and John Smillie. Hausdorff dimension of sets of nonergodic measured foliations. Ann. of Math. (2), 134(3):455–543, 1991.
- [Vee97] W. A. Veech. Delaunay partitions. *Topology*, 36(1):1–28, 1997.

A. BOULANGER, INSTITUT MATHÉMATIQUE DE MARSEILLE, AIX-MARSEILLE UNIVERSITÉ, TECHNOPÔLE CHÂTEAU-GOMBERT 39, RUE FRÉDÉRIC JOLIOT-CURIE, MARSEILLE CEDEX 13

E-mail address: adrien.boulanger@univ-amu.fr