Effect of non-unitary mixing on the mass hierarchy and CP violation determination at the Protvino to ORCA experiment

Daljeet Kaur,^{1,*} Nafis Rezwan Khan Chowdhury,^{2,3,†} and Ushak Rahaman^{4,2,‡}

¹SGTB Khalsa College, University of Delhi, New Delhi-110007, India ²IFIC – Instituto de Física Corpuscular (Univ. de Valéncia – CSIC)

Catedrático José Beltrán, 2, E-46980 Paterna, España

³Department of Physics and Astronomy, University of Utah,

115 S. 1400 E., Salt Lake City, Utah 84112

⁴Centre for Astro-Particle Physics (CAPP) and Department of Physics,

University of Johannesburg, PO Box 524, Auckland Park 2006, South Africa

Abstract

In this paper, we have estimated the neutrino mass ordering and the CP violation sensitivity of the proposed Protvino to ORCA (P2O) experiment after 6 years of data-taking. Both unitary and non-unitary 3×3 neutrino mass mixing have been considered in the simulations. A forecast analysis deriving possible future constraints on non-unitary parameters at P2O have been performed.

Keywords: Neutrino Mass Hierarchy, Leptonic CP-violation, non-unitarity

^{*} Email Address: daljeet.kaur97@gmail.com

[†] Email Address: nafis.chowdhury@ific.uv.es; Email Address:nafis.chowdhury@utah.edu

[‡] Email Address: ushakr@uj.ac.za; Email Address: ushak.rahaman@ific.uv.es

Parameters	NH	IH
$\theta_{12}/^o$	$33.44_{-0.74}^{+0.77}$	$33.45_{-0.75}^{+0.78}$
$\theta_{23}/^o$	$49.2_{-1.2}^{+0.9}$	$49.3_{-1.1}^{+0.9}$
$\theta_{13}/^o$	$8.57_{-0.12}^{+0.12}$	$8.60_{-0.12}^{+0.12}$
$\delta_{ m CP}/^o$	197^{+24}_{-24}	282^{+26}_{-30}
$\frac{\Delta_{21}}{10^{-5}\mathrm{eV}^2}$	$7.42^{+0.21}_{-0.20}$	$7.42_{-0.20}^{+0.21}$
$\frac{\Delta_{3l}}{10^{-3}\mathrm{eV}^2}$	$2.517^{+0.026}_{-0.028}$	$-2.498^{+0.028}_{-0.028}$

TABLE I: Global best-fit values of neutrino oscillation parameters [1, 2]. $\Delta_{3l} = \Delta_{31} > 0$ ($\Delta_{32} < 0$) for NH (IH).

I. INTRODUCTION

Neutrino oscillation is parameterised by the the mixing of three mass eigen states into three flavour states by the following mixing scheme:

$$\begin{bmatrix} \nu_e \\ \nu_\mu \\ \nu_\tau \end{bmatrix} = U \begin{bmatrix} \nu_1 \\ \nu_2 \\ \nu_3 \end{bmatrix}, \qquad (1)$$

where the vector on the left (right) hand side denotes the neutrino flavour (mass) eigen states. U is the 3 × 3 unitary PMNS mixing matrix parameterised as

$$U = \begin{bmatrix} c_{13}c_{12} & s_{12}c_{13} & s_{13}e^{-i\delta_{\rm CP}} \\ -s_{12}c_{23} - c_{12}s_{23}s_{13}e^{i\delta_{\rm CP}} & c_{12}c_{23} - s_{12}s_{23}s_{13}e^{i\delta_{\rm CP}} & s_{23}c_{13} \\ s_{12}s_{23} - s_{13}c_{12}c_{23}e^{i\delta_{\rm CP}} & -c_{12}s_{23} - s_{13}c_{23}s_{12}e^{i\delta_{\rm CP}} & c_{23}c_{13} \end{bmatrix},$$
(2)

where $c_{ij} = \cos \theta_{ij}$ and $s_{ij} = \sin \theta_{ij}$. Thus neutrino oscillation probabilities depend on three mixing angles θ_{12} , θ_{13} , and θ_{23} , one CP violating phase δ_{CP} , and two independent mass squared differences $\Delta_{21} = m_2^2 - m_1^2$ and $\Delta_{31} = m_3^2 - m_1^2$. m_i is the mass of the mass eigen state ν_i . Among these parameters, θ_{12} and Δ_{21} have been measured in the solar neutrino experiments [3, 4], $|\Delta_{31}|$ and $\sin^2 2\theta_{23}$ have been measured in atmospheric neutrino experiments [5] and long base line accelerator neutrino experiments like MINOS [6]. The reactor neutrino experiments measured θ_{13} [7–9]. In table I, we have noted down the present global best-fit values of neutrino oscillation parameters. The current unknowns are the sign of Δ_{31} , δ_{CP} and the octant of θ_{23} . Depending on the sign of Δ_{31} , two scenarios are possible: a. Normal Hierarchy (NH): $m_3 >> m_2 > m_1$ and b. Inverted Hierarchy (IH): $m_2 > m_1 >> m_3$. The long baseline accelerator neutrino experiments NO ν A [10] and T2K [11] are currently taking data in both neutrino and anti-neutrino mode to observe both muon disappearances and electron appearances in the detector and are expected to measure the unknowns. However, their recent results [12, 13] show tension between the allowed regions in the $\sin^2 \theta_{23} - \delta_{CP}$ plane, with NO ν A excluding T2K best-fit point at 90% confidence level and T2K excluding NO ν A best-fit point at 3 σ . If this trend continues with the future data, upcoming long baseline accelerator experiments like DUNE [14] and T2HK [15] will play vital role in resolving the tension.

Apart from the tension in the $\sin^2 \theta_{23} - \delta_{CP}$ plane, the latest data from NO ν A and T2K also fail to make any distinction between the two hierarchies [16]. Therefore, it's really important for the future experiments to distinguish between the two hierarchies. Atmospheric neutrino experiments with multi-megaton ice/water Cherenkov detectors, like PINGU [17] and KM3NeT [18], can provide large statistics, however their mass hierarchy sensitivity is limited by the uncertainties in the flux. Careful analysis to minimise these uncertainties using dedicated detector specific simulations have been done and it has been shown that it is possible to achieve $\simeq 3 \sigma$ hierarchy sensitivity after 3-4 years of data taking [19]. However the CP sensitivity is rather low unless future upgrade is possible [20].

Combining multi megaton water/ice Cherenkov detector with accelerator neutrino source over a very long baseline to explore the hierarchy and CP sensitivity has been considered in literature [21–26]. In ref. [27], the hierarchy and CP sensitivity of a possible future experiment with beam from Fermilab towards the ORCA detector of KM3NeT collaboration was discussed. Ref. [28] discussed the physics potential of an experiment with beam from Protvino to Orca (P2O). In 2019, the letter of intent (LOI) of the P2O experiment came out [29]. The fluxes used in the LOI was less optimistic than the ones used in ref. [28]. Therefore it is important to explore the physics potential of the P2O with the updated beam.

Apart from measuring the standard oscillation parameter, future long baseline accelerator neutrino experiments will explore beyond Standard Model (BSM) physics [30]. Recently, there have been studies where BSM physics has been used to resolve the tension between the NO ν A and T2K. In ref. [31, 32] non-standard neutral current interaction during propagation has been used to resolve this tension, while in ref. [33] same has been done with CPT violating Lorentz invariance violation. Ref. [34] tried to probe non-unitary mixing with the recent NO ν A and T2K data. They found out that the tension between the two experiments can be reduced with non-unitarity and that both the experiments prefer non-unitary mixing. They also showed that the signature of non-unitarity in these two experiments have grown stronger over the years. However, a recent paper [35] showed that the short baseline experiments NOMAD and NuTeV prefer unitary mixing and put strong constraints on non-unitary parameters. This means that the short baseline experiments data have a tension with the long baseline data from the NO ν A and T2K. Thus it is important to explore the effects of non-unitary mixing with different baselines and energy.

Earlier, effects of non-unitary parameters on the determination of unknown neutrino oscillation parameters in long baseline experiments like NO ν A, T2K, DUNE, T2HK and TNT2K have been discussed in ref. [36–40]. Ref. [41] explored the role of neutral current measurements in measuring the bounds on non-unitary parameters. In this paper, we have studied the effect of non-unitary mixing on the determination of hierarchy and CP violation in P2O experiment. In section II, we have discussed the detail of the P2O experiment. Neutrino oscillation probabilities with unitary and non-unitary mixing have been discussed in section III. The physics sensitivities to determine hierarchy both with unitary and non-unitary mixing schemes. The future constraints on non-unitary parameters from P2O experiment have been discussed in section VI. The conclusion has been drawn in section VII.

II. EXPERIMENTAL DETAILS

ORCA (Oscillation Research with Cosmics in the Abyss) is the low energy component of the KM3NeT Consortium [18], housing two detectors in the Mediterranean sea. It is located about 40 km off the coast of Toulon, France, at a depth of ~ 2450 m. Upon completion ORCA will house 115 strings with an effective volume of ~ 5 MT. The water Cherenkov detector is optimized for the study of atmospheric neutrino oscillations in the energy range of 3 to 100 GeV with the primary goal to determine the neutrino mass ordering. A 3 σ sensitivity to mass hierarchy is expected after 3 years of full-ORCA data taking [29]. ORCA will provide a complimentary measurement of Δ_{32} and θ_{23} , measure the ν_{τ} flux normalisation, and probe a variety of new physics scenarios namely, sterile neutrinos, non-standard interactions, neutrino decay and so on. Currently, 6 ORCA lines are live and taking data since an year.

The Protvino accelerator complex, situated at 100 km south of Moscow, sits a U-70 accelerator. The baseline between Protvino and ORCA is roughly 2595 km. A beam power of 90 kW, corresponding to 0.8×10^{20} protons on target (POT) per year [29] is expected. However, there is a proposal to upgrade the beam power to 450 kW [29].

In ref. [28], the analyses have been done assuming an optimistic beam power of 450 kW. In this work, we have taken a conservative approach followed in the P2O LOI [29]. To do so, we have first matched the expected event numbers with the LOI [29]. To calculate event numbers, the GLoBES [42, 43] simulation package has been used. For energy smearing, GLoBES incorporates a Gaussian resolution function:

$$R^{c}(E, E') = \frac{1}{\sqrt{2\pi}} e^{-\frac{(E-E')^{2}}{2\sigma^{2}(E)}},$$
(3)

where E is the true neutrino energy and E' is the reconstructed neutrino energy. The energy resolution is parameterised by:

$$\sigma(E) = \alpha E + \beta \sqrt{E} + \gamma. \tag{4}$$

Values of $\alpha = 0$, $\beta = 0$, and $\gamma = 0.4$ are assumed in this work.

Depending on the Cherenkov signatures of the outgoing lepton from the ν_e and ν_{μ} CC and NC interactions, two distinct event topologies are observed at the detector: track-like and shower-like events. ν_{μ} CC and those ν_{τ} CC interactions with muonic τ decays mostly account for track-like topology. The shower-like topology has events from ν_e CC, ν_{τ} CC interactions with non-muonic τ decays and NC interactions of all flavours.

For the disappearance channels, the signal comes from ν_{μ} CC events, and the backgrounds come from NC and tau events. For appearance channels, the signal comes from ν_e CC events and the backgrounds come from ν_{τ} CC events, NC events and also the mis-identification. In our analysis, we have modified GLoBES to match the expected event rates given in ref. [29]. The energy distributions of the expected neutrino events across various channels after 3 years of running in the neutrino mode (corresponding to 2.4×10^{20} POT) are shown in Figure 1.

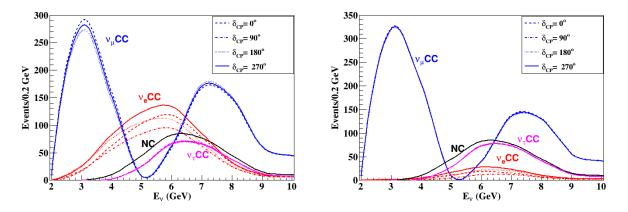


FIG. 1: Energy distribution of the expected number of beam neutrino events that would be detected by ORCA after 3 years of running for 4 different values of the CP phase for the case of normal (left panel) and inverted (right panel) neutrino mass ordering. $\theta_{23} = 45^{\circ}$ is assumed. The x-axis shows the true neutrino energy.

III. OSCILLATION PROBABILITIES WITH UNITARY AND NON-UNITARY MIXING

The standard unitary neutrino oscillation probability with matter effect for uniform matter density can be written as [44]

$$P_{\mu e} \simeq \sin^2 2\theta_{13} \sin^2 \theta_{23} \frac{\sin^2 \hat{\Delta} (1 - \hat{A})}{(1 - \hat{A})^2} + \alpha \cos \theta_{13} \sin 2\theta_{12} \sin 2\theta_{13} \sin 2\theta_{23} \cos(\hat{\Delta} + \delta_{\rm CP}) \frac{\sin \hat{\Delta} \hat{A}}{\hat{A}} \frac{\sin \hat{\Delta} (1 - \hat{A})}{1 - \hat{A}}, \qquad (5)$$

where $\alpha = \frac{\Delta_{21}}{\Delta_{31}}$, $\hat{\Delta} = \frac{\Delta_{31}L}{4E}$ and $\hat{A} = \frac{A}{\Delta_{31}}$. A is the Wolfenstein matter term [45], given by $A = 2\sqrt{2}G_F N_e E$, where E is the neutrino beam energy and L is the length of the baseline. Anti-neutrino oscillation probability $P_{\bar{\mu}\bar{e}}$ can be obtained by changing the sign of A and δ_{CP} in eq. 5. The oscillation probability mainly depends on hierarchy (sign of Δ_{31}), octant of θ_{23} and δ_{CP} , and precision in the value of θ_{13} . This dependency leads to eight fold degeneracy [46–56]. Since the Reactor neutrino experiments [7–9] have measured θ_{13} precisely and thus broke the eight fold degeneracy into 1 + 3 + 3 + 1 pattern [57, 58].

The hierarchy- δ_{CP} degeneracy is important for experiments like NO ν A and T2K, making it impossible to determine the hierarchy when NH (IH) and $0 < \delta_{CP} < 180^{\circ}$ ($-180^{\circ} < \delta_{CP} <$ 0) is the true hierarchy- δ_{CP} combination chosen by nature. We call $0 < \delta_{CP} < 180^{\circ}$ upper

half plane (UHP), and $-180^{\circ} < \delta_{CP} < 0$ lower half plane (LHP) of δ_{CP} . In eq. 5, NH (IH) enhances (suppresses) $P_{\mu e}$, while $\delta_{\rm CP}$ in UHP (LHP) suppresses (enhances) $P_{\mu e}$. Thus the value of probabilities for NH and $\delta_{\rm CP}$ in UHP, and IH and $\delta_{\rm CP}$ in LHP are close to each other, making these two combinations as the unfavourable hierarchy- δ_{CP} combinations. On the other hand, for the combinations NH- δ_{CP} in LHP, and IH- δ_{CP} in UHP, the values of $P_{\mu e}$ are well separated. These two are the favourable hierarchy- $\delta_{\rm CP}$ combinations. Hierarch- $\delta_{\rm CP}$ degeneracy exists for $P_{\mu\bar{e}}$ as well. However, this degeneracy can be broken in the case of bi-magic baseline 2540 km, as shown in ref. [59]. The P2O baseline 2595 km is very close to the bi-magic baseline, and hence the special effects enhancing the hierarchy sensitivity of bi-magic baseline are also present in the case of P2O as well. In fig. 2, we have shown the oscillation probabilities $P_{\mu e}$ and $P_{\bar{\mu}\bar{e}}$ as a function of energy for P2O and for different hierarchy and $\delta_{\rm CP}$ values as mentioned in the plot. The other oscillation parameters have been fixed at values mentioned in table I. We have only plotted probabilities pertaining to $\delta_{\rm CP}$ values -90° and 90° . All other $\delta_{\rm CP}$ values fall in between. It can be easily noticed that the hierarchy- $\delta_{\rm CP}$ degeneracy gets broken and hierarchy can be determined even for the unfavourable hierarchy- $\delta_{\rm CP}$ combinations. However, for $P_{\mu e}$, the separation between $\text{NH-}\delta_{\text{CP}} = +90^{\circ}$, and $\text{IH-}\delta_{\text{CP}} = -90^{\circ}$ is least compared to other hierarchy- δ_{CP} combinations. But for $P_{\mu\bar{e}}$, the separation between these two hierarchy- $\delta_{\rm CP}$ combinations is maximum. Thus, in case of P2O addition have anti-neutrino run will have better hierarchy sensitivity than only neutrino run for NH- δ_{CP} in UHP, and IH- δ_{CP} in LHP.

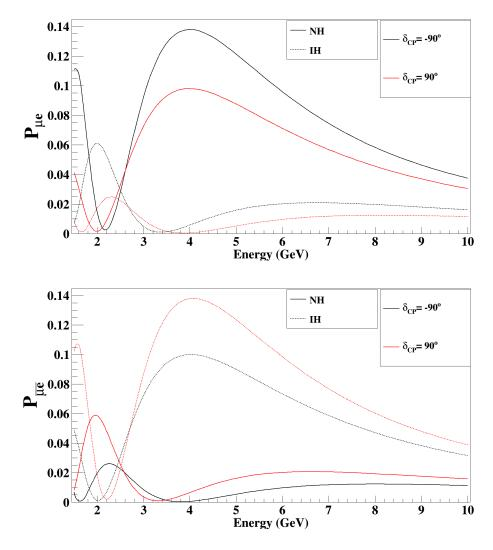


FIG. 2: (Anti-) Neutrino appearance probability as a function of energy in the upper (lower) panel assuming NH and IH with standard unitary oscillation parameters given in Table I for $\delta_{cp} = -90^{\circ}$ and $\delta_{cp} = +90^{\circ}$

Another degeneracy affecting the hierarchy sensitivity of the long baseline accelerator neutrino experiments is the octant-hierarchy sensitivity [58, 60]. As explained in ref. [58, 60], $P_{\mu e}$ gets a positive (negative) boost due to both hierarchy and octant when the hierarchy is NH (IH) and the octant of θ_{23} is HO (LO). Therefore, HO-NH and LO-IH are well separated from each other and they are the favourable octant-hierarchy combinations. When the hierarchy is NH (IH), and θ_{23} is in LO (HO), $P_{\mu e}$ gets a positive (negative) boost due to hierarchy and negative (positive) boost due to octant. Therefore LO-NH and HO-IH are two unfavourable octant-hierarchy combinations in the long baseline experiments like NO ν A and T2K. This octant-hierarchy degeneracy can be broken down by anti-neutrino run. However, as we can see from fig. 3 that the in case of P2O, octant-hierarchy degeneracy is not present even for the neutrino run. This is also because of the magic-baseline property of P2O. But even then, anti-neutrino run provides better separation between the unfavourable octanthierarchy combinations. To generate the probability plots, we considered $\sin^2 \theta_{23} = 0.45$ (0.57) for LO (HO).

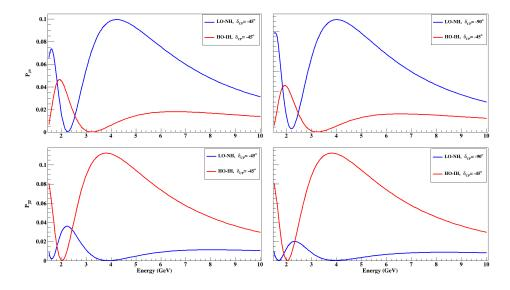


FIG. 3: $\nu_{\mu} \rightarrow \nu_{e}$ probability plots for LO-NH, and HO-IH and for different δ_{CP} values. The upper (lower) panel is for neutrino (anti-neutrino) probability. We considered $\sin^{2} \theta_{23} = 0.45$ (0.57) for LO (HO).

In the case of non-unitary mixing, the mixing matrix is defined as [61]

$$N = N_{NP} U_{3\times 3} = \begin{bmatrix} \alpha_{00} & 0 & 0 \\ \alpha_{10} & \alpha_{11} & 0 \\ \alpha_{20} & \alpha_{21} & \alpha_{22} \end{bmatrix} U_{\text{PMNS}}.$$
 (6)

The mixing between flavour states and mass eigenstates can be written as

$$|\nu_{\beta}\rangle = \sum_{i=1}^{3} N_{\beta i} |\nu_{i}\rangle,$$
 (7)

where β denotes the flavour states and *i* denotes the mass eigenstates. The evolution of neutrino mass eigenstates during the propagation, can be written as

$$i\frac{d}{dt}|\nu_i\rangle = H_{\rm vac}|\nu_i\rangle,\tag{8}$$

where $H_{\rm vac}$ is the Hamiltonian in vacuum and it is defined as

$$H_{\rm vac} = \frac{1}{2E} \begin{bmatrix} 0 & 0 & 0 \\ 0 & \Delta_{21} & 0 \\ 0 & 0 & \Delta_{31} \end{bmatrix}$$
(9)

The non-unitary neutrino oscillation probability in vacuum can be written as

$$P_{\mu e}^{\rm NU}(\rm vac) = \sum_{i,j}^{3} N_{\mu i}^{*} N_{ei} N_{\mu j} N_{ej}^{*} - 4 \sum_{j>i}^{3} Re \left[N_{\mu j} N_{ej} N_{\mu i} N_{ei}^{*} \right] \sin^{2} \left(\frac{\Delta_{ji} L}{4E} \right) + 2 \sum_{j>i}^{3} Im \left[N_{\mu j}^{*} N_{ej} N_{\mu i} N_{ei} \right] \sin \left(\frac{\Delta_{ji} L}{2E} \right).$$
(10)

If written explicitly neglecting the cubic products of α_{10} , $\sin \theta_{13}$, and Δ_{21} , the oscillation probability takes the form [61]

$$P_{\mu e}^{\rm NU}(\rm vac) = (\alpha_{00}\alpha_{11})^2 P_{\mu e}^{SO} + \alpha_{00}^2 \alpha_{11} |\alpha_{10}| P_{\mu e}^I + \alpha_{00}^2 |\alpha_{10}|^2.$$
(11)

 $P^{SO}_{\mu e}$ is the standard three flavour unitary neutrino oscillation probability in vacuum and can be written as

$$P_{\mu e}^{SO} = 4\cos^2\theta_{12}\cos^2\theta_{23}\sin^2\theta_{12}\sin^2\left(\frac{\Delta_{21}L}{4E}\right) +4\cos^2\theta_{13}\sin^2\theta_{13}\sin^2\theta_{23}\sin^2\left(\frac{\Delta_{31}L}{4E}\right) +\sin(2\theta_{12})\sin\theta_{13}\sin(2\theta_{23})\sin\left(\frac{\Delta_{21}L}{2E}\right)\sin\left(\frac{\Delta_{31}L}{4E}\right)\cos\left(\frac{\Delta_{31}L}{4E}-I_{123}\right), \quad (12)$$

and

$$P_{\mu e}^{I} = -2 \left[\sin(2\theta_{13}) \sin \theta_{23} \sin \left(\frac{\Delta_{31}L}{4E} \right) \sin \left(\frac{\Delta_{31}L}{4E} + I_{NP} - I_{012} \right) \right] - \cos \theta_{13} \cos \theta_{23} \sin(2\theta_{12}) \sin \left(\frac{\Delta_{21}L}{2E} \right) \sin(I_{NP}),$$
(13)

where $I_{012} = -dcp = \phi_{10} - \phi_{20} + \phi_{21}$, and $I_{NP} = \phi_{10} - \operatorname{Arg}(\alpha_{10})$. ϕ_{ij} s are the phases associated with $\alpha_{ij} = |\alpha_{ij}|e^{i\phi_{ij}}$. It should be noted that non-unitary parameters α_{00} , α_{11} , and α_{10} have most significant effects on $P_{\mu e}^{\text{NU}}(\text{vac})$.

While, propagating through matters, the neutrinos undergo forward scattering and the neutrino oscillation probability gets modified due to interaction potential between neutrino and matter. In case of non-unitary mixing, the CC and NC interaction Lagangian is given as

$$\mathcal{L} = V_{\rm CC} \sum_{i,j} N_{ei}^* N_{ej} \bar{\nu}_i \gamma^0 \nu_j + V_{\rm NC} \sum_{\alpha,i,j} N_{\alpha i}^* N_{\alpha j} \bar{\nu}_i \gamma^0 \nu_j, \qquad (14)$$

where $V_{\rm CC} = \sqrt{2}G_F N_e$, and $V_{\rm NC} = -G_F N_n/\sqrt{2}$ are the potentials for CC and NC interactions respectively. Therefore, the effective Hamiltonian becomes

$$H_{\text{matter}}^{\text{NU}} = \frac{1}{2E} \begin{bmatrix} 0 & 0 & 0\\ 0 & \Delta_{21} & 0\\ 0 & 0 & \Delta_{31} \end{bmatrix} + N^{\dagger} \frac{1}{2E} \begin{bmatrix} V_{\text{CC}} + V_{\text{NC}} & 0 & 0\\ 0 & V_{\text{NC}} & 0\\ 0 & 0 & V_{\text{NC}} \end{bmatrix} N$$
(15)

The non-unitary neutrino oscillation probability after neutrinos travel through a distance L is given as

$$P_{\alpha\beta}(E,L) = |\langle \nu_{\beta}|\nu_{\alpha}(L)\rangle|^{2} = \left|\left(Ne^{-iH_{\text{matter}}^{\text{NU}}L}N^{\dagger}\right)_{\beta\alpha}\right|^{2}$$
(16)

A detailed description of non-unitary neutrino oscillation probability in presence of matter effect has been discussed in ref. [34, 62–64].

Probability plots for P2O with the standard and with non-unitary oscillations have been plotted for $[\phi_{10} = 0, +90 \text{ and } -90 \text{ degree}]$ for different values of δ_{cP} under Normal hierarchy and Inverted hierarchy for neutrinos and anti-neutrinos separately. Oscillation parameters used for probability plots are given in table II. Please note that apart from α_{00} , α_{10} , and α_{11} , all other non-unitary parameters have been fixed at their unitary values. This is because α_{00} , α_{10} , and α_{11} have maximum effects on the oscillation probability, and in this paper, we will concentrate on the effects of these three parameters on the physics potential of P2O. We have used the software GLoBES [42, 43] to calculate both unitary and non-unitary oscillation probabilities. For non-unitary oscillation probabilities, GLoBES has been modified aptly to include non-unitary mixing. Figure 4, 5 and 6 shows the neutrino and anti neutrino probability plots corresponding to $\phi_{10} = 0$, +90 and -90 degree respectively.

Standard osc. parameters	NH	IH
$\Delta_{32} \ (eV^2)$	$2.52e^{-3}$	$2.512e^{-3}$
$\Delta_{21} \ (eV^2)$	$7.6e^{-5}$	$7.6e^{-5}$
$\sin^2 \theta_{23}$	0.582	0.582
$\sin^2 \theta_{13}$	0.02240	0.02263
δ_{CP} (degree)	0,90,180,360	0,90,180,360
Non unitary parameters	(both NH and IH)	
α_{00}	0.93	
α_{10}	$3.6e^{-2}$	
α_{11}	0.95	
α_{20}	0	
α_{21}	0	
α_{22}	1.0	
ϕ_{10}	0,+90,-90	
ϕ_{20}	0	
ϕ_{21}	0	

TABLE II: The neutrino and anti-neutrino oscillation parameters and their range used for probability plots

From figures 4 and 5, it is evident that when $\phi_{10}=0$, P2O has good discrimination potential between unitary and non-unitary mixing at the peak energy in both appearance and disappearance channels, for both neutrino and anti-neutrino mode and for all the values of δ_{CP} and both the hierarchies. When $\phi_{10} = 90^{\circ} (-90^{\circ})$, P2O cannot discriminate between unitary and non-unitary mixing for $\delta_{CP} = -90^{\circ} (90^{\circ})$ in the appearance channel for both neutrino and anti-neutrino modes, when NH is the true hierarchy. However, for all other δ_{CP} values, the discrimination potential between the two mixing schemes is quite good for both the channels, modes and hierarchies. These features have been illustrated in figures 6-9.

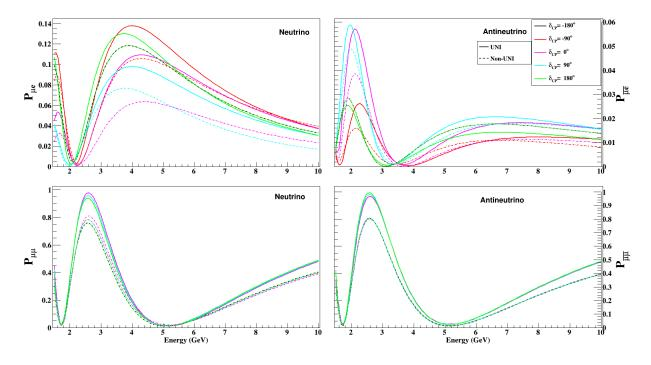


FIG. 4: Neutrino and Anti-neutrino appearance (top row) and disappearance (bottom row) probability plots assuming NH with standard oscillation parameters and with non-unitary parameters as given in Table II for $\phi_{10} = 0^{\circ}$ for different true values of δ_{cp}

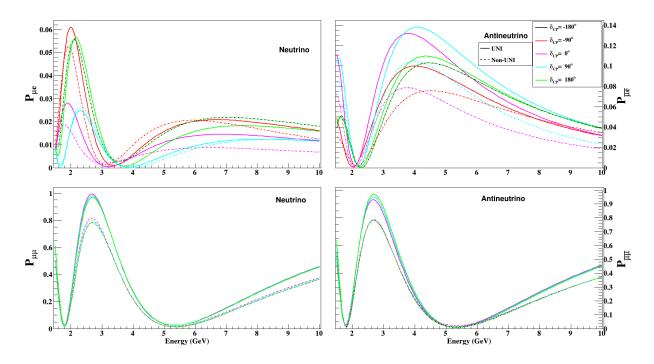


FIG. 5: Same as fig. 4, except for IH.

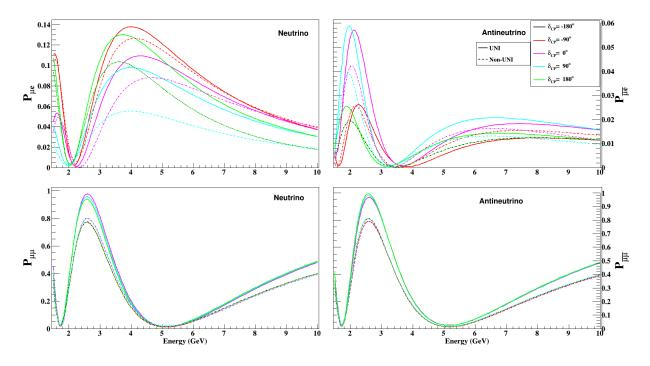


FIG. 6: Neutrino and Anti neutrino appearance (top row) and disappearance (bottom row) probability plots assuming NH with standard oscillation parameters and with non-unitary parameters as given in Table II for $\phi_{10} = 90^{\circ}$ for different true values of δ_{cp}

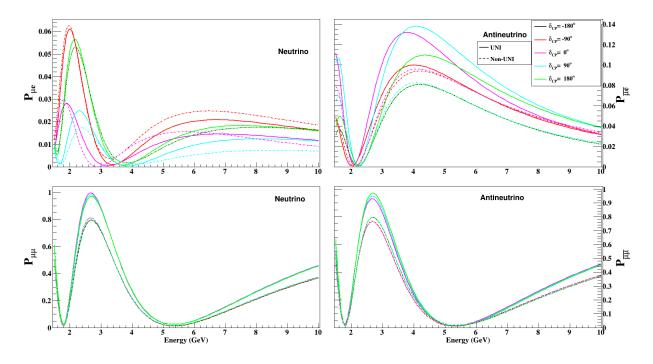


FIG. 7: Same as fig. 6, except for IH.

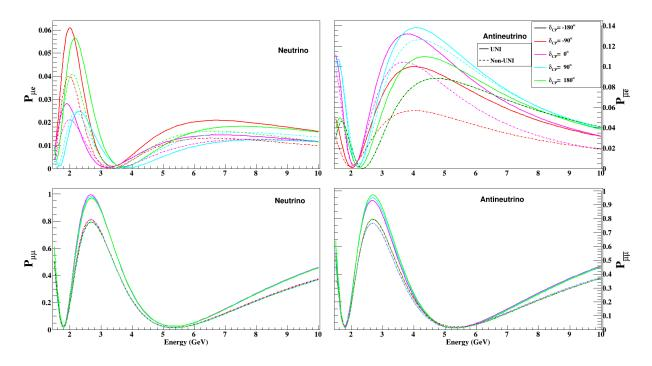


FIG. 8: Neutrino and Anti neutrino appearance (top row) and disappearance (bottom row) probability plots assuming NH with standard oscillation parameters and with non-unitary parameters as given in Table II for $\phi_{10} = -90^{\circ}$ for different true values of δ_{cp}

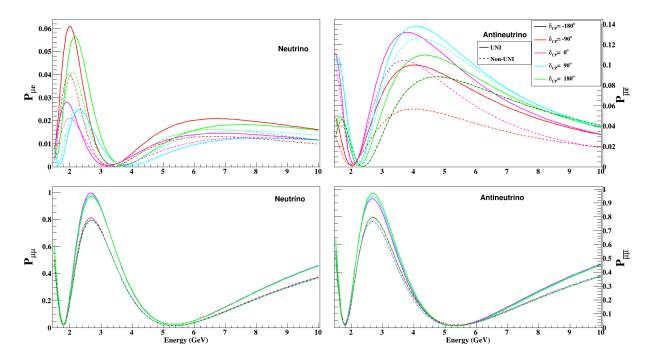


FIG. 9: Same as fig. 8, except for IH.

IV. MASS HIERARCHY SENSITIVITY

In this section, we will discuss the mass hierarchy sensitivity of the P2O experiment for different neutrino and anti-neutrino run times. From now on, x years of neutrino run and yyears of anti-neutrino run will be defined as x + y years.

A. Mass hierarchy sensitivity with standard unitary oscillation

First we have considered that NH is our true hierarchy and IH is test hierarchy. For the true data set, values of δ_{cp} has been varied in the range $[-180^{\circ} : 180^{\circ}]$. Other standard unitary oscillation parameter values have been fixed at the values given in ref. [1, 2]. We have assumed unitary mixing for both true and test event rates. In the test data set Δ_{31} , and $\sin^2 \theta_{23}$ have been varied in their possible 3σ range given in ref. [1, 2], δ_{CP} has been varied in its complete range $[-180^{\circ} : 180^{\circ}]$. The χ^2 between true and test event rates have been calculated using GLoBES [42, 43]. Automatic bin based energy smearing for generated test events has been implemented in the same way as described in the GLoBES manual [42, 43].

We used 5% normalisation and 3% energy calibration systematics uncertainty for e and μ like events [29]. Implementing systematics uncertainty has been discussed in details in GLoBES manual [42, 43].

For simulations, χ^2 and $\Delta \chi^2$ are always equivalent. $\sigma = \sqrt{\chi^2}$ has been calculated as a function of true values of δ_{cp} by marginalising it over the test parameter values. The same procedure has been repeated with the considerations that IH is true and NH is test hierarchy. In this study, both disappearance and appearance channels have been considered and combined χ^2 for ν and $\bar{\nu}$ has been shown. MH sensitivity plots have been generated assuming 10% muon mis identification in P2O detector and are shown in Figure 10 and with 5% muon misidentification has been shown in Figure 11.

From fig. 10, it is obvious that for 10% muon mis-identification factor, changes in neutrino and anti-neutrino run time for a total run of 6 years do not affect hierarchy sensitivity when NH is the true hierarchy. However, for IH, changes in run time have significant effect on hierarchy sensitivity and 3 + 3 years run has the maximum hierarchy sensitivity. This is because the true value of θ_{23} is in HO, and as we have already shown in section III with fig. 3 that the octant-hierarchy combination HO-IH has the maximum separation from another combination LO-NH for $P_{\mu\bar{e}}$. Hence, addition of anti-neutrino run improves the hierarchy sensitivity for IH. Another important feature is that for NH $\delta_{\rm CP} = -90^{\circ}$ has the maximum hierarchy sensitivity for the 6 + 0 run, where as $\delta_{\rm CP} = 90^{\circ}$ has the same for 3 + 3 run. This is because $P_{\mu e}$ for NH and $\delta_{\rm CP} = -90^{\circ}$ is well separated from that for IH for all $\delta_{\rm CP}$ values, whereas NH and $\delta_{\rm CP} = 90^{\circ}$ has the maximum separation from IH and $\delta_{\rm CP} = -90^{\circ}$ for $P_{\mu\bar{e}}$. This has already been explained in section III with fig. 2. It can also be noted that wrong hierarchy can be ruled out for all the $\delta_{\rm CP}$ values and all the run times at more than 10σ (8 σ) confidence level (C.L.), when NH (IH) is the true hierarchy.

When muon misidentification factor is reduced to 5%, mass hierarchy sensitivity of the experiment increases. Now the wrong hierarchy can be ruled out for all δ_{CP} values and all the different run times at more than 11σ (9 σ) C.L. when NH (IH) is the true hierarchy. Other features remain same.

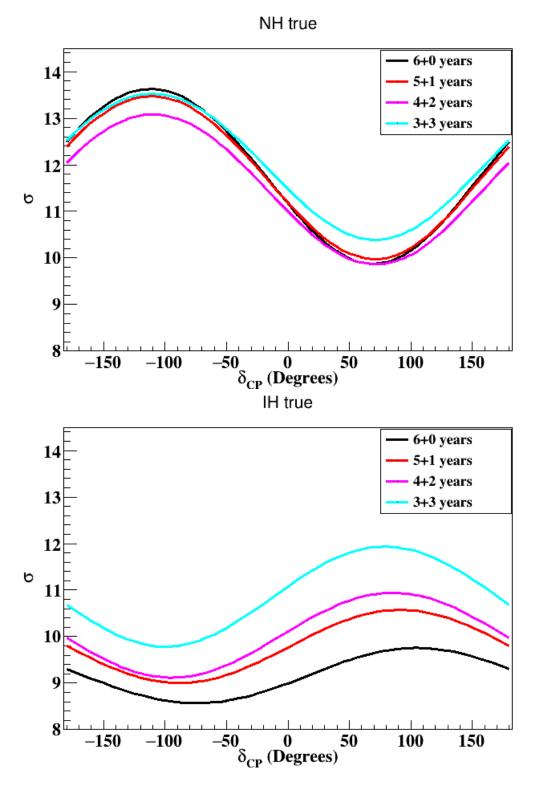


FIG. 10: MH sensitivity as a function of true values of δ_{cp} assuming 10% muon misidentification and for different run times for 6 years. True hierarchy has been assumed to be normal (inverted) for the upper (lower) panel.

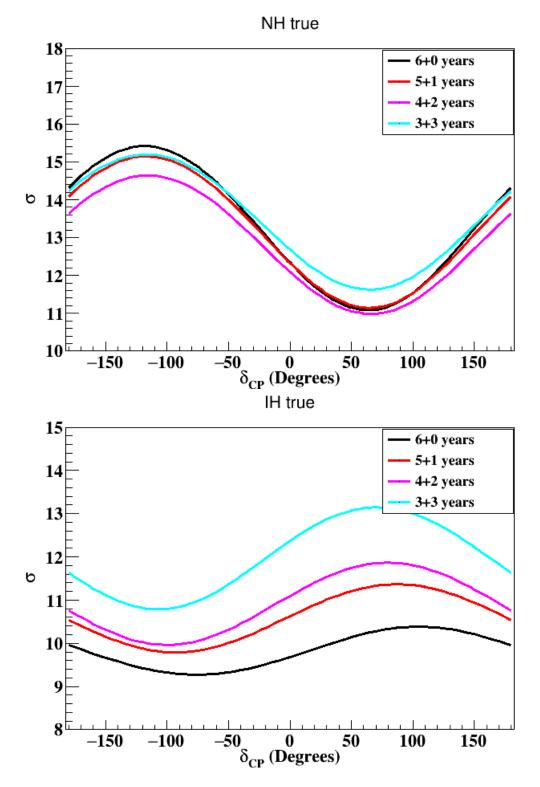


FIG. 11: MH sensitivity as a function of true values of δ_{cp} assuming 5% muon misidentification and for different runtimes. True hierarchy has been assumed to be normal (inverted) for the upper (lower) panel.

B. Mass hierarchy sensitivity with non-unitary oscillation

In this subsection, the true event rates have been generated with unitary mixing as before. However, here we have assumed non-unitary mixing to calculate the test event rates. We have considered the effect of one non-unitary parameter at a time. For test values of non-unitary parameters, α_{00} and α_{11} have been varied in the range [0.8:1.0], α_{10} has been varied in the range [0:1.0] and ϕ_{10} has been kept fixed at 0. As before, test values of stanadard oscillation parameters $\sin^2 \theta_{23}$, Δ_{31} have been varied within their 3σ range and rest of the other oscillation parameters are set at their standard values. Priors on θ_{23} , Δ_{31} have been applied at final χ^2 calculation. We have assumed only 10% muon misidentification factor. We have plotted $\sigma = \sqrt{\chi^2}$ for sensitivity estimation. We have also shown the effect of α_{00} , α_{11} , α_{10} variation on MH sensitivity for various run time years. The effects of individual non-unitary parameters have been shown for different run times in fig. 12 (13) when NH (IH) is the true hierarchy.

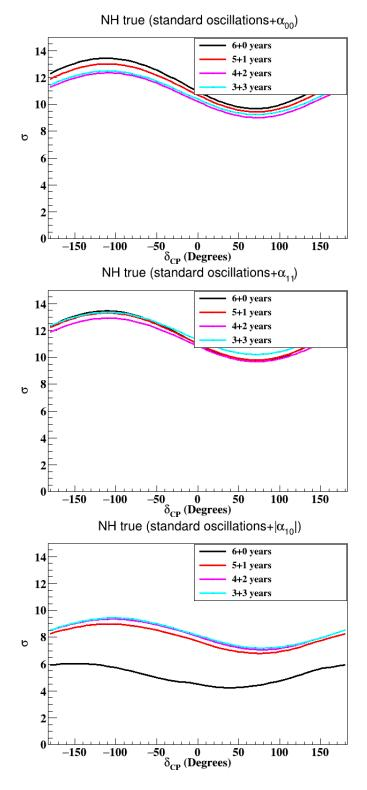


FIG. 12: Effect of non unitary parameters on MH sensitivity for (P2O) as a function of true values of δ_{cp} assuming 10% muon misidentification for various run time years keeping NH as the true and IH as the test hierarchy

From fig. 12, we can see that when NH is the true hierarchy, in case of α_{00} , and α_{11} , mass hierarchy can be established in P2O at more than 10σ C.L. after 6 years. For these two parameters, anti-neutrino run does not have much effect on MH sensitivity. However, for $|\alpha_{10}|$, mass hierarchy can be established at only 6σ C.L. after 6 years of only neutrino run. Anti-neutrino run can improve the sensitivity to 9σ .

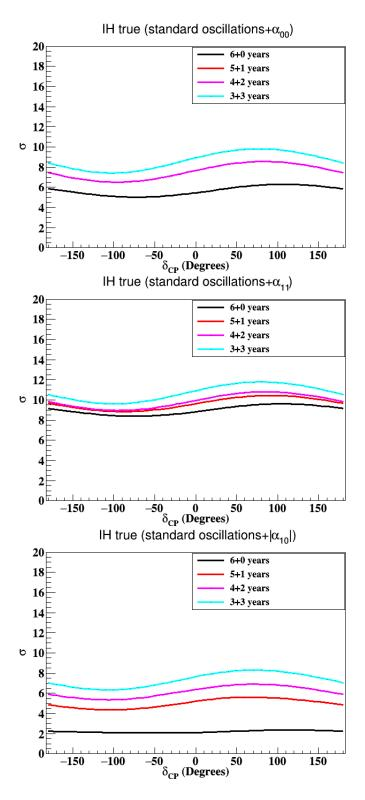


FIG. 13: Effect of non unitary parameters on MH sensitivity for P2O as a function of true values of δ_{cp} assuming 10% muon misidentification for various run time years keeping IH as the true and NH as the test hierarchy

In case of IH being the true hierarchy (fig. 13), in case of α_{00} , hierarchy can be determined at 6σ , after 6 years of only neutrino run. Anti-neutrino run can improve the sensitivity up to 8σ . However, for α_{11} , the hierarchy can be established at $\sim 8\sigma$ after 6 years, and antineutrino run does not have significant effect on hierarchy sensitivity. In case of $|\alpha_{10}|$, after 6 years of neutrino run, hierarchy can be established at 2σ C.L. Anti-neutrino run can improve the sensitivity up to 8σ .

V. ESTABLISHING CP VIOLATION

In this section, we discuss about the CP violation sensitivity, i.e. the sensitivity to rule out CP conserving δ_{CP} values, of P2O, when the data are analysed with both unitary and non-unitary mixing hypothesis. To do so, the true δ_{CP} values have been varied in the complete range. Other standard unitary oscillation parameter values have been fixed at the values given in Table II.

A. CP violation sensitivity with standard unitary oscillations

At first, the test event rates and the χ^2 between true and test event rates have been calculated assuming unitary mixing. The test $\delta_{\rm CP}$ values are -180° , 0, and 180° . Other test parameter values of the unitary oscillation parameters have been varied in the range described in section IV A. Both NH and IH have been considered as test hierarchy. The χ^2 values have been marginalised over test parameters and in fig. 14, the CP violation sensitivity has been shown as a function of true $\delta_{\rm CP}$ values for 10% muon mis-identification factor. For NH true, addition of anti-neutrino run does not have any significant effect to CP violation sensitivity. However, for IH true, increasing anti-neutrino run improves the CP violation sensitivity with maximum sensitivity achieved at 3 years of neutrino and anti-neutrino run each. For both the hierarchies, Maximum CP violation sensitivity of 1.5σ can be achieved for $\delta_{\rm CP} = \pm 90^\circ$. When the muon mis-identification factor is reduced to 5%, the maximum CP violation sensitivity after 6 years can be 2σ for $\delta_{\rm CP} = \pm 90^\circ$. This has been shown in fig. 15.

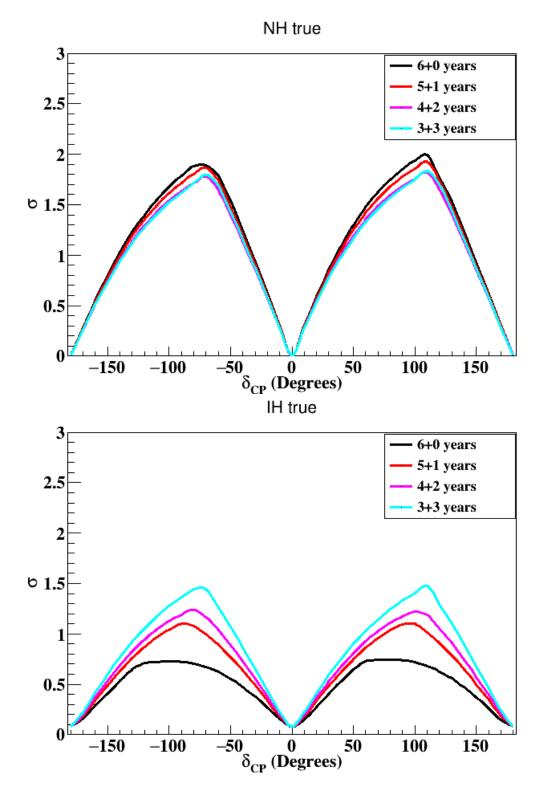


FIG. 14: CPV sensitivity as a function of true values of δ_{cp} assuming 10% muon misidentification

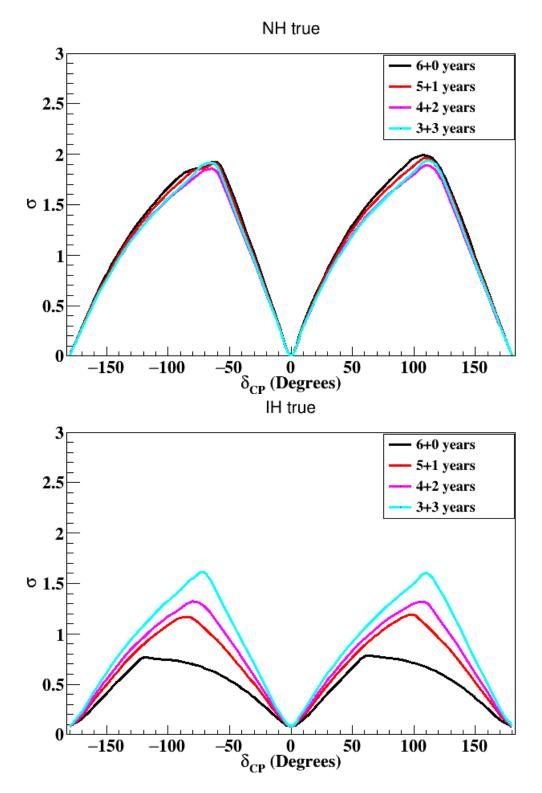


FIG. 15: CP violation sensitivity as a function of true values of δ_{cp} assuming 5% muon misidentification

B. CP violation sensitivity with non-unitary oscillation

Now the test event rates have been calculated assuming non-unitary 3×3 neutrino mixing. Test δ_{CP} values are -180° , 0, and 180° . Other standard oscillation parameter ranges are same as described in section IV A. We have observed the effect of one non-unitary parameter at a time on the CP violation sensitivity. The non-unitary parameters have been varied in the range described in section IV B. Both NH and IH have been considered as the true hierarchy. The χ^2 values have been marginalised over test parameter values. Effects of individual non-unitary parameters on the CP violation sensitivity has been shown in fig. 16 and fig. 17 for NH and IH being the true hierarchy respectively. Muon mis-identification factor is 10%.

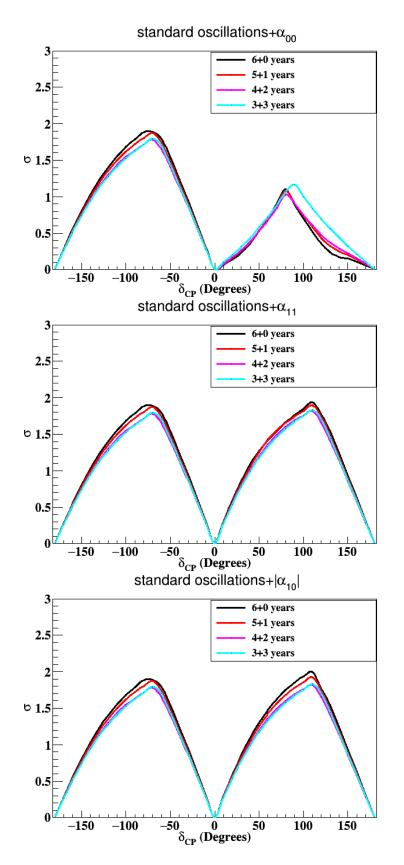


FIG. 16: CP violation sensitivity including non unitary parameters for (P2O) as a function of true values of δ_{cp} assuming 10% muon misidentification for various run time years keepin NH is true hierarchy

From fig. 16, we can see that anti-neutrino run does not have any significant effect on CP violation sensitivity at P2O in the case of non-unitary mixing when NH is the true hierarchy. In case of α_{11} , and $|\alpha_{10}|$, CP violation can be established at more than 1.5σ C.L. for true $\delta_{\rm CP} = \pm 90^{\circ}$. However, for α_{00} , CP violation can be established only at 1σ (1.5σ) for true $\delta_{\rm CP} = 90^{\circ}$ (-90°).

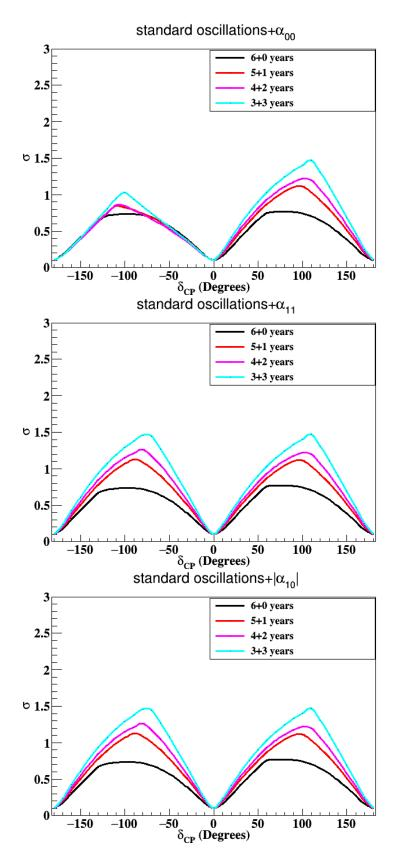


FIG. 17: CP violation sensitivity including non unitary parameters for (P2O) as a function of true values of δ_{cp} assuming 10% muon misidentification for various run time years keepin IH is true hierarchy

In case of IH being the true hierarchy, CP violation can be established only at 0.5σ for $|\alpha_{10}|$, and α_{11} after 6 years of neutrino run when $\delta_{\rm CP} = \pm 90^{\circ}$. Anti-neutrino run can improve the sensitivity up to ~ 1.5σ C.L. For α_{00} also, CPV can be established only at 0.5σ after 6 years of neutrino run when $\delta_{\rm CP} = \pm 90^{\circ}$. However, anti-neutrino run can improve it up to $1 \sigma (1.5 \sigma)$ for $\delta_{\rm CP} = -90^{\circ} (90^{\circ})$.

VI. CONSTRAINT ON NON UNITARY PARAMETERS

In this section, we have tried to derive the constraints on the non-unitary parameters that P2O can put on them in the future. To do so, we calculated the true event rates with the oscillation parameter values fixed at their present global best-fit values [1, 2]. We varied the test values of $\delta_{\rm CP}$ in the range $[-180^{\circ}: 180^{\circ}]$ and $\sin^2 \theta_{23}$ in its 3σ range. The non-unitary parameter, on which we want to derive the constraint was varied, and other non-unitary parameters were fixed at their unitary values. ϕ_{10} has been fixed at 0. In fig. 18 we have shown $\Delta \chi^2$ as a function of the non-unitary parameters for NH being both the true and test hierarchy. We can see that P2O can provide constraint at 90% (3σ) confidence level for $\alpha_{00} > 0.92$ (0.87), $\alpha_{11} > 0.98$ (0.96), and $|\alpha_{10}| < 0.06$ (0.13) after 3+3 years when both true and test hierarchies are NH. In fig. 19, we have shown the similar results for IH being the true and test hierarchy. It can be seen that the constraint at 90% (3σ) confidence level after 3+3 years are $\alpha_{00} > 0.82$ (out of range), $\alpha_{11} > 0.98$ (0.96), and $|\alpha_{10}| < 0.07$ (0.12). These constraints are less stringent than the present constraints from the global analysis [65], but better than the constraints put on by the present NO ν A and T2K experimental data [34].

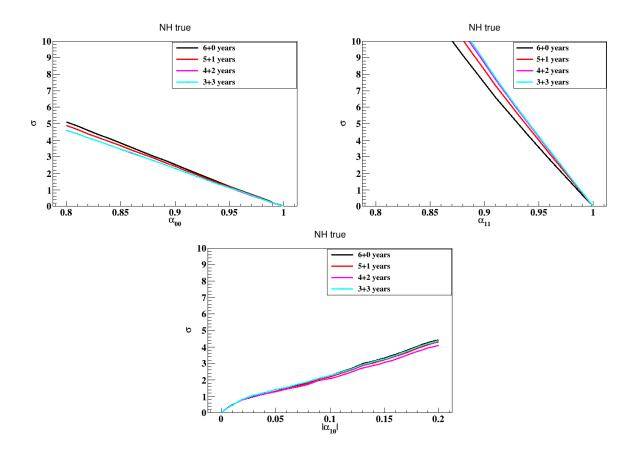


FIG. 18: $\sigma = \sqrt{\Delta \chi^2}$ as a function of individual non-unitary parameters for NH being the true and test hierarchies and for different run times.

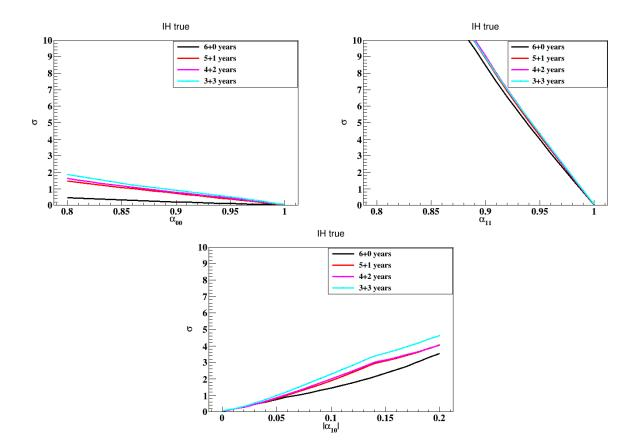


FIG. 19: $\sigma = \sqrt{\Delta \chi^2}$ as a function of individual non-unitary parameters for IH being the true and test hierarchies and for different run times.

VII. CONCLUSION

We found out that in case of unitary mixing, the hierarchy- δ_{CP} , and octant-hierarchy degeneracies present at experiments like NO ν A and T2K breaks down for P2O. Now, the wrong hierarchy can be ruled out at more that 9σ (8σ) C.L. after 6 years for all the δ_{CP} values when NH (IH) is the true hierarchy and the muon mis-identification factor is 10%. Addition of anti-neutrino run does not have any significant effect on hierarchy sensitivity when NH is true. However, the hierarchy sensitivity significantly improves after addition of anti-neutrino run and for 3 years each of equal neutrino and anti-neutrino run, NH can be ruled out at more than 10σ C.L when IH is the true hierarchy. When the muon misidentification factor is reduced to 5%, the hierarchy sensitivity is improved by around 1σ .

CP violation can be established at 2σ (more than 0.5σ) for $\delta_{\rm CP} = \pm 90^{\circ}$ for NH (IH) being the true hierarchy when the muon mis-identification factor is 10%. Just like the case of

mass hierarchy sensitivity, addition of anti-neutrino run does not have any significant effect when NH is the true hierarchy, but has a significant effect for IH improving the CP violation sensitivity to 1.5σ at $\delta_{CP} = \pm 90^{\circ}$ for equal neutrino and anti-neutrino runs of 3 years each. When muon mis-identification factor is improved to 5%, the CP violation sensitivity is only slightly improved.

We have calculated the hierarchy and CP violation sensitivity assuming 10% muon misidentification in case of non-unitary mixing by observing effect of one parameter at a time. When NH is the true hierarchy, the wrong hierarchy can be excluded at more than 10σ C.L. after 6 years for both α_{00} , and α_{11} . Anti-neutrino run does not have much effect in these two cases. For $|\alpha_{10}|$, hierarchy can be established at $\sim 6\sigma$ after 6 years of only neutrino run when NH is the true hierarchy.Anti-neutrino run can improbe it up to 8σ . When IH is the true hierarchy, the wrong hierarchy can be excluded at 6σ (more than 8σ) after 6 years of only neutrino run for α_{00} (α_{11}). Anti-neutrino run can improve the sensitivity up to 8σ (10σ) for α_{00} (α_{11}). In case of $|\alpha_{10}|$, hierarchy can be established only at 2σ after only 6 years of neutrino run when IH is true. It can be improved up to 8σ after anti-neutrino run.

For non-unitary mixing, anti-neutrino run does not have any significant effect on CP violation sensitivity when NH is the true hierarchy. In case of α_{11} , and $|\alpha_{10}|$, CP violation can be established at more than 1.5σ for $\delta_{CP} = \pm 90^{\circ}$. For α_{00} , CP violation can be established at more than 1.5σ (1 σ) for $\delta_{CP} = 90^{\circ}$ (-90°). When IH is the true hierarchy, anti-neutrino run can improve CP violation sensitivity significantly. For all three non-unitary parameters: α_{00} , α_{11} , and $|\alpha_{10}|$, CP violation can be established at ~ 0.5σ for $\delta_{CP} = \pm 90^{\circ}$. In case of α_{00} , anti-neutrino run can be improved up to 1σ (1.5σ) when $\delta_{CP} = -90^{\circ}$ (90°). In cases of α_{11} , and $|\alpha_{10}|$, CP violation can be improved by anti-neutrino run up to 1.5σ for $\delta_{CP} = \pm 90^{\circ}$ when IH is the true hierarchy.

We have also calculated the constraints that can be put on α_{00} , $|\alpha_{11}|$, and $|\alpha_{10}|$ by the P2O in the future. We found out that the constrained at 90% (3 σ) confidence level can be achieved for $\alpha_{00} > 0.92$ (0.87), $\alpha_{11} > 0.98$ (0.96), and $|\alpha_{10}| < 0.06$ (0.13) after 3 years each of neutrino and anti-neutrino run when both true and test hierarchies are NH. For IH, the future possible constraints at 90% (3 σ) confidence level are $\alpha_{00} > 0.82$ (out of range), $\alpha_{11} > 0.98$ (0.96), and $|\alpha_{10}| < 0.07$ (0.12) after 3 years of neutrino and 3 years of anti-neutrino run.

ACKNOWLEDGEMENT

- U.R. was supported by a grant from the University of Johannesburg Research Council.
- [1] Nufit (2019), http://www.nu-fit.org/?q=node/211.
- [2] I. Esteban, M. C. Gonzalez-Garcia, M. Maltoni, T. Schwetz, and A. Zhou, JHEP 09, 178 (2020), 2007.14792.
- [3] J. N. Bahcall, M. C. Gonzalez-Garcia, and C. Pena-Garay, JHEP 08, 016 (2004), hepph/0406294.
- [4] Q. R. Ahmad et al. (SNO), Phys. Rev. Lett. 89, 011301 (2002), nucl-ex/0204008.
- [5] Y. Fukuda et al. (Kamiokande), Phys. Lett. **B335**, 237 (1994).
- [6] R. Nichol (MINOS) (2012), talk given at the Neutrino 2012 Conference, June 3-9, 2012, Kyoto, Japan, http://neu2012.kek.jp/.
- [7] F. An et al. (DAYA-BAY), Phys.Rev.Lett. 108, 171803 (2012), 1203.1669.
- [8] J. Ahn et al. (RENO), Phys.Rev.Lett. **108**, 191802 (2012), 1204.0626.
- [9] Y. Abe et al. (Double Chooz), Phys.Rev.Lett. 108, 131801 (2012), 1112.6353.
- [10] D. Ayres et al. (NOvA) (2004), hep-ex/0503053.
- [11] Y. Itow et al. (T2K), pp. 239–248 (2001), hep-ex/0106019.
- [12] A. Himmel (2020), talk given at the Neutrino 2020 meeting on July, 2nd, 2020, https://indico.fnal.gov/event/43209/contributions/187840/attachments/130740/ 159597/NOvA-Oscilations-NEUTRINO2020.pdf.
- [13] P. Dunne (2020), talk given at the Neutrino 2020 meeting on July, 2nd, 2020, https://indico.fnal.gov/event/43209/contributions/187830/attachments/129636/ 159603/T2K_Neutrino2020.pdf.
- [14] B. Abi et al. (DUNE) (2018), 1807.10334.
- [15] T. Ishida (Hyper-Kamiokande Working Group), in 15th International Workshop on Neutrino Factories, Super Beams and Beta Beams (2013), 1311.5287.
- [16] K. J. Kelly, P. A. N. Machado, S. J. Parke, Y. F. Perez-Gonzalez, and R. Z. Funchal, Phys. Rev. D 103, 013004 (2021), 2007.08526.
- [17] M. G. Aartsen et al. (IceCube PINGU) (2014), 1401.2046.

- [18] S. Adrian-Martinez et al. (KM3Net), J. Phys. G43, 084001 (2016), 1601.07459.
- [19] A. Kouchner, J. Phys. Conf. Ser. **718**, 062030 (2016).
- [20] S. Razzaque and A. Yu. Smirnov, JHEP 05, 139 (2015), 1406.1407.
- [21] D. Fargion, D. D'Armiento, P. Desiati, and P. Paggi, Astrophys. J. 758, 3 (2012), 1012.3245.
- [22] J. Tang and W. Winter, JHEP **02**, 028 (2012), 1110.5908.
- [23] S. K. Agarwalla and P. Hernandez, JHEP 10, 086 (2012), 1204.4217.
- [24] C. Lujan-Peschard, G. Pagliaroli, and F. Vissani, Eur. Phys. J. C73, 2439 (2013), 1301.4577.
- [25] J. Brunner (2013), 1304.6230.
- [26] C. Vallee, in 18th International Workshop on Neutrino Factories and Future Neutrino Facilities Search (NuFact16) Quy Nhon, Vietnam, August 21-27, 2016 (2016), 1610.08655, URL https://inspirehep.net/record/1494807/files/arXiv:1610.08655.pdf.
- [27] U. Rahaman and S. Razzaque (2017), 1703.04438.
- [28] S. Choubey, M. Ghosh, and D. Pramanik, Eur. Phys. J. C 79, 603 (2019), 1812.02608.
- [29] A. V. Akindinov et al., Eur. Phys. J. C 79, 758 (2019), 1902.06083.
- [30] C. A. Argüelles et al., Rept. Prog. Phys. 83, 124201 (2020), 1907.08311.
- [31] S. S. Chatterjee and A. Palazzo, Phys. Rev. Lett. **126**, 051802 (2021), 2008.04161.
- [32] P. B. Denton, J. Gehrlein, and R. Pestes, Phys. Rev. Lett. **126**, 051801 (2021), 2008.01110.
- [33] U. Rahaman (2021), 2103.04576.
- [34] L. S. Miranda, P. Pasquini, U. Rahaman, and S. Razzaque, Eur. Phys. J. C 81, 444 (2021), 1911.09398.
- [35] D. V. Forero, C. Giunti, C. A. Ternes, and M. Tortola (2021), 2103.01998.
- [36] D. Dutta, P. Ghoshal, and S. Roy, Nucl. Phys. B **920**, 385 (2017), 1609.07094.
- [37] D. Dutta, P. Ghoshal, and S. K. Sehrawat, Phys. Rev. D 95, 095007 (2017), 1610.07203.
- [38] D. Dutta and P. Ghoshal, JHEP 09, 110 (2016), 1607.02500.
- [39] S.-F. Ge, P. Pasquini, M. Tortola, and J. W. F. Valle, Phys. Rev. D95, 033005 (2017), 1605.01670.
- [40] S.-F. Ge, in *Prospects in Neutrino Physics* (2017), 1704.08518.
- [41] D. Dutta and S. Roy, J. Phys. G 48, 045004 (2021), 1901.11298.
- [42] P. Huber, M. Lindner, and W. Winter, Comput.Phys.Commun. 167, 195 (2005), hepph/0407333.

- [43] P. Huber, J. Kopp, M. Lindner, M. Rolinec, and W. Winter, Comput.Phys.Commun. 177, 432 (2007), hep-ph/0701187.
- [44] A. Cervera, A. Donini, M. B. Gavela, J. J. Gomez Cadenas, P. Hernandez, O. Mena, and S. Rigolin, Nucl. Phys. B579, 17 (2000), [Erratum: Nucl. Phys.B593,731(2001)], hepph/0002108.
- [45] L. Wolfenstein, Phys. Rev. **D17**, 2369 (1978).
- [46] G. L. Fogli and E. Lisi, Phys.Rev. **D54**, 3667 (1996), hep-ph/9604415.
- [47] J. Burguet-Castell, M. Gavela, J. Gomez-Cadenas, P. Hernandez, and O. Mena, Nucl.Phys. B608, 301 (2001), hep-ph/0103258.
- [48] H. Minakata and H. Nunokawa, JHEP **0110**, 001 (2001), hep-ph/0108085.
- [49] O. Mena and S. J. Parke, Phys. Rev. D70, 093011 (2004), hep-ph/0408070.
- [50] S. Prakash, S. K. Raut, and S. U. Sankar, Phys.Rev. **D86**, 033012 (2012), 1201.6485.
- [51] D. Meloni, Phys.Lett. **B664**, 279 (2008), 0802.0086.
- [52] S. K. Agarwalla, S. Prakash, and S. U. Sankar (2013), 1301.2574.
- [53] N. Nath, M. Ghosh, and S. Goswami, Nucl. Phys. B **913**, 381 (2016), 1511.07496.
- [54] K. Bora, G. Ghosh, and D. Dutta, Adv. High Energy Phys. 2016, 9496758 (2016), 1606.00554.
- [55] V. Barger, D. Marfatia, and K. Whisnant, Phys.Rev. **D65**, 073023 (2002), hep-ph/0112119.
- [56] T. Kajita, H. Minakata, S. Nakayama, and H. Nunokawa, Phys.Rev. D75, 013006 (2007), hep-ph/0609286.
- [57] S. Bharti, S. Prakash, U. Rahaman, and S. Uma Sankar, JHEP 09, 036 (2018), 1805.10182.
- [58] U. Rahaman, S. Razzaque, and S. U. Sankar (2022), 2201.03250.
- [59] S. K. Raut, R. S. Singh, and S. U. Sankar, Phys. Lett. B 696, 227 (2011), 0908.3741.
- [60] S. Prakash, U. Rahaman, and S. U. Sankar, JHEP 07, 070 (2014), 1306.4125.
- [61] F. J. Escrihuela, D. V. Forero, O. G. Miranda, M. Tortola, and J. W. F. Valle, Phys. Rev. D92, 053009 (2015), [Erratum: Phys. Rev.D93,no.11,119905(2016)], 1503.08879.
- [62] F. del Aguila and M. Zralek, Acta Phys. Polon. B 33, 2585 (2002), hep-ph/0207319.
- [63] B. Bekman, J. Gluza, J. Holeczek, J. Syska, and M. Zralek, Phys. Rev. D 66, 093004 (2002), hep-ph/0207015.
- [64] S. Goswami and T. Ota, Phys. Rev. D 78, 033012 (2008), 0802.1434.
- [65] F. J. Escrihuela, D. V. Forero, O. G. Miranda, M. Tórtola, and J. W. F. Valle, New J. Phys. 19, 093005 (2017), 1612.07377.