arXiv:2110.01090v1 [cond-mat.supr-con] 3 Oct 2021

High-temperature phonon-mediated superconductivity in monolayer $Mg_2B_4C_2$

Sobhit Singh,
1,* Aldo H. Romero,
2, † José D. Mella, $^{3,\,4}$ Vitalie Ereme
ev, 5 Enrique Muñoz, 6

Anastassia N. Alexandrova,^{7,8} Karin M. Rabe,¹ David Vanderbilt,¹ and Francisco Muñoz^{4,9,‡}

¹Department of Physics and Astronomy, Rutgers University, Piscataway, New Jersey 08854, USA

²Department of Physics and Astronomy, West Virginia University, Morgantown, West Virginia, USA

³Departamento de Física, Facultad de Ciencias Físicas y Matemáticas, Universidad de Chile, Santiago, Chile

⁴Departamento de Física, Facultad de Ciencias, Universidad de Chile, Santiago, Chile

⁵Instituto de Ciencias Básicas, Facultad de Ingeniería y Ciencias, Universidad Diego Portales, Santiago, Chile

⁶Institute of Physics, Pontificia Universidad Católica de Chile, Santiago, Chile

⁷Department of Chemistry and Biochemistry, University of California, Los Angeles, CA 90095, USA

⁸California NanoSystems Institute, Los Angeles, CA 90095, USA

⁹ Center for the Development of Nanoscience and Nanotechnology (CEDENNA), Santiago, Chile

A new two-dimensional material – $Mg_2B_4C_2$, belonging to the family of the conventional superconductor MgB_2 , is theoretically predicted to exhibit superconductivity with critical temperature T_c estimated in the 47–48 K range (predicted using the McMillian-Allen-Dynes formula) without any tuning of external parameters such as doping, strain, or substrate-induced effects. The origin of such a high intrinsic T_c is ascribed to the presence of strong electron-phonon coupling and topological Dirac states (which are absent in MgB₂) yielding a large density of states at the Fermi level. This material also features a nontrivial electronic band topology exhibiting Dirac points, practically gapless Dirac nodal lines, and topological nontrivial edge states. Consequently, it is a potential candidate for realization of topological superconductivity in 2D. This system is obtained after replacing the chemically active boron layers in MgB₂ by chemically inactive boron-carbon layers. Hence, the surfaces of this material are inert. Our calculations confirm the stability of 2D Mg₂B₄C₂. We also find that the key features of this material remain essentially unchanged when its thickness is increased by modestly increasing the number of inner MgB₂ layers.

INTRODUCTION

The discovery of highly crystalline two-dimensional (2D) superconductors [1-5], such as NbSe₂ monolayer [6-9], has provided new possibilities for van der Waals (vdW) heterostructures nano-engineering of novel insulator-superconductor interfaces [10] and 2D Josephson junctions, without the need of an insulating layer [11]. One main challenging issue in the realization of 2D superconductivity is that most of the well-known conventional bulk superconductors either do not superconduct or poorly superconduct when their dimensions are reduced [6-8, 12-17]. Although numerous 2D phononmediated superconductors have recently been predicted from first-principles calculations, the highest predicted intrinsic T_c stayed around 20 K [17–24] (19 K for B₂C monolayer [21], 10.3 K for B₂O monolayer [17], and 19– 25 K for borophenes [22], to name a few). Though in some cases T_c has been enhanced by means of the chemical doping, intercalation, strain, and/or substrate proximity effects [17, 23, 25–32], it is essential to discover intrinsic 2D superconductors that exhibit high- T_c without any doping or tuning of external parameters (here high- T_c does not refer to unconventional superconductivity as in case of cuprates or iron-based superconductors [33]).

Among all the Bardeen–Cooper–Schrieffer (BCS) type

conventional superconductors, MgB_2 stands out with a record T_c of 39 K, the highest reported T_c at zeropressure [34-36]. Such a high- T_c in MgB₂ stems from the strong electron-phonon (el-ph) coupling occurring primarily due to the in-plane stretching of B-B bonds (*i.e.*, E_{2q} phonon modes), which strongly couple with the self-doped charge carriers from magnesium to boron atoms [26, 35–38]. Remarkably, only two (E_{2q}) out of a total of nine phonon modes contribute strongly to the total el-ph coupling in MgB_2 [35–44]. Once the fundamental mechanism of such a high- T_c in bulk MgB₂ was understood, which by the way was a subject of intense research for over a decade period [26, 35–49], researchers started proposing novel ways to augment T_c through rational material design approach [25, 37, 43, 44, 50-52]. Pickett and co-workers proposed that one can, in principle, achieve a much higher T_c (than 39 K) by designing a MgB₂-like stable material which has a similar Fermi surface as in MgB_2 , and in which more than two phonon modes couple to the electronic states near the Fermi level, thereby, resulting in a sizable total el-ph coupling [25, 43, 44]. This idea has been employed for the rational design of new bulk superconductors with a good success rate [53-64]. The high-pressure superconductivity observed at 250 K in lanthanum hydride is one such example [65-68].

Despite the large success with the bulk conventional superconductors, two-dimensional intrinsic superconductors having a high- T_c remained elusive. Notably, various attempts have been made to realize superconductivity in the 2D analogues of bulk MgB₂ [13, 32, 51, 69–74]. On the one hand, Xu and Beckman proposed a quasi-2D

^{*} sobhit.singh@rutgers.edu

[†] Aldo.Romero@mail.wvu.edu

[‡] fvmunoz@u.uchile.cl

 MgB_2 nanosheet with inert surfaces, which turns out to be a semiconductor with a bandgap of 0.51 eV resulting from the quantum confinement effects [13]. On the other hand, Bekaert et al. reported that a considerably high- T_c of 20 K can be realized in monolayer MgB₂ without surface passivation, *i.e.*, if only such a material with a highly chemically reactive surface could be made [73, 74]. In a recent study, Bekaert et al. theoretically demonstrated that a MgB₂ monolayer can be stabilized by adding hydrogen adatoms. Interestingly, they find that the hydrogenation process leads to a high- T_c of 67 K, which can be further boosted to over 100 K by means of a biaxial strain on the hydrogenated MgB_2 monolayer [32]. While an experimental validation of the predicted T_c in monolayer MgB_2 is still missing, the aforementioned theoretical works markedly enhance our understanding of superconductivity in 2D materials.

In this work, we present a novel MgB₂-like 2D material – $Mg_2B_4C_2$, having charge neutral inert surfaces, which is predicted to superconduct at a strikingly high- T_c in the 47–48 K range (predicted using the McMillian-Allen-Dynes theory [75–77]), which is among the highest T_c yet reported for an intrinsic 2D material without any doping, strain or substrate-induced effects. The main advantageous feature in 2D $Mg_2B_4C_2$ is the fact that, unlike in bulk MgB₂, more than two phonon modes strongly couple to the electronic states near the Fermi level, thus, resulting in a substantially larger el-ph coupling $(\lambda = 1.40)$ in monolayer Mg₂B₄C₂ compared to the bulk MgB₂ ($\lambda_{bulk} = 0.73$ [38], and 0.61 [36]). We note that the estimated λ in monolayer Mg₂B₄C₂ is comparable to the predicted λ (=1.46) in hydrogenated MgB₂ monolayer [32]. Moreover, our calculations reveal nontrivial topological electronic features in $Mg_2B_4C_2$ exhibiting Dirac cones and practically gapless Dirac nodal lines at the Fermi level near the corner points of the hexagonal Brillouin zone (BZ), which enhance the density of states (DOS) at the Fermi level by almost 30% compared to that of bulk MgB₂, hence, positively contributing towards a higher T_c . Although we do not establish any connection between the predicted superconductivity and the nontrivial topological electronic properties in this work, we note that the aforementioned two features are often required for realization of topological superconductivity [78], investigation of which is beyond the scope of the present work.

RESULTS

Material design strategy. We start by describing our rationale for design of a stable MgB₂-like 2D superconductor having inert surfaces. Generally, layered vdW materials can be exfoliated to produce their 2D analogues [79]. Although bulk MgB₂ has a layered structure, it is not a vdW material. Bulk MgB₂ crystallizes in space group P_6/mmm (#191) containing alternating layers of Mg and B atoms stacked along the \vec{c} lattice direction, as shown in Fig. 1(a) [42]. The bonding between the Mg and B atoms is purely ionic, which means that Mg atoms donate two electrons to B atoms, thereby making each Mg 2+ and each B 1-. Since a B⁻ is isoelectronic to a charge neutral carbon atom, a B-B sheet is structurally analogous to a single layer graphene, but it has a different ordering of bands than those of graphene. A simple exfoliation of MgB₂ into a 2D slab with B (or Mg) termination would yield a highly reactive electron-rich (or hole-rich) surface layer that is chemically unstable.

We propose that one can passivate the charged surface layers in the MgB_2 slab by systematically substituting one boron by one carbon atom at the top and bottom surfaces of the slab. Fig. 1(b) shows the top and side views of a $Mg_2B_4C_2$ monolayer designed using the aforementioned strategy. Strikingly, we find that modestly repeating the intermediate Mg-B layers, *i.e.*, the layers sandwiched between the top and bottom surfaces (highlighted using dashed rectangle in Fig. 1(b)), thereby making thicker slabs of $(MgB_2)_nC_2$ while remaining in the quasi-2D limit, n being the total number of Mg layers, retains the key features of the Mg₂B₄C₂ monolayer. The electronic bandstructures calculated up to n = 5 are shown in the Supplementary Material (SM) [80]. This feature could be particularly useful in the experimental realization of 2D superconductivity in $Mg_2B_4C_2$. We note that MgB_2 monolayer can also be passivated by an appropriate hydrogenation process [32].

 $Mg_2B_4C_2$ monolayer, shown in Fig. 1(b), belongs to the layer group $p\bar{3}m1$ (#72) having DFT (PBE) optimized lattice parameters a = b = 2.87 Å. The absolute thickness between the top and bottom atomic layers is 7.14 Å, whereas, the interlayer spacing between the adjacent Mg and B-B, and Mg and B-C (C-B) layers is ~ 1.8 Å, and ~ 1.7 Å, respectively. We note that the inversion symmetry is preserved due to the inverted ordering of the top and bottom layers in the structure shown in Fig. 1(b). However, one could break the inversion symmetry by replicating the top and bottom layers, *i.e.*, by making the top and bottom layers alike, either both as B-C or both as C-B. Our calculations suggest that the structure with inversion symmetry is energetically more favorable (5 meV/f.u.) than the structure with broken inversion symmetry; although both structures are dynamically, elastically, and mechanically stable since they exhibit all positive phonon frequencies, positive elastic constants, and satisfy the Born-Huang mechanical stability criteria (see SM [80]). The only qualitative difference in the electronic properties of the structure with broken inversion symmetry is a small lifting of some band degeneracies at the K high symmetry point (see SM [80]). This effect is analogous to the application of a perpendicular electric field to a bilayer graphene [81].

In this article, hereafter, we focus only on ground state structure of a monolayer $Mg_2B_4C_2$ with preserved inversion symmetry. We note, all other possible atomic configurations of this composition are higher in energy (see SM [80]). Furthermore, our exfoliation energy cal-

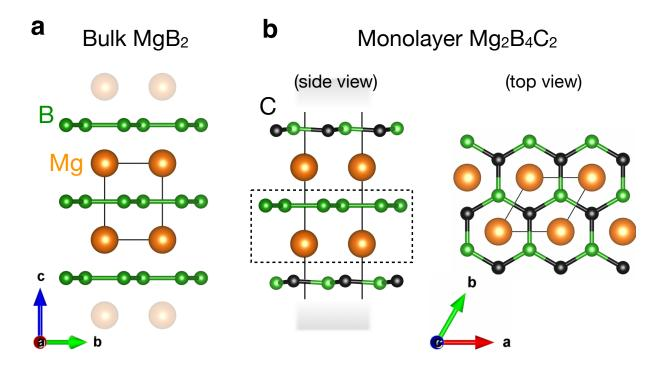


FIG. 1. Crystal structure. (a) bulk MgB₂, and (b) side (as viewed from \vec{a}) and top views of monolayer Mg₂B₄C₂ (Mg: orange, B: green, C: black). Solid black lines mark the unit cell boundaries, and shaded grey areas represent vacuum in the left panel of (b). The region marked by dashed black lines in (b) can be arbitrarily repeated (see text).

culations (see Table S2 [80]) suggest that the reported monolayer $Mg_2B_4C_2$ belongs to the "easily exfoliable" category, as classified by Mounet et al. [82].

Topological electronic properties of $Mg_2B_4C_2$ **monolayer.** After describing the crystal structure and its stability, we now focus on the topological electronic properties of $Mg_2B_4C_2$ monolayer. We begin by summarizing the key features of the electronic structure of bulk MgB_2 [42] from which $Mg_2B_4C_2$ monolayer is derived. As shown in Fig. 2(a), the Fermi surface of MgB₂ is composed of boron p orbitals, where $p_{x,y}$ orbitals hybridize with s orbitals to form strong covalent in-plane σ bonds at the zone center, while the unhybridized p_z orbitals form relatively weak out-of-plane π bonds at zone boundaries (Mg acts as electron donor). Due to such a distinct Fermi-surface geometry, two superconducting gaps exists in bulk MgB₂: (i) the stronger σ gap of $\sim 7 \text{ meV}$, and (ii) the weaker π gap of ~2-3 meV [35, 36, 39, 46, 83– 87]. Different symmetries of the σ and π bonds largely suppress the impurity scattering in MgB₂ [39, 41, 42, 87].

Since the basic structure and charge neutrality of MgB₂ is preserved in monolayer Mg₂B₄C₂, the electronic band structure of monolayer Mg₂B₄C₂ qualitatively resembles with that of the bulk MgB₂, as shown in Fig. 2(a,b), but with some additional features. For instance, there is a new set of degenerate σ bands (σ_{outer}) present at Γ below the Fermi level arising from the $p_{x,y}$ orbitals of the outer boron-carbon layers. The other set of degenerate σ bands (σ_{inner}) at Γ that cross the Fermi

level (also present in MgB₂) are formed by the $p_{x,y}$ orbitals of the inner boron-boron layer. These two sets of σ bands are almost parallel and split by $\sim 1.6 \,\text{eV}$ at Γ . Since the σ_{outer} bands are completely occupied, they should, in principle, have no contribution in superconductivity, unless there is a large external field applied in a FET-like geometry [88].

In addition to a new set of σ bands at Γ , we notice the presence of Dirac-like band crossings at the K point, as well as along the high-symmetry directions near the K point of monolayer Mg₂B₄C₂. Regardless of their topological nature, these band crossings at the Fermi level, highlighted using a dashed magenta box in Fig. 2(b), yield a large DOS at the Fermi level (almost 30% larger than in bulk MgB_2), which contributes substantially to the total el-ph coupling in the studied monolayer. We note that the Dirac-like crossing at K is also present in bulk MgB₂, but it is situated well-above the Fermi level [89]. The Dirac-like band crossings in $Mg_2B_4C_2$ monolayer are formed by highly dispersing p_z orbitals of carbon and boron atoms (see SM [80] for details). Thus, the Fermi surface of Mg₂B₄C₂ monolayer, shown in Fig. 2(c), embodies three main features: (i) two hole pockets at Γ (one circular and another that takes the shape of the BZ) composed of σ bonded boron $p_{x,y}$ orbitals, (ii) an electron pocket at M formed by boron p_z orbitals, and (iii) intertwined electron and hole pockets at the K point and along K–M high-symmetry line, formed by π bonded carbon and boron p_z orbitals. We note that all these pockets show very strong coupling to the

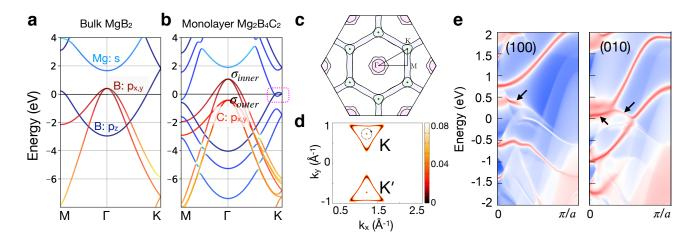


FIG. 2. Atomic orbitals projected electronic band structure of (a) bulk MgB₂, and (b) monolayer Mg₂B₄C₂ calculated without spin-orbit coupling (SOC) along the high symmetry direction of BZ. Cyan, red, and blue colors represent the contribution from the s, $p_{x,y}$, and p_z orbitals, respectively. (c) Calculated Fermi surface of monolayer Mg₂B₄C₂. Light pink/green, and grey colors depict hole/electron, and intertwined electron-hole pockets, respectively. (d) Energy bandgap (E_{gap}) plotted in color scale (eV units) in the vicinity of a K high-symmetry point. The dashed circle marks the k-loop along which Berry phase was computed. (e) The local electronic density of states of the (100) and (010) edge states spectrum. Red/White color denotes the states near the edge/interior of the 2D system. Topological nontrivial edge states are marked using arrows.

phonon modes, and, as a result, they play the key role in governing superconductivity in $Mg_2B_4C_2$ monolayer, as we discuss later. Furthermore, the sharp and well-defined (almost flat) boundaries of the charge-carrier pockets at the Fermi surface set up the stage for the possible realization of Kohn-like divergencies [90], and charge-density wave ordering [91, 92] in this 2D system, which is beyond the scope of present work and calls for a more comprehensive attention in the future.

By plotting the energy bandgap (E_{qap}) distribution in the vicinity of the K points, we discover presence of a triangular nodal line in the vicinity of each K point, as shown in Fig. 2(d). However, this is not a truly gapless nodal line since a small E_{gap} (~5 meV) exists due to the subtle breaking of M_z mirror symmetry. It is worth noting that the Dirac point at K is protected by the C_{3v} rotation, inversion, and time-reversal symmetries; a small gap opens at Dirac points when the inversion symmetry is broken by making the top and bottom B-C layers identical [80, 93]. Although there are theoretical proposals suggesting the possibility of topological superconductivity in Dirac semimetals [78], we think that the so-far studied models are quite simple, and this topic requires a more thorough examination before any exotic effects can be confidently claimed here.

In order to prove the nontrivial topological nature of Dirac points, we compute the Berry phase along a k-loop enclosing the gapless point at K, as marked using dashed lines in Fig. 2(d). Our calculations yield a nontrivial Berry phase of π for Dirac points at K. We note, this exercise could not be performed for the Dirac nodal line near K because enclosing the nodal line residing in the k_x - k_y plane would required a k-loop encircling along k_z and k_z is not defined for a 2D system. Nevertheless, the pres-

ence of time-reversal and spatial-inversion symmetries of $Mg_2B_4C_2$ monolayer enables us to determine the Z_2 topological invariants using the Fu-Kane criterion [94].

The inversion parity eigenvalues of the electronic wavefunction of all 12 occupied bands at four time-reversal invariant momenta (TRIM) points are given in Table I. The product of all parity eigenvalues (δ) at each TRIM is also listed in Table I. We find that the Z_2 topological index is nontrivial due to $\delta = -1$ at three TRIM points. Here, we note that bulk MgB₂ has a weak Z_2 topological index (0;001) due to the band-inversions occurring at the Γ and A (0, 0, 0.5) high-symmetry points of 3D hexagonal BZ [89]. Robust topological surface states have recently been experimentally observed in bulk MgB₂ [95].

TABLE I. Parity eigenvalues of all occupied bands and their products at four TRIM points

TRIM	Parity eigenvalues	δ
Γ $(0, 0, 0)$	+-+-+++-++	-1
M_1 (0.5, 0.0, 0.0)	-+-+-+	-1
M_2 (0.0, 0.5, 0.0)	-+-+-+	-1
$M_3 (0.5, 0.5, 0.0)$	-+-+-++	+1

Since the nontrivial topology in 2D systems is often manifested in the gapless 1D edge states, we further confirm the nontrivial topological features of monolayer $Mg_2B_4C_2$ by computing the local density of states at (100) and (010) edges of 60 unit cell thick nano-ribbons. Topologically nontrivial 1D edge states connecting bandcrossing points were obtained at both (100) and (010) edges, as shown in Fig. 2(e), thus, proving the nontrivial topology of the $Mg_2B_4C_2$ monolayer. Electron-phonon coupling and superconductivity in Mg₂B₄C₂. We find that the roots of superconductivity in Mg₂B₄C₂ monolayer are same as in bulk MgB₂ [35–44]. However, the main advantageous factor in Mg₂B₄C₂ is that, in addition to the doubly degenerate E_{2g} modes that govern superconductivity in MgB₂, numerous other phonon modes strongly couple to the electronic states near the Fermi level yielding a much larger overall el-ph coupling, and thus, resulting in a considerably higher T_c .

The calculated phonon spectrum of $Mg_2B_4C_2$ monolayer, shown in Fig. 3(a), contains a total of 24 phonon modes (8 atoms/cell) having the following mode symmetry at Γ :

$$\Gamma_{\text{acoustic}} = A_{2u} \oplus E_{u}, \text{ and}$$
$$\Gamma_{\text{optic}} = 4A_{1g} \oplus 3A_{2u} \oplus 3E_{u} \oplus 4E_{g}.$$
(1)

Here, A_{1g} and E_{g} are Raman-active modes, whereas, A_{2u} and $E_{\rm u}$ are infrared-active modes. In Fig. 3(c-f), we show the atomic vibration patterns for the four phonon modes, namely, three nondegenerate A_{1g} modes (index 14, 18, and 19) and one degenerate $E_{\rm g}$ mode (indices 16-17), which exhibit the dominant el-ph coupling. All these A_{1g} modes correspond to the out-of-plane vibrations of the Mg, inner B-B, and outer B-C layers, while the $E_{\rm g}$ mode corresponds to the in-plane stretching of the inner B-B layer. The A_{1g} modes primarily modulate the el-ph coupling associated with the π bonded p_z orbitals contributing to the electron and hole pockets located at the BZ boundaries. Whereas, the doubly degenerate E_{g} mode couples with the σ bonded $p_{x,y}$ orbitals forming the hole pockets located at Γ . Here, it is worth noting that the higher frequency $E_{\rm g}$ modes (indices 21-22) that correspond to the in-plane stretching of the outer B-C layers do not make a significant contribution to the overall el-ph in this system, which is as expected since these modes modulate the occupied σ_{outer} bands located wellbelow the Fermi level at Γ [see Fig. 2(b)]. However, these modes may participate in the superconductivity when the system is doped with p-type charge carriers [32].

Since the electronic and vibrational band structures of inner B-B and outer B-C layers are essentially independent of each other, we predicate that the reported properties of the studied $Mg_2B_4C_2$ monolayer would be retained even when the number of the inner B-B layers are repeated (until a critical thickness), thus making the system thicker. This feature might greatly simplify the eventual realization of superconductivity in $Mg_2B_4C_2$.

To quantify the superconducting properties of $Mg_2B_4C_2$ monolayer, we employ the McMillian-Allen-Dynes theory derived from the isotropic Migdal-Eliashberg formalism [75–77] which relies on the calculation of the el-ph coupling matrix elements within DFT. The calculated matrix elements correspond to the transition probabilities of different Kohn-Sham states induced by a change in the potential due to a small ionic displacement. Thus, these matrix elements provide the main ingredients to calculate the el-ph coupling strength and the Eliashberg spectral function $\alpha^2 F(\omega)$ as a function of the phonon frequency ω . Since the physical process behind the phonon-mediated superconductivity is the exchange of a phonon between two electrons, a strong el-ph coupling is desired to achieve a high- T_c in a BCS superconductor. Theoretical details of such calculations are explained in numerous other papers [84, 96, 97].

In Fig. 3(a), we plot the calculated phonon linewidth $\lambda(\mathbf{q}, n)$ for each phonon mode n at each wave vector \mathbf{q} using blue color. Note that the plotted phonon linewidth is scaled down by a factor of two to avoid large overlap with the neighboring phonon branches. The largest contribution to the total el-ph coupling strength comes from three nondegenerate A_{1g} modes and one doubly degenerate $E_{\rm g}$ mode, as marked in Fig. 3(a). We note that the A_{2u} mode (index 15), marked using '× in Fig. 3(a), does not contribute to the total el-ph coupling, although it appears buried in the large $\lambda(\mathbf{q}, n)$ overlap from the E_q mode. Notably, in addition to the aforementioned A_{1g} and $E_{\rm g}$ phonon modes, various other modes make relatively smaller contributions to the overall el-ph coupling strength, as revealed by the Eliashberg spectral function $\alpha^2 F(\omega)$ plot shown in the right panel of Fig. 3(a).

In addition to the el-ph coupling, the net phonon linewidth $\lambda(\mathbf{q}, n)$ can have some contribution from the phonon-phonon (ph-ph) interactions owing to the phonon anharmonicity [36]. Therefore, we thoroughly investigate ph-ph interactions by computing ph-ph linewidth using the *ab-initio* molecular dynamics simulations. In this approach, we mapped the forces, obtained from the finite-temperature molecular dynamics simulations, evaluated in a $3 \times 3 \times 1$ supercell onto a model Hamiltonian describing the lattice dynamics. This temperature dependent effective potential (TDEP) technique [98, 99] enabled us to calculate the third-order response from the effective renormalized interatomic force constants. Our calculations revealed that the ph-ph linewidths are an order of magnitude smaller than the el-ph linewidths. The maximum value of obtained ph-ph linewidth is $\sim 2 \text{ meV}$. which is much smaller compared to the el-ph linewidth values that are typically larger than $\sim 70 \text{ meV}$ in the studied system. This result implies that, although the system inherits some anharmonic effects, we can safely discard the ph-ph contributions in the study of its superconducting properties.

Based on the BCS theory of superconductivity and above results, we estimate the critical temperature T_c using the McMillian-Allen-Dynes formula [100–102]:

$$T_c = \frac{\omega_{log}}{1.2} exp\left[-\frac{1.04(1+\lambda)}{\lambda - \mu^*(1+0.62\lambda)}\right],\tag{2}$$

where ω_{log} is the logarithmic averaged phonon frequency, λ is the total el-ph coupling constant, and μ^* is the effective screened Coulomb repulsion constant with a typical value ranging from 0.04–0.16 (see Table II) [21, 35, 36, 38, 56]. We obtain λ by integrating the cumulative frequency-dependent el-ph coupling $\lambda(\omega)$ given by the

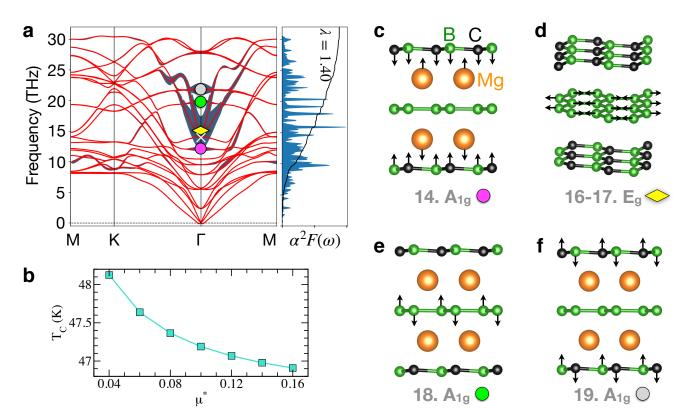


FIG. 3. (a) Calculated phonon spectrum of Mg₂B₄C₂ monolayer with phonon linewidths $\lambda(\mathbf{q}, n)$ plotted using shaded blue color. To avoid large overlap of $\lambda(\mathbf{q}, n)$ with the phonon spectra, we have divided the intensity by a factor of two. The colored circles mark the three out-of-plane nondegenerate A_{1g} modes (indices 14, 18, and 19), and the yellow diamond marks one in-plane doubly degenerate E_g mode at Γ . These modes exhibit dominant el-ph coupling. The atomic displacement patterns corresponding to these modes are shown in $(\mathbf{c} - \mathbf{f})$. The nondegenerate A_{1u} mode (index 15) marked using symbol '×' does not contribute to the total el-ph coupling, although it appears to be buried in the large $\lambda(\mathbf{q}, n)$ of the E_g mode. The numerals 14, 15, 16, 17, 18, and 19 denote the phonon mode index as counted from the lowest to the highest frequency modes (*i.e.*, 1-3 for acoustic modes). Mg atoms are omitted in (\mathbf{c}) for the sake of clarity. The Eliashberg spectral function $\alpha^2 F(\omega)$ along with the el-ph coupling constant λ in plotted in the right panel of (\mathbf{a}). (**b**) Estimated T_c as a function of the μ^* parameter.

following expression:

$$\lambda(\omega) = 2 \int_0^\omega \frac{\alpha^2 F(\omega)}{\omega} d\omega \tag{3}$$

We find a fairly large value of $\lambda = 1.40$, which is considerably larger than the one reported for bulk MgB₂ $(\lambda_{bulk} = 0.73 \ [38], \text{ and } 0.61 \ [36]).$ We observe that the estimated T_{c} does not vary drastically as a function of μ^* , as shown in Fig. 3(b). This is consistent with an earlier work by Choi et al. [36], which reported that the superconducting properties of MgB_2 are not very sensitive to the μ^* parameter within the isotropic McMillian-Allen-Dynes formalism. We note that for bulk MgB_2 , $\mu^* = 0.05$ has been used to get the correct estimate of $T_c \sim 40 \,\mathrm{K}$ [38]. Therefore, using the McMillian-Allen-Dynes formula [100–102], we estimate the T_c of Mg₂B₄C₂ monolayer to be in the range 47–48 K without any doping or strain. Our results are consistent with a recent study [32] in which $T_c = 67 K$ and $\lambda = 1.46$ was predicted in a hydrogenated MgB₂ monolayer by solving the fully anisotropic Eliasberg equations. We argue that the

predicted T_c in Mg₂B₄C₂ monolayer can be further enhanced by biaxial strain [17, 32] or by p-doping [32]. In passing, we would like to mention that the predicted T_c could moderately vary if a fully anisotropic Migdal-Eliashberg theory [32, 36, 84, 103] or SC-DFT [104–107] is employed. This is particularly important here because the applicability of the McMillian-Allen-Dynes formula becomes limited in the case of large el-ph coupling.

In order to highlight the novelty of our results, in Table II we list the theoretical superconducting parameters along with the estimated T_c for some reported 2D phonon-mediated superconductors. The good agreement between the experimental data for LiC₆ [103, 108, 109], 2*H*-NbSe₂ [7, 110, 111, 115], and C₆CaC₆ [112, 113] and the corresponding theoretical results obtained from the McMillian-Allen-Dynes theory further boosts our confidence in the predictive power of the employed theory.

7

TABLE II. Listing of superconducting parameters required for the prediction of T_c using the McMillian-Allen-Dynes formula for some reported 2D phonon-mediated superconductors (data for bulk MgB₂ is included for comparison). This table includes data of effective Coulomb screening parameter μ^* , electronic DOS at the Fermi level $N(E_F)$ (in states/spin/Ry/cell), logarithmic averaged phonon frequency ω_{log} (in K), total electron-phonon coupling constant λ , and estimated T_c (in K). Experimental T_c values are noted in the table.

Compounds	μ^*	$N(\mathbf{E}_F)$	ω_{log}	λ	T_c	Ref.
B_2C	0.10		315	0.92	19	[21]
CaC_6	0.115		446	0.40	1.4	[108]
$\rm LiC_6$	0.115		400	0.61	8.1	[108]
$\rm LiC_6$				0.58 ± 0.05	5.9 [Exp.]	[109]
LiC_{6}	0.12/0.14/0.16			0.55	7.6/5.9/5.1	[103]
$2H-NbSe_2$				0.75	3.1 [Exp.]	[7]
$2H-NbSe_2$	0.15, 0.16		134, 145	0.84, 0.67	4.5, 2.7	[110, 111]
C_6CaC_6					4.0 [Exp.]	[112]
C_6CaC_6	0.207/0.155				6.8/8.1	[71,72,113]
B_2O	0.10	5.4	250	0.75	10.3	[17]
LiBC	0.13	10.9		0.59	65	[114]
bulk MgB_2	0.05	9.8	707	0.73	40	[38]
bulk MgB_2	0.13	9.8		0.61	39	[73]
monolayer MgB_2	0.13	13.1		0.68	20	[73]
monolayer $H-MgB_2$	0.13	19.2		1.46	67	[32]
	0.04				48.1	Our work
$Mg_2B_4C_2$	0.10	12.6	506	1.40	47.2	Our work
	0.14				47.0	Our work

SUMMARY

In summary, we present a 2D material $Mg_2B_4C_2$, similar to MgB_2 , but with inert surfaces obtained by the replacement of outer B-B layers by B-C layers. Our calculations suggest that this structure is dynamically, elastically and mechanically stable. It also features a nontrivial topological electronic band structure together with a large el-ph coupling ($\lambda = 1.40$), which is more than twice as large as that of the bulk MgB_2 and comparable to that of in a hydrogenated monolayer MgB_2 [32]. Use of the standard McMillian-Allen-Dynes theory predicts the superconducting transition temperature T_c to be in the range of 47–48 K without any doping or tuning of external parameters such as strain. To the best of our knowledge, this is among the highest predicted intrinsic T_c in a conventional BCS-type 2D superconductor to date. The studied material offers the two expected ingredients: (i) topological nontrivial electronic properties, and (ii) large intrinsic T_c , for practical realization of nontrivial topological superconductivity in 2D [116]. In addition to the large el-ph coupling, the presence of sharp and well-defined flat boundaries of the charge-carrier pockets at the Fermi surface imply the possible realization of Kohn-like divergencies and charge-density wave ordering in this 2D system, which calls for a dedicated study in future.

METHODS

The electronic bands structure and phonon calculations were performed using density-functional theory (DFT) as implemented in the VASP package [117–120]. The phonopy [121] and PyProcar [122] tools were used for the post-processing of data. The Perdew-Burke-Ernzerhof (PBE) exchange-correlation functional [123] and PAW pseudo-potentials [124, 125] were used. The employed k-point grid for self-consistent calculations was $30 \times 30 \times 1$, and the cutoff for the kinetic energy of plane waves was set to 700 eV. A vacuum of thickness ~ 30 Å was added to avoid the periodic interactions along the *c*-axis. Since the spin-orbit coupling (SOC) effects were found to be negligible in the studied system, SOC was not included in the reported calculations. The elastic and mechanical properties were analyzed using the MechElastic code [126, 127]. The exfoliation energy was calculated using four different exchangecorrelation approximations: the (PBE) GGA approximation [123], the SCAN [128] meta-GGA, vdW-DF2 GGA functional [129], and SCAN together with the rVV10 correlation functional (SCAN+rVV10) [130]. The topological properties of $Mg_2B_4C_2$ were studied by fitting the DFT calculated bandstructure to a real space tightbinding Hamiltonian obtained using the maximally localized Wannier functions (MLWFs) approach [131, 132].

The local density of states at (100) and (010) edges were calculated for 60 unit cells thick nano-ribbons using the WannierTools package [132] with vacuum added along the *c*-axis of the ribbon.

For the electron-phonon coupling matrix elements calculations, we used the abinit package [133-137]. We employed norm conserving pseudopotentials (using the ON-CVPSP scheme of Hamann [138]), and a plane wave basis set up to kinetic energies of 35 Ha. Cell parameters were optimized by using the PBE exchange-correlation functional as in VASP calculations. We used a uniform grid of $18 \times 18 \times 1$ for the ground state calculations, and a phonon grid of $9 \times 9 \times 1$ for the phonon part. A total of 288 el-ph matrix elements were calculated. Calculations of the phonon interatomic force constants, and the el-ph coupling matrix elements performed in this work used the second-order perturbation theory [139, 140]. The temperature dependent effective potential (TDEP) technique [98, 99] was used to study the phonon-phonon interactions and phonon anharmonic effects.

- T. Uchihashi, Supercond. Sci. Technol. **30**, 013002 (2017).
- [2] Y. Saito, T. Nojima, and Y. Iwasa, Nat. Rev. Mater. 2, 16094 (2017).
- [3] D. Jiang, T. Hu, L. You, Q. Li, A. Li, H. Wang, G. Mu, Z. Chen, H. Zhang, G. Yu, J. Zhu, Q. Sun, C. Lin, H. Xiao, X. Xiaoming, and J. Mianheng, Nat Commun. 5, 5708 (2014).
- [4] Y. Kamihara, T. Watanabe, M. Hirano, and H. Hosono, Journal of the American Chemical Society 130, 3296 (2008).
- [5] C. Brun, T. Cren, and D. RodiTchev, Superconductor Science and Technology 30, 013003 (2016).
- [6] R. F. Frindt, Phys. Rev. Lett. 28, 299 (1972).
- [7] X. Xi, L. Zhao, Z. Wang, H. Berger, L. Forró, J. Shan, and K. F. Mak, Nat. Nanotechnol. 10, 765 (2015).
- [8] M. M. Ugeda, A. J. Bradley, Y. Zhang, S. Onishi, Y. Chen, W. Ruan, C. Ojeda-Aristizabal, H. Ryu, M. T. Edmonds, H.-Z. Tsai, *et al.*, Nat. Phys. **12**, 92 (2016).
- [9] Y.-L. Li, E. Stavrou, Q. Zhu, S. M. Clarke, Y. Li, and H.-M. Huang, Phys. Rev. B 99, 220503 (2019).
- [10] K. S. Novoselov, A. Mishchenko, A. Carvalho, and A. H. Castro Neto, Science 353 (2016).
- [11] N. Yabuki, R. Moriya, M. Arai, Y. Sata, S. Morikawa, S. Masubuchi, and T. Machida, Nat. Commun. 7, 10616 (2016).
- [12] X. Xi, Z. Wang, W. Zhao, J.-H. Park, K. T. Law, H. Berger, L. Forró, J. Shan, and K. F. Mak, Nature Physics **12**, 139 (2016).
- [13] B. Z. Xu and S. P. Beckman, 2D Mater. 3, 031003 (2016).
- [14] S. C. de la Barrera, M. R. Sinko, D. P. Gopalan, N. Sivadas, K. L. Seyler, K. Watanabe, T. Taniguchi, A. W. Tsen, D. Xu, Xiaodong and Xiao, and B. M. Hunt, Nature Communications 9, 1427 (2018).
- [15] L. Bao, Y. Bi, X. Liu, X. Yang, T. Hao, S. Tian, Z. Wang, J. Li, and C. Gu, Applied Physics Letters 113, 022603 (2018).

ACKNOWLEDGEMENTS

This work was supported in part by Fondecyt Grants No. 1191353 (F.M.), 3200697 (J.D.M.), 1180175 (V.E.), 1190361(E.M.), Center for the Development of Nanoscience and Nanotechnology CEDENNA AFB180001, and from Conicyt PIA/Anillo ACT192023. S.S., K.R., and D.V. acknowledge the support from ONR Grants N00014-19-1-2073 and N00014-16-1-2951. We also thank the NSF CAREER Award CHE-1351968 to A.N.A and DOE DE- SC0021375 project to A.H.R. This research was partially supported by the supercomputing infrastructure of the NLHPC (ECM-02) and XSEDE which is supported by National Science Foundation grant number ACI-1053575. The authors also acknowledge the support from the Texas Advances Computer Center (with the Stampede2 and Bridges supercomputers).

- [16] R. Yan, G. Khalsa, B. T. Schaefer, A. Jarjour, S. Rouvimov, K. C. Nowack, H. G. Xing, and D. Jena, Applied Physics Express 12, 023008 (2019).
- [17] L. Yan, P.-F. Liu, H. Li, Y. Tang, J. He, X. Huang, B.-T. Wang, and L. Zhou, npj Computational Materials 6, 94 (2020).
- [18] E. S. Penev, A. Kutana, and B. I. Yakobson, Nano Lett. 16, 2522 (2016).
- [19] B.-T. Wang, P.-F. Liu, T. Bo, W. Yin, O. Eriksson, J. Zhao, and F. Wang, Phys. Chem. Chem. Phys. 20, 12362 (2018).
- [20] J. Lei, A. Kutana, and B. I. Yakobson, J. Mater. Chem. C 5, 3438 (2017).
- [21] J. Dai, Z. Li, J. Yang, and J. Hou, Nanoscale 4, 3032 (2012).
- [22] M. Gao, Q.-Z. Li, X.-W. Yan, and J. Wang, Phys. Rev. B 95, 024505 (2017).
- [23] Z. Qu, S. Lin, M. Xu, J. Hao, J. Shi, W. Cui, and Y. Li, J. Mater. Chem. C 7, 11184 (2019).
- [24] L. Yan, T. Bo, W. Zhang, P.-F. Liu, Z. Lu, Y.-G. Xiao, M.-H. Tang, and B.-T. Wang, Phys. Chem. Chem. Phys. 21, 15327 (2019).
- [25] H. Rosner, A. Kitaigorodsky, and W. E. Pickett, Phys. Rev. Lett. 88, 127001 (2002).
- [26] A. V. Pogrebnyakov, J. M. Redwing, S. Raghavan, V. Vaithyanathan, D. G. Schlom, S. Y. Xu, Q. Li, D. A. Tenne, A. Soukiassian, X. X. Xi, M. D. Johannes, D. Kas inathan, W. E. Pickett, J. S. Wu, and J. C. H. Spence, Phys. Rev. Lett. **93**, 147006 (2004).
- [27] T. E. Weller, M. Ellerby, S. S. Saxena, R. P. Smith, and N. T. Skipper, Nature Physics 1, 39 (2005).
- [28] A. Gauzzi, S. Takashima, N. Takeshita, C. Terakura, H. Takagi, N. Emery, C. Hérold, P. Lagrange, and G. Loupias, Phys. Rev. Lett. 98, 067002 (2007).
- [29] G. Savini, A. C. Ferrari, and F. Giustino, Phys. Rev. Lett. 105, 037002 (2010).
- [30] Q. Wu, J.-J. Zhang, P. Hao, Z. Ji, S. Dong, C. Ling, Q. Chen, and J. Wang, *The Journal of Physical Chem-*

- [31] J.-J. Zhang and S. Dong, The Journal of Chemical Physics 146, 034705 (2017).
- [32] J. Bekaert, M. Petrov, A. Aperis, P. M. Oppeneer, and M. V. Milošević, Phys. Rev. Lett. **123**, 077001 (2019).
- [33] S. P. Kruchinin, Reviews in Theoretical Science 2, 124 (2014).
- [34] J. Nagamatsu, N. Nakagawa, T. Muranaka, Y. Zenitani, and J. Akimitsu, Nature 410, 63 (2001).
- [35] H. J. Choi, D. Roundy, H. Sun, M. L. Cohen, and S. G. Louie, Nature 418, 758 (2002).
- [36] H. J. Choi, D. Roundy, H. Sun, M. L. Cohen, and S. G. Louie, Phys. Rev. B 66, 020513 (2002).
- [37] J. M. An and W. E. Pickett, Phys. Rev. Lett. 86, 4366 (2001).
- [38] K.-P. Bohnen, R. Heid, and B. Renker, Phys. Rev. Lett. 86, 5771 (2001).
- [39] M. Iavarone, G. Karapetrov, A. E. Koshelev, W. K. Kwok, G. W. Crabtree, D. G. Hinks, W. N. Kang, E.-M. Choi, H. J. Kim, H.-J. Kim, and S. I. Lee, Phys. Rev. Lett. 89, 187002 (2002).
- [40] W. Pickett, Nature **418**, 733 (2002).
- [41] I. Mazin and V. Antropov, Physica C Supercond. 385, 49 (2003).
- [42] X. X. Xi, Rep. Prog. Phys. **71**, 116501 (2008).
- [43] W. Pickett, Physica C: Superconductivity 468, 126 (2008).
- [44] W. E. Pickett, Journal of Superconductivity and Novel Magnetism 19, 291 (2006).
- [45] T. Yildirim, O. Gülseren, J. W. Lynn, C. M. Brown, T. J. Udovic, Q. Huang, N. Rogado, K. A. Regan, M. A. Hayward, J. S. Slusky, T. He, M. K. Haas, P. Khalifah, K. Inumaru, and R. J. Cava, Phys. Rev. Lett. 87, 037001 (2001).
- [46] P. Szabó, P. Samuely, J. Kačmarčík, T. Klein, J. Marcus, D. Fruchart, S. Miraglia, and A. G. M. Marcenat, C. and Jansen, Phys. Rev. Lett. 87, 137005 (2001).
- [47] H. Rosner, J. M. An, W. E. Pickett, and S.-L. Drechsler, Phys. Rev. B 66, 024521 (2002).
- [48] H. J. Choi, M. L. Cohen, and S. G. Louie, Physica C Supercond. 385, 66 (2003).
- [49] J. Kortus, Physica C Supercond. 456, 54 (2007).
- [50] W. Pickett, B. Klein, and D. Papaconstantopoulos, Physica B+C 107, 667 (1981).
- [51] W. Pickett, J. An, H. Rosner, and S. Savrasov, Physica C: Superconductivity 387, 117 (2003).
- [52] L. Boeri, R. G. Hennig, P. J. Hirschfeld, G. Profeta, A. Sanna, E. Zurek, W. E. Pickett, M. Amsler, R. Dias, M. Eremets, C. Heil, R. Hemley, H. Liu, Y. Ma, C. Pierleoni, A. Kolmogorov, N. Rybin, D. Novoselov, V. I. Anisimov, A. R. Oganov, C. J. Pickard, T. Bi, R. Arita, I. Errea, C. Pellegrini, R. Requist, E. Gross, E. R. Margine, S. R. Xie, y. quan, a. hire, L. Fanfarillo, G. R. Stewart, J. J. Hamlin, V. Stanev, R. S. Gonnelli, E. Piatti, D. Romanin, D. Daghero, and R. Valenti, Journal of Physics: Condensed Matter (2021).
- [53] A. K. Verma, P. Modak, D. M. Gaitonde, R. S. Rao, B. K. G. odwal, and L. C. Gupta, EPL 63, 743 (2003).
- [54] H. Rosner, A. Kitaigorodsky, and W. Pickett, Phys. Rev. Lett. 88, 1270011 (2002).
- [55] J. M. An, S. Y. Savrasov, H. Rosner, and W. E. Pickett, Phys. Rev. B 66, 220502 (2002).

- [56] H. J. Choi, S. G. Louie, and M. L. Cohen, Phys. Rev. B 80, 064503 (2009).
- [57] R. Miao, G. Huang, and J. Yang, Solid State Commun. 233, 30 (2016).
- [58] C. Bersier, A. Floris, A. Sanna, G. Profeta, A. Continenza, E. K. U. Gross, and S. Massidda, Phys. Rev. B 79, 104503 (2009).
- [59] M. R. Norman, Rep. Prog. Phys. 79, 074502 (2016).
- [60] V. Stanev, C. Oses, A. G. Kusne, E. Rodriguez, J. Paglione, S. Curtarolo, and I. Takeuchi, npj Computational Materials 4, 29 (2018).
- [61] H. Zhai, F. Munoz, and A. N. Alexandrova, J. Mater. Chem. C 7, 10700 (2019).
- [62] M. Klintenberg and O. Eriksson, Comput. Mater. Sci. 67, 282 (2013).
- [63] A. N. Kolmogorov, S. Shah, E. R. Margine, A. F. Bialon, T. Hammerschmidt, and R. Drautz, Phys. Rev. Lett. 105, 217003 (2010).
- [64] H. Gou, N. Dubrovinskaia, E. Bykova, A. A. Tsirlin, D. Kasinathan, W. Schnelle, A. Richter, M. Merlini, M. Hanfland, A. M. Abakumov, D. Batuk, G. Van Tendeloo, Y. Nakajima, A. N. Kolmogorov, and L. Dubrovinsky, Phys. Rev. Lett. **111**, 157002 (2013).
- [65] H. Liu, I. I. Naumov, R. Hoffmann, N. W. Ashcroft, and R. J. Hemley, Proceedings of the National Academy of Sciences 114, 6990 (2017), https://www.pnas.org/content/114/27/6990.full.pdf.
- [66] F. Peng, Y. Sun, C. J. Pickard, R. J. Needs, Q. Wu, and Y. Ma, Phys. Rev. Lett. **119**, 107001 (2017).
- [67] H. Liu, I. I. Naumov, Z. M. Geballe, M. Somayazulu, J. S. Tse, and R. J. Hemley, Phys. Rev. B 98, 100102 (2018).
- [68] A. P. Drozdov, P. P. Kong, V. S. Minkov, S. P. Besedin, M. A. Kuzovnikov, S. Mozaffari, L. Balicas, F. F. Balakirev, D. E. Graf, V. B. Prakapenka, E. Greenberg, D. A. Knyazev, M. Tkacz, and M. I. Eremets, Nature 569, 528 (2019).
- [69] M. Naito and K. Ueda, Superconductor Science and Technology 17, R1 (2004).
- [70] X. X. Xi, Superconductor Science and Technology 22, 043001 (2009).
- [71] I. Mazin and A. Balatsky, Philosophical Magazine Letters 90, 731 (2010).
- [72] R. Jishi, D. Guzman, and H. Alyahyaei, Adv. Studies Theor. Phys. 5, 703 (2011).
- [73] J. Bekaert, A. Aperis, B. Partoens, P. M. Oppeneer, and M. V. Milošević, Phys. Rev. B 96, 094510 (2017).
- [74] J. Bekaert, L. Bignardi, A. Aperis, P. van Abswoude, C. Mattevi, S. Gorovikov, L. Petaccia, A. Goldoni, B. Partoens, P. Oppeneer, *et al.*, Sci. Rep. 7, 14458 (2017).
- [75] A. Migdal, Sov. Phys. JETP 7, 996 (1958).
- [76] G. Eliashberg, Sov. Phys. JETP **11**, 696 (1960).
- [77] P. B. Allen and B. Mitrović (Academic Press, 1983) pp. 1-92.
- [78] S. Kobayashi and M. Sato, Phys. Rev. Lett. 115, 187001 (2015).
- [79] A. K. Geim and I. V. Grigorieva, Nature 499, 419 (2013).
- [80] "See Supplemental Material (SM) at href for our results on the structure with broken inversion symmetry, thicker slabs, more details of the electronic band structure, tight-binding parameterization, exfoliation energy calculations, elastic properties, structural details, and

phonons.".

- [81] J. Li, I. Martin, M. Büttiker, and A. F. Morpurgo, Phys. Scr. 2012, 014021 (2012).
- [82] N. Mounet, M. Gibertini, P. Schwaller, D. Campi, A. Merkys, A. Marrazzo, T. Sohier, I. E. Castelli, A. Cepellotti, G. Pizzi, and N. Marzari, Nature Nanotechnology 13, 246 (2018).
- [83] M. Iavarone, G. Karapetrov, A. Koshelev, W. K. Kwok, D. Hinks, G. W. Crabtree, W. N. Kang, E.-M. Choi, H. J. Kim, and S.-I. Lee, Superconductor Science and Technology 16, 156 (2002).
- [84] E. R. Margine and F. Giustino, Phys. Rev. B 87, 024505 (2013).
- [85] D. Mou, R. Jiang, V. Taufour, S. L. Bud'ko, P. C. Canfield, and A. Kaminski, Phys. Rev. B 91, 214519 (2015).
- [86] A. Aperis, P. Maldonado, and P. M. Oppeneer, Phys. Rev. B 92, 054516 (2015).
- [87] J. Kortus, I. I. Mazin, K. D. Belashchenko, V. P. Antropov, and L. L. Boyer, Phys. Rev. Lett. 86, 4656 (2001).
- [88] J. T. Ye, Y. J. Zhang, R. Akashi, M. S. Bahramy, R. Arita, and Y. Iwasa, Science **338**, 1193 (2012).
- [89] K.-H. Jin, H. Huang, J.-W. Mei, Z. Liu, L.-K. Lim, and F. Liu, npj Computational Materials 5, 57 (2019).
- [90] W. Kohn, Phys. Rev. Lett. 2, 393 (1959).
- [91] G. Grüner, Rev. Mod. Phys. 60, 1129 (1988).
- [92] X. Zhu, Y. Cao, J. Zhang, E. W. Plummer, and J. Guo, Proceedings of the National Academy of Sciences 112, 2367 (2015).
- [93] Q. D. Gibson, L. M. Schoop, L. Muechler, L. S. Xie, M. Hirschberger, N. P. Ong, R. Car, and R. J. Cava, Phys. Rev. B **91**, 205128 (2015).
- [94] L. Fu and C. L. Kane, Phys. Rev. B 76, 045302 (2007).
- [95] X. Zhou, K. N. Gordon, K.-H. Jin, H. Li, D. Narayan, H. Zhao, H. Zheng, H. Huang, G. Cao, N. D. Zhigadlo, and D. S. Liu, Feng and Dessau, Phys. Rev. B 100, 184511 (2019).
- [96] F. Giustino, Rev. Mod. Phys. 89, 015003 (2017).
- [97] F. Giustino, M. L. Cohen, and S. G. Louie, Phys. Rev. B 76, 165108 (2007).
- [98] O. Hellman and I. A. Abrikosov, Phys. Rev. B 88, 144301 (2013).
- [99] O. Hellman, P. Steneteg, I. A. Abrikosov, and S. I. Simak, Phys. Rev. B 87, 104111 (2013).
- [100] J. Bardeen, L. N. Cooper, and J. R. Schrieffer, Phys. Rev. 108, 1175 (1957).
- [101] W. L. McMillan, Phys. Rev. 167, 331 (1968).
- [102] P. B. Allen and R. C. Dynes, Phys. Rev. B 12, 905 (1975).
- [103] J.-J. Zheng and E. R. Margine, Phys. Rev. B 94, 064509 (2016).
- [104] M. Lüders, M. A. L. Marques, N. N. Lathiotakis, A. Floris, G. Profeta, L. Fast, A. Continenza, S. Massidda, and E. K. U. Gross, Phys. Rev. B 72, 024545 (2005).
- [105] M. A. L. Marques, M. Lüders, N. N. Lathiotakis, G. Profeta, A. Floris, L. Fast, A. Continenza, E. K. U. Gross, and S. Massidda, Phys. Rev. B 72, 024546 (2005).
- [106] A. Sanna, G. Profeta, A. Floris, A. Marini, E. K. U. Gross, and S. Massidda, Phys. Rev. B **75**, 020511 (2007).
- [107] A. Sanna, C. Pellegrini, and E. K. U. Gross, Phys. Rev. Lett. 125, 057001 (2020).

- [108] G. Profeta, M. Calandra, and F. Mauri, Nature Physics 8, 131 (2012).
- [109] B. M. Ludbrook *et al.*, Proceedings of the National Academy of Sciences **112**, 11795 (2015).
- [110] C.-S. Lian, C. Si, and W. Duan, *Nano Letters*, Nano Letters 18, 2924 (2018).
- [111] F. Zheng and J. Feng, Phys. Rev. B **99**, 161119 (2019).
- [112] S. Ichinokura, K. Sugawara, A. Takayama, T. Takahashi, and S. Hasegawa, ACS Nano, ACS Nano 10, 2761 (2016).
- [113] E. R. Margine, H. Lambert, and F. Giustino, Scientific Reports 6, 21414 (2016).
- [114] P. Modak, A. K. Verma, and A. K. Mishra, Phys. Rev. B 104, 054504 (2021).
- [115] C. Heil, S. Poncé, H. Lambert, M. Schlipf, E. R. Margine, and F. Giustino, Phys. Rev. Lett. **119**, 087003 (2017).
- [116] X.-L. Qi and S.-C. Zhang, Rev. Mod. Phys. 83, 1057 (2011).
- [117] G. Kresse and J. Hafner, Phys. Rev. B 47, 558 (1993).
- [118] G. Kresse and J. Hafner, Phys. Rev. B 49, 14251 (1994).
- [119] G. Kresse and J. Furthmüller, Comput. Mat. Sci. 6, 15 (1996).
- [120] G. Kresse and J. Furthmüller, Phys. Rev. B 54, 11169 (1996).
- [121] A. Togo and I. Tanaka, Scr. Mater. 108, 1 (2015).
- [122] U. Herath, P. Tavadze, X. He, E. Bousquet, S. Singh, F. Muñoz, and A. H. Romero, Computer Physics Communications 251, 107080 (2020).
- [123] J. P. Perdew, K. Burke, and M. Ernzerhof, Phys. Rev. Lett. 77, 3865 (1996).
- [124] P. E. Blöchl, Phys. Rev. B 50, 17953 (1994).
- [125] G. Kresse and D. Joubert, Phys. Rev. B 59, 1758 (1999).
- [126] S. Singh, I. Valencia-Jaime, O. Pavlic, and A. H. Romero, Phys. Rev. B 97, 054108 (2018).
- [127] S. Singh, L. Lang, V. Dovale-Farelo, U. Herath, P. Tavadze, F.-X. Coudert, and A. H. Romero, Computer Physics Communications 267, 108068 (2021).
- [128] J. Sun, A. Ruzsinszky, and J. P. Perdew, Phys. Rev. Lett. 115, 036402 (2015).
- [129] K. Lee, E. D. Murray, L. Kong, B. I. Lundqvist, and D. C. Langreth, Phys. Rev. B 82, 081101 (2010).
- [130] H. Peng, Z.-H. Yang, J. P. Perdew, and J. Sun, Phys. Rev. X 6, 041005 (2016).
- [131] A. A. Mostofi, J. R. Yates, G. Pizzi, Y.-S. Lee, I. Souza, D. Vanderbilt, and N. Marzari, Comput. Phys. Commun. 185, 2309 (2014).
- [132] Q. Wu, S. Zhang, H.-F. Song, M. Troyer, and A. A. Soluyanov, Comput. Phys. Commun. **224**, 405 (2018).
- [133] X. Gonze, J.-M. Beuken, R. Caracas, F. Detraux, M. Fuchs, G.-M. Rignanese, L. Sindic, M. Verstraete, G. Zerah, F. Jollet, *et al.*, Comput. Mater. Sci. 25, 478 (2002).
- [134] X. Gonze, Z. Kristallogr. Cryst. Mater. 220, 558 (2005).
- [135] X. Gonze, B. Amadon, P.-M. Anglade, J.-M. Beuken, F. Bottin, P. Boulanger, F. Bruneval, D. Caliste, R. Caracas, and M. a. n. o. Côté, Comp. Phys. Commun. 180, 2582 (2009).
- [136] X. Gonze, F. Jollet, F. A. Araujo, D. Adams, B. Amadon, T. Applencourt, C. Audouze, J.-M. Beuken, J. Bieder, and A. a. d. o. Bokhanchuk, Comput. Phys. Commun. **205**, 106 (2016).
- [137] A. H. Romero, D. C. Allan, B. Amadon, G. Antonius, T. Applencourt, L. Baguet, J. Bieder, F. Bot-

tin, J. Bouchet, E. Bousquet, F. Bruneval, G. Brunin,
D. Caliste, M. CÃŽtÃ(☉), J. Denier, C. Dreyer,
P. Ghosez, M. Giantomassi, Y. Gillet, O. Gingras, D. R.
Ha mann, G. Hautier, F. Jollet, G. Jomard, A. Martin,
H. P. C. Miranda, F. Naccarato, G. Petretto, N. A. Pike,
V. n. Planes, S. Prokhorenko, T. Rangel, F. Ricci, G.M. Rignanese, M. Royo, M. Stengel, M. Torrent, M. J.

van Setten, B. Van Troeye, M. J. Ve rstraete, J. Wiktor, J. W. Zwanziger, and X. Gonze, The Journal of Chemical Physics **152**, 124102 (2020).

- [138] D. Hamann, Phys. Rev. B 88, 085117 (2013).
- [139] S. Baroni, S. De Gironcoli, A. Dal Corso, and P. Giannozzi, Rev. Mod. Phys. 73, 515 (2001).
- [140] X. Gonze, Phys. Rev. A 52, 1096 (1995).