# AN OPTIMISED DEEP SPIKING NEURAL NETWORK ARCHITECTURE WITHOUT GRADIENTS

A PREPRINT

Yeshwanth Bethi ICNS Western Sydney University Y.Bethi@westernsydney.edu.au

Gregory Cohen ICNS Western Sydney University G.Cohen@westernsydney.edu.au Ying Xu ICNS Western Sydney University Ying.xu@westernsydney.edu.au

Andre van Schaik ICNS Western Sydney University A.vanschaik@westernsydney.edu.au

Saeed Afshar ICNS Western Sydney University S.Afshar@westernsydney.edu.au

October 13, 2021

#### ABSTRACT

We present an end-to-end trainable modular event-driven neural architecture that uses local synaptic and threshold adaptation rules to perform transformations between arbitrary spatio-temporal spike patterns. The architecture represents a highly abstracted model of existing Spiking Neural Network (SNN) architectures. The proposed Optimized Deep Event-driven Spiking neural network Architecture (ODESA) can simultaneously learn hierarchical spatio-temporal features at multiple arbitrary time scales. ODESA performs online learning without the use of error back-propagation or the calculation of gradients. Through the use of simple local adaptive selection thresholds at each node, the network rapidly learns to appropriately allocate its neuronal resources at each layer for any given problem without using a real-valued error measure. These adaptive selection thresholds are the central feature of ODESA, ensuring network stability and remarkable robustness to noise as well as to the selection of initial system parameters. Network activations are inherently sparse due to a hard Winner-Take-All (WTA) constraint at each layer. We evaluate the architecture on existing spatio-temporal datasets, including the spike-encoded IRIS and TIDIGITS datasets, as well as a novel set of tasks based on International Morse Code that we created. These tests demonstrate the hierarchical spatio-temporal learning capabilities of ODESA. Through these tests, we demonstrate ODESA can optimally solve practical and highly challenging hierarchical spatio-temporal learning tasks with the minimum possible number of computing nodes.

**Keywords** Spiking neural networks · Supervised learning · Local Learning · Spike-Timing-Dependent Plasticity · Neuromorphic Feature Extraction

# **1** Introduction

Over the last decade, Deep Learning using Artificial Neural Network (ANN)s has been adapted to almost every computational field. The vast adoption of Deep Learning can be attributed to the simple error back-propagation algorithm [1] that enabled auto-differentiation for the ANN models. The error back-propagation algorithm solves the

credit-assignment problem for any arbitrary cascade of layers, activation functions, and any given loss function, as long as they are all differentiable. The power of such modularity gave rise to complex hierarchical models which could adapt to any domain of data such as numerical, images, audio, video, robotics, natural language. Modular ANNs are also capable of handling multi-modal data from different domains. Yet, the error back-propagation rule which underpins ANNs does not fit well with our understanding of the form and function of biological SNNs, which were the original inspiration of ANNs. This troubling incongruity is a major focus of research in computational neuroscience and has motivated many attempts at adaptation, reconciliation, and re-interpretation of the computations involved in both artificial and biological neural networks [2].

There are several reasons why the error back-propagation algorithm can not plausibly be implemented in biological neural networks [3] [4]. First, error back-propagation requires a numerically precise error measurement for a batch of data. To date, no evidence for such batch processing or numerically precise error measurements has been uncovered in the brain and given our mature understanding of the behaviour of biological neural networks, such evidence is unlikely to emerge. Second, successful error back-propagation requires global, precise, and repeated propagation of error measures through all the involved computational nodes in a network - beginning from the inputs to the highest layers and back. This has been dubbed the 'weight transport problem', as the weights of higher layers have to be made available to the lower layers for successful backpropagation of error values [4]. Again, no evidence for such processes have been, or are likely to be, found. The third and most crucial pillar of error back-propagation is the differentiability requirement for all the constituent components of a given network. Indeed, it is this very aspect of the error back-propagation algorithm which makes it difficult to use on non-differentiable data domains like spatio-temporal spikes patterns which the brains use as the primary mode of computation and communication. This leads to the biggest problem in the use of error back-propagation in computational neuroscience namely, the credit-assignment problem.

There have been multiple attempts at approximating error back-propagation and applying gradient descent to SNN architectures. SpikeProp [5] was among the first works to derive a supervised learning rule for SNNs from the error back-propagation algorithm. Tempotron [6] was introduced in which the error back-propagation was applied by defining loss functions based on the maximum voltage and the threshold voltage of the output neurons. Chronotron [7] was introduced as an improvement over Tempotron by using a new distance metric between the predicted and target spike trains. More recent works applied error back-propagation to SNN architectures by using different surrogate gradients for the hard thresholding activation functions of the spiking neurons [8][9][10][11]. However, they don't address how biology can realize the computation of gradients and their access to the neurons involved in the computation. Furthermore, we don't have evidence on how batching of data happens in biology, and most of the gradient descent approaches rely on batching the data. Despite the lack of bio-plausibility, the error back-propagation based approaches have been adopted in computational neuroscience as useful alternative tools to discover the required connectivity in SNNs for a given specific task [12] [13] [14].

Feedback alignment has been used as an alternative to error back-propagation for SNNs in [15] to solve the 'weight transport' problem. Feedback alignment shows that multiplying errors by random synaptic weights is enough for effective error back-propagation without requiring a precise symmetric backward connectivity pattern. There have been parallel investigations of more bio-plausible local learning rules for SNNs which do not require access to the weights of other neurons in the network. This set of learning rules for SNNs can be characterized as synaptic plasticity rules which use Spike-Timing-Dependent Plasticity (STDP) in some form. STDP rules have more commonly been used for extracting features from spike trains in an unsupervised manner. There have also been probabilistic [16] and reinforced [17] variants of STDP to learn discriminative features which can assist classification. STDP rules are also commonly used along with WTA rules to promote competition among neurons and reduce the redundancy in the learnt features [18]. Paredes-Vallés et.al [19] used a homeostasis parameter that controls the excitability of neurons in combination with STDP and WTA rules to promote stability. Supervised Hebbian Learning (SHL) [20] and ReSuMe [21] were one of the first works to use STDP rules to perform supervised learning in single layer SNN networks. ReSuMe implements a spiking version of Widrow-Hoff rule[22] for rate-coded SNNs and using STDP and anti-STDP processes. Spike Pattern Association (SPAN)[23] is another learning method that adopted the Widrow-Hoff rule for spike sequence learning. [24] extend the ReSuMe to multiple layers and approximate the gradient descent update step of the intermediate layers to an STDP process. Taherkhani et.al, 2018[25] proposed another modification to the ReSuMe rule to extend it to multi-layer SNNs.

Another set of learning algorithms that gained momentum recently is applying evolutionary methods for SNN optimization. Some works have been solutions for SNN network structure optimization [26] [27] [28] [29] and others have been for synaptic weights optimization [30] [31] [32]. Apart from these broader themes, there have been other works that used practical mathematical solutions to the learning problem. For instance, SpikeTemp[33] used rank-order based learning for SNNs. Multi-Spike Tempotron (MST)[34] used a technique called aggregate label learning that can learn predictive cues or features. MST was followed up with a computationally simpler version called Threshold-Driven Plasticity (TDP)[35]. Both MST and TDP update weights by calculating the gradients with respect to the threshold of a neuron and finding the optimal threshold for a desired number of spikes from a neuron. Membrane Potential Driven Aggregate Learning (MPD-AL) [36] was proposed as an alternative version of aggregate learning which used gradients with respect to the membrane potential. The role of neuromodulators in synaptic learning was explored through three-factor learning rules in [37][38][39][40][41]. The key motivation to use three-factor learning rules is to extend the functionality of STDP beyond unsupervised learning, which by design, neglects any information regarding "reward", "punishment," or "novelty" during learning [42].

Alongside the regular SNN architectures, with the recent popularity of neuromorphic vision sensors [43], multiple event-based neural architectures have been proposed [44][45]. Afshar et.al, 2020 [46] proposed Feature Extraction using Adaptive Selection Thresholds (FEAST) as an unsupervised feature extraction algorithm for event-based data using exponential time surfaces and spiking neuron-like units which have individual selection thresholds. In the FEAST algorithm, each feature unit is represented by a weight vector for all its inputs and a selection threshold that facilitates equal activation of the features during online learning. In this paper, we propose to use these adaptive selection thresholds for multi-layer supervised learning and propose our method as a simple solution to the credit assignment problem.

## 2 Background and Related Work

#### 2.1 Time Surfaces

Tapson et al. 2013 [47] proposed the use of exponentially decaying kernels for processing event data produced by neuromorphic vision sensors. We shall use the terminology introduced by Lagorce et al. 2016 [45] and refer to these kernels as time surfaces. The time surface is the trace of events per each input channel which is updated only when an event arrives at a channel. An event from an event-based sensor can be described as:

$$e_i = (x_i, y_i, t_i, p_i) \tag{1}$$

Equation 1 describes an event from a pixel location  $(x_i, y_i)$  as the coordinates on the sensor, with polarity  $p_i$ , arriving at time  $t_i$ . A similar notation can be used to represent a spike as an event:

$$s_i = (c_i, t_i) \tag{2}$$

Equation 2 represents a spike  $s_i$  from channel  $c_i$  at time  $t_i$ . We can use the time surfaces to keep the trace of spikes from a spiking source.

The exponential time surface S[i] of a channel *i* at time *t* with a time constant of  $\tau$  can be calculated as follows:

$$S[i] = P[i] * e^{\frac{-(t - TS[i])}{\tau}}$$
(3)

Where P[i] is the last updated potential of the channel *i* and TS[i] holds the timestamp of the last spike to have occurred at the channel *i*. If a new spike  $(i, t_i)$  occurs at the channel *i* then the potential of the channel P[i] is updated as:

$$P[i] \leftarrow P[i] * e^{\frac{-(t_i - TS[i])}{\tau}} + c \tag{4}$$

$$TS[i] \leftarrow t_i$$
 (5)

Where c is the constant by which the potential is increased for each new spike at a channel. c is generally set to 1.

This formulation of time surfaces for spikes is simply a reformulation of the Excitatory Post Synaptic Potential due to an input spike to a biological neuron as described in the Steins model[48][49], which jumps by an amount  $w_k$  on the arrival of a spike and decays exponentially thereafter.

$$\Delta u(t) = w_k * \epsilon (t - t_k^f) \tag{6}$$

$$\epsilon(t) = e^{\frac{-t}{\tau_m}} \tag{7}$$

A neuron can then be parameterized by a weight vector  $W_n$  representing the synaptic weights to all the input channels  $N_c$  and a spiking threshold  $\theta$ . The total contribution to the membrane value  $v_n$  of the neuron n by all input spikes

arrived up until a time can be calculated as the dot product of the normalized time surface of all channels and the normalized weight vector. The normalization of both the potential and the weights ensures the membrane value  $v_n$  is between 0 and 1. The membrane value  $v_n$  is calculated as follows.

$$C = \frac{S}{\left\|S\right\|^2} \tag{8}$$

$$v_n = \frac{W_n}{(1 \times N_c)} \cdot \frac{C}{(1 \times N_c)} \tag{9}$$

Afshar et al. 2020 [46] introduced an algorithm to extract features from event-data using layers of such neuronal units in an unsupervised manner. In addition to the weights, each neuron has a threshold as an additional parameter. A cosine or dot product similarity (like in Equation 9) is then used as the metric to match an incoming event context, defined as the time surface region around an incoming event, with the feature (input weights associated with a neuron) that results in the largest dot product, comparing only those neurons for which the cosine distance crosses their respective thresholds. If none of the dot products passes their respective neuron thresholds, the thresholds of all the neurons are reduced by a pre-defined fixed value. On the contrary, if a matching feature is found, the feature is updated with the current event context by weighted averaging of the feature and the event context, and the threshold of this neuron is increased by a fixed amount. The other neurons are left unchanged.

The adaptation of the selection thresholds promotes homeostasis and facilitates equal activation of the feature neurons in response to the data. This Feature Extraction using Adaptive Selection Thresholds (FEAST) is an online learning method that clusters the incoming event contexts of all the events into n clusters where n is the number of neurons used in a FEAST layer.

Lowering the threshold of a feature neuron makes that neuron more receptive to new event contexts, whereas increasing the threshold makes a feature neuron more selective. FEAST treats each incoming event with equal priority as there is no information regarding the importance of individual events. This results in the features representing the most commonly observed spatio-temporal patterns in the input data. However, learning the most commonly occurring features may not be ideal for tasks that depend on rarer task-specific features.

#### 2.2 Abstraction of Spiking Neural Networks

The space of possible SNN architectures can be characterized by the different models of neurons, synapses, learning rules, and network architectures used in them. In this space, there is often a trade-off between the biological plausibility and practical applicability of the models. Network models attempting to demonstrate biological plausibility through detailed phenomenological modeling from the voltage-gated ion channels to the delays at the neuronal synapses tend to be limited in their performance and utility in the context of challenging machine learning tasks. The computational cost of these models increases with the bio-plausibility of the model. Different neuronal models have been proposed which approximate and abstract the details of these complexities with easy-to-handle mathematical and probabilistic models [50] [51] [52] [53]. Leaky-Integrate and Fire (LIF) neuron model [49] and specifically the Spike Response Model (SRM) [54] are among the most popular choices of neuron models in the SNNs, even though the degree to which they explain the neuronal dynamics is limited compared to other models like Hodgkin-Huxley [55] or Izhkevich [52] models. Their vast adoption can be attributed to their analytical tractability and computational simplicity compared to other neuronal models.

But even the SNN models which use simpler neuronal models like LIF or Adaptive Leaky-Integrate and Fire (ALIF) neurons [56] have additional complexities such as Excitatory-Inhibitory Balance, and the right amount of lateral excitation and inhibition to instil behaviours like WTA. These complex processes make it difficult to scale up the simulations of the multi-layered SNNs and limit the exploration of broader system-level learning mechanisms of the SNNs as there are a lot of variables in the system.

In the same way, that time surfaces represent simplified hardware friendly abstractions of the EPSP, the FEAST network can be best understood as a highly abstracted, functionally equivalent, modular implementation of a well-balanced excitatory SNN with inhibitory feedback leading to a winner take all operation at a single layer. In this way, a FEAST layer represents a neuron group. Picking only one winner in each layer of FEAST for any input event is a proxy for hard WTA motif in a neuron group, without requiring any forms of inhibition. Simpler and computationally easier abstract SNN models like FEAST can help us explore more system-level learning rules in SNNs without having to worry about problems like achieving EI balance and promoting or removing oscillations in the networks. Just like Address-Event Representations (AER) being used in Neuromorphic hardware to facilitate the communication in SNNs, we can use novel abstractions like FEAST to explore the space of local learning rules in Spiking Neural Architectures. Continuing in this approach and extending it, the Optimized Deep Event-driven Spiking neural network Architecture (ODESA)

introduced in this paper, represents a method to locally train hierarchies of well-balanced EI networks on event-based data in a supervised manner. In this way, the abstracted SNN which ODESA represents can be used to rapidly explore a wide range of multi-layered SNN models for real-world online supervised learning applications.

# **3** Materials and Methods

The aim of ODESA is to use a multi-layered spiking neural architecture and train it to map any input spatio-temporal spike pattern  $X_{train}$  to any output spatio-temporal spike pattern  $Y_{train}$  and to do so entirely using binary signals, and without having access to the weights of other neurons or batching of input data. The latter restriction not only makes ODESA a useful framework for studying local learning biological SNNs but also allows local online training in neuromorphic hardware implementations of such networks. The ODESA architecture can consist of multiple hidden layers with different time constants to learn hierarchical spatio-temporal features simultaneously at different timescales to support an output layer consisting of classification readout neurons to generate an appropriate spike for a spike in  $Y_{train}$ .

#### 3.1 Classification using adaptive selection thresholds

The output classification layer in ODESA has  $k * N_c$  neurons (k = 1, 2, 3, ...) for a classification task with  $N_c$  classes. The output layer is divided into  $N_c$  groups, each responsible for spiking for their respective classes. For any given input spike to the layer, only one neuron (out of  $k * N_c$  neurons) can spike.

The threshold adaptation in ODESA's output layer is driven by the supervisory spike signal  $Y_{train}$  for a given input spike stream  $X_{train}$ . Considering that ODESA is event-driven, it is assumed that there exists an input spike  $i_t$  in  $X_{train}$  at time t for every output spike  $o_t$  in  $Y_{train}$ . The labelled input spike  $i_t$  in  $X_{train}$  which has an output label spike  $o_t$  associated with it, is treated with additional attention. For the labelled input spike  $i_t$ , if there is no spike from the respective class neuron group responsible for the current class of the supervisory spike  $o_t$ , the thresholds for all the neurons in the class group are lowered. If there is a spike from any of the neurons in the class group, the winner neuron's weights are updated with the input spike's event context, and its threshold is updated. This weight update and threshold increase in a neuron can be thought of as 'rewarding a neuron' for its correct classification. A decrease in the threshold of a neuron to make it more receptive can be viewed as 'punishing a neuron' for not being active.

The threshold increase step in ODESA is different from that proposed in Afshar et al[2019] [46]. Rather than the fixed value used in the previous work, it is an adaptive value that depends on the dot product of the context with the weight according to Equations 15 and 16. The  $\Delta\Theta$  in Equation 15 is never negative because for every winner neuron,  $v_{winner}$  is always at least as high as  $\Theta_{winner}$  to win. This new threshold adaptation ensures that threshold  $\Theta$  of a neuron moves asymptotically towards, but never reaches 1 as the model gets better at classification. This modification speeds up the threshold adaptation operation, while simultaneously improving the stability of the system by having a proportional increase in the threshold based on the membrane value at the time of a winning spike.

$$C = \frac{S(i_t)}{\|S(i_t)\|^2}$$
(10)

$$v_{winner} = W_{winner} \cdot C \tag{11}$$

$$\Delta W = C - W_{winner} \tag{12}$$

$$W_{winner} = W_{winner} + \eta * \Delta W \tag{13}$$

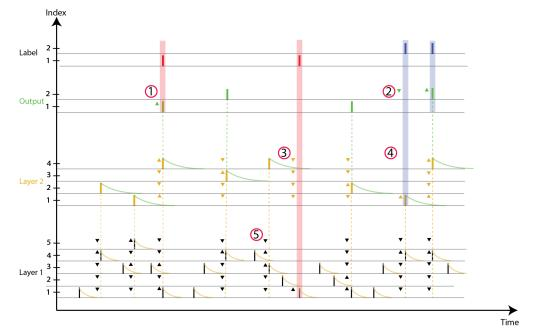
$$W_{winner} = \frac{W_{winner}}{\left\|W_{winner}\right\|^2} \tag{14}$$

$$\Delta \Theta = v_{winner} - \Theta_{winner} \tag{15}$$

$$\Theta_{winner} = \Theta_{winner} + \eta_{threshold} * \Delta\Theta \tag{16}$$

The WTA constraint in the ODESA layers ensures that there can be at most one winner neuron for each input spike to a layer. This creates competition between the neurons to capture regions of the input space that precede output labels. In this way, neurons in each layer attempt to only learn the spatio-temporal features that are crucial in discriminating one class from another class ensuring that the neuron groups don't learn features that are common between two different classes.

The rewarding and punishing of neurons based on their activity with respect to the label spike stream is the key element of learning in ODESA.



#### 3.2 Multi-Layer Supervision through Spike-Timing-Dependent Threshold Adaptation

Figure 1: Multi-Layer Supervision in ODESA using Spike-Timing-Dependent Threshold Adaptation. The shaded vertical lines represent the binary Global Attention Signal generated for each output label spike, and the dotted vertical lines represent the binary Local Attention Signals sent to each layer from its subsequent layer. The up and down arrows represent the reward and punishment of the individual neurons. Case 1: The predicted output spike matches the label spike, and the corresponding output neuron is rewarded. Case 2: The corresponding output neuron for the correct class is punished as it failed to spike in the presence of input from Layer 2. Case 3: All neurons in Layer 2 are punished as they failed to spike for an input spike from Layer 1 in the presence of Global Attention Signal. Case 4: The active neuron in Layer 2 are rewarded in the presence of Global Attention Signal. Case 5: The neurons with trace above recency threshold are rewarded and the other neurons are punished in the presence of Local Attention Signal from Layer 2.

Decaying event kernels, time surfaces, and the EPSPs they represent are all imperfect as memory units since they can map a wide range of spike trains onto the same analog value at a channel, thus losing potentially critical information, especially when there are multiple spikes per input channel. This poses a serious problem for real-world tasks which depend on features that occur at multiple timescales and which generally contain an arbitrary number of informationcarrying spikes per channel. Furthermore, in most real-world tasks, a shared collection of low level features, when combined in varying ways in time and feature-space, maps the input data to the desired output. Thus, hierarchical layers are often required to solve complex tasks that require associations at different feature levels and timescales.

Multiple spiking layers, however, pose a new problem to learning not present in simple one layer networks such as FEAST. This is a problem of credit assignment. Because the thresholding operation in SNNs is non-differentiable, other works have used various versions of gradient approximation and Back-Propagation Through Time (BPTT) [8][9][10][11]. In contrast, ODESA solves this problem without the use of gradients, by using the activity of the next layer as the supervisory signal for the current layer.

Each neuron in the hidden layer of an ODESA network has a trace of its latest activation. Equation 17 describes the trace  $Trace_n^l(t)$  of a neuron n in layer l at time t.  $t_n^f$  is the time of neuron n's most recent spike. The trace  $Trace_n^l(t)$  acts as a measure that indicates its participation in an output spike from the next layer. The trace of a layer  $Trace^l$  is used to find the neurons that participated in generating a spike in the next layer and reward or punish them accordingly. The time constant of the trace  $Trace_n^l$  is equal to the time constant of the neurons in its next layer  $\tau_{l+1}$ , whereas the time constant of layer l's trace  $\tau_{l+1}$  is not equal to that layer's time surface time constant  $\tau_l$ . In our experiments, we have used the same time constant for all the neurons in a layer. When any neuron  $n_{l+1}$  in the next layer spikes (post-synaptic spike) for an input spike (pre-synaptic spike) from the current layer l, a local binary attention signal  $A_{l+1}[i]$  is passed to the current layer l from the next layer l + 1 indicating activity in the next layer. The current layer

*l* uses the local attention signal to reward its recently active neurons (whose trace  $Trace_n^l(t) \ge \Phi$ ) and punishes its inactive neurons ( $Trace_n^l(t) < \Phi$ ) where  $\Phi$  is the trace recency threshold. In this work, an arbitrarily chosen trace recency threshold value of  $\Phi = 0.1$  is used through-out. The reward and punishment of the neurons in this layer are the same as described in Section 3.1.

$$Trace_{n}^{l}(t) = e^{\left(\frac{-(t-t_{n}^{T})}{\tau_{l+1}}\right)}$$
(17)

This local attention signal reward mechanism forces the neurons in each layer to learn those features that best support the activity in the next layer. The neurons in the next layer in turn compete to support the neurons in the following layer and so on. The last hidden layer of the network is rewarded by the output layer, and the output layer is rewarded by labelled spikes which are events that carry the ground truth labels. The supervision of the output layer can be considered the same as the supervision applied to the hidden layers but with a trace that decays instantaneously, i.e.,  $\tau_{o+1} \rightarrow 0$ . The instantly decaying trace ensures the rewarding of the output layer only when it generates a spike precisely at the time of the actual label spike. The post-synaptic spike-timing-dependent threshold adaptation described is the key element to the learning in multi-layered ODESA. This threshold adaptation mechanism is an additional dimension to the learning process apart from the usual synaptic weight adaptation used in STDP-based SNNs. It helps in regulating the spike activity and utilize all the neuron resources available by promoting equal activation of all the hidden neurons involved in generating an expected output spike. Thus providing the required behavioural complexity needed to solve the credit assignment problem over multiple layers.

Since the ODESA network is event-driven, if a hidden layer l fails to spike for an input spike there will be no event generated by the output layer that can be used for training. Therefore, in addition to the local attention signal  $A_{l+1}[i]$ , a Global Attention Signal G[i] is also generated for every labelled input spike. Every layer is expected to spike for a labelled input spike such that an output spike can be generated. Hence, all the neurons in the silent layer l that failed to spike in the presence of the Global Attention Signal and an input spike from its previous layer are punished. This rule isolates the layer where the failure to transmit spikes took place and punishes the neurons in that layer by making them more receptive. Additionally, the neurons in every layer which were active during the global attention signal are rewarded. In this way, every layer in a well trained network will aim to generate a spike whenever an output spike is expected. Figure 1 shows the spike-timing-dependent threshold adaptation for a sample network activity. The exponential kernels show the trace of the spikes at each layer and the dotted lines show the local attention signals a layer passes to the layer below it when a spike is generated by one of its neurons. The upward arrows indicate the neurons that are rewarded and the downward arrows indicate the neurons that are punished. The red and blue zones indicate the global attention signals generated when a labelled spike arrives.

#### 3.3 Overview of learning rules in ODESA

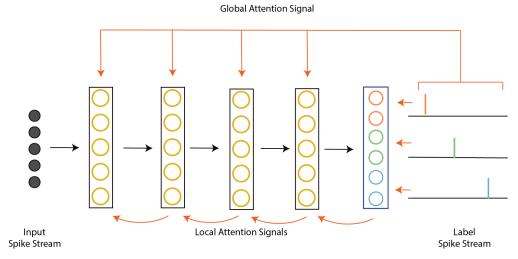


Figure 2: Overview of the supervision in multi-layered ODESA

Figure 2 shows the operation of the multi-layered ODESA network. The Global Attention Signal G[i] is a binary event that indicates the presence of a labelled spike. The first layer l in the network that stays inactive (Case 3 in Fig. 1) while having an input spike from the layer below it l - 1 is punished in the presence of the Global Attention Signal. The Local

Attention Signals  $A_{1:L}[i]$  are also binary events that indicate the activation of the next layer to the current layer. The recently active neurons ( $Trace_n^l(t) \ge \Phi$ ) in the previous layer are rewarded (weight update and threshold adaptation) and the inactive ones are punished (threshold decreased). This supervision is different to traditional back-propagation techniques which require access to all the higher layers' activity to find the gradients for a given layer. ODESA training continues even when one of the later layers in the network go silent. This spike-timing-dependent threshold adaptation equips ODESA with the ability to learn features simultaneously at all layers irrespective of the other layers' state. Algorithm 1 is the pseudo-code of the learning algorithm for ODESA networks. Algorithm 3 outlines the rewarding of the output layer. Algorithm 2 outlines the process of punishing in the layers. Algorithm 4 outlines the process of recording the Local Attention Signal generated for each post-spike. Algorithm 5 outlines the process of recording the Global Attention Signal for each label spike throughout the layers.

# 4 Results

We tested ODESA on different spatio-temporal transformation and classification tasks. The method was tested on a random pattern association task where random input spatio-temporal patterns were mapped to a target output spike stream. The network can simultaneously learn a hierarchical representation of the input patterns using an optimal number of neurons at each layer. The network demonstrates robustness to temporal noise in the input spatio-temporal patterns. ODESA was next tested on the IRIS dataset converted to precise temporal coded spike patterns using population coding proposed by Bohte et al. 2000 [5]. We then show the capabilities of the architecture by testing it on more complex problems like decoding Morse Code sequences and spoken digit classification using spikes from a Cochlea model.

## 4.1 Random Pattern Association Task

We first tested ODESA on a random pattern association task. Three random symbols (A, B, and C) were generated with 8 input channels that had a variable number of spikes per channel (6-8 spikes per symbol). We picked four target sequences randomly which are a combination of the constituent symbols (e.g., BBA, ACB, CAC, CCC). A stream of random combinations of the symbols ("....B A A C B B C...") with no gap in between is presented to a two-layered ODESA network. A global attention signal is raised indicating the class at the last spike of each picked target sequence if and when they occur in the stream. The goal of the experiment is for the output layer of the ODESA network to generate spikes precisely at the time of the target label spikes. The network starts with spiking for every input event and gets rewarded every time it gets one of the label spikes right. The rewarded neurons get more specific in their spiking with time, and the neurons in the hidden layer get more specific in the features that occur just before the label spikes. Figure 3 shows the evolution of the output layer's activity across 1 to 5 epochs for a given random pattern association task.

## 4.2 IRIS Dataset

To compare with other supervised learning methods on SNNs, we followed the same biologically plausible encoding scheme of traditional machine learning datasets like first proposed in Bohte et al. 2000 [5]. The Fisher's IRIS dataset contains 3 classes with 50 samples each and is known for having linearly non-separable classes. Each sample has 4 input features, and m = 5 gaussian receptive fields per input feature were used to convert the features into  $4 \times 5 = 20$  spiking channels. We used  $\beta = 1.5$  just like the original work [5] where it was first used. We added no additional input channels to spike at intermediate intervals like used in [25]. Each input spiking channel emits a spike only once in the time between t = 0 and t = 1 secs per example. A simple 2-layer ODESA network was used with the hidden layer having time constant of  $\tau_1 = 0.6sec$  and an output layer with time constant of  $\tau_2 = 0.9sec$ . The hidden layer had 10 neurons and the output layer had 1 neuron per class. We evaluated the network by performing 2-fold and 4-fold cross-validation. We compared the results with other supervised learning algorithms in SNNs and some non-spiking methods for reference in Table 1. We can see that ODESA can achieve comparable performance in the task with significantly fewer neurons and trainable parameters than other algorithms.

#### 4.3 International Morse Code

The problem with using the IRIS dataset and other machine learning datasets converted to spiking datasets using population encoding is that each input channel can only spike once during the entire example. Also, there is no hierarchy in the spatio-temporal features to be learnt in the task. Even popular neuromorphic vision datasets like N-MNIST don't have a hierarchy of temporal features, i.e., time of the spike patterns is not key to the task, which is the classification of the digits. Models trained on the datasets like IRIS only learn one spike per channel, and don't have to learn a sequence of different states along the temporal dimension. Each example is a single spatio-temporal feature with no more than

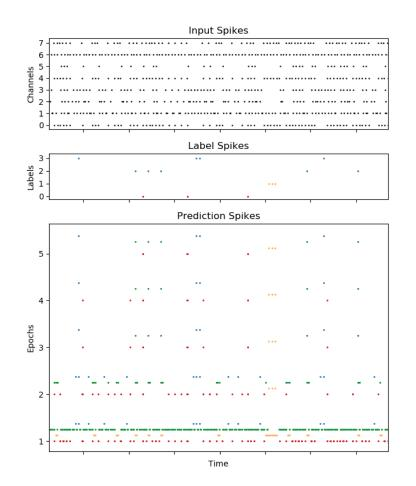


Figure 3: Evolution of output layer activity for the random pattern association task. Embedded in the input spike patterns are unique sequences of symbols made of unique random patterns. The label spikes denote the desired output spike pattern for the given input spike pattern. The prediction spikes show the change in the activity of the 4 output neurons across 5 epochs.

one spike per channel. Hence, we made a custom task that can test and show the hierarchical learning capabilities of ODESA in the temporal dimension. We used the International Morse Code to encode different letters and numbers into spikes from two channels: "dash" and "dot". Each of these channels spikes multiple times for a given letter, and words would have multiple occurrences of the constituent letters. This forces the models trained on such a dataset to learn not only the spatio-temporal features across the channels at a given time but also learn the sequences of occurrences of such spatio-temporal features. For example, to differentiate two numerical sequences like "0,0,1,0,0" and "0,0,0,1,0", the model would have to learn the internal representation of the constituent numbers "0" and "1" which translate to "---", and ".---" in Morse code using dots (.) and dashes (-) as spikes. We generated multiple tasks which involve complex sequence learning to test the hierarchical spatio-temporal learning capabilities of ODESA.

The first task with Morse code was to classify four different names: "ANDRE", "GREG", "SAEED", "YESH", and "YING" in Morse code. Each letter in each word was converted into a spike stream using the dots and dash encoding of Morse Code. For example, letter 'Y' is encoded as "-.--" in Morse code and a spike is generated from the respective input channel for each dash '-' or dot '.'. A time gap was inserted between each letter to distinguish it from the next letter. At the last spike of the last letter of each word, a corresponding output class spike is generated in the output spike train. The task is to predict the output spike train for the sequence of input spikes that conveys the different names in

Method	Inputs	Hidden	Outputs	Iterations	Train-Test Split	Testing Accuracy		
Spiking Methods								
RBF [57]	32	-	3	-	50%-50%	92.6%		
SWAT [58]	40	208	3	500	50%-50%	95.3%		
SpikeProp [5]	50	10	1	1000	50%-50%	96.1%		
QuickProp [59]	50	10	1	100-200	50%-50%	92.3%		
RProp [59]	50	10	1	Less than 100	50%-50%	93.2%		
RBF [60]	-	-	3	-	50%-50%	89.0%		
Bako et al. [24]	52	-	3	1000	50%-50%	83.4%		
TEM [61]	48	-	3	Less than 100	50%-50%	92.5%		
Sporea et al. [24]	48	200-300	3	100	75%-25%	94.0%		
Taherkhani et al. [25]	169	360	3	100	75%-25%	95.7%		
Proposed Method	20	10	3	400	75%-25%	94.9%		
Proposed Method	20	10	3	400	50%-50 %	93.3%		
Non-Spiking Methods								
K-Means [57]	-	-	-	-	50%-50%	88.6%		
SOM [57]	-	-	-	-	50%-50%	85.3%		
MATLAB BP [58]	50	10	3	$2.6  imes 10^6$	50%-50%	95.7%		

Table 1: Comparison of ODESA network on Fisher's IRIS Dataset with other methods

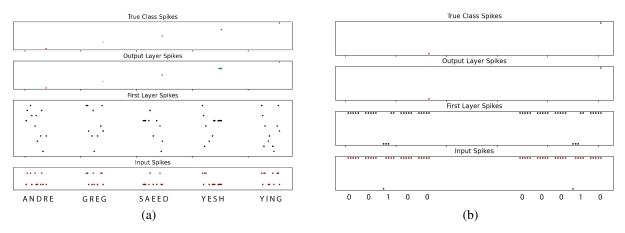


Figure 4: (a) Two-Layer ODESA activity after training to recognize the five author names "ANDRE", "GREG", "SAEED", "YESH", "YING" in Morse Code. (b) Two-Layer ODESA activity after training to recognize "0,0,1,0,0" and "0,0,0,1,0" in Morse Code.

the training set. We used a two-layered ODESA network, one layer to learn spatio-temporal features at the timescale of the letters, and the second layer to learn features at the timescale of words, which is then fed into the output layer to learn the representations of the exact words in the dataset.

The second task we tested ODESA on was the previously mentioned sequence of "0,0,1,0,0" and "0,0,0,1,0". Though the supervisory signal is only provided at the end of the last "0" in each sequence, the model would have to learn some intermediate representation of "1" to be able to solve the task. Along with learning the representation of the symbol "1", the network also has to learn the position of the same symbol in the sequence. We used a two-layered ODESA network, one layer to learn the symbols (0 and 1), and the second layer, which is the output layer, to learn the sequence of the symbols. The output layer has two neurons for the two classes. The ODESA network can learn an intermediate representation of the symbol "1" without relying on an explicit supervisory signal for symbol "1" due to the local supervision provided by the next layer.

The third Morse Code task we tested ODESA on was a more complex sequence that involved learning sentences in Morse code. We took Shakespeare's Sonnet 18 and used the first four lines as four different sequences to be learnt by the model. The four sentences were "shall I compare thee to a summers day", "thou art more lovely and more temperate", "rough winds do shake the darling buds of may", and "and summer's lease hath all too short a date". The reason for selecting a poem for the sequence learning task was that poems have line endings that rhyme with each other. The last two letters of line 1 and line 3 are "ay", and the last three letters of line 2 and line 4 are "ate". This makes

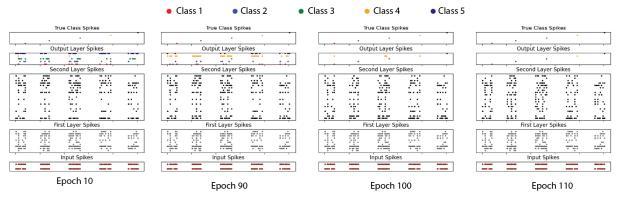


Figure 5: Evolution of network activity over the epochs in training for the Sentence classification task

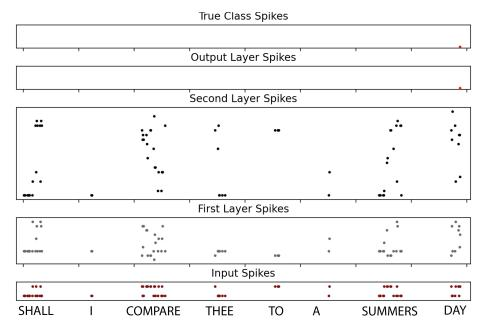


Figure 6: Zoomed in network activity at each ODESA layer for the input line "SHALL I COMPARE THEE TO THE SUMMERS DAY" in Morse Code

sure that the model cannot just learn the ending letters of each line to differentiate different lines. A three-layer ODESA network was trained for the task such that the first layer can learn the letters, the second layer can learn the words, and the third layer can learn the sentences. The time constant for the first layer was at the scale of the letters (5 timesteps), and the second layer's time constant was at the scale of words (50 timesteps), and the output layer has a time constant appropriate for the scale of the sentences (200 timesteps).

#### 4.4 TIDIGITS

Next, we tested ODESA on the TIDIGITS corpus [62] for an isolated spoken digits recognition task. The TIDIGITS corpus includes isolated digits and digits sequences from both female and male speakers in different age groups. It thus provides sufficient speaker diversity. In [63], the corpus was converted into a spike version using a threshold coding mechanism [64]. Each utterance from the corpus is firstly pre-processed by a 20-channel Constant-Q Transform (CQT) cochlear filter bank ranging from 200 Hz to 8 KHz. The generated spectrogram is then further encoded into spikes using the threshold coding. For each cochlear output channel, 15 onset thresholds and 15 offset thresholds are set for the normalised amplitude. The upward and downward threshold crossing events of the channel represent an afferent to form a 30-afferent spike sequence. In this work, we use the generated spiking TIDIGITS from [63] to test ODESA, and only isolated digits (11 classes) from adult female and male talkers are used, which includes 2464 digit utterances for training and 2486 for testing. MPD-AL [36] was used to classify the same spiking dataset using 10 neurons for each of

the 11 classes in the dataset. MPD-AL is a version of aggregate-label learning which aims to achieve a desired spike count from a post-synaptic neuron based on the feedback signal. MPD-AL uses an iterative method to find the easiest modifiable time instant during the course of an input spike pattern based on the membrane potential traces of a neuron. The synaptic weights are then adjusted to add or remove post-synaptic spikes until the number of spikes matches the desired number of spikes. The 10 neurons assigned for each class are then trained to generate the desired number of spikes only for spike patterns that belong to their corresponding class and remain silent for other classes. Two different decoding schemes were used, based on the desired number of spikes to be generated, for the correct class neurons in [36]. The original work labelled the entire spike pattern as a single class and the number of spikes generated throughout an input spike pattern was used to determine the predicted class of the pattern. In our method, we labelled the last spike of each input spike pattern for a class with a label spike belonging to that specific class. We have used a three layer network with each layer learning spatio-temporal patterns at different timescales, i.e., 15 ms, 30 ms, and 35 ms respectively. The following table compares the results between the proposed method and MPD-AL. [36] on the same dataset. Unlike MPD-AL, ODESA networks do not access the entire history of the activity of a neuron during an input spike pattern. The supervisory label signal which indicates the class of an input spike pattern is only available to the neuron at the last spike in the spike pattern. In contrast, MPD-AL has access to the label of the input spike pattern at every instance of time, a scheme that is both biologically implausible and a significant restriction to the implementation of the algorithm in real-time event-based neuromorphic hardware. This kind of labelling makes it challenging for ODESA to associate label spikes to the last spike in the input spike sequence. More often than not, the last spike in an input spike sequence can be a noisy spike that does not have a precise correlation to the label spike of the pattern.

Method	Test Accuracy
MPD-AL with $N_d = 3$ [36]	95.3%
MPD-AL with Dynamic Decoding [36]	97.5%
Proposed Method	88.6%

## 5 Discussion

#### 5.1 Role of thresholds in ODESA

There have been previous works that have used the neuronal spike thresholds in the learning process. Most commonly ALIF neurons with dynamic thresholds have been shown to improve performance in recurrent SNNs [9] [65] and promote homeostasis in the networks with STDP [66]. Aggregate label learning methods like Multi-Spike Tempotron (MST)[34] and Threshold-Driven Plasticity (TDP)[35] used a Spike Threshold Surface to map the threshold of a neuron and the number of spikes it generates for a given spike train. Optimizing the weights using gradients with respect to the threshold enabled neurons to output the desired number of spikes per input pattern. Alternatively, Membrane Potential Driven Aggregate Learning (MPD-AL) [36] used gradients with respect to the membrane potential, unlike MST and TDP. All the aggregate learning methods involve iterations to find the optimal threshold, or membrane voltage, to generate the desired number of spikes per neuron. But these learning algorithms cannot influence the precise timing of the spikes. Furthermore, the aggregate learning algorithms are single neuron algorithms and don't have solutions to learn hierarchical spatio-temporal features using multiple layers of neurons. Learning in ODESA doesn't involve finding the correct target threshold or membrane potential. Instead, ODESA finds the right weights and thresholds by online adaptation of the thresholds and facilitates neurons to spike precisely at the time of a global attention signal created by a supervisory signal. ODESA networks are capable of generating precisely timed spike patterns that can be learnt. In addition to that, ODESA can use spike-timing-dependent threshold adaptation to learn hierarchies of spatio-temporal features at multiple timescales by driving the adaptation of previous layer's thresholds based on the current layer's activity. Evidence shows that rapid threshold adaptation in pre-synaptic neurons occurs with correlated spiking in the post-synaptic neuron as a form of spike-timing-dependent intrinsic plasticity in biology [67].

The thresholds in ODESA networks maintain neuronal homeostasis while also acting as gates to the adaptation of synaptic weights. When an output neuron does not spike for an important input spike, the threshold of the neuron is decreased until the neuron starts spiking. When any of those spikes match with the target spikes, the threshold of that neuron is increased while its weights are adjusted simultaneously. Higher thresholds make neurons more selective in their spiking. Every time the neuron weights are updated for an input time surface context, the likelihood of the neuron to spike again for the same input context increases, and the threshold increase makes it difficult for the neuron to spike for other contexts. If a neuron gets too specific, its thresholds are lowered again to let the neuron spike for a broader range of input spike patterns. This continues until the neuron reaches a balance between the desired activity and its own activity. The desired activity for the output layer is the label output spike train. Similarly, the goal of the hidden neurons is to support the spikes in the subsequent layer. Increasing the thresholds of the participant neurons and lowering the thresholds of inactive neurons for a spike in the next layer forces all the neurons in the layer to participate equally for

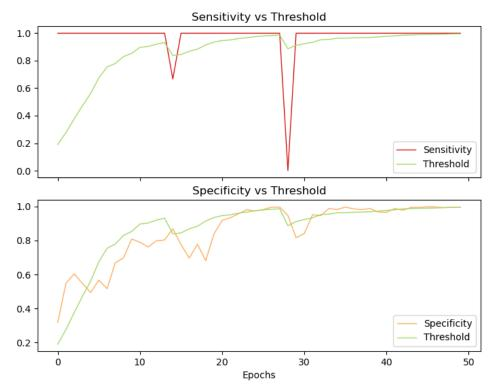


Figure 7: The trend of Sensitivity and Specificity of a class in the Sentence classification task with respect to the threshold of the corresponding output neuron. Each epoch refers to 1200 time steps of the training simulation.

every spike generated in the next layer. The combination of threshold adaptation and weight updates make the neurons gradually become more specific in their spiking and match the spiking behaviour to the desired spike train. This can be seen in the evolution of layer activity throughout the training in Figure 5.

Figure 7 shows the trend of sensitivity and specificity of a class in the Sentence classification task. The drops in the threshold of an output neuron always occur with the drops in the sensitivity of a class. This is due to the punishment of the output neuron when it misses a ground truth label spike. An output neuron can miss the spikes when its threshold gets too high. On the other hand, the specificity of the class improves with a higher threshold of a neuron. When the threshold of a neuron is lowered, it also affects the specificity of the neuron as it spikes for other input spikes as well. This interplay between the rising and falling of the threshold reaches the maximum value when no label spikes are missed and it precisely spikes only for the labelled input spikes. The thresholds can also be viewed as the confidence of a neuron for its corresponding class.

#### 5.2 Output Decoding in ODESA

Different output decoding schemas are used in SNN models depending on output neurons using a Latency code or a Rate code. The time to first spike would require resetting to some default state from which the time of the spikes is supposed to be calculated. Rate codes on the other hand offer some error tolerance as a few missed spikes may not affect the firing rate of the output neurons. The output label spikes in ODESA are precisely timed with respect to the input spikes. The output spike from an ODESA model indicates the best prediction given all the evidence until that instant in time. ODESA performs the best when there exists a strong temporal correlation between the label spike and the labelled input spike. This sometimes can lead to an erroneous classification in cases when the labelling is not precise. Tasks like Morse code detection generally don't have this problem as they have a precise ending to a signal that can trigger the output classification. But there are very few openly available datasets that have temporally precise labelling. Spike-based TIDIGITS dataset examples usually have a few noisy input spikes at the end of each example which can make it challenging to learn the temporal correlation between the labelled input spike and the learnt label spike of the example.

# 5.3 Advantages of ODESA

Previous works have used multiple layers in SNNs to learn a spatial hierarchy of features at the same timescale. ODESA uses multi-layer networks to learn a spatio-temporal hierarchy of features. ODESA achieves sequence learning without having to rely on recurrent connections and only uses feed-forward connections in the network. This is achieved by calculating traces of neurons using longer time constants as we go deeper into the multi-layered network. Many of the previous event-driven feature extraction architectures [44][45][46] also require a classifier at the the end of the SNN to achieve classification in SNNs. ODESA eliminates the requirement of such a separate classifier module and provides a solution using a spiking neural architecture from end to end. This architecture not only allows classification by the SNN but also allows them to learn arbitrary transformations between two spike streams.

ODESA does not rely on surrogate gradients or real continuous-valued error feedback signals. The entirety of learning is achieved by only using binary attention signals, which are bio-plausible. This way, even when a deeper layer in the network goes silent, the earlier layers continue learning without having to wait for feedback signals from the silent layer. Another benefit of not using surrogate gradients and only using binary feedback signals is that ODESA doesn't have to rely on differentiable loss functions. In error back-propagation methods, the weights of a layer cannot be updated until an entire forward pass of prediction and backward pass of error calculation occurs. The learning of any hidden layer of ODESA only depends on the global attention signal from the labelled output spike train and the local attention signal from the layer above it. In essence, the learning of hidden layers in ODESA can continue even when a higher layer has gone completely silent. Furthermore, the computations in ODESA networks are all causal in the sense that no signals are propagated back in time, and no form of error BPTT occurs in the network. ODESA only uses computations that are event-driven and not clock-driven. This is valuable for energy-efficient neuromorphic hardware and can work well with neuromorphic sensors which may not generate data at all times. As the learning algorithm is online in nature, ODESA can also handle concept-drift in the data and keep updating its parameters in the light of any new changes in the input data distributions. But this can also lead to catastrophic forgetting in cases where the training data is not uniformly distributed.

The supervision in ODESA networks is not coupled with a fixed neuron model. The weight update step in Equation 14 only performs the function of maximizing the dot product of the winning input time surface context and the synaptic weights of the winner neuron. ODESA can be easily extended to other spiking neuronal models that allow threshold adaptation, with an equivalent synaptic weight update step that increases the likelihood of the neuron to spike again for the same input spike pattern. This opens door to more novel abstract spiking neuronal units that can be specialized to the task and input data (e.g., Neuromorphic vision data, Neuromorphic audio data, etc.). It also paves the way to use task-specific network architectures like convolutional layers and skip connections as used in ANNs. In future work, the assumption of having an input spike for every ground truth spike can be relaxed by including delays in the neuron synaptic models.

# 6 Conclusion

In this work, we introduced a novel optimized abstraction to SNNs that can be used to solve practical machine learning problems in the spiking domain. Unlike other methods that try to approximate error back-propagation to SNNs using techniques like surrogate gradients, we explore using spike-timing-dependent threshold adaptation and weight adaptation as the only way to train spiking neural architectures. The learning rule in ODESA networks is an event-driven supervised learning algorithm that enables learning transformations between arbitrary input and output spike trains under the single assumption that there exists a spike in the input train for every spike in the output spike train. Additionally, ODESA only uses binary attention signals between the neuron groups and one binary global attention signal to achieve learning. ODESA networks have sparse activity due to the hard WTA constraint on each layer, making it energy efficient to implement on neuromorphic hardware. This enables on-chip online learning capabilities for neuromorphic hardware. This work is an attempt at bridging the gap between machine learning and SNN models using a novel abstraction of biological spiking networks without relying on gradients.

# 7 Author Contributions

Yeshwanth Bethi, Saeed Afshar, and Andre van Schaik conceived the overall theory and design of the algorithm. Yeshwanth Bethi, Saeed Afshar, and Ying Xu performed the experiments. Yeshwanth Bethi wrote the initial draft of the manuscript. Saeed Afshar, Andre van Schaik, Ying Xu, and Greg Cohen edited and provided feedback on the manuscript.

# 8 Acknowledgement

This research was supported by the Commonwealth of Australia through the NGTF Cyber Call 2019 and in collaboration with the Defence Science and Technology Group of the Department of Defence.

# References

- [1] David E Rumelhart, Geoffrey E Hinton, and Ronald J Williams. Learning representations by back-propagating errors. *Nature*, 323(6088):533–536, 1986.
- [2] David G. Stork. Is backpropagation biologically plausible? In *International Joint Conference on Neural Networks*, pages 241–246, 1989.
- [3] Francis Crick. The recent excitement about neural networks. Nature, 337(6203):129–132, 1989.
- [4] Stephen Grossberg. Competitive learning: From interactive activation to adaptive resonance. *Cognitive Science*, 11(1):49–50, 1987.
- [5] S M Bohte, H La Poutré, and J N Kok. Error-Backpropagation in Temporally Encoded Networks of Spiking Neurons. *Neurocomputing*, 48:17–37, 2000.
- [6] Robert Gütig and Haim Sompolinsky. The tempotron: a neuron that learns spike timing-based decisions. *Nature Neuroscience*, 9(3):420–428, 2006.
- [7] Răzvan V Florian. The chronotron: A neuron that learns to fire temporally precise spike patterns. *PLoS ONE*, 2012.
- [8] Emre O. Neftci, Hesham Mostafa, and Friedemann Zenke. Surrogate Gradient Learning in Spiking Neural Networks: Bringing the Power of Gradient-based optimization to spiking neural networks. *IEEE Signal Processing Magazine*, 36(6):51–63, nov 2019.
- [9] Guillaume Bellec, Darjan Salaj, Anand Subramoney, Robert Legenstein, and Wolfgang Maass. Long short-term memory and learning-to-learn in networks of spiking neurons. *Advances in Neural Information Processing Systems*, 31:795–805, 2018.
- [10] Guillaume Bellec, Franz Scherr, Anand Subramoney, Elias Hajek, Darjan Salaj, Robert Legenstein, and Wolfgang Maass. A solution to the learning dilemma for recurrent networks of spiking neurons. *Nature Communications*, 11(1):1–15, 2020.
- [11] Friedemann Zenke and Surya Ganguli. Superspike: Supervised learning in multilayer spiking neural networks. *Neural Computation*, 30(6):1514–1541, 2018.
- [12] David Zipser and Richard A Andersen. A back-propagation programmed network that simulates response properties of a subset of posterior parietal neurons. *Nature*, 331(6158):684, 1988.
- [13] James L McClelland, Bruce L McNaughton, and Randall C O'Reilly. Why there are complementary learning systems in the hippocampus and neocortex: insights from the successes and failures of connectionist models of learning and memory. *Psychological Review*, 102(3):439, 1995.
- [14] Friedemann Zenke and Tim P Vogels. The remarkable robustness of surrogate gradient learning for instilling complex function in spiking neural networks. *Neural Computation*, 33(4):899–925, 2021.
- [15] Timothy P Lillicrap, Daniel Cownden, Douglas B Tweed, and Colin J Akerman. Random synaptic feedback weights support error backpropagation for deep learning. *Nature Communications*, 7(1):1–10, 2016.
- [16] Amirhossein Tavanaei, Timothée Masquelier, and Anthony S Maida. Acquisition of visual features through probabilistic spike-timing-dependent plasticity. In 2016 International Joint Conference on Neural Networks (IJCNN), pages 307–314. IEEE, 2016.
- [17] Milad Mozafari, Saeed Reza Kheradpisheh, Timothee Masquelier, Abbas Nowzari-Dalini, and Mohammad Ganjtabesh. First-spike-based visual categorization using reward-modulated STDP. *IEEE Transactions on Neural Networks and Learning Systems*, 29(12):6178–6190, 2018.
- [18] Alex Vigneron and Jean Martinet. A critical survey of STDP in Spiking Neural Networks for Pattern Recognition. In *International Joint Conference on Neural Networks (IJCNN)*, pages 1–9. IEEE, 2020.
- [19] Federico Paredes-Vallés, Kirk Y W Scheper, and Guido C H E de Croon. Unsupervised learning of a hierarchical spiking neural network for optical flow estimation: From events to global motion perception. *IEEE Transactions on Pattern Analysis and Machine Intelligence*, 42(8):2051–2064, 2019.

- [20] Robert Legenstein, Christian Naeger, and Wolfgang Maass. What can a neuron learn with spike-timing-dependent plasticity? *Neural Computation*, 17(11):2337–2382, 2005.
- [21] Filip Ponulak and Andrzej Kasiński. Supervised learning in spiking neural networks with ReSuMe: sequence learning, classification, and spike shifting. *Neural Computation*, 22(2):467–510, 2010.
- [22] Bernard Widrow and Marcian E Hoff. Adaptive switching circuits. Technical report, Stanford Univ Ca Stanford Electronics Labs, 1960.
- [23] Ammar Mohemmed, Stefan Schliebs, Satoshi Matsuda, and Nikola Kasabov. Span: Spike pattern association neuron for learning spatio-temporal spike patterns. *International Journal of Neural Systems*, 22(04):1250012, 2012.
- [24] Ioana Sporea and André Grüning. Supervised learning in multilayer spiking neural networks. *Neural Computation*, 25(2):473–509, 2013.
- [25] Aboozar Taherkhani, Ammar Belatreche, Yuhua Li, and Liam P Maguire. A supervised learning algorithm for learning precise timing of multiple spikes in multilayer spiking neural networks. *IEEE Transactions on Neural Networks and Learning Systems*, 29(11):5394–5407, 2018.
- [26] Stefan Schliebs and Nikola Kasabov. Evolving spiking neural network—a survey. *Evolving Systems*, 4(2):87–98, 2013.
- [27] Simei Gomes Wysoski, Lubica Benuskova, and Nikola Kasabov. Adaptive learning procedure for a network of spiking neurons and visual pattern recognition. In *International Conference on Advanced Concepts for Intelligent Vision Systems*, pages 1133–1142. Springer, 2006.
- [28] Jesus L. Lobo, Ibai Laña, Javier Del Ser, Miren Nekane Bilbao, and Nikola Kasabov. Evolving Spiking Neural Networks for online learning over drifting data streams, 2018.
- [29] Nikola K Kasabov. Evolving spiking neural networks. In *Time-space, spiking neural networks and brain-inspired artificial intelligence*, pages 169–199. Springer, 2019.
- [30] Ammar Belatreche, Liam P Maguire, Martin McGinnity, and Qing Xiang Wu. Evolutionary design of spiking neural networks. *New Mathematics and Natural Computation*, 2(03):237–253, 2006.
- [31] N. G. Pavlidis, D. K. Tasoulis, V. P. Plagianakos, G. Nikiforidis, and M. N. Vrahatis. Spiking neural network training using evolutionary algorithms. In *Proceedings of the International Joint Conference on Neural Networks*, volume 4, pages 2190–2194, 2005.
- [32] Roberto A. Vazquez. Training spiking neural models using cuckoo search algorithm. In *IEEE Congress of Evolutionary Computation*, pages 679–686, 2011.
- [33] Jinling Wang, Ammar Belatreche, Liam P Maguire, and Thomas Martin McGinnity. Spiketemp: An enhanced rank-order-based learning approach for spiking neural networks with adaptive structure. *IEEE Transactions on Neural Networks and Learning Systems*, 28(1):30–43, 2015.
- [34] Robert Gütig. Spiking neurons can discover predictive features by aggregate-label learning. *Science*, 351(6277), 2016.
- [35] Qiang Yu, Haizhou Li, and Kay Chen Tan. Spike timing or rate? neurons learn to make decisions for both through threshold-driven plasticity. *IEEE Transactions on Cybernetics*, 49(6):2178–2189, 2018.
- [36] Malu Zhang, Jibin Wu, Yansong Chua, Xiaoling Luo, Zihan Pan, Dan Liu, and Haizhou Li. MPD-AL: an efficient membrane potential driven aggregate-label learning algorithm for spiking neurons. In *Proceedings of the AAAI Conference on Artificial Intelligence*, volume 33, pages 1327–1334, 2019.
- [37] Michael A Farries and Adrienne L Fairhall. Reinforcement learning with modulated spike timing-dependent synaptic plasticity. *Journal of Neurophysiology*, 98(6):3648–3665, 2007.
- [38] Johanni Brea, Walter Senn, and Jean-Pascal Pfister. Matching recall and storage in sequence learning with spiking neural networks. *Journal of Neuroscience*, 33(23):9565–9575, 2013.
- [39] Johannes Friedrich, Robert Urbanczik, and Walter Senn. Spatio-temporal credit assignment in neuronal population learning. *PLoS Computational Biology*, 7(6):e1002092, 2011.
- [40] Răzvan V Florian. Reinforcement learning through modulation of spike-timing-dependent synaptic plasticity. *Neural Computation*, 19(6):1468–1502, 2007.
- [41] Danilo Jimenez Rezende and Wulfram Gerstner. Stochastic variational learning in recurrent spiking networks. *Frontiers in Computational Neuroscience*, 8:38, 2014.
- [42] Nicolas Frémaux and Wulfram Gerstner. Neuromodulated spike-timing-dependent plasticity, and theory of three-factor learning rules. *Frontiers in Neural Circuits*, 9:85, 2016.

- [43] Patrick Lichtsteiner, Christoph Posch, and Tobi Delbruck. A  $128 \times 128 120 \text{ dB} 15\mu$  s latency asynchronous temporal contrast vision sensor. *IEEE Journal of Solid-State Circuits*, 43(2):566–576, 2008.
- [44] Amos Sironi, Manuele Brambilla, Nicolas Bourdis, Xavier Lagorce, and Ryad Benosman. HATS: Histograms of averaged time surfaces for robust event-based object classification. In Proceedings of the IEEE Conference on Computer Vision and Pattern Recognition, pages 1731–1740, 2018.
- [45] Xavier Lagorce, Garrick Orchard, Francesco Galluppi, Bertram E Shi, and Ryad B Benosman. Hots: a hierarchy of event-based time-surfaces for pattern recognition. *IEEE Transactions on Pattern Analysis and Machine Intelligence*, 39(7):1346–1359, 2016.
- [46] Saeed Afshar, Nicholas Ralph, Ying Xu, Jonathan Tapson, André van Schaik, and Gregory Cohen. Event-based feature extraction using adaptive selection thresholds. *Sensors*, 20(6):1600, 2020.
- [47] Jonathan C Tapson, Greg Kevin Cohen, Saeed Afshar, Klaus M Stiefel, Yossi Buskila, Tara Julia Hamilton, and André van Schaik. Synthesis of neural networks for spatio-temporal spike pattern recognition and processing. *Frontiers in Neuroscience*, 7:153, 2013.
- [48] R. B. Stein. Some Models of Neuronal Variability. Biophysical Journal, 7(1):37–68, 1967.
- [49] Richard B. Stein. A Theoretical Analysis of Neuronal Variability. Biophysical Journal, 5(2):173–194, 1965.
- [50] Nicolas Fourcaud-Trocmé, David Hansel, Carl Van Vreeswijk, and Nicolas Brunel. How spike generation mechanisms determine the neuronal response to fluctuating inputs. *Journal of Neuroscience*, 23(37):11628–11640, 2003.
- [51] Wulfram Gerstner and Werner M Kistler. *Spiking neuron models: Single neurons, populations, plasticity.* Cambridge university press, 2002.
- [52] Eugene M Izhikevich. Which model to use for cortical spiking neurons? *IEEE Transactions on Neural Networks*, 15(5):1063–1070, 2004.
- [53] Nikola Kasabov. To spike or not to spike: A probabilistic spiking neuron model. *Neural Networks*, 23(1):16–19, 2010.
- [54] Renaud Jolivet, Timothy J Lewis, and Wulfram Gerstner. Generalized integrate-and-fire models of neuronal activity approximate spike trains of a detailed model to a high degree of accuracy. *Journal of Neurophysiology*, 92(2):959–976, 2004.
- [55] Alan L Hodgkin and Andrew F Huxley. A quantitative description of membrane current and its application to conduction and excitation in nerve. *The Journal of Physiology*, 117(4):500–544, 1952.
- [56] Renaud Jolivet, Alexander Rauch, Hans-Rudolf Lüscher, and Wulfram Gerstner. Predicting spike timing of neocortical pyramidal neurons by simple threshold models. *Journal of Computational Neuroscience*, 21(1):35–49, 2006.
- [57] Sander M Bohte, Han La Poutré, and Joost N Kok. Unsupervised clustering with spiking neurons by sparse temporal coding and multilayer RBF networks. *IEEE Transactions on Neural Networks*, 13(2):426–435, 2002.
- [58] John J Wade, Liam J McDaid, Jose A Santos, and Heather M Sayers. SWAT: a spiking neural network training algorithm for classification problems. *IEEE Transactions on Neural Networks*, 21(11):1817–1830, 2010.
- [59] Samanwoy Ghosh-Dastidar and Hojjat Adeli. Improved spiking neural networks for EEG classification and epilepsy and seizure detection. *Integrated Computer-Aided Engineering*, 14(3):187–212, 2007.
- [60] Natacha Gueorguieva, Iren Valova, and Georgi Georgiev. Learning and data clustering with an RBF-based spiking neuron network. *Journal of Experimental & Theoretical Artificial Intelligence*, 18(01):73–86, 2006.
- [61] Qiang Yu, Huajin Tang, Kay Chen Tan, and Haoyong Yu. A brain-inspired spiking neural network model with temporal encoding and learning. *Neurocomputing*, 138:3–13, 2014.
- [62] R Leonard. A database for speaker-independent digit recognition. In *IEEE International Conference on Acoustics, Speech, and Signal Processing*, volume 9, pages 328–331. IEEE, 1984.
- [63] Malu Zhang, Jibin Wu, Yansong Chua, Xiaoling Luo, Zihan Pan, Dan Liu, and Haizhou Li. MPD-AL: An Efficient Membrane Potential Driven Aggregate-Label Learning Algorithm for Spiking Neurons. *Proceedings of the AAAI Conference on Artificial Intelligence*, 33(01):1327–1334, 2019.
- [64] Robert Gütig and Haim Sompolinsky. Time-warp-invariant neuronal processing. PLoS Biology, 7(7), 2009.
- [65] Ahmed Shaban, Sai Sukruth Bezugam, and Manan Suri. An adaptive threshold neuron for recurrent spiking neural networks with nanodevice hardware implementation. *Nature Communications*, 12(1):1–11, 2021.

- [66] Peter U Diehl and Matthew Cook. Unsupervised learning of digit recognition using spike-timing-dependent plasticity. *Frontiers in Computational Neuroscience*, 9:99, 2015.
- [67] Wei Zhang and David J Linden. The other side of the engram: experience-driven changes in neuronal intrinsic excitability. *Nature Reviews Neuroscience*, 4(11):895, 2003.

# 9 Appendix

#### Algorithm 1 ODESA

An input spike stream  $X_{train}$  and an output spike stream  $Y_{train}$ Initialize ODESA with H hidden layers  $\{L^h | h \in 1...H\}$  with  $N^h$  number of neurons per layer Initialize an output layer  $L^O$  with  $k * N^c$  neurons for  $N^c$  classes Initialize random weights W for each layer L of size  $N^l \times N^{l-1}$ Initialize random thresholds  $\Theta$  for each layer L Initialize  $\Delta W$  and  $\Delta \Theta$  with zeros of same size as W and  $\Theta$  respectively for each layer L 1: for all  $spikes_i \in X_{train}$  do 2:  $(c_i, t_i) \leftarrow s_i$ 3:  $s_o \leftarrow Y_{train}(s_i)$ ▷ Forward pass of an input spike through the hidden layers 4: for h = 1, ..., H do 5: if h == 1 then  $s^h \leftarrow \text{Forward}(L^h, s_i)$ 6: 7: else if  $s^{h-1} \neq \emptyset$  then 8:  $s^h \leftarrow Forward(L^h, s^{h-1})$ 9: 10: if  $s^h \neq \emptyset$  then 11: RecordLocalAttention $(L^{h-1})$ 12: else  $s^h \dots s^H \leftarrow \emptyset$ 13: break 14: ▷ Find output layer spike if there is a spike from the last hidden layer if  $s^H \neq \emptyset$  then 15:  $\hat{s_o} \leftarrow \text{Forward} L^O, s^H)$ 16: if  $\hat{s_o} \neq \emptyset$  then 17: RecordLocalAttention $(L^H, t_i)$ 18: 19: else 20:  $\hat{s_o} \leftarrow \emptyset$ > Supervision if the label spike exists for the current input spike if  $s_o \neq \emptyset$  then 21: RecordGlobalAttention( $[L^1 \dots L^H], [s^1 \dots s^H]$ ) 22: 23: if  $\hat{s_o} \neq \emptyset$  then 24: if  $\hat{s_o} == s_o$  then 25: Reward $(L^O, \hat{s_o})$ else 26:  $Punish(L^O, s_o)$ 27: else 28: if  $s^{H} \neq \emptyset$  then 29:  $Punish(L^O, s_o)$ 30:

# Algorithm 2 Punish Layer

```
1: procedure PUNISH(L, s<sub>o</sub>)

2: if L == L^{O} then

3: | \Theta^{L}[s_{o}] \leftarrow \Theta^{L}[s_{o}] - \theta_{open}

4: else

5: | \Theta^{L} \leftarrow \Theta^{L} - \theta_{open}
```

 $\triangleright$  *If* k > 1, then punish all the neurons that belong to the group  $s_o$ 

Algor	ithm 3 Reward Layer
1: <b>p</b>	rocedure REWARD(L, s)
2:	$(neuron, t) \leftarrow s$
3:	$\Theta \leftarrow L.\Theta$
4:	$W \leftarrow L.W$
5:	$\Delta W \leftarrow L.\Delta W$
6:	$\Delta \Theta \leftarrow L.\Delta \Theta$
	▷ Update the weights based on the last event context
7:	$W[neuron] \leftarrow W[neuron] + \eta * \Delta W[neuron]$
	> Adapt the threshold based on the dot product with the last event context
8:	$\Theta[neuron] \leftarrow \Theta[neuron] + \eta_{thresh} * \Delta \hat{\Theta}[neuron]$

Algorithm 4 Record a Local Attention signal	Algorithm 4 Record a Local Att	tention signal
---	--------------------------------	----------------

 1: procedure RECORDLOCALATTENTION(L, t)

 2:  $Trace \leftarrow Trace^L$  

 3: for neuron  $\in 1 \dots N^L$  do

 4: if  $Trace[neuron] \ge \Phi$  then

 5: | Reward(L, (neuron, t))

 6: else

 7: | Punish(L, (neuron, t))

 Algorithm 5 Record a Global Attention signal

 1: procedure RECORDGLOBALATTENTION( $[L^1 \dots L^H], [s^1 \dots s^H]$ )

 2:
 for  $h \in 1 \dots H$  do

 3:
 if  $s^h \neq \emptyset$  then

 4:
 Reward( $L^h, s^h$ )

 5:
 else

 6:
 Punish( $L^h, \emptyset$ )

 7:
 break

Algorithm 6	Forward a	spike	through a Layer
-------------	-----------	-------	-----------------

```
1: procedure FORWARD(L, s_i)
 2:
          (c_i, t_i) \leftarrow s_i
 3:
          \Theta \leftarrow L.\Theta
 4:
          W \leftarrow L.W
 5:
          \Delta W \leftarrow L. \Delta W
 6:
          \Delta \Theta \leftarrow L.\Delta \Theta
 7:
          Update P, S, C according to Equations 4, 5, 8
          V \leftarrow [v_1 \dots v_{N^L}] where each v_n is calculated using Equation 9
 8:
          if all(V < \Theta) then
                                           > If none of the neuron membrane values crossed their respective neuron thresholds
 9:
               s_o \leftarrow \emptyset
10:
          else
11:
               winner \leftarrow argmax\{V[V > \Theta]\}
12:
               \Delta W[winner] \leftarrow C - \Delta W
13:
               \Delta \Theta[winner] \leftarrow v_{winner} - \Theta[winner]
14:
15:
               s_o \leftarrow (winner, t_i)
16:
          return s<sub>o</sub>
```