# An anisotropic Kantowski-Sachs universe with radiation, dust and a phantom fluid

G. Oliveira-Neto and D. L. Canedo Departamento de Física, Instituto de Ciências Exatas, Universidade Federal de Juiz de Fora, CEP 36036-330 - Juiz de Fora, MG, Brazil. gilneto@fisica.ufjf.br, danielcanedo.tr@hotmail.com

G. A. Monerat Departamento de Modelagem Computacional, Instituto Politécnico, Universidade do Estado do Rio de Janeiro, CEP 28.625-570, Nova Friburgo - RJ - Brazil. monerat@uerj.br

September 28, 2021

#### Abstract

In the present work, we study the dynamical evolution of an homogeneous and anisotropic KS cosmological model, considering general relativity as the gravitational theory, such that there are three different perfect fluids in the matter sector. They are radiation, dust and phantom fluid. Our main motivation is determining if the present model tends to an homogeneous and isotropic FRW model, during its evolution. Also, we want to establish how the parameters and initial conditions of the model, quantitatively, influence the isotropization of the present model. In order to simplify our task, we use the Misner parametrization of the KS metric. In terms of that parametrization the KS metric has two metric functions: the scale factor a(t) and  $\beta(t)$ , which measures the spatial anisotropy of the model. We solve, numerically, the Einstein's equations of the model and find a solution where the universe starts to expand from a, small, initial size and continues to expand until it ends in a *Big Rip* singularity. We explicitly show that for the expansive solution, after same time, the universe becomes isotropic. Based on that result, we can speculate that the expansive solution may represent an initial, anisotropic, stage of our Universe, that later, due to the expansion, became isotropic.

#### 1 Introduction

In the early moments, after its birth, the Universe may had been very different from what it is today. For instance, many physicists believe that during a brief moment, just after the birth of the Universe, the gravitational interaction, governing the dynamics of the Universe, was quantized. Therefore, the geometry of the Universe, at the beginning, must have had a foam like structure, resonating between one configuration and another and another [1]. If one accepts that possibility, it is natural to question the validity of the Cosmological Principle, at the early moments of the Universe. That principle states that the Universe is homogeneous and isotropic, at sufficiently large scales [2]. Let us suppose that the *Cosmological Principle* is not valid, at the beginning of the Universe. Then, let us consider that the Universe is initially inhomogeneous and anisotropic. That initial inhomogeneous and anisotropic state, after some time, was transformed in the present homogeneous and isotropic state we know today. That transformation must had happened before the decoupling between matter and radiation, because the Cosmic Microwave Background Radiation, produced due to the decoupling, is almost uniformly distributed in all directions with very small irregularities in different directions [3]. One moment when the isotropization and homogenization, of the primordial Universe, could had taken place, was during the *Cosmological Inflation*. During that very brief period of time, just after the initial singularity, the Universe expanded in an accelerated rate and increased its size many orders of magnitude [4]. That idea, of an initial inhomogeneous and anisotropic Universe that later becomes homogeneous and isotropic, is not new [5] and many physicists have already contributed to that area. Many of those contributions are concentrated in a particular situation, where the initial Universe is homogeneous and anisotropic. Even considering that particular situation, one is left with many options for the choice of a particular homogeneous and anisotropic spacetime. One very interesting candidate is the Kantowski-Sachs (KS) spacetime [6]. That spacetime has a  $S^2 \times \Re$  spatial topology (or  $S^2 \times S^1$ , if the real line is compactified due to identifications), therefore due to the spherical symmetry one needs just two scale factors to describe it. That fact is one of the appealing properties of the KS spacetime. The curvatures of the spatial slices, of that spacetime, are constants and positives. Another important property of the KS spacetime is that it may describe the interior of a Schwarzchild black hole [6]. In the traditional parametrization the KS metric is given by,

$$ds^{2} = -dt^{2} + \bar{a}(t)^{2}dr^{2} + b(t)^{2}(d\theta^{2} + \sin^{2}\theta \, d\phi^{2}).$$
(1)

Where t is the time coordinate,  $\bar{a}(t) e b(t)$  are scale factors, r is the radial coordinate, such that,  $r \in [0, +\infty)$  and  $\theta$  and  $\phi$  are the spherical angular coordinates. They vary, respectively, in the ranges:  $[0, \pi]$  and  $[0, 2\pi]$ . We are using the natural unit system, where  $c = 8\pi G = 1$ . Many works, considering general relativity as the gravitational theory, have already been produced where the Universe started with a KS metric and later had a period of rapid expansion. Some of these works, explicitly, discuss the isotropization due to the period of rapid expansion. We give some examples of those works in Refs. [7, 8, 9, 10, 11, 12, 13, 14, 15, 16, 17, 18, 19, 20, 21, 22]. Even if the gravitational theory is not general relativity, we may find several works where the cosmological models have a KS spacetime. We give some examples of those works in Refs. [23, 24, 25, 26, 27, 28, 29, 30, 31, 32, 33]. Finally, we would like to mention that some authors studied quantum cosmological models such that the spacetime is a KS one. We give some examples of those works in Refs. [34, 35, 36, 37, 38].

In the present work, we want to contribute to that important research area. In particular, we want to study the dynamical evolution of a KS cosmological model, considering general relativity as the gravitational theory, such that there are three different perfect fluids in the matter sector. They are: (i) radiation, which was very important at the beginning of the Universe; (ii) dust, which represents the ordinary matter of the Universe; and (iii) phantom fluid, which is the dark energy, responsible for the period of rapid expansion just after the initial singularity. There is, also, an important contribution from dark energy to the present matter content of the Universe [39, 40]. Our main motivation is verifying, initially, if the present model tends to an homogeneous and isotropic Friedman-Roberson-Walker (FRW) model, during its evolution. If the isotropization of the present model, indeed, takes place, we want to determine how the parameters and initial conditions, of the model, influence it. In order to simplify our task, we use a parametrization of the KS metric different from Eq. (1). It is called the Misner parametrization and was first introduced in Ref. [41]. Therefore, inspired by the Misner parametrization, we may write the KS metric in the following way,

$$ds^{2} = -dt^{2} + a(t)^{2}e^{-\beta(t)}dr^{2} + a(t)^{2}e^{\beta(t)}(d\theta^{2} + \sin^{2}\theta \,d\phi^{2}),$$
(2)

where a(t) and  $\beta(t)$  are functions of the time coordinate. One may recover the KS metric, written in the traditional parametrization Eq. (1), if one imposes the following conditions on the metric functions of Eq. (2),

$$a(t) = \sqrt{\bar{a}(t)b(t)}, \qquad \beta(t) = \ln\left(\frac{b(t)}{\bar{a}(t)}\right). \tag{3}$$

Observing Eq. (2), we notice that if  $\beta(t)$  tends to zero or a constant value, for a given, finite or infinity, value of time, the KS metric Eq. (2) goes to the FRW metric, for that given value of time. Therefore, it is very simple to identify the isotropization of the KS spacetime, using the KS metric written in the Misner parametrization Eq. (2). Based on those considerations, we may interpret the metric functions a(t) and  $\beta(t)$ , in the following way: a(t)is a scale factor and  $\beta(t)$  is a function that measures the spatial anisotropy of the model. Then, in order to investigate under which conditions our anisotropic KS model goes to an isotropic FRW one, we must study the dynamical evolution of a(t) and  $\beta(t)$ .

In Section 2, we compute the Hamiltonian of the KS model coupled to three different perfect fluids: radiation, dust and phantom. Then, using that Hamiltonian we derive the coupled system of differential equations for the metric variables. In Section 3, we start constructing, in Subsection 3.1, phase portraits of the model, in order to give a general idea of the different dynamical behaviors of the metric functions. In Subsection 3.2, we solve, numerically, the system of coupled differential equations and determine how the scale factor a(t) and the anisotropic function  $\beta(t)$  behave, as functions of the time coordinate, few parameters and the initial conditions. We pay special attention for the solution representing expansion. Finally, in Section 4, we give our conclusions.

## 2 The Hamiltonian and Field Equations of the Model

As we have mentioned in Section 1, we want to study an homogeneous and anisotropic cosmological model with the KS metric Eq. (2). The matter content of the model is represented by a perfect fluid with four-velocity  $U^{\mu} = \delta_0^{\mu}$ , in the comoving coordinate system used. The total energy-momentum tensor is given by,

$$T_{\delta\nu} = (\rho + p)U_{\delta}U_{\nu} + pg_{\delta\nu} , \qquad (4)$$

where  $\rho$  and p are the energy density and pressure of the fluid, respectively. Here, we assume the following equation of state for the fluid,

$$p = w\rho, \tag{5}$$

where w is a constant which defines the fluid. The matter content of our model consist of three different perfect fluids, representing some of the matter, we believe, are present in our Universe. They are: a radiation perfect fluid (w = 1/3), a dust perfect fluid (w = 0) and a phantom perfect fluid (w < -1) [42].

We must start, that study, by writing the Einstein's equations for the present model. In order to do that, we consider the Hamiltonian formalism. Therefore, we begin computing the action (S) of the model,

$$S = \int \left\{ \frac{R}{2} + \mathcal{L}_m \right\} \sqrt{-g} d^4 x, \tag{6}$$

where R is the Ricci scalar,  $\mathcal{L}_m$  is the matter Lagrangian and g is the determinant of the metric Eq. (2). For the metric Eq. (2), the Ricci scalar is given by,

$$R = \dot{\beta}^2 + \ddot{\beta} + \frac{6\dot{a}^2}{a^2} + 6\frac{\ddot{a}}{a} + \frac{2}{a^2e^\beta} + \frac{4\dot{a}\beta}{a}.$$
 (7)

For a perfect fluid,

$$\mathcal{L}_m = -\rho,\tag{8}$$

where  $\rho$  is the perfect fluid energy density. In order to determine  $\rho$ , as function of a(t) and  $\beta(t)$ , we write the  $T_{\mu\nu}$  expression Eq. (4), using the KS metric Eq. (2) and the four-velocity  $U^{\mu}$  in the comoving coordinates. We obtain the following non-zero components of the energy-momentum tensor,

$$T^{tt} = (\rho + p) U^{t} U^{t} + pg^{tt} = \rho,$$
  

$$T^{rr} = (\rho + p) U^{r} U^{r} + pg^{rr} = pa^{-2}e^{\beta},$$
  

$$T^{\theta\theta} = (\rho + p) U^{\theta} U^{\theta} + pg^{\theta\theta} = pa^{-2}e^{-\beta},$$
  

$$T^{\phi\phi} = (\rho + p) U^{\phi} U^{\phi} + pg^{\phi\phi} = pa^{-2}e^{-\beta}\sin^{-2}\theta.$$
(9)

It is important to mention that, as a simplification, we consider that the perfect fluid is isotropic, in the sense that the pressure p is the same in all directions. Now, we may compute from the energy-momentum tensor conservation equation,  $T^{\mu\nu}_{,\nu} = 0$ , with the aid of the non-zero components of  $T_{\mu\nu}$  Eqs. (9), an expression relating the energy density  $\rho(t)$  with the metric functions a(t) and  $\beta(t)$ . For a perfect fluid with equation of state given by Eq. (5), it is given by,

$$\rho = Ca^{-3(1+w)}e^{\frac{-\beta}{2}(1+w)},\tag{10}$$

Where C is a positive integration constant associated to the fluid energy density, at a given moment. As we have mentioned before, the matter content of our model consist of three different types of perfect fluids, a radiation perfect fluid ( $\omega = 1/3$ ), a dust perfect fluid ( $\omega = 0$ ) and a phantom perfect fluid ( $\omega < -1$ ). Therefore, the total energy density of the matter content of the model, which we call  $\rho_c$ , may be written, with the aid of Eq. (10), by,

$$\rho_c = C_r a^{-4} e^{-\frac{2\beta}{3}} + C_d a^{-3} e^{-\frac{\beta}{2}} + C_p a^{-3(1+w)} e^{-\frac{\beta(1+w)}{2}},\tag{11}$$

where  $C_r$ ,  $C_d$  and  $C_p$  are the integration constants for the radiation, dust and phantom fluid, respectively. Now, introducing the results from Eqs. (7) and (11) in the action (6), we obtain, the following action,

$$S = \int \mathcal{L}_{eff} dt, \qquad (12)$$

where  $\mathcal{L}_{eff}$  is the sum of the matter and gravitational Lagrangians and we discarded a numerical multiplicative constant. After performing two integrations by part, we derive the following expression for  $\mathcal{L}_{eff}$ ,

$$\mathcal{L}_{eff} = \frac{a}{2} e^{\beta/2} \left\{ \frac{a^2}{2} \dot{\beta}^2 - 6\dot{a}^2 - 2a\dot{a}\dot{\beta} - 2e^{-\beta} \right\} - C_r a^{-1} e^{\frac{-\beta}{6}} - C_d - C_p a^{-3w} e^{-\frac{\beta}{2}w}.$$
(13)

The next step in order to write the Hamiltonian of the model is to compute the canonically conjugated momenta to a(t) and  $\beta(t)$ . They are given by,

$$p_{a} = \frac{\partial \mathcal{L}_{eff}}{\partial \dot{a}} = \frac{a}{2} e^{\beta/2} \left\{ -12\dot{a} - 2a\dot{\beta} \right\}$$
$$p_{\beta} = \frac{\partial \mathcal{L}_{eff}}{\partial \dot{\beta}} = \frac{a}{2} e^{\beta/2} \left\{ a^{2}\dot{\beta} - 2a\dot{a} \right\}.$$
(14)

Now, inverting Eqs. (14), we may write  $\dot{a}$  and  $\dot{\beta}$  in terms of  $p_a$  and  $p_{\beta}$ . That furnishes,

$$\dot{a} = -\frac{(ap_a + 2p_\beta)}{8a^2 e^{\beta/2}} \\ \dot{\beta} = -\frac{(ap_a - 6p_\beta)}{4a^3 e^{\beta/2}}.$$
(15)

From the general expression for an Hamiltonian, we obtain, for the present model, the following Hamiltonian,

$$\mathcal{H}_{eff} = p_a \dot{a} + p_\beta \dot{\beta} - \mathcal{L}_{eff}.$$
 (16)

With the aid of Eqs. (13) and (15), the effective Hamiltonian,  $\mathcal{H}_{eff}$  Eq. (16), has the following expression,

$$\mathcal{H}_{eff} = \left(-\frac{p_a^2}{16a} + \frac{3p_\beta^2}{4a^3} - \frac{p_a p_\beta}{4a^2} - a\right) e^{-\frac{\beta}{2}} + \frac{C_r}{a} e^{-\frac{\beta}{6}} + C_d + C_p a^{-3w} e^{-\frac{\beta}{2}w}.$$
 (17)

For the present model,  $\mathcal{H}_{eff}$  is the superhamiltonian [1]. If we impose the superhamiltonian constraint, or, in other words, that  $\mathcal{H}_{eff}$  vanishes, we obtain the (t, t) component of the Einstein's equations. Therefore, if we impose that  $\mathcal{H}_{eff}$  Eq. (17) vanishes, rewrite the momenta  $p_a$  and  $p_\beta$  in terms of  $\dot{a}$  and  $\dot{\beta}$ , in the resulting equation and, finally, multiply the resulting equation by  $-\frac{1}{a^3}e^{-\frac{\beta}{2}}$ , we obtain,

$$-\frac{\dot{\beta}^2}{4} + \frac{e^{-\beta}}{a^2} + \frac{\dot{a}\dot{\beta}}{a} + \frac{3\dot{a}^2}{a^2} = \frac{C_r}{a^4}e^{-\frac{2\beta}{3}} + \frac{C_d}{a^3}e^{-\frac{\beta}{2}} + C_pa^{-3(1+w)}e^{-\frac{\beta}{2}(1+w)}$$
(18)

Now, from the effective Hamiltonian  $\mathcal{H}_{eff}$  Eq. (17), we compute the Hamilton's equations in order to find the other, independent, Einstein's equations. The Hamilton's equations are given by,

$$\dot{a} = \frac{\partial \mathcal{H}}{\partial p_a} = \left(-\frac{p_a}{8a} - \frac{p_\beta}{4a^2}\right)e^{-\frac{\beta}{2}}$$
(19)

$$\dot{p}_a = -\frac{\partial \mathcal{H}}{\partial a} = -\left(\frac{p_a^2}{16a^2} - \frac{9p_\beta^2}{4a^4} + \frac{p_a p_\beta}{2a^3} - 1\right)e^{-\frac{\beta}{2}} + \frac{C_r}{a^2}e^{-\frac{\beta}{6}} + \frac{3wC_p}{a^{3w+1}}e^{-\frac{w\beta}{2}}$$
(20)

$$\dot{\beta} = \frac{\partial \mathcal{H}}{\partial p_{\beta}} = \left(\frac{3p_{\beta}}{2a^3} - \frac{p_a}{4a^2}\right)e^{-\frac{\beta}{2}}$$
(21)

$$\dot{p}_{\beta} = -\frac{\partial \mathcal{H}}{\partial \beta} = \frac{1}{2} \left( -\frac{p_a^2}{16a} + \frac{3p_{\beta}^2}{4a^3} - \frac{p_a p_{\beta}}{4a^2} - a \right) e^{-\frac{\beta}{2}} + \frac{C_r}{6a} e^{-\frac{\beta}{6}} + \frac{w C_p}{2a^{3w}} e^{-\frac{w\beta}{2}}$$
(22)

Next, we must work with those equations in order to obtain the independent Einstein's equations. We start computing the second derivative of Eq. (19). Then, we introduce, in the resulting equation, the values of  $\dot{p}_a$  Eq. (20),  $\dot{p}_\beta$  Eq. (22),  $p_a$  and  $p_\beta$  Eqs. (14). Finally, we multiply it by -2a and obtain,

$$-2a\ddot{a} - \dot{a}^2 - \frac{a^2\dot{\beta}^2}{4} = \frac{C_r}{3a^2}e^{-\frac{2\beta}{3}} + \frac{wC_p}{a^{3w+1}}e^{-\frac{\beta}{2}(w+1)}$$
(23)

Now, we compute the second derivative of Eq. (21). Then, we introduce, in the resulting equation, the values of  $\dot{p}_a$  Eq. (20),  $\dot{p}_\beta$  Eq. (22),  $p_a$  and  $p_\beta$  Eqs. (14). Finally, we multiply it by  $-a^2$  and obtain,

$$-a^{2}\ddot{\beta} = 3a\dot{a}\dot{\beta} + e^{-\beta} + a^{2}\frac{\dot{\beta}^{2}}{2}.$$
 (24)

If we sum Eqs. (23) and (24) and rewrite the RHS of the resulting equation, such that it may be written in terms of the pressure  $p_c$  associated to  $\rho_c$  Eq. (11), we find the following equation,

$$\frac{-3a^2\dot{\beta}^2}{4} - 3a\dot{a}\dot{\beta} - a^2\ddot{\beta} - \dot{a}^2 - 2a\ddot{a} - e^{-\beta} = p_c a^2,$$
(25)

where the pressure  $p_c$ , with the aid of Eqs. (5) and (11) is given, by,

$$p_c = \frac{1}{3}C_r a^{-4} e^{-\frac{2\beta}{3}} + wC_p a^{-3(1+w)} e^{-\frac{\beta(1+w)}{2}}.$$
(26)

Eq. (25) is the (r, r) component of the Einstein's equations. Finally, the final, independent, Einstein's equation is obtained by rewrite the RHS of Eq. (23), such that it may be written in terms of the pressure  $p_c$  Eq. (26). Then, we find,

$$\frac{-a^2\dot{\beta}^2}{4} - \dot{a}^2 - 2a\ddot{a} = p_c a^2.$$
(27)

Eq. (27) is the  $(\theta, \theta)$  or  $(\phi, \phi)$  component of the Einstein's equations, because they are identical in the present model.

Eqs. (18), (26) and (27) form a system of second order, ordinary differential equations. In order to solve it, we must furnish initial conditions for  $a(t) (a_0)$ ,  $\beta(t) (\beta_0)$ ,  $\dot{a}(t) (\dot{a}_0)$  and  $\dot{\beta}(t) (\dot{\beta}_0)$ . Observing the system, Eqs. (18), (26) and (27), we notice that there are three equations and two variables: a(t) and  $\beta(t)$ . Therefore, we need only two equations in order to compute the dynamical evolution of those variables. We decided to use Eq. (18) along with one of the remaining equations or a combinations of those equations. After several tests, showing that, numerically, any choice would lead to the same qualitative behavior for the dynamical evolutions of a(t) and  $\beta(t)$ , with very small quantitative differences, we have decided to use Eq. (18) along with the linear combination: (27) - (25),

$$\frac{a^2\dot{\beta}^2}{2} + 3a\dot{a}\dot{\beta} + a^2\ddot{\beta} + e^{-\beta} = 0$$
(28)

We use the first order, ordinary differential equation (18), in order to compute the physically acceptable initial conditions. Given the values of  $a_0$ ,  $\beta_0$ ,  $\dot{a}_0$ , and all the parameters  $C_r$ ,  $C_d$ ,  $C_p$ , w, using equation (18), we compute the value of  $\dot{\beta}_0$ .

## 3 Results

#### 3.1 Phase Portraits

Before we proceed to the detailed solution to the system of second order, ordinary differential equations formed by Eqs. (18) and (28), let us try to learn the general behavior of those solutions. In order to do that, we draw the phase portraits for the model, with the aid of  $\mathcal{H}_{eff}$  Eq. (17). We start imposing the superhamiltonian constraint. Then, we study, separately, the solutions to the model in the two planes  $(a, p_a)$  and  $(\beta, p_\beta)$ . After considering many different values of the parameters:  $w, C_r, C_d, C_p$ ; and many different, physically acceptable, values of the initial conditions:  $a_0, \dot{a}_0, \beta, \dot{\beta}_0$ ; we notice that the solutions are of two types. In the first type, the scale factor a starts expanding, very rapidly, from a singularity, at a = 0. Then, it reduces the rate of expansion, for a small a interval, and, finally, for larger values of a, it resumes the expansion, in an accelerated rate. On the other hand, the

anisotropy parameter  $\beta$  start expanding from  $\beta = 0$  and rapidly tends to a constant, finite, positive value. Therefore, in that type of solution, we have the isotropization of the model. Since, we are interested in the behavior of the solution for large values of a, where the isotropization takes place, we shall not study, in the rest of the paper, that solution near the initial singularity. As an example of that type of solution, we show Figures 1 and 2. In order to draw those figures, we considered few models with different values of  $C_r$ , and the other parameters with the following fixed values: w = -2,  $C_d = 1, C_p = 1$ . In the other type of solution, both the scale factor a and the anisotropy parameter  $\beta$  start expanding, very rapidly, from a initial singularity, at the zero value. Then, they reduce the rate of expansion until they reach maximum values and stop the expansion. Then, they start a contraction until they reach a final singularity at the zero value. As an example of that type of solution, we show Figure 3. In order to draw that figure, we considered few models with different values of  $C_r$ , and the other parameters with the following fixed values:  $w = -2, C_d = 1, C_p = 0.0000001.$ Since, in the second type of solution, there is no isotropization of the model, because  $\beta$  does not go to a finite constant value or a non-singular zero value, we shall not consider that type of solution, in the rest of the paper.

#### 3.2 Detailed Study of the Solutions

Now, we want to solve the system of second order, ordinary differential equations formed by Eqs. (18) and (28). Unfortunately, it is not possible to find algebraic solutions to a(t) and  $\beta(t)$ . Therefore, we solve it numerically. After we do that for many different values of the initial conditions,  $a_0$ ,  $\beta_0$ ,  $\dot{a}_0$ ,  $\beta_0$ , and the parameters,  $w, C_r, C_d, C_p$ , all compatible with the first type of solution described in the previous Subsection 3.1, we obtain that the scale factor a(t) is expansive and  $\beta(t)$  goes, asymptotically, to a constant. Then, qualitatively, a(t) starts to expand from a small finite value and after a finite time interval it reaches an infinite value giving rise to a *Big Rip* singularity. The presence of that singularity could not be identified in the phase portrait, because only when one solves the dynamical equations, to find a(t) as a function of time, one obtains that, after a finite time interval, a(t) tends to an infinity value. In the present model, we identified the *Biq Rip*, numerically. On the other hand,  $\beta(t)$  starts to expand from a small finite value and then it goes, asymptotically, to a constant, when the universe goes to the *Big Rip* singularity. The fact that,  $\beta(t)$  goes, asymptotically, to a constant is very

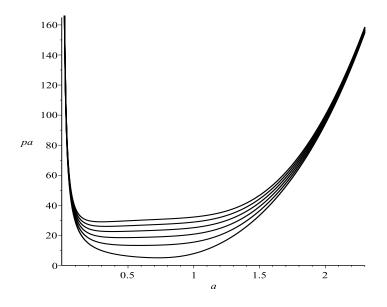


Figure 1: Phase portrait in the plane  $(a, p_a)$  for different values of  $C_r = 0, 10, 20, 30, 40, 50$  with w = -2,  $C_d = C_p = 1$ ,  $\beta = 1, p_\beta = 1.454002981$ .

important because, as we have mentioned before, it guarantees that the solution is asymptotically isotropic. More precisely, the behavior of  $\beta(t)$  means that the KS metric (2), goes, asymptotically, to a FRW metric, where a(t) plays the role of the scale factor.

Next, we investigate how the variation of the parameters,  $C_r$ ,  $C_d$ ,  $C_p$ , w, and the initial conditions,  $a_0$ ,  $\beta_0$ ,  $\dot{a}_0$ ,  $\dot{\beta}_0$ , modify, quantitatively, the dynamical evolution of a(t) and  $\beta(t)$ . In order to do that, we vary the value of one of the parameters or initial conditions and we fix the values of all other quantities. In all the examples we give in the next Subsections, the values of the parameters and initial conditions are chosen for a better visualization of the results. In particular, when we are not varying the initial conditions, they have the following values,

$$a_0 = 1, \qquad \beta_0 = 1, \qquad \dot{a}_0 = 1.$$
 (29)

In order to compute the physically acceptable initial conditions, for each case,  $\dot{\beta}_0$  is free to vary. Its value is determined by the first order, ordinary differential equation (18).

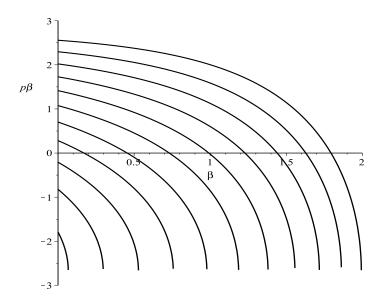


Figure 2: Phase portrait in the plane  $(\beta, p_{\beta})$  for different values of  $C_r = 2, 4, 6, 8, 10, 12, 14, 16, 18, 20$  with w = -2,  $C_d = C_p = 1$ , a = 1,  $p_a = -16.09777613$ .

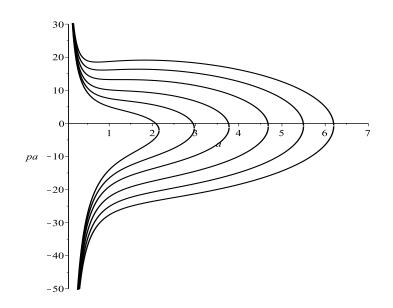


Figure 3: Phase portrait in the plane  $(a, p_a)$  for different values of  $C_r = 0, 2.4, 5.5, 10, 15, 20$  with w = -2,  $C_d = 1$  and  $C_p = 0.0000001$ ,  $\beta = 1$ ,  $p_\beta = 2.249586545$ .

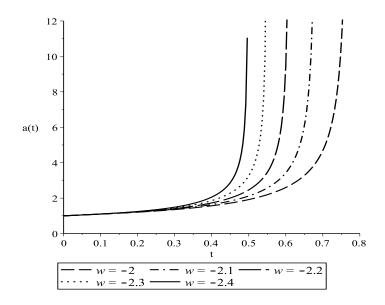


Figure 4: a(t) as a function of t for different values of w with  $C_r = C_d = C_p = 1$ 

#### **3.3** Varying w

Let us start studying how the phantom fluid parameter w modifies, quantitatively, the dynamical evolution of a(t) and  $\beta(t)$ . After computing the solution to the system Eqs. (18), (28), for many different values of w with fixed values of  $C_r$ ,  $C_d$  and  $C_p$ , we find that: the scale factor a(t) expands more rapidly for smaller values of w and the anisotropy parameter  $\beta(t)$  tends, asymptotically, to greater constant values when one increases the value of w. The fact that a(t) expands more rapidly for smaller values of w is expected, because in that situation the phantom fluid is becoming more, gravitationally, repulsive. We present, respectively, in Figures 4 and 5 examples of these behaviors. In order to verify that the anisotropy parameter  $\beta(t)$  tends, asymptotically, to a constant value, we construct Table 1. There, one can see the values of  $t_s$ , which is the time just before the universe reaches the Big Rip singularity. One can, also, see a(t),  $\beta(t)$ ,  $\dot{a}(t)$ ,  $\dot{\beta}(t)$  at  $t = t_s$ , for the values of w shown in Figures 4 and 5. From that Table, it is clear that  $\beta(t)$ tends, asymptotically, to a constant value, because its time derivative tends, asymptotically, to zero.

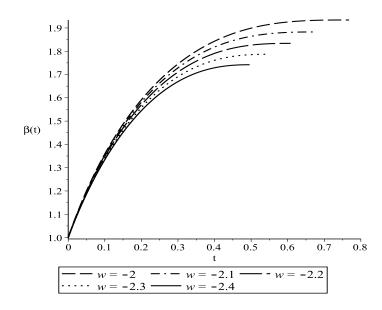


Figure 5:  $\beta(t)$  as a function of t for different values of w with  $C_r = C_d = C_p = 1$ 

Table 1: Values of  $\beta(t)$ ,  $\dot{\beta}(t)$ , a(t) and  $\dot{a}(t)$  at  $t = t_s$ , for  $C_r = C_d = C_p = 1$  and different values of w.

w	$t_s$	$\beta(t_s)$	$\dot{\beta}(t_s) \times 10^{-14}$	$a(t_s)$	$\dot{a}(t_s) \times 10^{12}$
-2.4	0.49888534	1.74196405189664	84.4075472560425	14840.1826703332	9.07162233663117
-2.3	0.54956383	1.78693403545568	2.21571894047946	51237.3460207391	80.7119785545053
-2.2	0.60968911	1.83376486126677	13.5592545030986	29107.5441964596	3.15917185779594
-2.1	0.68197230	1.88272072974607	3.45298354819359	73440.9146056974	7.60379818148587
-2.0	0.77024456	1.93410385073669	3.41056094076826	211224.939941673	19.1997256990363

### **3.4** Varying $C_r$ or $C_d$

Now, we may study how the variations of the energy density parameters  $C_r$ or  $C_d$  modify, quantitatively, the dynamical evolution of a(t) and  $\beta(t)$ . We may study both parameters together, because their variations lead to the same general results. After computing the solution to the system Eqs. (18), (28), for many different values of  $C_r$  ( $C_d$ ), with fixed values of w,  $C_d$  ( $C_r$ ) and  $C_p$ , we find that: the scale factor a(t) may expand more rapidly or slowly for increasing values of  $C_r$  ( $C_p$ ). It expands more slowly in two different situations: (i) when the values of  $C_r$ ,  $C_d$  and  $C_p$  have the same order of magnitude; and (ii) when  $C_p$  is very small in its own and also much smaller than

 $C_r$  and  $C_d$ . For all other situations a(t) expands more rapidly, for increasing values of  $C_r$  ( $C_d$ ). The anisotropy parameter  $\beta(t)$  tends, asymptotically, to smaller constant values when one increases the value of  $C_r$  ( $C_d$ ). In Figures 6 and 7, we show examples that increasing the value of  $C_r$ , a(t) expands more slowly and  $\beta(t)$  tends, asymptotically, to smaller constant values. In Figures 8 and 9, we show examples that increasing the value of  $C_d$ , a(t) expands more rapidly and  $\beta(t)$  tends, asymptotically, to smaller constant values. In Tables 2 and 3, we show the values of  $t_s$  and a(t),  $\beta(t)$ ,  $\dot{a}(t)$ ,  $\beta(t)$  at  $t = t_s$ , for the values of  $C_r$  and  $C_p$  displayed in Figures 6, 7 and 8, 9, respectively. From those Tables, it is clear that  $\beta(t)$  tends, asymptotically, to a constant value, because its time derivative tends, asymptotically, to zero. Although the variations of  $C_r$  and  $C_d$  lead to the same general results, concerning the dynamical evolutions of a(t) and  $\beta(t)$ , it is possible to identify differences between those two parameters. For models where a(t) expands more slowly, for increasing values of  $C_r$  or  $C_d$ , a(t) expands more slowly when one increases  $C_r$  rather than  $C_d$ . We give an example of that behavior in Table 4. There, we compare the values of  $t_s$  for two models. In the first one, we vary  $C_r$ , leaving the other quantities fixed. In the second one, we vary  $C_d$ , leaving the other quantities fixed. We use the same values of all quantities in both models, in order to facilitate the comparison. For models where a(t) expands more rapidly, for increasing values of  $C_r$  or  $C_d$ , a(t) expands more rapidly when one increases  $C_d$  rather than  $C_r$ . We give an example of that behavior in Table 5. There, we compare the values of  $t_s$  for two models. In the first one, we vary  $C_r$ , leaving the other quantities fixed. In the second one, we vary  $C_d$ , leaving the other quantities fixed. We use the same values of all quantities in both models, in order to facilitate the comparison. Taking in account the results of that comparison, between  $C_r$  and  $C_d$ , we may say that the radiation fluid is more, gravitationally, attractive than the dust one.

Table 2: Values of  $\beta(t)$ ,  $\dot{\beta}(t)$ , a(t) and  $\dot{a}(t)$  at  $t = t_s$ , for  $C_d = 1$ ,  $C_p = 0.0000001$ , w = -2 and different values of  $C_r$ .

$C_r$	$t_s$	$\beta(t_s)$	$\dot{\beta}(t_s) \times 10^{-11}$	$a(t_s)$	$\dot{a}(t_s) \times 10^{10}$
1.0	130.87212	3.93224223170835	2.81487462114303	359174.023141133	3.77258931834407
1.5	131.87085	3.63852080064442	1.20220119374832	665719.588236944	16.3951414888867
2.0	133.57988	3.30768938204340	2.92980483031589	389322.488449481	3.94767179235521
2.5	136.45690	2.90764378786510	1.73784373547571	603638.497018952	10.6923980123743
3.0	141.72936	2.35254128365355	0.844917721724429	1034268.30605848	35.7640315183190

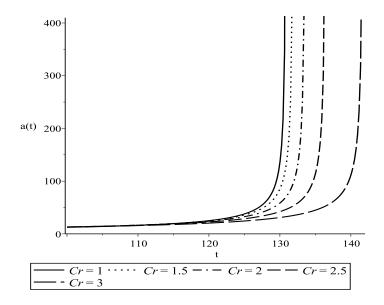


Figure 6: a(t) as a function of t for different values of  $C_r$  with w = -2,  $C_d = 1$ ,  $C_p = 0.0000001$ 

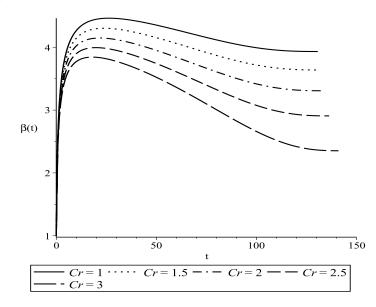


Figure 7:  $\beta(t)$  as a function of t for different values of  $C_r$  with w = -2,  $C_d = 1$ ,  $C_p = 0.0000001$ 

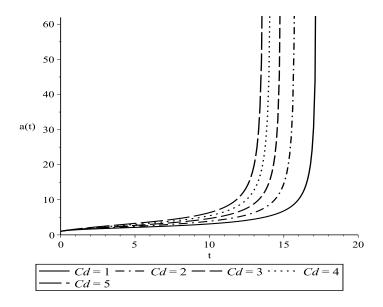


Figure 8: a(t) as a function of t for different values of  $C_d$  with w = -2,  $C_r = 1$ ,  $C_p = 0.0001$ 

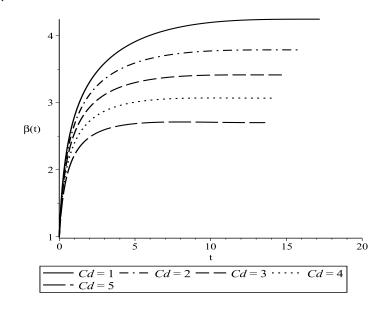


Figure 9:  $\beta(t)$  as a function of t for different values of  $C_d$  with w = -2,  $C_r = 1$ ,  $C_p = 0.0001$ 

Table 3: Values of  $\beta(t)$ ,  $\dot{\beta}(t)$ , a(t) and  $\dot{a}(t)$  at  $t = t_s$ , for  $C_r = 1$ ,  $C_p = 0.0001$ , w = -2 and different values of  $C_d$ .

ana a	morome van	ueb or eu.			
$C_d$	$t_s$	$\beta(t_s)$	$\dot{\beta}(t_s) \times 10^{-13}$	$a(t_s)$	$\dot{a}(t_s) \times 10^{11}$
1.0	17.236542	4.24714293260463	2.55148791589835	793419.119050158	93.6103343315701
2.0	15.804132	3.78933842465641	22.9274411809584	195189.420349461	2.50612280882553
3.0	14.860818	3.41546916176941	41.3644252181807	144670.114660462	1.07948420236074
4.0	14.178391	3.06859090847191	7.54569914556239	472969.348275445	19.1288958949350
5.0	13.667964	2.70313952681470	17.1823742436583	281602.901740459	4.77553453014156

Table 4: Comparison between  $C_r$  and  $C_d$  for models where a(t) expands more slowly for increasing values of  $C_r$  or  $C_d$ . We show values of  $t_s$ , for two models. In the first model, one has  $C_d = 1$ ,  $C_p = 1$ , w = -2 and different values of  $C_r$ . In the second model, one has  $C_r = 1$ ,  $C_p = 1$ , w = -2 and different values of  $C_d$ .

$C_r/C_d$	$t_s(C_r)$	$t_s(C_d)$
1.0	0.77024456	0.77024456
1.4	0.77196314	0.77153379
1.8	0.77388985	0.77311172
2.2	0.77608473	0.77508516
2.6	0.77864213	0.77764558

Table 5: Comparison between  $C_r$  and  $C_d$  for models where a(t) expands more rapidly for increasing values of  $C_r$  or  $C_d$ . We show values of  $t_s$ , for two models. In the first model, one has  $C_d = 1$ ,  $C_p = 0.0001$ , w = -2 and different values of  $C_r$ . In the second model, one has  $C_r = 1$ ,  $C_p = 0.0001$ , w = -2 and different values of  $C_d$ .

$C_r/C_d$	$t_s(C_r)$	$t_s(C_d)$
1.0	17.236542	17.236542
2.0	16.929397	15.804132
3.0	16.672140	14.860818
4.0	16.462634	14.178391
5.0	16.306117	13.667964

#### **3.5** Varying $C_p$

Consider, now, how the phantom fluid modifies, quantitatively, the dynamical evolution of a(t) and  $\beta(t)$ . In order to do that, we vary the phantom fluid energy density  $C_p$ . After computing the solution to the system Eqs. (18), (28), for many different values of  $C_p$  with fixed values of w,  $C_r$  and  $C_d$ , we find that: the scale factor a(t) expands more rapidly for greater values of  $C_p$ and the anisotropy parameter  $\beta(t)$  tends, asymptotically, to smaller constant values when one increases the value of  $C_p$ . We present, respectively, in Figures 10 and 11 examples of those behaviors. In Table 6, one can see the values of  $t_s$  and a(t),  $\beta(t)$ ,  $\dot{a}(t)$ ,  $\dot{\beta}(t)$  at  $t = t_s$ , for the values of  $C_p$  shown in Figures 10 and 11. From that Table, it is clear that  $\beta(t)$  tends, asymptotically,

to a constant value, because its time derivative tends, asymptotically, to zero. Now, we may compare the differences between  $C_p$  and the other two energy densities  $C_r$  and  $C_d$ . For models where a(t) expands more rapidly, for increasing values of  $C_p$ ,  $C_r$  or  $C_d$ , a(t) expands much more rapidly when one increases  $C_p$  rather than  $C_r$  or  $C_d$ . We give an example of that behavior in Table 7. There, we compare the values of  $t_s$  for four models. In the first one, which we call M1, we vary  $C_r$ , leaving the other quantities fixed:  $C_d = 100$ ,  $C_p = 1$ . In the second one, which we call M2, we vary  $C_d$ , leaving the other quantities fixed:  $C_r = 100, C_p = 1$ . Since, we want to consider the models as similar as possible, in order to facilitate the comparison, we are left with two choices for the other two models. In the third model, which we call M3, we vary  $C_p$ , leaving the other quantities fixed:  $C_r = 100, C_d = 1$ . Finally, in the fourth model, which we call M4, we vary  $C_p$ , leaving the other quantities fixed:  $C_r = 1, C_d = 100$ . In all four models, we consider w = -2. In order to obtain a better comparison, we had to modify the initial condition  $\dot{a}_0$ , in all four models, from its usual value Eq. (29), to the new value 30. The values of the other initial conditions are as given in Eq. (29). Taking in account the results of that comparison, between  $C_p$ ,  $C_r$  and  $C_d$ , we may say that the phantom fluid gives the most important contribution to the expansion of the universe, in those models.

Table 6: Values of  $\beta(t)$ ,  $\dot{\beta}(t)$ , a(t) and  $\dot{a}(t)$  at  $t = t_s$ , for  $C_r = C_d = 1$ , w = -2 and different values of  $C_p$ .

$C_p$	$t_s$	$\beta(t_s)$	$\dot{\beta}(t_s) \times 10^{-14}$	$a(t_s)$	$\dot{a}(t_s) \times 10^{11}$
0.1	1.7869482	2.72867613812881	3.17591472402185	416852.662835199	405.189398243791
0.2	1.3932501	2.51549234776996	26.5910018013945	80871.9031148746	9.00668140248792
0.3	1.2019288	2.38427551539225	3.40270451509271	281888.414707609	242.137832091572
0.4	1.0813888	2.28712172779703	14.3430643077579	103970.495744935	22.5458059191255
0.5	0.99585439	2.20862349609312	3.82346026017136	236223.668097204	192.322965295604

Table 7: Comparison between  $C_r$ ,  $C_d$  and  $C_p$  for models where a(t) expands more rapidly for increasing values of  $C_r$ ,  $C_d$  or  $C_p$ .

	abiling values of $e_{\gamma}$ , $e_{u}$ of	$e_p$ .			
$C_r$	$(M1)/C_d(M2)/C_p(M3, M4)$	$t_s(M1)$	$t_s(M2)$	$t_s(M3)$	$t_s(M4)$
	100	0.28282753	0.28282753	0.057496990	0.057448376
	200	0.28223448	0.28043677	0.044671526	0.044646024
	300	0.28165043	0.27815985	0.038468839	0.038451755
	400	0.28107516	0.27598714	0.034570618	0.034557949
	500	0.28050850	0.27391022	0.031808746	0.031798812

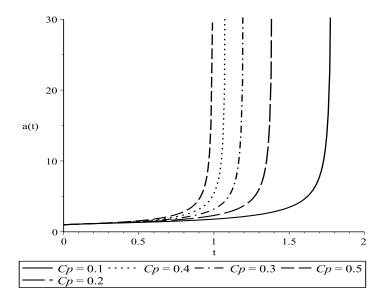


Figure 10: a(t) as a function of t for different values of  $C_p$  with w = -2,  $C_r = C_d = 1$ 

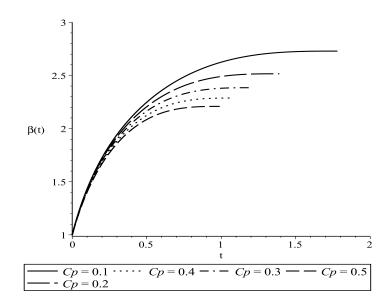


Figure 11:  $\beta(t)$  as a function of t for different values of  $C_p$  with w = -2,  $C_r = C_d = 1$ 

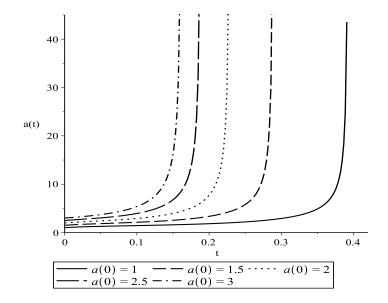


Figure 12: a(t) as a function of t for different values of  $a_0$  with w = -2,  $C_r = C_d = C_p = 1$ 

#### **3.6** Varying $a_0$

We start studying how the initial conditions modify, quantitatively, the dynamical evolution of a(t) and  $\beta(t)$ . We start considering the scale factor initial condition  $a_0$ . After computing the solution to the system Eqs. (18), (28), for many different values of  $a_0$  with fixed values of w,  $C_r$ ,  $C_d$  and  $C_p$ , we find that: the scale factor a(t) expands more rapidly for greater values of  $a_0$  and the anisotropy parameter  $\beta(t)$  tends, asymptotically, to smaller constant values when one increases the value of  $a_0$ . We present, respectively, in Figures 12 and 13 examples of these behaviors. In Table 8, one can see the values of  $t_s$  and a(t),  $\beta(t)$ ,  $\dot{a}(t)$ ,  $\dot{\beta}(t)$  at  $t = t_s$ , for the values of  $a_0$  shown in Figures 12 and 13. From that Table, it is clear that  $\beta(t)$  tends, asymptotically, to zero. In order to obtain a better example of the present case, we had to modify the initial condition  $\dot{a}_0$ , from its usual value Eq. (29), to the new value 11. The values of the other initial conditions are as given in Eq. (29).

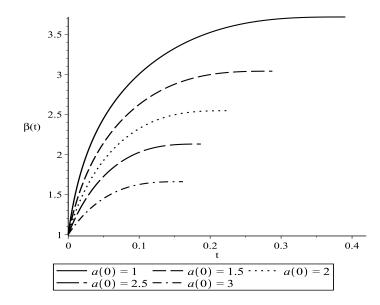


Figure 13:  $\beta(t)$  as a function of t for different values of  $a_0$  with w = -2,  $C_r = C_d = C_p = 1$ 

Table 8: Values of  $\beta(t)$ ,  $\dot{\beta}(t)$ , a(t) and  $\dot{a}(t)$  at  $t = t_s$ , for  $C_r = C_d = C_p = 1$ , w = -2 and different values of  $a_0$ .

$a_0$	$t_s$	$\beta(t_s)$	$\dot{\beta}(t_s) \times 10^{-15}$	$a(t_s)$	$\dot{a}(t_s) \times 10^{13}$
1.0	0.39218666	3.71911243894487	41.1325082986648	147023.853697808	1.21256917353076
1.5	0.28881554	3.04144094545045	5.43630247148688	593717.667479622	33.5436037875048
2.0	0.22852645	2.54783078445521	8.34979507088098	504963.110391576	19.7795253185517
2.5	0.18850147	2.13104958098695	30.3700304317329	275475.887662819	3.91763753194575
3.0	0.16170791	1.66066972121717	53.9125523434728	227090.776172289	2.14903323073259

#### **3.7** Varying $\beta_0$

Let us consider, how  $\beta_0$  modifies, quantitatively, the dynamical evolution of a(t) and  $\beta(t)$ . After computing the solution to the system Eqs. (18), (28), for many different values of  $\beta_0$  with fixed values of w,  $C_r$ ,  $C_d$  and  $C_p$ , we find that: the scale factor a(t) expands more rapidly for greater values of  $\beta_0$  and the anisotropy parameter  $\beta(t)$  tends, asymptotically, to greater constant values, when one increases the value of  $\beta_0$ . We present, respectively, in Figures 14 and 15 examples of these behaviors. In Table 9, one can see the values of  $t_s$  and a(t),  $\beta(t)$ ,  $\dot{a}(t)$ ,  $\dot{\beta}(t)$  at  $t = t_s$ , for the values of  $\beta_0$  shown in Figures 14 and 15. From that Table, it is clear that  $\beta(t)$  tends, asymptotically, to a

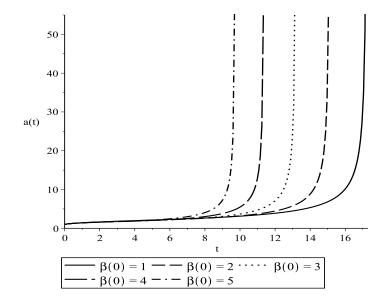


Figure 14: a(t) as a function of t for different values of  $\beta_0$  with w = -2,  $C_r = C_d = 1$ ,  $C_p = 0.0001$ 

constant value, because its time derivative tends, asymptotically, to zero.

Table 9: Values of  $\beta(t)$ ,  $\dot{\beta}(t)$ , a(t) and  $\dot{a}(t)$  at  $t = t_s$ , for  $C_r = C_d = 1$ ,  $C_p = 0.0001$ , w = -2 and different values of  $\beta_0$ .

$\beta_0$	$t_s$	$\beta(t_s)$	$\dot{\beta}(t_s) \times 10^{-13}$	$a(t_s)$	$\dot{a}(t_s) \times 10^{10}$
1.0	17.236542	4.24714293260463	2.55148791589835	793419.119050158	936.103343315701
2.0	15.117073	5.49468110851415	40.7394949220433	99472.0360334776	7.11654930852383
3.0	13.186692	6.56749755714504	35.3402974720603	91480.9013729014	7.54783863833558
4.0	11.374163	7.53742056652959	35.7124854815463	80145.6074495621	6.91040870203405
5.0	9.7209844	8.44547655097989	1.30522919915676	627531.502714957	1487.59315119145

#### **3.8 Varying** $\dot{a}_0$

The next initial condition we consider is  $\dot{a}_0$ . Let us study how it modifies, quantitatively, the dynamical evolution of a(t) and  $\beta(t)$ . After computing the solution to the system Eqs. (18), (28), for many different values of  $\dot{a}_0$ with fixed values of w,  $C_r$ ,  $C_d$  and  $C_p$ , we find that: the scale factor a(t)expands more rapidly for greater values of  $\dot{a}_0$  and the anisotropy parameter  $\beta(t)$  tends, asymptotically, to greater constant values, when one increases the

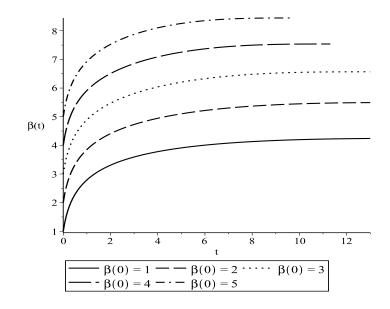


Figure 15:  $\beta(t)$  as a function of t for different values of  $\beta_0$  with w = -2,  $C_r = C_d = 1$ ,  $C_p = 0.0001$ 

value of  $\dot{a}_0$ . We present, respectively, in Figures 16 and 17 examples of these behaviors. In Table 10, one can see the values of  $t_s$  and a(t),  $\beta(t)$ ,  $\dot{a}(t)$ ,  $\dot{\beta}(t)$  at  $t = t_s$ , for the values of  $\beta_0$  shown in Figures 16 and 17. From that Table, it is clear that  $\beta(t)$  tends, asymptotically, to a constant value, because its time derivative tends, asymptotically, to zero.

Table 10: Values of  $\beta(t)$ ,  $\dot{\beta}(t)$ , a(t) and  $\dot{a}(t)$  at  $t = t_s$ , for  $C_r = C_d = C_p = 1.4$ , w = -2 and different values of  $\dot{a}_0$ .

		0			
$\dot{a}_0$	$t_s$	$\beta(t_s)$	$\dot{\beta}(t_s) \times 10^{-14}$	$a(t_s)$	$\dot{a}(t_s) \times 10^{12}$
1.0	0.68637653	1.66977494354006	1.59090705364705	320185.469370538	60.1590639209326
2.0	0.56685504	2.40606227176932	4.73076060356115	142553.373933854	9.56493558847178
10.0	0.35925246	3.54167195387590	1.32259169459675	278362.335418070	67.6958086970405
50.0	0.21644327	4.61907753488693	8.68319955623955	102943.433066229	7.37072199231872
100.0	0.17277255	5.08146132578450	14.6361427772638	91174.2212218933	6.10796228056579

#### **3.9** Varying $\dot{\beta}_0$

Finally, we consider how  $\dot{\beta}_0$  modifies, quantitatively, the dynamical evolution of a(t) and  $\beta(t)$ . After computing the solution to the system Eqs. (18), (28),

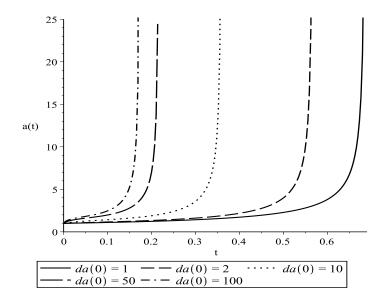


Figure 16: a(t) as a function of t for different values of  $\dot{a}_0$  with w = -2,  $C_r = C_d = C_p = 1.4$ 

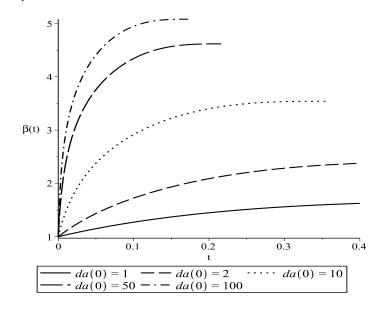


Figure 17:  $\beta(t)$  as a function of t for different values of  $\dot{a}_0$  with w = -2,  $C_r = C_d = C_p = 1.4$ 

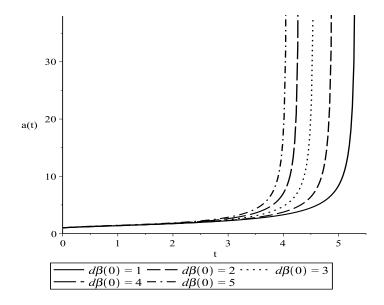


Figure 18: a(t) as a function of t for different values of  $\dot{\beta}_0$  with w = -2,  $C_r = C_d = 1$  and  $C_p = 0.01$ 

for many different values of  $\dot{\beta}_0$  with fixed values of w,  $C_r$ ,  $C_d$  and  $C_p$ , we find that: the scale factor a(t) expands more rapidly for greater values of  $\dot{\beta}_0$ and the anisotropy parameter  $\beta(t)$  tends, asymptotically, to greater constant values, when one increases the value of  $\dot{\beta}_0$ . We present, respectively, in Figures 18 and 19 examples of these behaviors. In Table 11, one can see the values of  $t_s$  and a(t),  $\beta(t)$ ,  $\dot{a}(t)$ ,  $\dot{\beta}(t)$  at  $t = t_s$ , just before reaching the singularity, for the values of  $\dot{\beta}_0$  shown in Figures 18 and 19. From that Table, it is clear that  $\beta(t)$  tends, asymptotically, to a constant value, because its time derivative tends, asymptotically, to zero. In this case, we let  $\dot{a}_0$  vary freely and determined its values using the first order, ordinary differential equation (18), for the initial conditions. The values of the other initial conditions are as given in Eq. (29).

## 4 Conclusions

In the present work, we studied the dynamical evolution of an homogeneous and anisotropic KS cosmological model, considering general relativity as the

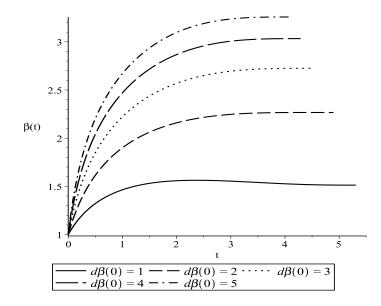


Figure 19:  $\beta(t)$  as a function of t for different values of  $\dot{\beta}_0$  with w = -2,  $C_r = C_d = 1$  and  $C_p = 0.01$ 

Table 11: Values of  $\beta(t)$ ,  $\dot{\beta}(t)$ , a(t) and  $\dot{a}(t)$  at  $t = t_s$ , for  $C_r = C_d = 1$ ,  $C_p = 0.01$ , w = -2 and different values of  $\dot{\beta}_0$ .

$\dot{\beta}_0$	$t_s$	$\beta(t_s)$	$\dot{\beta}(t_s) \times 10^{-14}$	$a(t_s)$	$\dot{a}(t_s) \times 10^{12}$
1.0	5.3281792	1.51238420873302	9.53849637867111	515855.950529562	16.1051818520860
2.0	4.9028128	2.26631291462971	5.40273034724179	667353.915342209	37.0161974672880
3.0	4.5628473	2.72500139914146	2.04926752114798	1189030.53897112	175.907851098471
4.0	4.2914049	3.03296489052531	20.9437719271073	236098.831823163	3.33790542900046
5.0	4.0705723	3.25739822988567	8.14521315626682	422511.134085790	15.1252454938635

gravitational theory, such that there are three different perfect fluids in the matter sector. They are radiation, dust and phantom fluid. Our main motivation was verifying if the present model tends to an homogeneous and isotropic FRW model, during its evolution. Also, we wanted to establish how the parameters and initial conditions of the model, quantitatively, influence the isotropization of the present model. In order to simplify our task, we used the Misner parametrization of the KS metric. In terms of that parametrization the KS metric has two metric functions: the scale factor a(t) and  $\beta(t)$ , which measures the spatial anisotropy of the model. In terms of those metric functions, the isotropization takes place if  $\beta(t)$  tends to zero

or a constant value, for a given, finite or infinity, value of time. Initially, we obtained the Hamiltonian of the model. Then, from that Hamiltonian, we computed the three, independent, Einstein's equations. Before we solved them, we identified the two different types of solutions, drawing some phase portraits of the model. The first type of solution is expansive and after some time the isotropization, of the model, takes place. The second type of solution is not expansive. There, after an initial period of expansion a(t) and  $\beta(t)$ reach their maximum values and, finally, they contract to their initial values. In the second type of solution, we do not have isotropization of the model. After that qualitative study of the solutions, we started solving, numerically, a system formed by two second order, ordinary, differential equations. They were obtained from the Einstein's equations. We restricted our attention to the study of the expansive solutions. We investigated, in details, how the phantom fluid parameter w, the energy density parameters of the fluids  $C_r$ ,  $C_d, C_p$  and the initial conditions  $a_0, \beta_0, \dot{a}_0, \dot{\beta}_0$ , modify the evolution of a(t)and  $\beta(t)$ .

As the initial result of our investigations, we determined that, for all solutions of the expansive type, a(t) starts to expand from a small finite value and after a finite time interval it reaches an infinite value giving rise to a *Biq Rip* singularity. If we want that the present model describes our Universe, that period of rapid accelerated expansion, which, we believe, took place when the Universe was very young, must had finished before the development of the Biq Rip singularity. It means that, after the Universe had expanded, in an accelerated rate, for some time and had developed an high level of isotropy, it started to expand in a slower rate and did not form the *Big Rip* singularity. Then, after another period of time, it started to expand in the present way. We, also, determined that  $\beta(t)$  starts to expand from a small finite value and then it goes, asymptotically, to a constant, when the universe goes to the Big Rip singularity. The fact that,  $\beta(t)$  goes, asymptotically, to a constant is very important, because it guarantees that the solution is asymptotically isotropic. More precisely, the behavior of  $\beta(t)$  means that the KS metric (2), goes, asymptotically, to a FRW metric, where a(t) plays the role of a scale factor. We determined that  $\beta(t)$  goes to a constant by computing the value of its time derivative  $(\beta(t))$ , for different moments during its evolution. We observed that  $\beta(t)$  decreases for increasing values of the time coordinate t, such that in the last moment before the universe reaches the Big Rip singularity  $(t_s)$ , that quantity is very small. Finally, from our investigations of the expansive solutions, we concluded that: (i) a(t) expands more rapidly for greater values of  $C_p$  and all the initial conditions; (ii) a(t) expands more rapidly for smaller values of w; (iii) a(t) expands more rapidly or slowly, depending upon certain conditions, for greater values of  $C_r$  or  $C_d$ ; (iv)  $\beta(t)$  tends, asymptotically, to greater constant values, when one increases the values of w,  $\beta_0$ ,  $\dot{a}_0$ ,  $\dot{\beta}_0$ ; (v)  $\beta(t)$  tends, asymptotically, to smaller constant values, when one increases the values, when one increases the values of  $C_r$ ,  $C_d$ ,  $C_p$ ,  $a_0$ . Based on our results, we can speculate that the expansive solution may represent an initial, anisotropic, stage of our Universe, that later, due to the expansion, became isotropic.

Acknowledgments. D. L. Canedo thanks Coordenação de Aperfeiçoamento de Pessoal de Nível Superior (CAPES) and Universidade Federal de Juiz de Fora (UFJF) for his scholarships. G. A. Monerat thanks FAPERJ for financial support (Proc. E-26/010.101230/2018).

## References

- [1] C. W. Misner, K. S. Thorne and J. A. Wheeler, *Gravitation*, (W. H. Freeman and Company, New York, 1973).
- [2] R. D'Inverno, Introducing Einstein's Relativity, (Oxford University Press, Oxford, 1998).
- [3] A. R. Liddle, An Introduction to Modern Cosmology, (Wiley & Sons, Chichester, 2015).
- [4] A. R. Liddle and D. H. Lyth, *Cosmological Inflation and Large-Scale Structure*, (Cambridge University Press, Cambridge, 2000).
- [5] See for instance: C. W. Misner, Astrophys. J. **151**, p. 431 (1968).
- [6] R. Kantowski and R. K. Sachs, J. Math. Phys. 7, p. 443 (1966).
- [7] D. Lorenz, J. Phys. A: Math. Gen. 16, pp. 575-584 (1983).
- [8] E. Weber, J. Math. Phys. **25**, p. 3279 (1984).
- [9] E. Weber, J. Math. Phys. **26**, p. 1308 (1985).
- [10] Ø. Grøn, J. Math. Phys. 27, p. 1490 (1986).

- [11] Ø. Grøn and E. Eriksen, Phys. Lett. A **121**, p. 217 (1987).
- [12] A. B. Burd and J. D. Barrow, Nucl. Phys. B. **308**, pp. 929-945 (1988).
- [13] L. G. Jensen and P. J. Ruback, Nucl. Phys. B. **325**, pp. 660-686 (1989).
- [14] K. D. Krori, J. Math. Phys. **36**, p. 1347 (1995).
- [15] S. Byland and D. Scialom, Phys. Rev. D 57, p. 6065 (1998).
- [16] X. Z. Li and J. G. Hao, Phys. Rev. D 68, 083512 (2003).
- [17] R. K. Tiwari and U. K. Dwivedi, Astrophys. Space Sci. 318, pp. 249-253 (2008).
- [18] K. S. Adhav, A. S. Bansod, R. P. Wankhade and H. G. Ajmire, Cent. Eur. J. Phys. 9, pp. 919-925 (2011).
- [19] R. Chaubey, Int. J. Astron. and Astrophys. 1, pp. 25-38 (2011).
- [20] K. S. Adhav, Eur. Phys. J. Plus **126**, 103 (2011).
- [21] L. Parisi, N. Radicella and G. Vilasi, Phys. Rev. D **91**, 063533 (2015).
- [22] Z. Keresztes, M. Forsberg, M. Bradley, P. K. S. Dunsby and L. A. Gergely, JCAP 11, 042 (2015).
- [23] T. Singh and A. K. Agrawal, Astrophys. Space Sci. 182, pp. 289-312 (1991).
- [24] J. D. Barrow and M. P. Dabrowski, Phys. Rev. D 55, 630 (1997).
- [25] G. C. Samanta, Int. J. Theor. Phys. **52**, pp. 2647-2656 (2013).
- [26] J. Latta, G. Leon and A. Paliathanasis, JCAP **11**, 051 (2016).
- [27] S. Dutta, M. Lakshmanan, S. Chakraborty, Annals Phys. 393, pp. 254-263 (2018).
- [28] T. Vinutha, V. U. M. Rao, B. Getaneh and M. Mengesha, Astrophys. Space Sci. 363, 188 (2018).
- [29] R. J. van den Hoogen *et al*, JCAP **11**, 017 (2018).

- [30] S. Mishra and S. Chakraborty, Annals Phys. 406, pp. 207-219 (2019).
- [31] M. Cesare, S. S. Seahra and E. Wilson-Ewing, JCAP 07, 018 (2020).
- [32] S. Mohandas, R. J. van den Hoogen, D. Winters and M. Dala, JCAP 08, 021 (2020).
- [33] G. Leon, A. Paliathanasis and N. Dimakis, Eur. Phys. J. C 80, 1149 (2020).
- [34] R. Laflamme and E. P. S. Shellard, Phys. Rev. D 35, 2315 (1987).
- [35] J. J. Halliwell and J. Louko, Phys. Rev. D 42, 3997 (1990).
- [36] H. G. Compeán, O. Obregón and C. Ramírez, Phys. Rev. Lett. 88, 161301 (2002).
- [37] G. D. Barbosa and N. Pinto-Neto, Phys. Rev. D 70, 103512 (2004).
- [38] O. Obregón and J. A. Preciado, Phys. Rev. D 86, 063502 (2012).
- [39] A. G. Riess et al., Astron. J. **116**, 1009 (1998).
- [40] S. Perlmutter et al., Astrophys. J. **517**, 565 (1999).
- [41] C. Misner, *Minisuperspace*, in Magic without magic: John Archibald Wheeler, Ed. J. R. Klauder, (W. H. Freeman and Company, San Francisco, 1972), Eq. (23) p. 449.
- [42] R. R. Caldwell, Phys. Lett. B 545, pp. 23–29 (2002).