# Zhihao Zhao<sup>*a*</sup>, Samuel Cheng<sup>*a*,\*</sup>

<sup>a</sup>Department of Electrical and Computer Engineering, University of Oklahoma, Norman, United states

#### ARTICLE INFO

*Keywords*: Capsule networks Routing procedure Attention Data-dependent

#### ABSTRACT

Capsule networks use routing algorithms to flow information between consecutive layers. In the existing routing procedures, capsules produce predictions (termed votes) for capsules of the next layer. In a nutshell, the next-layer capsule's input is a weighted sum over all the votes it receives. In this paper, we propose non-iterative cluster routing for capsule networks. In the proposed cluster routing, capsules produce vote clusters instead of individual votes for next-layer capsules, and each vote cluster sends its centroid to a next-layer capsule. Generally speaking, the next-layer capsule's input is a weighted sum over the centroid of each vote cluster it receives. The centroid that comes from a cluster with a smaller variance is assigned a larger weight in the weighted sum process. Compared with the state-of-the-art capsule networks, the proposed capsule networks achieve the best accuracy on the Fashion-MNIST and SVHN datasets with fewer parameters, and achieve the best accuracy on the smallNORB and CIFAR-10 datasets with a moderate number of parameters. The proposed capsule networks also produce capsules with disentangled representation and generalize well to images captured at novel viewpoints. The proposed capsule networks also preserve 2D spatial information of an input image in the capsule channels: if the capsule channels are rotated, the object reconstructed from these channels will be rotated by the same transformation. Codes are available at https://github.com/ZHAOZHIHAO/ClusterRouting.

# 1. Introduction

Convolutional neural networks (CNNs) have been very successful in many computer vision tasks, such as image classification (Krizhevsky et al., 2012; He et al., 2016), object detection (Ren et al., 2015; Redmon et al., 2016) and instance segmentation (He et al., 2017). However, they sometimes fail to recognize an object captured from novel viewpoints which are not covered in the training data (Engstrom et al., 2017; Alcorn et al., 2019). One purpose of capsule networks is to overcome this problem (Hinton et al., 2011; Sabour et al., 2017; Hinton et al., 2018). Compared with CNNs, capsule networks have the following two major distinctions. First, the basic unit of capsule networks is a capsule composed of a group of neurons, while the basic unit of CNNs is a single neuron. A capsule thus can potentially represent multiple properties of an object, such as thickness and scale. Second, a data-dependent routing procedure is conducted between two consecutive capsule layers, while the flow of information in conventional CNNs is data-independent.

In the existing routing procedures, capsules produce predictions (termed votes) for the next-layer capsules. The input of a next-layer capsule is formulated as a weighted sum over all the votes it receives. Then its content may be computed from its input by a "squashing" function (Sabour et al., 2017) or by layer normalization (Tsai et al., 2020). Iterative routing procedures alternately update the capsule's content and the weights used for formulating the capsule's input through several iterations (Sabour et al., 2017; Hinton et al., 2018). In contrast, non-iterative routing procedures compute

E-mail addresses: zhihao.zhao@ou.edu(Z.Zhao), samuel.cheng@ou.edu (S.Cheng) \* Corresponding author.

ORCID(s):

the weights and capsule's content with a straight-through process (Ahmed et al., 2019; Choi et al., 2019). By simplifying the iterations to a single forward-pass, non-iterative routing procedures release the computational burden of iterative routing procedures.

We propose non-iterative cluster routing and apply it to capsule networks. In contrast to the existing routing procedures, in the proposed cluster routing, capsules produce vote clusters instead of individual votes for capsules of the next layer. A vote cluster comprises many votes, and each vote may be produced based on a different previous-layer capsule. A cluster's votes close to each other indicate that the same information is extracted from various previous-layer capsules. Thus the vote cluster's variance can be utilized to represent its confidence in the information it encodes. The input of a next-layer capsule is a weighted sum over the centroid of each vote cluster it receives, and the centroid that comes from a cluster with a smaller variance is assigned a larger weight. On several classification datasets, capsule networks with the proposed cluster routing achieve the best accuracy compared to the state-of-the-art capsule networks. Our capsule networks also preserve advantages of the previous types of capsule networks - producing capsules with disentangled representation (Sabour et al., 2017; Choi et al., 2019) and generalizing well to images captured from novel viewpoints (Hinton et al., 2018; Ahmed et al., 2019). We also show that the proposed capsule networks preserve 2D spatial information such as the rotational orientation of an input image through a reconstruction experiment, where we first rotate the capsule channels by a transformation T, then observe if the reconstructed object is rotated by the same transformation T.

We outline the contributions of our work as the following:

This paper is accepted by Elsevier Neural Networks, Volume 143, November 2021.

- A novel non-iterative cluster routing is proposed for capsule networks. In the proposed cluster routing, capsules produce vote clusters instead of individual votes for next-layer capsules. The variance of a vote cluster is utilized to compute its confidence in the information it encodes. While computing a next-layer capsule's content, the vote cluster with smaller variance contributes more than other vote clusters.
- Compared with the state-of-the-art capsule networks, the proposed capsule networks achieve the best accuracy on the fashion-MNIST and SVHN datasets with the fewest parameters. On the smallNORB and CIFAR-10 datasets, the proposed capsule networks achieve the best accuracy with a moderate number of parameters.
- The proposed capsule networks produce capsules with disentangled representation, generalize well to images captured from novel viewpoints, and preserve 2D spatial information of an input image in the capsule channels.

# 2. Related Works

## 2.1. Capsule networks

Capsule networks were first introduced by Hinton et al. (Hinton et al., 2011). More recently, they developed capsule networks with dynamic routing (Sabour et al., 2017) and EM (Expectation-Maximization) routing (Hinton et al., 2018). Capsule networks with dynamic routing yielded disentangled representation of an image; capsule networks with EM routing generalized well to images captured at novel viewpoints. However, these routing methods can be improved from the perspective of computational complexity. Li et al. (Li et al., 2018) approximated the routing procedure with a master branch and an aide branch. Chen et al. (Chen and Crandall, 2018) incorporated the routing procedure into the training process. Zhang et al. (Zhang et al., 2018) improved the routing efficiency by using weighted kernel density estimation. Ahmed et al. (Ahmed et al., 2019) and Choi et al. (Choi et al., 2019) computed the coupling coefficients with a straight-through process. In addition to the works on releasing computational complexity, Ribeiro et al. (Ribeiro et al., 2020) replaced the EM algorithm in EM-routing with Variational Bayes, which improved both the classification accuracy and novel viewpoint generalization. Tsai et al. (Tsai et al., 2020) imposed layer normalization as normalization and replaced the sequential iterative routing with concurrent iterative routing. Wang et al. (Wang and Liu, 2018) interpreted the routing as an optimization problem that minimizes a combination of clustering-like loss and a Kullback-Leibler regularization term.

Capsule networks were combined with other techniques. Lenssen et al. (Lenssen et al., 2018) used group convolutions to boost the equivariance and invariance of capsule networks. Deliege et al. (Deliege et al., 2018) embedded capsules in a Hit-or-Miss layer, which resulted in a hybrid data augmentation process and also detected potentially mislabeled images in the training data. Jaiswal et al. (Jaiswal et al., 2018), Saqur et al. (Saqur and Vivona, 2019) and Upadhyay et al. (Upadhyay and Schrater, 2018) combined capsule networks with generative adversarial networks (Goodfellow et al., 2014) to synthesize images.

Capsule networks were also extended to a wide range of applications. LaLonde and Bagci (LaLonde and Bagci, 2018) extended capsule networks to object segmentation by introducing a deconvolutional capsule network. Durate et al. (Duarte et al., 2018) developed capsule-pooling and applied capsule networks to action segmentation and classification. Zhao et al. (Zhao et al., 2019a) applied capsules to point clouds for 3D shape processing and understanding. Zhou et al. (Zhou et al., 2019) applied capsule networks to visual question answering tasks with an attention mechanism.

## 2.2. Attention mechanism

The routing procedure is close to the attention mechanism of the Transformer (Vaswani et al., 2017), which produces data-dependent attention coefficients that capture the long-range interactions between inputs and outputs. Some capsule networks adopted the attention mechanism. Choi et al. (Choi et al., 2019) and Karim et al. (Ahmed et al., 2019) proposed attention-based routing procedures that compute the coupling coefficients between capsules without recurrence. Xinyi et al. (Xinyi and Chen, 2018) used an attention module in a capsule graph network to focus on critical parts of the graphs.

# 3. Methods

## 3.1. Capsule networks with dynamic routing

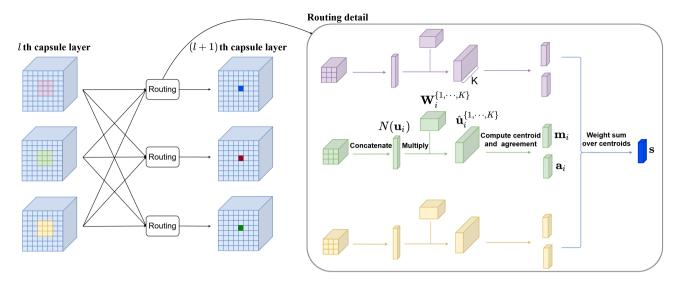
In contrast to a traditional neural network composed of artificial neurons, a capsule network comprises capsules. A capsule comprises a group of neurons that jointly represent an object or an object part. We present the classic dynamic routing capsule networks (Sabour et al., 2017) among various types of capsule networks. In dynamic routing capsule networks, a capsule is represented as a vector, and the capsule vector's length represents how active the capsule is. A capsule  $\mathbf{u}_i \in \mathbb{R}^D$  at the *l*th layer is transformed to make "prediction vectors"  $\hat{\mathbf{u}}_{j|i}$  for capsules of the (l + 1)th layer, by multiplying with weight matrices  $\mathbf{W}_{ij}$ ,

$$\hat{\mathbf{u}}_{j|i} = \mathbf{W}_{ij} \mathbf{u}_i,\tag{1}$$

where *i* and *j* are the indices of capsules of the *l*th and (l+1) layer. A "prediction vector" is also named a vote for the next-layer capsules. The input  $\mathbf{s}_j$  to a next-layer capsule is a weighted sum over all votes it receives, as in Eq 2. The capsule vector  $\mathbf{v}_j$  of a next-layer capsule is "squashed" from its input such that the capsule vector's length is between zero and one, as in Eq 3. The dynamic routing iteratively updates the weights  $c_{ij}$ , the weighted sum  $\mathbf{s}_j$  and the next-layer's capsule vector  $\mathbf{v}_j$  by the following equations,

$$\mathbf{s}_{j}^{(t)} = \sum c_{ij}^{(t)} \hat{\mathbf{u}}_{j|i},\tag{2}$$

#### Accepted by Neural Networks



**Figure 1:** Illustration of the proposed cluster routing. The left of the figure shows the routing connections between capsules of the *l*th and (l+1)th layer; the right of the figure shows the routing detail. In the box on the right,  $3 \times 3$  capsules of the *l*th layer's *i*th channel are first concatenated into a large capsule  $N(\mathbf{u}_i)$ , then multiplied with each weight matrix of a weight cluster  $\mathbf{W}_i^{\{1,\ldots,K\}}$  to produce a vote cluster  $\mathbf{v}_i^{\{1,\ldots,K\}}$ . Each vote cluster sends its centroid  $\mathbf{m}_i$  and agreement vector  $\mathbf{a}_i$  to a next-layer capsule of the (l+1)th layer. The agreement vector is computed based on the variance of the *K* votes, and is utilized to represent the vote cluster's confidence in its centroid. A capsule of the (l+1)th layer gets input as a weighted sum over the centroids it receives, and larger weights are assigned to the centroid with larger corresponding agreement vector. The content of the (l+1)th layer's capsules are computed from their inputs by layer normalization, which is not shown in the figure for the purpose of clarity.

$$\mathbf{v}_{j}^{(t)} = \frac{\|\mathbf{s}_{j}^{(t)}\|}{1 + \|\mathbf{s}_{j}^{(t)}\|} \cdot \frac{\mathbf{s}_{j}^{(t)}}{\|\mathbf{s}_{j}^{(t)}\|},$$
(3)

and

$$c_{ij}^{(t+1)} = \frac{\exp(b_{ij} + \sum_{r=1}^{t} \mathbf{v}_{j}^{(r)} \cdot \hat{\mathbf{u}}_{j|i})}{\sum_{k} \exp(b_{ik} + \sum_{r=1}^{t} \mathbf{v}_{k}^{(r)} \cdot \hat{\mathbf{u}}_{k|i})}, \qquad (4)$$

where *t* is the index of iteration, and  $b_{ik}$  is the log prior probability.

#### 3.2. The proposed cluster routing

In contrast to the dynamic routing, the proposed cluster routing utilizes vote clusters instead of individual votes. A capsule  $\mathbf{u}_i \in \mathbb{R}^D$  at the *l*th layer is multiplied with each weight matrix of a weight cluster  $\mathbf{W}_i^{\{1,\dots,K\}}$ , resulting in a vote cluster  $\hat{\mathbf{u}}_i^{\{1,\dots,K\}}$  for a capsule at the (l + 1)th layer. To reduce clutter in the notation, from now on we omit the index *j* for the next-layer capsules without introducing confusion. Then, for a cluster of weights  $\mathbf{W}_i^{\{1,\dots,K\}}$ , for  $k \in \{1,\dots,K\}$ , Eq 1 becomes

$$\hat{\mathbf{u}}_i^k = \mathbf{W}_i^k \mathbf{u}_i. \tag{5}$$

Each weight matrix  $\mathbf{W}_{i}^{k}$  in a weight cluster may attend to a specific and distinct location of the capsule vector  $\mathbf{u}_{i}$ . It is supposed that after the training stage, if all vector locations represent the same object (or object part), each weight matrix will produce the same vote; if one vector location does

not represent the same object as other vector locations, one or more votes will be different from others. Thus the agreement among these votes indicates if the capsule vector correctly represents a certain object.

Furthermore, we can replace  $\mathbf{u}_i$  in Eq 5 by its neighborhood to increase the receptive field of each vote. In practice, we fix with the  $3 \times 3$  neighborhood throughout this work and so we replace  $\mathbf{u}_i$  by the concatenation  $N(\mathbf{u}_i) \in \mathbb{R}^{9D}$  of its neighborhood. Then the *k*-th vote in the cluster is produced as follows,

$$\hat{\mathbf{u}}_i^k = \mathbf{W}_i^k N(\mathbf{u}_i). \tag{6}$$

A vote cluster,  $\hat{\mathbf{u}}_{i}^{\{1,\dots,K\}}$ , sends its centroid  $\mathbf{m}_{i} = \frac{1}{K} \sum_{k=1}^{K} \hat{\mathbf{u}}_{i}^{k}$ and an agreement vector  $\mathbf{a}_{i}$  to the next-layer capsule. The agreement vector  $\mathbf{a}_{i}$  is computed by applying the negative log to the votes' standard deviation as follows,

$$\mathbf{a}_{i} = -\log\left(\sqrt{\frac{1}{K}\sum_{k=1}^{K} (\hat{\mathbf{u}}_{i}^{k} - \mathbf{m}_{i}^{k}) \circ (\hat{\mathbf{u}}_{i}^{k} - \mathbf{m}_{i}^{k})}\right), \quad (7)$$

where  $\circ$  is the Hadamard (element-wise) product. Each of the *C* capsule channels in the *l*th layer produces a vote cluster for the next-layer capsule. Centroids of these vote clusters are weighted summed as follows,

$$\mathbf{s} = \sum_{i=1}^{C} \mathbf{c}_i \circ \mathbf{m}_i,\tag{8}$$

where  $\mathbf{c}_i = \exp(\mathbf{a}_i) \oslash \sum_{j=1}^{C} \exp(\mathbf{a}_j)$  and  $\oslash$  is the Hadamard division. We apply layer normalization (Ba et al., 2016) on

Con	nparison on different typ	es of capsule networks.		
	Dynamic Routing (Sabour et al., 2017)	EM routing (Hinton et al., 2018)	Inverted dot- product attention routing (Tsai et al., 2020)	The proposed cluster routing
Routing	sequential iterative	sequential iterative	concurrent iterative	non-iterative
Poses Activations	vector n/a (norm of poses)	matrix determined by EM	matrix n/a	vector n/a
Non-linearity Normalization	Squash function n/a	n/a n/a	n/a Layer Normalization	n/a Layer Normalization
Loss Function	Margin loss	Spread loss	Cross Entropy	Cross Entropy

 Table 1

 Comparison on different types of capsule networks.

the weighted sum **s**, resulting in a capsule vector of the next layer as in (Tsai et al., 2020).

Notice that the matrix product in Eq 6 can be implemented by D "conv" filters in popular deep learning libraries such as Tensorflow (Abadi et al., 2016) and PyTorch (Paszke et al., 2017). This is also used in Choi et al.'s work (Choi et al., 2019), where the authors name it as convolutional transform. This decreases the difficulty to program a capsule network with the proposed routing, and also accelerates the running speed because the "conv" operation in Tensorflow and Pytorch is highly optimized.

## 3.3. Comparisons with related works

Although our weight matrix is implemented using convolutional filters, the proposed capsule networks achieve nonlinearity by the proposed cluster routing instead of the ReLU activation as in CNNs. Table 1 lists the differences among different types of capsule networks.

The proposed cluster routing may remind the readers of the group normalization (Wu and He, 2018) which also utilizes the mean and standard deviation of a group. Group normalization divides the output channels of a convolutional layer into several groups, and normalizes each group with the group's mean and standard deviation, which is similar to other normalization techniques such as batch normalization (Ioffe and Szegedy, 2015), instance normalization (Ulyanov et al., 2016) and layer normalization (Ba et al., 2016). However, in contrast to the proposed cluster routing, the group normalization does not qualify as a routing algorithm, because it has no process similar to the following routing process: i) compute the data-dependent routing weights based on the agreement between votes; ii) compute the input of next-layer capsules as a weighted sum over the votes, where the routing weight are data-dependent.

# 4. Experiments

We evaluate the proposed capsule networks on the following tasks: classification, disentangled representation, generalization to images captured at novel viewpoints, and reconstruction from affine-transformed channels. We also visualize the routing weights  $c_i$ , verifying that they are datadependent as they should be.

# 4.1. Classification

Network architectures The proposed capsule networks' capacity is related to two hyperparameters, the number of a capsule vector's dimensions, D, and the number of a weight cluster's weight matrices, K. We design four variants of the proposed capsule networks by varying D and K while fixing the number of layers as five and the number of channels at each layer as four. The four variants are named M-variant1-4 as in Table 2. During the experiments, we find that the proposed capsule networks also work well even if we use only one capsule channel at each layer. When using a single channel, we apply N weight clusters on capsules of this single channel which produces N vote clusters for a next-layer capsule. We also design four variants with a single channel at each layer, named S-variant1-4 as in Table 2.

Every *M*-variant and *S*-variant has 5 capsule layers, with a stride of 2 at the second and fourth layers. Each variant is trained for 300 epochs using cross-entropy loss with stochastic gradient descent. The initial learning rate is 0.1 with step decay at every 100 epochs, and the decay rate is 0.1. A batch size of 64 is used.

**Datasets and data augmentation** For each dataset, the hyperparameters for data augmentation are tuned by a validation set containing one-fifth of the training images. The models are then retrained with the full training set before testing. During the training stage, we add brightness and contrast jitter to an image to perturb its brightness and contrast. For a pixel at position x, its value f(x) can be perturbed by  $g(x) = \alpha f(x) + \beta$ , where  $\alpha$  and  $\beta$  control contrast and brightness, respectively. In this context, adding random brightness and contrast with a factor of 0.2 to an image means that  $\alpha$  is in the range [0.8, 1.2] and  $\beta$  is in the range  $[-0.2\frac{1}{N_x}\sum_x f(x), 0.2\frac{1}{N_x}\sum_x f(x)]$ , where  $N_x$  is the total number of pixels and  $\frac{1}{N_x}\sum_x f(x)$  is the mean value of all pixels.

smallNORB (LeCun et al., 2004) comprises 5 classes of  $96 \times 96$  stereo images. The training and test sets both have 24,300 images. Following the steps in (Hinton et al., 2018), we downsample each image to  $48 \times 48$  pixels and normalize

#### Accepted by Neural Networks

denotes ensemble	e size.								
Method	smallNORB		Fashion-MNIST		SVH	N	CIFAR-10		
Method	Error (%)	Param	Error (%)	Param	Error (%)	Param	Error (%)	Param	
Inverted dot-product attention routing (Tsai et al., 2020)	-	-	-	-	-	-	14.83	560K	
Attention Routing (Choi et al., 2019)	-	-	-	-	-	-	11.39	9.6M	
STAR-CAPS (Ahmed et al., 2019)	-	-	-	-	-	-	8.77	≃318K	
HitNet (Deliège et al., 2019)	-	-	7.7	≃8.2M	5.5	≃8.2M	26.7	≃8.2M	
DCNet (Phaye et al., 2018)	5.57	11.8M	5.36	11.8M	4.42	11.8M	17.37	11.8M	
MS-Caps (Xiang et al., 2018)	-	-	7.3	10.8M	-	-	24.3	11.2M	
Dynamic (Sabour et al., 2017)	2.7	8.2M	-	-	4.3	$\simeq 1.8 M$	10.6	8.2M (7)	
Nair et al. (Nair et al., 2018)	-	-	10.2	8.2M	8.94	8.2M	32.47	8.2M	
FRMS (Zhang et al., 2018)	2.6	1.2M	6.0	1.2M	-	-	15.6	1.2M	
MaxMin (Zhao et al., 2019b)	-	-	7.93	≃8.2M	-	-	24.08	≃8.2M	
KernelCaps (Killian et al., 2019)	-	-	-	-	8.6	≃8.2M	22.3	≃8.2M	
FREM (Zhang et al., 2018)	2.2	1.2M	6.2	1.2M	-	-	14.3	1.2M	
EM-Routing (Hinton et al., 2018)	1.8	310K	-	-	-	-	11.9	≃460K	
VB-Routing (Ribeiro et al., 2020)	1.6	169K	5.2	172K	3.9	323K	11.2	≃323k	
Baseline CNN	3.76	3.30M	5.21	3.38M	3.30	3.38M	7.90	3.38M	
S-variant1 (N4K4D13)	2.80±0.20	150K	5.19 <u>+</u> 0.15	152K	3.89 <u>+</u> 0.10	156K	13.33±0.78	156K	
S-variant2 (N4K4D16)	2.58±0.32	217K	5.07±0.13	215K	3.77±0.11	219K	11.58±0.36	219K	
S-variant3 (N8K8D16)	$1.93 \pm 0.22$	672K	4.79±0.13	686K	3.47±0.07	686K	8.58±0.15	686K	
<i>S-variant4</i> (N8K8D32)	1.57±0.13	2.53M	$4.68 \pm 0.01$	2.51M	<b>3.37</b> ±0.03	2.55M	7.37±0.06	2.55M	
M-variant1 (C4K5D6)	2.98±0.24	150K	$5.17 \pm 0.07$	146K	3.94 <u>+</u> 0.07	154K	$12.16 \pm 0.30$	154K	
M-variant2 (C4K5D8)	$3.09 \pm 0.19$	246K	5.02±0.04	240K	$3.63 \pm 0.11$	252K	$11.11 \pm 0.09$	252K	
M-variant3 (C4K8D16)	$1.92 \pm 0.12$	1.32M	4.84 <u>±</u> 0.07	1.30M	$3.56 \pm 0.07$	1.34M	8.55±0.12	1.34M	
M-variant4 (C4K8D24)	$1.95 \pm 0.12$	2.87M	<b>4.64</b> ±0.03	2.84M	3.48 <u>+</u> 0.14	2.89M	$7.89 \pm 0.11$	2.89M	

Table 2 Test error rate comparisons with capsule networks literature and the baseline CNN.  $(\cdot)$  denotes ensemble size.

it to zero mean and unit variance. During training, we add random brightness and contrast with a factor of 0.2, pad to  $56 \times 56$ , randomly shift with a factor of 0.2, and randomly cropped to  $32 \times 32$ . At test time, we take the center  $32 \times 32$ crop.

Fashion-MNIST (Xiao et al., 2017) comprises 10 classes of  $28 \times 28$  clothing items. The training and test sets have 60,000 and 10,000 images, respectively. During training, we add random brightness and contrast with a factor of 0.2, pad to  $36 \times 36$ , take random  $32 \times 32$  crop, and apply random horizontal flips with probability 0.5. At test time, we pad the images to  $32 \times 32$ .

SVHN (Netzer et al., 2011) comprises 10 digit classes of  $32 \times 32$  real-world house numbers. We trained on the core training set only, consisting of 73,257 images, and tested on the 26,032 images of the test set. During training, we add random brightness and contrast with a factor of 0.2, pad to  $40 \times 40$ , and take random  $32 \times 32$  crop.

CIFAR-10 (Krizhevsky et al., 2009) comprises 10 classes of  $32 \times 32$  real-world images. The training and test sets have 50,000 and 10,000 images, respectively. During training, we add random brightness and contrast with a factor of 0.2, pad to 40 × 40, take random  $32 \times 32$  crop, and apply random horizontal flips with probability 0.5.

ImageNet (Deng et al., 2009) comprises 1000 classes of real-world images. The training and validation sets have 1,281,167 and 100,000 images, respectively. During training, we resize each image to  $256 \times 256$  pixels, take random  $224 \times 224$  crop and apply random horizontal flips with probability 0.5. During validation, we take the center  $224 \times 224$ crop. Following the previous Ahmed et al.'s work (Ahmed et al., 2019), the test set is not used.

Accuracy comparisons with the state-of-the-arts The comparisons between the state-of-the-art capsule networks and the proposed M-variants and S-variants are listed in Table 2. On the Fashion-MNIST and SVHN datasets, the proposed capsule networks achieve better accuracy than other types of capsule networks with fewer parameters: i) on Fashion-MNIST, M-variant1 achieves an error rate of 5.17% with 146K parameters, and S-variant1 achieves an error rate of 5.19% with 152K parameters; ii) on SVHN, M-variant2 achieves an error rate of 3.63% with 252K parameters, and S-variant2 achieves an error rate of 3.77% with 219K parameters. For the smallNORB dataset, S-variant4 achieves the best error rate of 1.57% with a moderate size 2.53M. For the CIFAR-10 dataset, S-variant4 achieves the best error rate of 7.37% with a moderate size 2.55M; M-variant4 achieves an error rate of 7.89% with a moderate size 2.89M.

**Classification accuracy on ImageNet** For the ImageNet dataset, we design a capsule network variant based on the *M*-variant4. Similar to the STAR-CAPS variant designed for ImageNet in (Ahmed et al., 2019), this variant starts with a  $7 \times 7$  convolutional layer that outputs 64 channels, followed by a single bottleneck residual block with 256 output channels. Then the *M*-variant4 is added after the residual block. The Top-1 validation accuracy on ImageNet is 63.87% and the Top-5 accuracy is 88.98%, which outperforms the accuracy of 60.07% and 85.66% produced by the STAR-CAPS network (Ahmed et al., 2019).

Accuracy comparisons with the baseline CNN We compare the variants *M*-variant4 and *S*-variant4 with a baseline CNN. The baseline CNN is designed as the following:

### Table 3

Analysis of the hyperparameters K and D on the *M*-variants using the CIFAR-10 dataset. Test error rate and the number of parameters are listed for each setting.

	D=6	D=8	D=16	D=24
K=5	12.16%	11.11%	9.06%	8.06%
	154K	252K	872K	1.86M
K=8	11.29%	10.24%	8.55%	7.89%
	226K	375K	1.34M	2.89M

#### Table 4

Ablation study on the proposed capsule network *M*-variants, where each variant's name is abbreviated, e.g., *M*-v1. We study the network's classification accuracy when the routing weights  $c_i$  are data-dependent or data-independent. The CIFAR-10 dataset is used.

Data-dependent routing	M-v1	M-v2	M-v3	M-v4
Yes	12.16	11.11	8.55	7.89
No	35.48	33.97	33.48	32.96

5 ReLU convolutional layers, layer normalization after the ReLU activation, 256 filters at each layer and 3.38M parameters in total. As shown in Table 2, the baseline CNN has more parameters, and achieves an higher error rate compared to either of the *M*-variant4 and *S*-variant4 networks.

**Experiments on hyperparameters** For the *M*-variants, we analyze the impact of the hyperparameters K and D, while fixing the number of channels at each layer as four. As shown in Table 3, there is a clear trend that both larger D and larger K lead to higher accuracy on the CIFAR-10 dataset.

**Ablation study** In the ablation experiment, we train the models from scratch with a constant routing weight  $c_i = \frac{1}{C}$ , which means the weight becomes data-independent. As shown in Table 4, after removing the data-dependence, the proposed capsule networks' performance drop significantly, which demonstrates the data-dependence is crucial.

# 4.2. Generalization to novel viewpoints

We validate the proposed capsule networks' generalization ability to images captured at novel viewpoints using the smallNORB dataset. Following the experiments in (Hinton et al., 2018), we train the proposed capsule networks on onethird of the training data containing azimuths of (300, 320, 340, 0, 20, 40) and test on the test data containing azimuths from 60 to 280; for elevation viewpoints, we train on the 3 smaller and test on the 6 larger elevations. The validation set consists of images captured at the same viewpoints as in training. For the networks to be compared, we measure their classification accuracy on images captured at novel viewpoints (test set) after matching their classification accuracy on familiar viewpoints (validation set). The following networks are compared in Table 5: the baseline CNN model as in (Hinton et al., 2018), EM-routing capsule networks (Hinton et al., 2018), STAR-CAPS networks (Ahmed et al., 2019), and capsule networks with the proposed cluster routing. The proposed capsule networks achieve the best accuracy of 86.9% on novel azimuth viewpoints. On novel elevation viewpoints, the proposed capsule networks achieve an accuracy of 86.6%, which is slightly lower than the EMrouting capsule networks while outperforming the baseline CNN.

# 4.3. Disentangled representation

Capsule networks with dynamic routing (Sabour et al., 2017) and capsule networks with attention routing (Choi et al., 2019) produce capsules with disentangled representation each dimension of a last-layer capsule represents a digit's property, such as thickness, skew, and width. The proposed capsule networks also produce capsules with disentangled representation. Based on *M-variant2*, we change the number of last-layer capsules to 10, such that each last-layer capsule represents a class of the MNIST dataset. For an input image, we mask out all capsule vectors of the last layer except the one representing the input image's class. This capsule vector is input to a decoder that reconstructs the input image. The decoder has the same architecture as in (Sabour et al., 2017), which consists of 3 fully connected layers with 512, 1024, and 784 (784 is the total number of pixels of an MNIST image) neurons, respectively. As shown in Figure 2, the proposed capsule networks produce capsules with disentangled representation.

# 4.4. Reconstruction from affine-transformed channels

We design a 3-layer capsule network for this task, where the second layer has a stride of 2. The output channels of the last layer are input into a reconstruction network. The reconstruction network consists of one upsample layer and two convolutional layers with ReLU and Sigmoid activation. The Sigmoid convolutional layer outputs the reconstructed image in the range [0, 1]. We transform the last layer's output channels by a transformation T and observe the image reconstructed from the transformed channels. Ideally, the reconstructed image shall look like the input image transformed by the transformation T. The layer normalization is not used due to the simplicity of the MNIST dataset. The network is trained to perform both classification and reconstruction tasks.


The baseline CNN for this task has a similar architecture to the 3-layer capsule network. Table 7 lists the architecture of the two networks in detail. A capsule network with dynamic routing (Sabour et al., 2017) (8.2M parameters) is also compared. For the dynamic routing network, we: i) transform the output channels of the second last capsule layer because each channel of the last layer contains only one capsule; ii) reconstruct the input image using three fully connected layers as in (Sabour et al., 2017).

We show randomly picked reconstructed images in Figure 3. A similar pattern for the baseline CNN was observed for about every 4 out of 5 test images, and similar patterns for the dynamic routing and cluster routing capsule networks

#### Table 5

A comparison of the smallNORB test error rate on images captured at novel viewpoints when all models are matched on error rate for familiar viewpoints. We use the same baseline CNN as in Hinton et al.'s work (Hinton et al., 2018).

		Az	imuth (%)		Elev	vation (%)		
Model	CNN	EM	STAR-CAPS	Ours	CNN	EM	STAR-CAPS	Ours
#Params	4.2M	316K	318K	246K	4.2M	316K	-	246K
Familiar	96.3	96.3	96.3	96.3	95.7	95.7	-	95.7
Novel	80.0	86.5	86.3	86.9	82.2	87.7	-	86.6



(a) Attention routing

(b) Dynamic routing

(c) Proposed cluster routing

**Figure 2:** Dimension perturbations on capsules produced by capsule networks with attention routing (Choi et al., 2019) (left), dynamic routing (Sabour et al., 2017) (middle), and the proposed clustering routing (right), respectively. Each row shows the reconstructed images when one dimension of the capsule representing the input digit is tweaked by intervals of 0.05 in the range [-0.25, 0.25]. All three capsule networks produce capsules with disentangled representation – each dimension of a certain capsule represents a digit's property, such as thickness, skew, and width.

were observed for every test image. As shown in Figure 3, the dynamic routing capsule network seems to be always trying to reconstruct the original image. It produces low-quality reconstructions for large rotations (rotation with a degree from 90° to 270°), translations, and flips. The baseline CNN produces fine reconstructions for vertical flips, translations, scaling with a factor larger than 1, and gentle rotations  $0^{\circ}$ ,  $45^{\circ}$ ,  $315^{\circ}$  (- $45^{\circ}$ ), but fails on large rotations and horizontal flip. The proposed capsule network produces fine reconstructions for almost all transformations except scaling with a factor less than 1. In short, the proposed capsule networks succeed in more transformation cases than the baseline CNN and the dynamic routing capsule network.

The quantitative evaluation of reconstructed images is shown in Table 6, using the mean square error (MSE). Capsule networks with the proposed cluster routing result in the lowest average MSE over the evaluated transformations.

## 4.5. Analysis of routing weights

A data-dependent routing means that the routing weights  $c_i$  are dependent on the input image's visual content, unlike the weights matrices that are the same for any input. However, the reader may come up with a degenerate case where the proposed cluster routing may produce data-independent routing weights: suppose the weight matrices of a weight cluster are identical or very close to each other, the votes produced by this weight cluster will be identical or very close; then the routing weight for this vote cluster's centroid will always be almost 1, regardless of the input image's visual content. To examine if this degeneration happens, we visu-

alize the routing weights.

We decide the stride and padding at each capsule layer such that each channel of the last layer contains only one capsule, then visualize routing weights for the last-layer capsules. Figure 4 shows the routing weights for the four vote clusters that a last-layer capsule receives. It can be seen from Figure 4 that the proposed capsule networks produce routing weights of the same distribution for images from the same class, but routing weights of different distributions for images from different classes. This demonstrates that the degenerate case does not happen — the proposed capsule networks use data-dependent routing weights.

## 5. Conclusion

We propose a non-iterative cluster routing algorithm for capsule networks. The proposed cluster routing adopts vote clusters instead of individual votes, and the variance of a vote cluster is used to compute its confidence in the information it encodes. A capsule vector is computed from the vote clusters it receives, where the vote cluster with larger confidence contributes more than other vote clusters. The experiments show that capsule networks with the proposed cluster routing achieve competitive performance on tasks including classification, disentangled representation, generalization to images obtained from novel viewpoints, and reconstructing images from affine-transformed channels. In the future, it will be interesting to explore whether some of the vote clusters can be pruned without affecting the performance.

Accepted by Neural Networks

	/	/	1	1	1	1	1	1	/	/	1	/	/	1	1	/	/	/	/
amic ng	4	4	4	4	¥	ų	4	4	4	4	4	4	4	7	4	4	4	4	4
Dynamic routing	7	7	7	7	7	er.	$G_{l}^{*}$	3	7	7	1	7	7	1	7	7	7	7	7
	/	/	1	1		0	Ċ.	•~ ·	/	4	\	/	/	1	1	1	1	/	
line	4	4	$\boldsymbol{\lambda}$	1	ς,	÷	X	ч.	۶	4	4	4	4	4	1	4	4	4	4
Baseline CNN	7	7	2	3	Ł	¥.	4	3	?	L.	5	7	2	2	7	-2	7	7	っ
75	/	/	\	/	/	/	\	/	/	1	/	/	/	[	:	1	1	/	1
Proposed	4	4	X	ħ	1	+	$\mathcal{K}$	Ч	8	ł	4	4	4	4	•	4	4	4	4
Pro	7	7	Y	K	Ł	Ł	$\mathbf{v}$	7	7	Lr	L.	7	7	2	ĩ	2	7	7	7

**Figure 3:** Reconstructed images from capsule channels output by the dynamic routing capsule network (Sabour et al., 2017) and the proposed capsule network, and reconstructed images from convolutional channels output by the baseline CNN. The first column shows groundtruth. The other columns show reconstructions from capsule channels (or convolutional channels) applied with the following affine transformations: 2-9 col: rotation with 0, 45, 90, ..., 315 degrees; 10-11 col: horizontal and vertical flip; 12-14 col: shifting 1, 2, 4 pixels; 15-19 col: scaling by a factor of 0.5, 0.75, 1.2, 1.5, 2.

#### Table 6

Evaluation of reconstructed images using the mean square error. The lower number denotes better performance. We evaluate various kinds of affine transformations, including rotations ( $R-0^\circ$ ,  $R-45^\circ$ , ...,  $R-315^\circ$ ), horizontal and vertical flip (H-flip and V-flip), shifting 1, 2, 4 pixels (Shift-1, Shift-2, and Shift-4), and scaling by a factor of 0.5, 0.75, 1.2, 1.5, 2 (Scale-0.5, Scale-0.75, Scale-1.2, Scale-1.5, and Scale-2).

Method	R-0° V-flip	R-45° Shift-1	R-90° Shift-2	R-135° Shift-4	R-180° Scale-0.5	R-225° Scale-0.75	R-270° Scale-1.2	R-315° Scale-1.5	H-flip Scale-2	Average
Dynamic routing	0.0176 0.0931	0.0824 0.0488	0.1186 0.0742	0.1025 0.0912	0.1012 0.0896	0.0996 0.0886	0.1197 0.0729	0.0865 0.1712	0.0830 0.2714	0.1007
Baseline CNN	0.0025 0.0176	0.0060 0.0632	0.0234 0.1297	0.0310 0.1337	0.0431 0.0238	0.0286 0.0645	0.0223 0.0308	0.0070 0.1096	0.0238 0.0264	0.0437
Proposed	0.0033 0.0051	0.0047 0.0616	0.0078 0.1279	0.0077 0.1332	0.0092 0.0221	0.0089 0.0633	0.0090 0.0329	0.0053 0.1056	0.0105 0.0275	0.0359

#### Table 7


Parameters of a proposed capsule network and a baseline CNN used for reconstructing images from affine-transformed channels. Each filter of the baseline CNN is of size  $3 \times 3$ .

	Baseline CNN	Capsule network (C4K4D32)
First layer	960 (96 filters)	5,120
Second layer	83,040 (96 filters)	18,944
Third layer	13,840 (16 filters)	18,944
Linear classifier	31,370	31,370
First recons layer	4,640 (32 filters)	4,640
Second recons layer	289 (1 filter)	289
Total	134,139	79,307

# References

Abadi, M., Barham, P., Chen, J., Chen, Z., Davis, A., Dean, J., Devin, M., Ghemawat, S., Irving, G., Isard, M., et al., 2016. Tensorflow: A system for large-scale machine learning, in: 12th {USENIX} symposium on operating systems design and implementation ({OSDI} 16), pp. 265–283.

- Ahmed, K., Torresani, L., Advances, 2019. Star-caps: Capsule networks with straight-through attentive routing, in: in Neural Information Processing Systems, pp. 9101–9110.
- Alcorn, M.A., Li, Q., Gong, Z., Wang, C., Mai, L., Ku, W.S., Nguyen, A., 2019. Strike (with) a pose: Neural networks are easily fooled by strange poses of familiar objects, in: Proceedings of the IEEE Conference on Computer Vision and Pattern Recognition, pp. 4845–4854.
- Ba, J.L., Kiros, J.R., Hinton, G.E., 2016. Layer normalization. arXiv preprint arXiv:1607.06450.
- Chen, Z., Crandall, D., 2018. Generalized capsule networks with trainable routing procedure. arXiv preprint arXiv:1808.08692 .
- Choi, J., Seo, H., Im, S., Kang, M., 2019. Attention routing between capsules, in: Proceedings of the IEEE International Conference on Computer Vision Workshops, pp. 0–0.
- Deliege, A., Cioppa, A., Van Droogenbroeck, M., 2018. Hitnet: a neural network with capsules embedded in a hit-or-miss layer, extended with hybrid data augmentation and ghost capsules. arXiv preprint arXiv:1806.06519.
- Deliège, A., Cioppa, A., Van Droogenbroeck, M., 2019. An effective hit-



**Figure 4:** Visualization of routing weights used for last-layer capsules. Four bars show routing weights for the four vote clusters that a last-layer capsule receives. The left figure shows routing weights for the 8th dimension of the first channel's capsule; the right figure shows routing weights for the 2nd dimension of the second channel's capsule. Each channel of the last layer is designed to contain only a single capsule.

or-miss layer favoring feature interpretation as learned prototypes deformations. arXiv preprint arXiv:1911.05588.

- Deng, J., Dong, W., Socher, R., Li, L.J., Li, K., Fei-Fei, L., 2009. ImageNet: A Large-Scale Hierarchical Image Database, in: CVPR09.
- Duarte, K., Rawat, Y., Shah, M., 2018. Videocapsulenet: A simplified network for action detection, in: Advances in Neural Information Processing Systems, pp. 7610–7619.
- Engstrom, L., Tsipras, D., Schmidt, L., Madry, A., 2017. A rotation and a translation suffice: Fooling cnns with simple transformations. arXiv preprint arXiv:1712.02779 1, 3.
- Goodfellow, I., Pouget-Abadie, J., Mirza, M., Xu, B., Warde-Farley, D., Ozair, S., Courville, A., Bengio, Y., 2014. Generative adversarial nets, in: Advances in neural information processing systems, pp. 2672–2680.
- He, K., Gkioxari, G., Dollár, P., Girshick, R., 2017. Mask r-cnn, in: Proceedings of the IEEE international conference on computer vision, pp. 2961–2969.
- He, K., Zhang, X., Ren, S., Sun, J., 2016. Deep residual learning for image recognition, in: Proceedings of the IEEE conference on computer vision and pattern recognition, pp. 770–778.
- Hinton, G.E., Krizhevsky, A., Wang, S.D., 2011. Transforming autoencoders, in: International conference on artificial neural networks, Springer. pp. 44–51.
- Hinton, G.E., Sabour, S., Frosst, N., 2018. Matrix capsules with em routing, in: International conference on learning representations.
- Ioffe, S., Szegedy, C., 2015. Batch normalization: Accelerating deep network training by reducing internal covariate shift, in: International conference on machine learning, PMLR. pp. 448–456.
- Jaiswal, A., AbdAlmageed, W., Wu, Y., Natarajan, P., 2018. Capsulegan: Generative adversarial capsule network, in: Proceedings of the European Conference on Computer Vision (ECCV), pp. 0–0.
- Killian, T., Goodwin, J., Brown, O., Son, S.H., 2019. Kernelized capsule networks. arXiv preprint arXiv:1906.03164.
- Krizhevsky, A., Hinton, G., et al., 2009. Learning multiple layers of features from tiny images.
- Krizhevsky, A., Sutskever, I., Hinton, G.E., 2012. Imagenet classification with deep convolutional neural networks, in: Advances in neural information processing systems, pp. 1097–1105.
- LaLonde, R., Bagci, U., 2018. Capsules for object segmentation. arXiv preprint arXiv:1804.04241.

- LeCun, Y., Huang, F.J., Bottou, L., 2004. Learning methods for generic object recognition with invariance to pose and lighting, in: Proceedings of the 2004 IEEE Computer Society Conference on Computer Vision and Pattern Recognition, 2004. CVPR 2004., IEEE. pp. II–104.
- Lenssen, J.E., Fey, M., Libuschewski, P., 2018. Group equivariant capsule networks, in: Advances in Neural Information Processing Systems, pp. 8844–8853.
- Li, H., Guo, X., DaiWanli Ouyang, B., Wang, X., 2018. Neural network encapsulation, in: Proceedings of the European Conference on Computer Vision (ECCV), pp. 252–267.
- Nair, P., Doshi, R., Keselj, S., 2018. Pushing the limits of capsule networks. Technical note.
- Netzer, Y., Wang, T., Coates, A., Bissacco, A., Wu, B., Ng, A.Y., 2011. Reading digits in natural images with unsupervised feature learning.
- Paszke, A., Gross, S., Chintala, S., Chanan, G., Yang, E., DeVito, Z., Lin, Z., Desmaison, A., Antiga, L., Lerer, A., 2017. Automatic differentiation in pytorch.
- Phaye, S.S.R., Sikka, A., Dhall, A., Bathula, D., 2018. Dense and diverse capsule networks: Making the capsules learn better. arXiv preprint arXiv:1805.04001.
- Redmon, J., Divvala, S., Girshick, R., Farhadi, A., 2016. You only look once: Unified, real-time object detection, in: Proceedings of the IEEE conference on computer vision and pattern recognition, pp. 779–788.
- Ren, S., He, K., Girshick, R., Sun, J., 2015. Faster r-cnn: Towards real-time object detection with region proposal networks, in: Advances in neural information processing systems, pp. 91–99.
- Ribeiro, F.D.S., Leontidis, G., Kollias, S.D., 2020. Capsule routing via variational bayes., in: AAAI, pp. 3749–3756.
- Sabour, S., Frosst, N., Hinton, G.E., 2017. Dynamic routing between capsules, in: Advances in neural information processing systems, pp. 3856– 3866.
- Saqur, R., Vivona, S., 2019. Capsgan: Using dynamic routing for generative adversarial networks, in: Science and Information Conference, Springer. pp. 511–525.
- Tsai, Y.H.H., Srivastava, N., Goh, H., Salakhutdinov, R., 2020. Capsules with inverted dot-product attention routing. arXiv preprint arXiv:2002.04764.
- Ulyanov, D., Vedaldi, A., Lempitsky, V., 2016. Instance normalization: The missing ingredient for fast stylization. arXiv preprint arXiv:1607.08022

- Upadhyay, Y., Schrater, P., 2018. Generative adversarial network architectures for image synthesis using capsule networks. arXiv preprint arXiv:1806.03796.
- Vaswani, A., Shazeer, N., Parmar, N., Uszkoreit, J., Jones, L., Gomez, A.N., Kaiser, Ł., Polosukhin, I., 2017. Attention is all you need, in: Advances in neural information processing systems, pp. 5998–6008.
- Wang, D., Liu, Q., 2018. An optimization view on dynamic routing between capsules .
- Wu, Y., He, K., 2018. Group normalization, in: Proceedings of the European conference on computer vision (ECCV), pp. 3–19.
- Xiang, C., Zhang, L., Tang, Y., Zou, W., Xu, C., 2018. Ms-capsnet: A novel multi-scale capsule network. IEEE Signal Processing Letters 25, 1850–1854.
- Xiao, H., Rasul, K., Vollgraf, R., 2017. Fashion-mnist: a novel image dataset for benchmarking machine learning algorithms. arXiv preprint arXiv:1708.07747.
- Xinyi, Z., Chen, L., 2018. Capsule graph neural network, in: International conference on learning representations.
- Zhang, S., Zhou, Q., Wu, X., 2018. Fast dynamic routing based on weighted kernel density estimation, in: International Symposium on Artificial Intelligence and Robotics, Springer. pp. 301–309.
- Zhao, Y., Birdal, T., Deng, H., Tombari, F., 2019a. 3d point capsule networks, in: Proceedings of the IEEE conference on computer vision and pattern recognition, pp. 1009–1018.
- Zhao, Z., Kleinhans, A., Sandhu, G., Patel, I., Unnikrishnan, K., 2019b. Capsule networks with max-min normalization. arXiv preprint arXiv:1903.09662.
- Zhou, Y., Ji, R., Su, J., Sun, X., Chen, W., 2019. Dynamic capsule attention for visual question answering, in: Proceedings of the AAAI Conference on Artificial Intelligence, pp. 9324–9331.