Unbiased Estimation of the Hessian for Partially Observed Diffusions

BY NEIL K. CHADA, AJAY JASRA & FANGYUAN YU

Computer, Electrical and Mathematical Sciences and Engineering Division, King Abdullah University of Science and Technology, Thuwal, 23955-6900, KSA. E-Mail: neilchada1230gmail.com,ajay.jasra@kaust.edu.sa,

fangyuan.yu@kaust.edu.sa

Abstract

In this article we consider the development of unbiased estimators of the Hessian, of the loglikelihood function with respect to parameters, for partially observed diffusion processes. These processes arise in numerous applications, where such diffusions require derivative information, either through the Jacobian or Hessian matrix. As time-discretizations of diffusions induce a bias, we provide an unbiased estimator of the Hessian. This is based on using Girsanov's Theorem and randomization schemes developed through Mcleish [25] and Rhee & Glynn [27]. We demonstrate our developed estimator of the Hessian is unbiased, and one of finite variance. We numerically test and verify this by comparing the methodology here to that of a newly proposed particle filtering methodology. We test this on a range of diffusion models, which include different Ornstein–Uhlenbeck processes and the Fitzhugh–Nagumo model, arising in neuroscience.

Key words: Partially Observed Diffusions, Randomization Methods, Hessian Estimation, Coupled Conditional Particle Filter AMS subject classifications: 62C10, 60J60, 60J22, 65C40

1 Introduction

In many scientific disciplines, diffusion processes [10] are used to model and describe important phenomenon. Particular applications where such processes arise include biological sciences, finance, signal processing and atmospheric sciences [4, 24, 28, 30]. Mathematically, diffusion processes take the general form

$$dX_t = a_\theta(X_t)dt + \sigma(X_t)dW_t, \quad X_0 = x_\star \in \mathbb{R}^d, \tag{1.1}$$

where $X_t \in \mathbb{R}^d$, $\theta \in \Theta$ is a parameter, $X_0 = x_\star$ is the initial condition with x_\star given, $a : \Theta \times \mathbb{R}^d \to \mathbb{R}^d$ denotes the drift term, $\sigma : \mathbb{R}^d \to \mathbb{R}^{d \times d}$ denotes the diffusion coefficient and $\{W_t\}_{t\geq 0}$ is a standard d-dimensional Brownian motion. In practice it is often difficult to have direct access to such continuous processes, where instead one has discrete-time partial observations of the process $\{X_t\}_{t\geq 0}$, denoted as Y_{t_1}, \ldots, Y_{t_n} , where $0 < t_1 < \ldots < t_n = T$, such that $Y_{t_p} \in \mathbb{R}^{d_y}$. Such processes are referred to as partially observed diffusion processes (PODPs), where one is interested in doing inference on the hidden process (1.1) given the observations. In order to do such inference, one must time-discretize such a process which induces a discretization bias. For (1.1) this can arise through common discretization forms such as an Euler or Milstein scheme [23]. Therefore an important question, related to inference, is how one can reduce, or remove the discretization bias. Such a discussion motivates the development and implementation of unbiased estimators.

The unbiased estimation of PODPs has been an important, yet challenging topic. Some original seminal work on this has been the idea of exact simulation, proposed in various works [5, 6, 13]. The underlying idea behind exact simulation, is that through a particular transformation one can acquire an unbiased estimator, subject to certain restrictions on the from of the diffusion and its dimension. Since then there has been a number of extensions aimed at going beyond this, w.r.t. to more general multi-dimensional diffusions and continuous-time dynamics [8, 14]. However there has been recent attention in unbiased estimation, for Bayesian computation, through the work of Rhee and Glynn [17, 27], where they provide unbiased and finite variance estimators through introducing randomization. In particular these methods allow to unbiasedly estimate an expectation of a functional, by randomizing on the level of the time-discretization in a type of multilevel Monte Carlo (MLMC) approach [32], where there is a

coupling between different levels. As a result, this methodology has been considered in the context of both filtering and Bayesian computation [11, 19, 21] and gradient estimation [18].

In this work we are interested in developing an unbiased estimator of the Hessian for PODPs. This is of interest as current state of-the-art stochastic gradient methodologies, exploit Hessian information for improved convergence, such as Newton type methods [1, 9]. In order to develop an unbiased estimator, our methodology will largely follow that described in [18], with the extension of this from the score function to the Hessian. In particular we will exploit the use of the conditional particle filter (CPF), first considered by Andrieu et al. [2, 3]. We provide an expression for the Hessian of the likelihood, while introducing an Euler time-discretization of the diffusion process in order to implement our unbiased estimator. We then describe how one can attain unbiased estimators, which is based on various couplings of the CPF. From this we test this methodology to that of using the methods of [11, 22] for the Hessian computation, as for a comparison, where we demonstrate the unbiased estimator through both the variance and bias. This will be conducted on both a single and multidimensional Ornstein–Uhlenbeck process, as well as a more complicated model of the Fitzhugh–Nagumo model. We remark that our estimator of the hessian is unbiased, but if the inverse hessian is required, it is possible to adapt the forthcoming methodology to that context as well.

1.1 Outline

In Section 2 we present our setting for our diffusion process. We also present a derived expression for the Hessian, with an appropriate time-discretization. Then in Section 3 we describe our algorithm in detail for the unbiased estimator of the Hessian. This will be primarily based on a coupling of a coupled conditional particle filter. This will lead to Section 4 where we present our numerical experiments, which provide variance and bias plots. We compare the methodology of this work, with that of the Delta particle filter. This comparison will be tested on a range of diffusion processes, which include an Ornstein–Uhlenbeck process and the Fitzhugh–Nagumo model. We summarize our findings in Section 5.

2 Model

In this section we introduce our setting and notation regarding our partially observed diffusions. This will include a number of assumptions. We will then provide an expression for the Hessian of the likelihood function, with a time-discretization based on the Euler scheme. This will include a discussion on the stochastic model where we define the marginal likelihood. Finally we present a result indicating the approximation of the Hessian computation as we take the limit of the discretization level.

2.1 Notation

Let $(\mathsf{X}, \mathcal{X})$ be a measurable space. For $\varphi : \mathsf{X} \to \mathbb{R}$ we write $\mathcal{B}_b(\mathsf{X})$ as the collection of bounded measurable functions, $\mathcal{C}^j(\mathsf{X})$ are the collection of j-times, $j \in \mathbb{N}$ continuously differentiable functions and we omit the subscript j if the functions are simply continuous; if $\varphi : \mathsf{X} \to \mathbb{R}^d$ we write $\mathcal{C}^j_d(\mathsf{X})$ and $\mathcal{C}_d(\mathsf{X})$. Let $\varphi : \mathbb{R}^d \to \mathbb{R}$, $\operatorname{Lip}_{\|\cdot\|_2}(\mathbb{R}^d)$ denotes the collection of real-valued functions that are Lipschitz w.r.t. $\|\cdot\|_2$ $(\|\cdot\|_p$ denotes the \mathbb{L}_p -norm of a vector $x \in \mathbb{R}^d$). That is, $\varphi \in \operatorname{Lip}_{\|\cdot\|_2}(\mathbb{R}^d)$ if there exists a $C < +\infty$ such that for any $(x, y) \in \mathbb{R}^{2d}$

$$|\varphi(x) - \varphi(y)| \le C ||x - y||_2.$$

We write $\|\varphi\|_{\text{Lip}}$ as the Lipschitz constant of a function $\varphi \in \text{Lip}_{\|\cdot\|_2}(\mathbb{R}^d)$. For $\varphi \in \mathcal{B}_b(X)$, we write the supremum norm $\|\varphi\| = \sup_{x \in X} |\varphi(x)|$. $\mathcal{P}(X)$ denotes the collection of probability measures on (X, \mathcal{X}) . For a measure μ on (X, \mathcal{X}) and a $\varphi \in \mathcal{B}_b(X)$, the notation $\mu(\varphi) = \int_X \varphi(x)\mu(dx)$ is used. $B(\mathbb{R}^d)$ denote the Borel sets on \mathbb{R}^d . dx is used to denote the Lebesgue measure. Let $K : X \times \mathcal{X} \to [0, \infty)$ be a non-negative operator and μ be a measure then we use the notations $\mu K(dy) = \int_X \mu(dx)K(x, dy)$ and for $\varphi \in \mathcal{B}_b(X)$, $K(\varphi)(x) = \int_X \varphi(y)K(x, dy)$. For $A \in \mathcal{X}$ the indicator is written $\mathbb{I}_A(x)$. \mathcal{U}_A denotes

the uniform distribution on the set A. $\mathcal{N}_s(\mu, \Sigma)$ (resp. $\psi_s(x; \mu, \Sigma)$) denotes an s-dimensional Gaussian distribution (density evaluated at $x \in \mathbb{R}^s$) of mean μ and covariance Σ . If s = 1 we omit the subscript s. For a vector/matrix X, X^* is used to denote the transpose of X. For $A \in \mathcal{X}, \delta_A(du)$ denotes the Dirac measure of A, and if $A = \{x\}$ with $x \in X$, we write $\delta_x(du)$. For a vector-valued function in d-dimensions (resp. d-dimensional vector), $\varphi(x)$ (resp. x) say, we write the i^{th} -component ($i \in \{1, \ldots, d\}$) as $\varphi(x)^{(i)}$ (resp. $x^{(i)}$). For a $d \times q$ matrix x we write the $(i, j)^{\text{th}}$ -entry as $x^{(ij)}$. For $\mu \in \mathcal{P}(X)$ and X a random variable on X with distribution associated to μ we use the notation $X \sim \mu(\cdot)$.

2.2 Diffusion Process

Let $\theta \in \Theta \subseteq \mathbb{R}^{d_{\theta}}$ be fixed and we consider a diffusion process on the probability space $(\Omega, \mathscr{F}, \{\mathscr{F}\}_{t \geq 0}, \mathbb{P}_{\theta})$, such that

$$dX_t = a_\theta(X_t)dt + \sigma(X_t)dW_t, \quad X_0 = x_\star \in \mathbb{R}^d,$$
(2.1)

where $X_t \in \mathbb{R}^d$, $X_0 = x_\star$ with x_\star given, $a : \Theta \times \mathbb{R}^d \to \mathbb{R}^d$ is the drift term, $\sigma : \mathbb{R}^d \to \mathbb{R}^{d \times d}$ is the diffusion coefficient and $\{W_t\}_{t\geq 0}$ is a standard *d*-dimensional Brownian motion. We assume that for any fixed $\theta \in \Theta$, $a_{\theta}^{(i)} \in \mathcal{C}^2(\mathbb{R}^d)$ and $\sigma^{(ij)} \in \mathcal{C}^2(\mathbb{R}^d)$ for $(i, j) \in \{1, \ldots, d\}^2$. For fixed $x \in \mathbb{R}^d$ we have $a_{\theta}(x)^{(i)} \in \mathcal{C}(\Theta)$ for $i \in \{1, \ldots, d\}$.

Furthermore we make the following additional assumption, termed (D1).

- 1. Uniform ellipticity: $\Sigma(x) := \sigma(x)\sigma(x)^*$ is uniformly positive definite over $x \in \mathbb{R}^d$.
- 2. Globally Lipschitz: for any $\theta \in \Theta$, there exists a positive constant $C < \infty$ such that

$$|a_{\theta}(x)^{(i)} - a_{\theta}(x')^{(i)}| + |\sigma(x)^{(ij)} - \sigma(x')^{(ij)}| \le C ||x - x'||_2$$

for all $(x, x') \in \mathbb{R}^d \times \mathbb{R}^d$, $(i, j) \in \{1, \dots, d\}^2$.

Let $0 < t_1, < \ldots < t_n = T > 0$ be a given collection of time points. Following [18], by the use of Girsanov Theorem, for any \mathbb{P}_{θ} -integrable $\varphi : \Theta \times \mathbb{R}^{nd} \to \mathbb{R}$,

$$\mathbb{E}_{\theta}[\varphi_{\theta}(X_{t_1},\ldots,X_{t_n})] = \mathbb{E}_{\mathbb{Q}}\bigg[\varphi_{\theta}(X_{t_1},\ldots,X_{t_n})\frac{d\mathbb{P}_{\theta}}{d\mathbb{Q}}(\mathbf{X}_T)\bigg],$$
(2.2)

where \mathbb{E}_{θ} denotes the expectation w.r.t. \mathbb{P}_{θ} , set $\mathbf{X}_T = \{X_t\}_{t \in [0,T]}$, and the change of measure is given by

$$\frac{d\mathbb{P}_{\theta}}{d\mathbb{Q}}(\mathbf{X}_T) = \exp\left\{-\frac{1}{2}\int_0^T \|b_{\theta}(X_s)\|_2^2 ds + \int_0^T b_{\theta}(X_s)^* dW_s\right\}$$

with $b_{\theta}(x) = \Sigma(x)^{-1} \sigma(x)^* a_{\theta}(x)$ is a *d*-vector. As it will be useful below, we can modify the above expression, by using that $dX_t = \sigma(X_t) dW_t$, where X_t solves such a process,

$$\frac{d\mathbb{P}_{\theta}}{d\mathbb{Q}}(\mathbf{X}_T) = \exp\left\{-\frac{1}{2}\int_0^T \|b_{\theta}(X_s)\|_2^2 ds + \int_0^T b_{\theta}(X_s)^* \Sigma(X_s)^{-1} \sigma(X_s)^* dX_s\right\}$$

Set

$$\rho_{\theta}(\mathbf{X}_T) = \varphi_{\theta}(X_{t_1:t_n}) \frac{d\mathbb{P}_{\theta}}{d\mathbb{Q}}(\mathbf{X}_T).$$

Now if we assume that φ_{θ} is differentiable w.r.t. θ , then one has for $i \in \{1, \ldots, d_{\theta}\}$

$$\mathfrak{G}_{\theta}^{(i)} := \frac{\partial}{\partial \theta^{(i)}} \Big(\log \left\{ \mathbb{E}_{\theta} [\varphi_{\theta}(X_{t_1}, \dots, X_{t_n})] \right\} \Big) = \mathbb{E}_{\overline{\mathbb{P}}_{\theta}} \left[\frac{\partial}{\partial \theta^{(i)}} \Big(\log \left\{ \rho_{\theta}(\mathbf{X}_T) \right\} \Big) \right], \tag{2.3}$$

where $\overline{\mathbb{P}}_{\theta} = \varphi_{\theta} \mathbb{P}_{\theta} / \mathbb{P}_{\theta}(\varphi_{\theta})$ and $\mathbb{P}_{\theta}[\varphi_{\theta}(X_{t_1}, \ldots, X_{t_n})]$. From herein we will use the short-hand notation $\varphi_{\theta}(X_{t_1}, \ldots, X_{t_n}) = \varphi_{\theta}(X_{t_1:t_n})$ and also set, for $i \in \{1, \ldots, d_{\theta}\}$,

$$G_{\theta}(\mathbf{X}_T)^{(i)} = \frac{\partial}{\partial \theta^{(i)}} \Big(\log \left\{ \rho_{\theta}(\mathbf{X}_T) \right\} \Big).$$

2.3 Hessian Expression

Given the expression (2.3) our objective is now to write the matrix of second derivatives, for $(i, j) \in \{1, \ldots, d_{\theta}\}^2$

$$\mathfrak{H}_{\theta}^{(ij)} := -\frac{\partial^2}{\partial \theta^{(i)} \partial \theta^{(j)}} \Big(\log \left\{ \mathbb{E}_{\theta} [\varphi_{\theta}(X_{t_1:t_n})] \right\} \Big),$$

in terms of expectations w.r.t. $\overline{\mathbb{P}}_{\theta}$.

We have the following simple calculation

$$\begin{aligned} \frac{\partial^2}{\partial \theta^{(i)} \partial \theta^{(j)}} \Big(\log \left\{ \mathbb{E}_{\theta} [\varphi_{\theta}(X_{t_1:t_n})] \right\} \Big) &= \frac{\partial}{\partial \theta^{(i)}} \Big(\frac{\partial}{\partial \theta^{(j)}} \left\{ \mathbb{E}_{\theta} [\varphi_{\theta}(X_{t_1:t_n})] \right\} \\ &= \frac{\partial^2}{\partial \theta^{(i)} \partial \theta^{(j)}} \left\{ \mathbb{E}_{\theta} [\varphi_{\theta}(X_{t_1:t_n})] \right\} \\ &= \frac{\partial^2}{\mathbb{E}_{\theta} [\varphi_{\theta}(X_{t_1:t_n})]} \left\{ \mathbb{E}_{\theta} [\varphi_{\theta}(X_{t_1:t_n})] \right\} \\ &= \frac{\partial}{\mathbb{E}_{\theta} [\varphi_{\theta}(X_{t_1:t_n})]} - \frac{\partial}{\partial \theta^{(i)}} \left\{ \mathbb{E}_{\theta} [\varphi_{\theta}(X_{t_1:t_n})] \right\} \\ &= \frac{\partial}{\mathbb{E}_{\theta} [\varphi_{\theta}(X_{t_1:t_n})]} \\ &=: T_1 - T_2. \end{aligned}$$

Under relatively weak conditions, once can express T_1 and T_2 as

$$T_{1} = \mathbb{E}_{\overline{\mathbb{P}}_{\theta}} \left[\frac{\partial \log\{\rho_{\theta}(\mathbf{X}_{T})\}}{\partial \theta^{(i)}} \frac{\partial \log\{\rho_{\theta}(\mathbf{X}_{T})\}}{\partial \theta^{(j)}} \right] + \mathbb{E}_{\overline{\mathbb{P}}_{\theta}} \left[\frac{\partial^{2}}{\partial \theta^{(i)} \partial \theta^{(j)}} \left(\log\{\rho_{\theta}(\mathbf{X}_{T})\}\right) \right],$$

$$T_{2} = \mathbb{E}_{\overline{\mathbb{P}}_{\theta}} \left[\frac{\partial \log\{\rho_{\theta}(\mathbf{X}_{T})\}}{\partial \theta^{(i)}} \right] \mathbb{E}_{\overline{\mathbb{P}}_{\theta}} \left[\frac{\partial \log\{\rho_{\theta}(\mathbf{X}_{T})\}}{\partial \theta^{(j)}} \right].$$

Therefore we have the following expression

$$\mathfrak{H}_{\theta}^{(ij)} = \mathbb{E}_{\mathbb{F}_{\theta}} \left[\frac{\partial \log\{\rho_{\theta}(\mathbf{X}_{T})\}}{\partial \theta^{(i)}} \right] \mathbb{E}_{\mathbb{F}_{\theta}} \left[\frac{\partial \log\{\rho_{\theta}(\mathbf{X}_{T})\}}{\partial \theta^{(j)}} \right] - \mathbb{E}_{\mathbb{F}_{\theta}} \left[\frac{\partial \log\{\rho_{\theta}(\mathbf{X}_{T})\}}{\partial \theta^{(i)}} \frac{\partial \log\{\rho_{\theta}(\mathbf{X}_{T})\}}{\partial \theta^{(j)}} \right] - \mathbb{E}_{\mathbb{F}_{\theta}} \left[\frac{\partial^{2}}{\partial \theta^{(i)} \partial \theta^{(j)}} \left(\log\{\rho_{\theta}(\mathbf{X}_{T})\} \right) \right].$$

$$(2.4)$$

Defining, for $(i, j) \in \{1, \ldots, d_{\theta}\}^2$

$$H_{\theta}(\mathbf{X}_T)^{(ij)} := \frac{\partial^2}{\partial \theta^{(i)} \partial \theta^{(j)}} \Big(\log\{\rho_{\theta}(\mathbf{X}_T)\}\Big),$$

one can write more succinctly

$$\mathfrak{H}_{\theta}^{(ij)} = \mathbb{E}_{\overline{\mathbb{P}}_{\theta}} \left[G_{\theta}(\mathbf{X}_{T})^{(i)} \right] \mathbb{E}_{\overline{\mathbb{P}}_{\theta}} \left[G_{\theta}(\mathbf{X}_{T})^{(j)} \right] - \mathbb{E}_{\overline{\mathbb{P}}_{\theta}} \left[G_{\theta}(\mathbf{X}_{T})^{(i)} G_{\theta}(\mathbf{X}_{T})^{(j)} \right] - \mathbb{E}_{\overline{\mathbb{P}}_{\theta}} \left[H_{\theta}(\mathbf{X}_{T})^{(ij)} \right].$$

2.3.1 Stochastic Model

Consider a sequence of random variables $(Y_{t_1}, \ldots, Y_{t_n})$ where $0 < t_1 < \ldots < t_n = T$, where $Y_{t_p} \in \mathbb{R}^{d_y}$, which are assumed to have the following joint Lebesgue density

$$p_{\theta}(y_{t_1}, \dots, y_{t_n} | \{x_s\}_{0 \le s \le T}) = \prod_{p=1}^n g_{\theta}(y_{t_p} | x_{t_p}),$$

where $g: \Theta \times \mathbb{R}^d \times \mathbb{R}^{d_y} \to \mathbb{R}^+$ for any $(\theta, x) \in \Theta \times \mathbb{R}^d$, $\int_{\mathbb{R}^{d_y}} g_{\theta}(y|x) dy = 1$ such that dy is the Lebesgue measure. Now if one considers instead realizations of the random variables $(Y_{t_1}, \ldots, Y_{t_n})$, then we have a state-space model with marginal likelihood

$$p_{\theta}(y_{t_1},\ldots,y_{t_n}) := \mathbb{E}_{\theta} \bigg[\prod_{p=1}^n g_{\theta}(y_{t_p}|X_{t_p}) \bigg].$$

Note that the framework to be investigated in this article is not restricted to this special case, but, we shall focus on it for the rest of the paper. So to clarify $\varphi_{\theta}(x_{t_1}, \ldots, x_{t_n}) = \prod_{p=1}^n g_{\theta}(y_{t_p}|x_{t_p})$ from herein.

In reference to (2.3) and (2.4), we have that

2.4 Time-Discretization

From herein, we take the simplification that $t_p = p, p \in \{1, \ldots, n\}, T = n$. Let $l \in \mathbb{N}_0$ be given and consider the Euler discretization of step size $\Delta_l = 2^{-l}, k \in \{1, 2, \ldots, \Delta_l^{-1}T\}$ with $\tilde{X}_0 = x_*$:

$$\tilde{X}_{k\Delta_l} = \tilde{X}_{(k-1)\Delta_l} + a_{\theta}(\tilde{X}_{(k-1)\Delta_l})\Delta_l + \sigma(\tilde{X}_{(k-1)\Delta_l})[W_{k\Delta l} - W_{(k-1)\Delta_l}].$$
(2.5)

Set $\mathbf{x}_T^l = (x_\star, \tilde{x}_{\Delta_l}, \dots, \tilde{x}_T)$. We then consider the vector-valued function $G^l : \Theta \times (\mathbb{R}^d)^{\Delta_l^{-1}T+1} \to \mathbb{R}^{d_\theta}$ and the matrix-valued function $H^l : \Theta \times (\mathbb{R}^d)^{\Delta_l^{-1}T+1} \to \mathbb{R}^{d_\theta \times d_\theta}$ defined as, for $(i, j) \in \{1, \dots, d_\theta\}^2$

$$\begin{aligned} G_{\theta}^{l}(\mathbf{x}_{T}^{l})^{(i)} &= \sum_{p=1}^{n} \frac{\partial}{\partial \theta^{(i)}} \Big(\log\{g_{\theta}(y_{p}|\tilde{x}_{p})\} \Big) - \frac{\Delta_{l}}{2} \sum_{k=0}^{\Delta_{l}^{-1}T-1} \frac{\partial}{\partial \theta^{(i)}} \Big(\|b_{\theta}(\tilde{x}_{k\Delta_{l}})\|_{2}^{2} \Big) + \\ &\sum_{k=0}^{\Delta_{l}^{-1}T-1} \frac{\partial}{\partial \theta^{(i)}} \Big(b_{\theta}(\tilde{x}_{k\Delta_{l}})^{*} \Sigma(\tilde{x}_{k\Delta_{l}})^{-1} \sigma(\tilde{x}_{k\Delta_{l}})^{*} [\tilde{x}_{(k+1)\Delta_{l}} - \tilde{x}_{k\Delta_{l}}] \Big), \\ H_{\theta}^{l}(\mathbf{x}_{T}^{l})^{(ij)} &= \sum_{p=1}^{n} \frac{\partial^{2}}{\partial \theta^{(i)} \partial \theta^{(j)}} \Big(\log\{g_{\theta}(y_{p}|\tilde{x}_{p})\} \Big) - \frac{\Delta_{l}}{2} \sum_{k=0}^{\Delta_{l}^{-1}T-1} \frac{\partial^{2}}{\partial \theta^{(i)} \partial \theta^{(j)}} \Big(\|b_{\theta}(\tilde{x}_{k\Delta_{l}})\|_{2}^{2} \Big) + \\ &\sum_{k=0}^{\Delta_{l}^{-1}T-1} \frac{\partial^{2}}{\partial \theta^{(i)} \partial \theta^{(j)}} \Big(b_{\theta}(\tilde{x}_{k\Delta_{l}})^{*} \Sigma(\tilde{x}_{k\Delta_{l}})^{-1} \sigma(\tilde{x}_{k\Delta_{l}})^{*} [\tilde{x}_{(k+1)\Delta_{l}} - \tilde{x}_{k\Delta_{l}}] \Big). \end{aligned}$$

Then, noting (2.4), we have an Euler approximation of the Hessian

$$\begin{split} \mathfrak{H}^{l,(ij)}_{\theta} &:= \frac{\mathbb{E}_{\theta}[\varphi_{\theta}(\tilde{X}_{1:n})G^{l}_{\theta}(\mathbf{X}^{l}_{T})^{(i)}]}{\mathbb{E}_{\theta}[\varphi_{\theta}(\tilde{X}_{1:n})]} \frac{\mathbb{E}_{\theta}[\varphi_{\theta}(\tilde{X}_{1:n})G^{l}_{\theta}(\mathbf{X}^{l}_{T})^{(j)}]}{\mathbb{E}_{\theta}[\varphi_{\theta}(\tilde{X}_{1:n})]} - \frac{\mathbb{E}_{\theta}[\varphi_{\theta}(\tilde{X}_{1:n})G^{l}_{\theta}(\mathbf{X}^{l}_{T})^{(i)}G^{l}_{\theta}(\mathbf{X}^{l}_{T})^{(j)}]}{\mathbb{E}_{\theta}[\varphi_{\theta}(\tilde{X}_{1:n})]} - \frac{\mathbb{E}_{\theta}[\varphi_{\theta}(\tilde{X}_{1:n})]}{\mathbb{E}_{\theta}[\varphi_{\theta}(\tilde{X}_{1:n})]} - \frac{\mathbb{E}_{\theta}[\varphi_{\theta}(\tilde{X}_{1:n})]}{\mathbb{E}_{\theta}[\varphi_{\theta}($$

In the context of the model in Section 2.3.1, if one sets

$$\pi_{\theta}^{l}(d\mathbf{x}_{T}^{l}) \propto \left\{ \prod_{p=1}^{n} g_{\theta}(y_{p}|\tilde{x}_{p}) p_{\theta}^{l}(\tilde{x}_{p-1}, \tilde{x}_{p}) \right\} d\mathbf{x}_{T}^{l},$$

where p_{θ}^{l} is the transition density induced by (2.5) (over unit time) and we use the abuse of notation that $d\mathbf{x}_{T}^{l}$ is the Lebesgue measure on the co-ordinates $(\tilde{x}_{\Delta_{l}}, \ldots, \tilde{x}_{T})$, then one has that

$$\mathfrak{H}^{l,(ij)}_{\theta} = \pi^l_{\theta}(G^{l,(i)}_{\theta})\pi^l_{\theta}(G^{l,(j)}_{\theta}) - \pi^l_{\theta}(G^{l,(i)}_{\theta}G^{l,(j)}_{\theta}) - \pi^l_{\theta}(H^{l,(ij)}_{\theta}), \qquad (2.6)$$

where we are using the short-hand $G_{\theta}^{l,(i)} = G_{\theta}^{l}(\mathbf{X}_{T}^{l})^{(i)}$ and $H_{\theta}^{l,(ij)} = H_{\theta}^{l}(\mathbf{X}_{T}^{l})^{(ij)}$ etc. We have the following result whose proof and assumption (D2) is in Appendix A.

Proposition 2.1. Assume (D1-D2). Then for any $(i, j) \in \{1, \ldots, d_{\theta}\}^2$ we have

$$\lim_{l\to\infty}\mathfrak{H}^{l,(ij)}_{\theta}=\mathfrak{H}^{(ij)}_{\theta}.$$

The main strategy of the proof is by strong convergence, which means that one can characterize an upper-bound on $|\mathfrak{H}_{\theta}^{l,(ij)} - \mathfrak{H}_{\theta}^{(ij)}|$ of $\mathcal{O}(\Delta_l^{1/2})$ but that rate is most likely not sharp, as one expects $\mathcal{O}(\Delta_l)$.

3 Algorithm

The objective of this Section is, using only approximations of (2.6), is to obtain an unbiased estimate of $\mathfrak{H}_{\theta}^{(ij)}$ for any fixed $\theta \in \Theta$ and $(i, j) \in \{1, \ldots, d_{\theta}\}^2$. Our approach is essentially an application of the methodology in [18] and so we provide a review of that approach in the sequel.

3.1Strategy

To focus our description, we shall suppose that we are interested in computing an unbiased estimate of $\mathfrak{G}_{\theta}^{(i)}$ for some fixed i; we remark that this specialization is not needed and is only used for notational convenience. An Euler approximation of $\mathfrak{G}_{\theta}^{(i)}$ is $\pi_{\theta}^{l}(G_{\theta}^{l,(i)}) =: \mathfrak{G}_{\theta}^{l,(i)}$. To further simplify the notation we will simply write G^l_{θ} instead of $G^{l,(i)}_{\theta}$.

Suppose that one can construct a sequence of random variables $(\hat{\pi}^l_{\theta}(G^l_{\theta}))_{l \in \mathbb{N}_0}$ on a potentially extended probability space with expectation operator $\overline{\mathbb{E}}_{\theta}$, such that for each $l \in \mathbb{N}_0$, $\overline{\mathbb{E}}_{\theta}[\widehat{\pi}^l_{\theta}(G^l_{\theta})] = \pi^l_{\theta}(G^l_{\theta})$. Moreover, consider the independent sequence of random variables, $(\Xi^l_{\theta})_{l \in \mathbb{N}_0}$ which are constructed so that for $l \in \mathbb{N}_0$

$$\overline{\mathbb{E}}_{\theta}[\Xi^{l}_{\theta}] := \overline{\mathbb{E}}_{\theta}[\widehat{\pi}^{l}_{\theta}(G^{l}_{\theta})] - \overline{\mathbb{E}}_{\theta}[\widehat{\pi}^{l-1}_{\theta}(G^{l-1}_{\theta})] = \pi^{l}_{\theta}(G^{l}_{\theta}) - \pi^{l-1}_{\theta}(G^{l-1}_{\theta}),$$
(3.1)

with $\overline{\mathbb{E}}_{\theta}[\widehat{\pi}_{\theta}^{-1}(G_{\theta}^{-1})] := \pi_{\theta}^{-1}(G_{\theta}^{-1}) := 0$. Now let \mathbb{P}_L be a positive probability mass function on \mathbb{N}_0 and set $\overline{\mathbb{P}}_L(l) = \sum_{p=l}^{\infty} \mathbb{P}_L(p)$. Now if,

$$\sum_{l\in\mathbb{N}_0}\frac{1}{\overline{\mathbb{P}}_L(l)}\Big\{\overline{\mathbb{V}\mathrm{ar}}_{\theta}[\Xi^l_{\theta}] + (\mathfrak{G}^{l,(i)}_{\theta} - \mathfrak{G}^{(i)}_{\theta})^2\Big\} < +\infty,\tag{3.2}$$

then if one samples L from \mathbb{P}_L independently of the sequence $(\Xi_l)_{l \in \mathbb{N}_0}$ then by e.g. [32, Theorem 5] the estimate

$$\widehat{\mathfrak{B}}_{\theta}^{(i)} := \sum_{l=0}^{L} \frac{\Xi_{\theta}^{l}}{\overline{\mathbb{P}}_{L}(l)},\tag{3.3}$$

is an unbiased and finite variance estimator of $\mathfrak{G}_{\theta}^{(i)}$. The main issue is to construct the sequence of independent random variables $(\Xi^l_{\theta})_{l \in \mathbb{N}_0}$ such that (3.1) and (3.2) hold and that the expected computational cost for doing so is not unreasonable as a functional of Δ_l : a method for doing this is in [18] as we will now describe.

Computing Ξ^0_{θ} 3.2

The computation of Ξ_{θ}^{0} is performed by using exactly the coupled conditional particle filter (CCPF) that has been introduced in [20]. This is an algorithm which allows one to construct a random variable $\widehat{\pi}^0_{\theta}(G^0_{\theta})$ such that $\overline{\mathbb{E}}_{\theta}[\widehat{\pi}^0_{\theta}(G^0_{\theta})] = \pi^0_{\theta}(G^0_{\theta})$ and we will set $\Xi^0_{\theta} = \widehat{\pi}^0_{\theta}(G^0_{\theta})$.

We begin by introducing the Markov kernel $C^l: \Theta \times X^l \to \mathcal{P}(X^l)$ in Algorithm 1. To that end we will use the notation $x_{\Delta_l:k}^{i,l} \in (\mathbb{R}^d)^{k\Delta_l^{-1}}$, where $l \in \mathbb{N}_0$ is the level of discretization, $i \in \{1, \ldots, N\}$ is a

Algorithm 1 Conditional Particle Filter at level $l \in \mathbb{N}_0$.

- 1. Input $x'_{\Delta_l:n} \in \mathsf{X}^l$. Set $k = 1, x_0^i = x_\star, a_0^i = i$ for $i \in \{1, \dots, N-1\}$.
- 2. Sampling: for $i \in \{1, \ldots, N-1\}$ sample $x_{k-1+\Delta_l:k}^i | x_{k-1}^{a_{k-1}^i}$ using the Markov kernel p_{θ}^l . Set $x_{k-1+\Delta_l:k}^N = x_k'$ and for $i \in \{1, \ldots, N-1\}$, $x_{\Delta_l:k}^i = (x_{\Delta_l:k-1}^{a_{k-1}^i}, x_{k-1+\Delta_l:k}^i)$. If k = n go to 4..
- 3. Resampling: Construct the probability mass function on $\{1, \ldots, N\}$:

$$r_1^i = \frac{g_\theta(y_k | x_k^i)}{\sum_{j=1}^N g_\theta(y_k | x_k^j)}$$

For $i \in \{1, \ldots, N-1\}$ sample a_k^i from r_1^i . Set k = k+1 and return to the start of 2...

4. Construct the probability mass function on $\{1, \ldots, N\}$:

$$r_1^i = \frac{g_\theta(y_n | x_n^i)}{\sum_{j=1}^N g_\theta(y_n | x_n^j)}.$$

Sample $i \in \{1, \ldots, N\}$ using this mass function and return $x^i_{\Delta_i:n}$.

particle (sample) indicator, $k \in \{1, \ldots, n\}$ is a time parameter and $x_{\Delta_l:k}^{i,l} = (x_{\Delta_l}^{i,l}, x_{2\Delta_l}^{i,l}, \ldots, x_k^{i,l})$. The kernel described in Algorithm 1 is called the called the conditional particle filter, as developed in [2] and allows one to generate, under minor conditions, an ergodic Markov chain of invariant measure π_{θ}^l . By itself, it does not provide unbiased estimates of expectations w.r.t. π_{θ}^l , unless π_{θ}^l is the initial distribution of the Markov chain. However, the kernel will be of use in our subsequent discussion.

Our approach generates a Markov chain $\{Z_m\}_{m\in\mathbb{N}_0}$ on the space $Z^0 := X^0 \times X^0$, $Z_m \in Z^0$. In order to describe how one can simulate this Markov chain, we introduce several objects which will be needed. The first of which is the kernel $\check{p}^l : \Theta \times \mathbb{R}^{2d} \to \mathcal{P}(\mathbb{R}^{2d})$, which we need in the case l = 0 and its simulation is described in Algorithm 2. We will also need to simulate the maximal coupling of two probability mass functions on $\{1, \ldots, N\}$, for some $N \in \mathbb{N}$, and this is described in Algorithm 3.

Remark 3.1. Step 4. of Algorithm 3 can be modified to the case where one generates the pair $(i, j) \in \{1, ..., N\}^2$ from any coupling of the two probability mass functions (r_4, r_5) . In our simulations in Section 4 we will do this by sampling by inversion from (r_4, r_5) , using the same uniform random variable. However, to simplify the mathematical analysis that we will give in the Appendix, we consider exactly Algorithm 3 in our calculations.

To describe the CCPF kernel, we must first introduce a driving coupled conditional particle filter, which is presented in Algorithm 4. The driving coupled conditional particle filter is nothing more than an ordinary coupled particle filter, except the final pair of trajectories is 'frozen' as is given to the algorithm (that is $(x'_{1:n}, \bar{x}'_{1:n})$ as in step 1. of Algorithm 4) and allowed to interact with the rest of the particle system. Given the ingredients in Algorithms 2-4 we are now in a position to describe the CCPF kernel, which is a Markov kernel $K^0 : \Theta \times Z^0 \to \mathcal{P}(Z^0)$, whose simulation is presented in Algorithm 5. We will consider the Markov chain $\{Z_m\}_{m\in\mathbb{N}_0}, Z_m = (X_{1:n}(m), \bar{X}_{1:n}(m))$, generated by the CCPF kernel in Algorithm 5 and with initial distribution

$$\nu_{\theta}^{0} \Big(d(x_{1:n}, \bar{x}_{1:n}) \Big) = \int_{\mathsf{Z}^{0}} \Big(\prod_{k=1}^{n} p_{\theta}^{0}(x'_{k-1}, x'_{k}) \Big) \Big(\prod_{k=1}^{n} p_{\theta}^{0}(\bar{x}'_{k-1}, \bar{x}'_{k}) \Big) C_{\theta}^{0}(x'_{1:n}, dx_{1:n}) \delta_{\{\bar{x}'_{1:n}\}}(d\bar{x}_{1:n}), d(x_{1:n}, \bar{x}_{1:n})$$

$$(3.4)$$

where $x'_0 = \bar{x}'_0 = x_{\star}$.

We remark that in Algorithm 5, marginally, $x_{1:n}^i$ (resp. $\bar{x}_{1:n}^j$) has been generated according to $C^0_{\theta}(x_{1:n}, \cdot)$ (resp. $C^0_{\theta}(\bar{x}_{1:n}, \cdot)$). A rather important point is that if the two input trajectories in step 1. of Algorithm 5 are equal, i.e. $x_{1:n} = \bar{x}_{1:n}$, then the output trajectories will also be equal. To that end, define the stopping time associated to the given Markov chain

$$\tau^0 = \inf\{m \ge 1 : x_{1:n}(m) = \bar{x}_{1:n}(m)\}.$$

Then, setting $m^* \in \{2, 3, ...\}$ one has the following estimator

$$\widehat{\pi}^{0}_{\theta}(G^{0}_{\theta}) := G^{0}_{\theta}(X_{1:n}(m^{*})) + \sum_{m=m^{*}+1}^{\tau^{0}-1} \{G^{0}_{\theta}(X_{1:n}(m)) - G^{0}_{\theta}(\bar{X}_{1:n}(m))\},$$
(3.5)

and one sets $\Xi^0_{\theta} = \widehat{\pi}^0_{\theta}(G^0_{\theta})$. The procedure for computing Ξ^0_{θ} is summarized in Algorithm 6.

Algorithm 2 Simulating the Kernel \check{p}_{θ}^{l} .

- 1. Input $(x_0, \bar{x}_0) \in \mathbb{R}^{2d}$ and the level $l \in \mathbb{N}_0$.
- 2. Generate $V_{k\Delta_l} \stackrel{\text{i.i.d.}}{\sim} \mathcal{N}_d(0, \Delta_l I_d)$, for $k \in \{1, \dots, \Delta_l^{-1}\}$.
- 3. Run the two recursions, for $k \in \{1, \ldots, \Delta_l^{-1}\}$:

$$\begin{aligned} X_{k\Delta_l} &= X_{(k-1)\Delta_l} + a_{\theta}(X_{(k-1)\Delta_l})\Delta_l + \sigma(X_{(k-1)\Delta_l})V_{k\Delta_l} \\ \bar{X}_{k\Delta_l} &= \bar{X}_{(k-1)\Delta_l} + a_{\theta}(\bar{X}_{(k-1)\Delta_l})\Delta_l + \sigma(\bar{X}_{(k-1)\Delta_l})V_{k\Delta_l} \end{aligned}$$

4. Return $(x_1, \bar{x}_1) \in \mathbb{R}^{2d}$.

Algorithm 3 Simulating a Maximal Coupling of Two Probability Mass Functions on $\{1, \ldots, N\}$.

- 1. Input: Two probability mass functions (PMFs) (r_1^1, \ldots, r_1^N) and (r_2^1, \ldots, r_2^N) on $\{1, \ldots, N\}$.
- 2. Generate $U \sim \mathcal{U}_{[0,1]}$.
- 3. If $U < \sum_{i=1}^{N} \min\{r_1^i, r_2^i\} =: \bar{r}$ then generate $i \in \{1, \ldots, N\}$ according to the probability mass function:

$$r_3^i = \frac{1}{\bar{r}} \min\{r_1^i, r_2^i\},\,$$

and set j = i.

4. Otherwise generate $i \in \{1, ..., N\}$ and $j \in \{1, ..., N\}$ independently according to the probability mass functions

$$r_4^i = \frac{1}{1 - \bar{r}} (r_1^i - \min\{r_1^i, r_2^i\}),$$

and

$$r_5^j = \frac{1}{1 - \bar{r}} (r_2^j - \min\{r_1^j, r_2^j\}),$$

respectively.

5. Output: $(i, j) \in \{1, \dots, N\}^2$. *i*, marginally has PMF r_1^i and *j*, marginally has PMF r_2^j .

Algorithm 4 Driving Coupled Conditional Particle Filter at level 0.

- 1. Input $(x'_{1:n}, \bar{x}'_{1:n}) \in \mathsf{Z}^0$. Set $k = 1, (x^i_0, \bar{x}^i_0) = (x_\star, x_\star), a^i_0 = \bar{a}^i_0 = i$ for $i \in \{1, \dots, N-1\}$.
- 2. Sampling: for $i \in \{1, ..., N-1\}$ sample $(x_k^i, \bar{x}_k^i) | (x_{k-1}^{a_{k-1}^i}, \bar{x}_{k-1}^{\bar{a}_{k-1}^i})$ using the Markov kernel \check{p}_{θ}^0 in Algorithm 2. Set $(x_k^N, \bar{x}_k^N) = (x'_k, \bar{x}'_k)$ and for $i \in \{1, ..., N-1\}$, $(x_{1:k}^i, \bar{x}_{1:k}^i) = ((x_{1:k-1}^{a_{k-1}^i}, x_k^i), (\bar{x}_{1:k-1}^{\bar{a}_{k-1}^i}, \bar{x}_k^i))$. If k = n stop.
- 3. Resampling: Construct the two probability mass functions on $\{1, \ldots, N\}$:

$$r_1^i = \frac{g_\theta(y_k | x_k^i)}{\sum_{j=1}^N g_\theta(y_k | x_k^j)} \quad r_2^i = \frac{g_\theta(y_k | \bar{x}_k^i)}{\sum_{j=1}^N g_\theta(y_k | \bar{x}_k^j)} \quad i \in \{1, \dots, N\}.$$

For $i \in \{1, ..., N-1\}$ sample (a_k^i, \bar{a}_k^i) from the maximum coupling of the two given probability mass functions, using Algorithm 3. Set k = k + 1 and return to the start of 2...

Algorithm 5 The Coupled Conditional Particle Filter at level 0.

- 1. Input $(x_{1:n}, \bar{x}_{1:n}) \in \mathsf{Z}^0$.
- 2. Run Algorithm 4.
- 3. Construct the two probability mass functions on $\{1, \ldots, N\}$:

$$r_1^i = \frac{g_{\theta}(y_n | x_n^i)}{\sum_{j=1}^N g_{\theta}(y_n | x_n^j)} \quad r_2^i = \frac{g_{\theta}(y_n | \bar{x}_n^i)}{\sum_{j=1}^N g_{\theta}(y_n | \bar{x}_n^j)} \quad i \in \{1, \dots, N\}.$$

Sample $(i, j) \in \{1, ..., N\}^2$ from the maximum coupling of the two given probability mass functions, using Algorithm 3. Return $(x_{1:n}^i, \bar{x}_{1:n}^j)$ which are the path of samples at indices i and j in step 2. of Algorithm 4 when k = n.

3.3 Computing $(\Xi^l_{\theta})_{l \in \mathbb{N}}$

We are now concerned with the task of computing $(\Xi_{\theta}^{l})_{l \in \mathbb{N}}$ such that (3.1)-(3.2) are satisfied. Throughout the section $l \in \mathbb{N}$ is fixed. We will generate a Markov chain $\{\check{Z}_{m}^{l}\}_{m \in \mathbb{N}_{0}}$ on the space $\mathsf{Z}^{l} \times \mathsf{Z}^{l-1}$, where $\mathsf{Z}^{l} = \mathsf{X}^{l} \times \mathsf{X}^{l}$ and $\check{Z}_{m}^{l} \in \mathsf{Z}^{l} \times \mathsf{Z}^{l-1}$. In order to construct our Markov chain kernel, as in the previous section, we will need to provide some algorithms. We begin with the Markov kernel $\check{q}^{l} : \Theta \times \mathbb{R}^{4d} \to \mathcal{P}(\mathbb{R}^{\Delta_{l}^{-1}2d} \times \mathbb{R}^{\Delta_{l-1}^{-1}2d})$ which will be needed and whose simulation is described in Algorithm 7. We will also need to sample a coupling for four probability mass functions on $\{1, \ldots, N\}$ and this is presented in Algorithm 8.

To continue onwards, we will consider a generalization of that in Algorithm 4. The driving coupled conditional particle filter at level l is described in Algorithm 10. Now given Algorithms 7-10 we are in a position to give our Markov kernel, $\check{K}^l : \Theta \times Z^l \times Z^{l-1} \to \mathcal{P}(Z^l \times Z^{l-1})$, which we shall call the coupled-CCPF (C-CCPF) and it is given in Algorithm 11. To assist the subsequent discussion, we will introduce the marginal Markov kernel:

$$\check{q}_{\theta}^{(l)}\Big([x_{0}^{l}, x_{0}^{l-1}], d[x_{\Delta_{l}:1}^{l}, x_{\Delta_{l-1}:1}^{l-1}]\Big) := \int_{(\mathbb{R}^{d})^{\Delta_{l}^{-1}} \times (\mathbb{R}^{d})^{\Delta_{l-1}^{-1}}} \check{q}_{\theta}^{l}\Big([(x_{0}^{l}, \bar{x}_{0}^{l}), (x_{0}^{l-1}, \bar{x}_{0}^{l-1})], d[(x_{\Delta_{l}:1}^{l}, \bar{x}_{\Delta_{l}:1}^{l}), (x_{\Delta_{l-1}:1}^{l-1}, \bar{x}_{\Delta_{l-1}:1}^{l-1})]\Big).$$
(3.6)

Given this kernel, one can describe the CCPF at two different levels l, l-1 in Algorithm 9. Algorithm

Algorithm 6 Computing Ξ^0_{θ} .

- 1. Initialize the Markov chain by generating Z_0 using (3.4). Set m = 1
- 2. Generate $Z_m|Z_{m-1}$ using the Markov kernel described in Algorithm 5. If $x_{1:n}(m) = \bar{x}_{1:n}(m)$ stop and return $\Xi_0 = \hat{\pi}_{\theta}^0(G_{\theta}^0)$ as in (3.5). Otherwise set m = m + 1 and return to the start of 2...

Algorithm 7 Simulating the Kernel \check{q}_{θ}^{l} .

- 1. Input $(x_0^l, \bar{x}_0^l, x_0^{l-1}, \bar{x}_0^{l-1}) \in \mathbb{R}^{4d}$ and the level $l \in \mathbb{N}_0$.
- 2. Generate $V_{k\Delta_l} \stackrel{\text{i.i.d.}}{\sim} \mathcal{N}_d(0, \Delta_l I_d)$, for $k \in \{1, \dots, \Delta_l^{-1}\}$.
- 3. Run the two recursions, for $k \in \{1, \ldots, \Delta_l^{-1}\}$:

$$\begin{aligned} X_{k\Delta_l}^l &= X_{(k-1)\Delta_l}^l + a_{\theta}(X_{(k-1)\Delta_l}^l)\Delta_l + \sigma(X_{(k-1)\Delta_l}^l)V_{k\Delta_l} \\ \bar{X}_{k\Delta_l}^l &= \bar{X}_{(k-1)\Delta_l}^l + a_{\theta}(\bar{X}_{(k-1)\Delta_l}^l)\Delta_l + \sigma(\bar{X}_{(k-1)\Delta_l}^l)V_{k\Delta_l}. \end{aligned}$$

4. Run the two recursions, for $k \in \{1, \ldots, \Delta_{l-1}^{-1}\}$:

$$\begin{aligned} X_{k\Delta_{l}}^{l-1} &= X_{(k-1)\Delta_{l}}^{l-1} + a_{\theta}(X_{(k-1)\Delta_{l}}^{l-1})\Delta_{l} + \sigma(X_{(k-1)\Delta_{l}}^{l-1})[V_{(2k-1)\Delta_{l}} + V_{2k\Delta_{l}}] \\ \bar{X}_{k\Delta_{l}}^{l-1} &= \bar{X}_{(k-1)\Delta_{l}}^{l-1} + a_{\theta}(\bar{X}_{(k-1)\Delta_{l}}^{l-1})\Delta_{l} + \sigma(\bar{X}_{(k-1)\Delta_{l}}^{l-1})[V_{(2k-1)\Delta_{l}} + V_{2k\Delta_{l}}]. \end{aligned}$$

5. Return $(x_{\Delta_l:1}^l, \bar{x}_{\Delta_l:1}^l, x_{\Delta_{l-1}:1}^{l-1}, \bar{x}_{\Delta_{l-1}:1}^{l-1}) \in \mathbb{R}^{\Delta_l^{-1}2d} \times \mathbb{R}^{\Delta_{l-1}^{-1}2d}$.

9 details a Markov kernel $\check{C}^l: \Theta \times \mathsf{X}^l \times \mathsf{X}^{l-1} \to \mathcal{P}(\mathsf{X}^l \times \mathsf{X}^{l-1})$ which we will use in the initialization of our Markov chain to be described below.

We will consider the Markov chain $\{\check{Z}_m^l\}_{m\in\mathbb{N}_0}$, with

$$\check{Z}_{m}^{l} = \left((X_{\Delta_{l}:n}^{l}(m), \bar{X}_{\Delta_{l}:n}^{l}(m)), (X_{\Delta_{l-1}:n}^{l-1}(m), \bar{X}_{\Delta_{l-1}:n}^{l-1}(m)) \right),$$

generated by the C-CCPF kernel in Algorithm 11 and with initial distribution

$$\check{\nu}_{\theta}^{l} \Big(d[(x_{\Delta_{l}:n}^{l}, \bar{x}_{\Delta_{l}:n}^{l}), (x_{\Delta_{l-1}:n}^{l-1}, \bar{x}_{\Delta_{l-1}:n}^{l-1})] \Big) = \int_{\mathsf{Z}^{l} \times \mathsf{Z}^{l-1}} \Big(\prod_{k=1}^{n} \check{q}_{\theta}^{(l)} \Big([x_{k-1}^{l,\prime}, x_{k-1}^{l-1,\prime}], d[x_{k-1+\Delta_{l}:k}^{l,\prime}, x_{k-1+\Delta_{l-1}:k}^{l-1,\prime}] \Big) \Big) \times \\
\Big(\prod_{k=1}^{n} \check{q}_{\theta}^{(l)} \Big([\bar{x}_{k-1}^{l,\prime}, \bar{x}_{k-1}^{l-1,\prime}], d[\bar{x}_{k-1+\Delta_{l}:k}^{l,\prime}, \bar{x}_{k-1+\Delta_{l-1}:k}^{l-1,\prime}] \Big) \check{C}_{\theta}^{l} \Big([x_{\Delta_{l}:n}^{l,\prime}, x_{\Delta_{l-1}:n}^{l-1,\prime}], d[x_{\Delta_{l}:n}^{l,\prime}, x_{\Delta_{l-1}:n}^{l-1}] \Big) \times \\
\delta_{\{\bar{x}_{\Delta_{l}:n}^{l,\prime}, \bar{x}_{\Delta_{l-1}:n}^{l-1,\prime}\}} (d[\bar{x}_{\Delta_{l}:n}^{l}, \bar{x}_{\Delta_{l-1}:n}^{l-1}]), \qquad (3.7)$$

where $x_0^{l,\prime} = x_0^{l-1,\prime} = \bar{x}_0^{l,\prime} = \bar{x}_0^{l-1,\prime} = x_{\star}$. An important point, as in the case of Algorithm 5, is that if the two input trajectories in step 1. of Algorithm 11 are equal, i.e. $x_{\Delta_l:n}^l = \bar{x}_{\Delta_l:n}^l$, or $x_{\Delta_{l-1}:n}^{l-1} = \bar{x}_{\Delta_{l-1}:n}^{l-1}$, then the associated output trajectories will also be equal. As before, we define the stopping times associated to the given Markov chain $(\check{Z}_m^l)_{m\in\mathbb{N}_0}, s \in \{l, l-1\}$

$$\tau^{s} = \inf\{m \ge 1 : X^{s}_{\Delta_{s}:n}(m) = X^{s}_{\Delta_{s}:n}(m)\}.$$

Algorithm 8 Simulating a Maximal Coupling of Maximal Couplings associated to Four Probability Mass Functions on $\{1, \ldots, N\}$.

- 1. Input: Four PMFs $(r_1^1, \ldots, r_1^N), \ldots, (r_4^1, \ldots, r_4^N)$ on $\{1, \ldots, N\}$.
- 2. If $r_1^i = r_3^i$ for every $i \in \{1, \ldots, N\}$ and there exists at least one $i \in \{1, \ldots, N\}$ such that $r_2^i \neq r_4^i$ then sample (i_1, i_2) according to the maximal coupling of $(r_1^{i_1}, r_2^{i_2})$ in Algorithm 3. Implement 5. with $r_5^i = r_1^i$ and $r_6^i = r_4^i$, $i \in \{1, \ldots, N\}$ and $i_5 = i_1$. Set $(i_3, i_4) = (i_5, i_6)$ where (i_5, i_6) have been computed from step 5. Go to 7..
- 3. If $r_2^i = r_4^i$ for every $i \in \{1, \ldots, N\}$ and there exists at least one $i \in \{1, \ldots, N\}$ such that $r_1^i \neq r_3^i$ then sample (i_1, i_2) according to the maximal coupling of $(r_1^{i_1}, r_2^{i_2})$ in Algorithm 3. Implement 5. with $r_5^i = r_2^i$ and $r_6^i = r_3^i$, $i \in \{1, \ldots, N\}$ and $i_5 = i_2$. Set $(i_3, i_4) = (i_6, i_5)$ where (i_5, i_6) have been computed from step 5. Go to 7.
- 4. Otherwise implement 6. with $r_{j+6}^i = r_j^i$, $(i, j) \in \{1, ..., N\} \times \{1, ..., 4\}$. Set $(i_1, ..., i_4) = (i_7, ..., i_{10})$ where $(i_7, ..., i_{10})$ have been computed from step 6. Go to 7..
- 5. Conditional Algorithm based on [31].
 - (a) Input two PMFs $(r_5^1, \ldots, r_5^N), (r_6^1, \ldots, r_6^N)$ on $\{1, \ldots, N\}$ and $i_5 \in \{1, \ldots, N\}$ drawn according to r_5 .
 - (b) Sample $U \sim \mathcal{U}_{[0, r^{i_5}]}$. If $U < r_6^{i_5}$ set $i_6 = i_5$ and go to (c). Otherwise go to (b).
 - (c) Sample i'_6 from $r_6^{i'_6}$. Sample $U' \sim \mathcal{U}_{[0, r_6^{i'_6}]}$. If $U' > r_5^{i'_6}$ set $i_6 = i'_6$ and go to (c). Otherwise start (b) again.
 - (d) Output: (i_5, i_6) .
- 6. Sampling Maximal Couplings of Maximal Couplings
 - (a) Input four PMFs $(r_7^1, \ldots, r_7^N), \ldots, (r_{10}^1, \ldots, r_{10}^N)$ on $\{1, \ldots, N\}$. For $j \in \{7, 9\}$ define the PMFs

$$\check{r}_{j}(i_{j}, i_{j+1}) = r_{j}^{i_{j}} \wedge r_{j+1}^{i_{j+1}} + \frac{r_{j}^{i_{j}} - r_{j}^{i_{j}} \wedge r_{j+1}^{i_{j}}}{1 - \sum_{i=1}^{N} r_{j}^{i} \wedge r_{j+1}^{i}} \Big\{ r_{j+1}^{i_{j+1}} - r_{j}^{i_{j+1}} \wedge r_{j+1}^{i_{j+1}} \Big\}.$$

- (b) Sample (i_7, i_8) according to the maximal coupling of $(r_7^{i_7}, r_8^{i_8})$ in Algorithm 3. Generate $U \sim \mathcal{U}_{[0, \tilde{r}_7(i_7, i_8)]}$. If $U < \tilde{r}_9(i_7, i_8)$ set $(i_9, i_{10}) = (i_7, i_8)$ and go to (d). Otherwise go to (c).
- (c) Sample (i'_9, i'_{10}) according to the maximal coupling of $(r_9^{i'_9}, r_{10}^{i'_{10}})$ in Algorithm 3. Sample $U' \sim \mathcal{U}_{[0,\check{r}_9(i'_9,i'_{10})]}$. If $U' > \check{r}_7(i'_9, i'_{10})$ set $(i'_9, i'_{10}) = (i_9, i_{10})$ and go to (d). Otherwise start (c) again.
- (d) Output: (i_7, i_8, i_9, i_{10}) .
- 7. Output: $(i_1, i_2, i_3, i_4) \in \{1, \dots, N\}^4$. i_j , marginally has PMF $r_j^i, j \in \{1, \dots, 4\}$.

Algorithm 9 Coupled Conditional Particle Filter at level $l, l - 1, l \in \mathbb{N}$.

- 1. Input $(x'_{\Delta_l:n}, \bar{x}'_{\Delta_{l-1}:n}) \in \mathsf{X}^l \times \mathsf{X}^{l-1}$. Set $k = 1, (x_0^i, \bar{x}_0^i) = (x_\star, x_\star), a_0^i = \bar{a}_0^i = i$ for $i \in \{1, \dots, N-1\}$.
- 2. Sampling: for $i \in \{1, \dots, N-1\}$ sample $(x_{k-1+\Delta_l:k}^i, \bar{x}_{k-1+\Delta_{l-1}:k}^i)|(x_{k-1}^{a_{k-1}^i}, \bar{x}_{k-1}^{\bar{a}_{k-1}^i})$ using the Markov kernel $\check{q}_{\theta}^{(l)}$ in (3.6). Set $(x_{k-1+\Delta_l:k}^N, \bar{x}_{k-1+\Delta_{l-1}:k}^N) = (x_{k-1+\Delta_l:k}^i, \bar{x}_{k-1+\Delta_{l-1}:k}^i)$ and for $i \in \{1, \dots, N-1\}$, $(x_{\Delta_l:k}^i, \bar{x}_{\Delta_{l-1}:k}^i) = ((x_{\Delta_l:k-1}^{a_{k-1}^i}, x_{k-1+\Delta_{l-1}:k}^i), (\bar{x}_{\Delta_{l-1}:k-1}^{\bar{a}_{k-1}^i}, \bar{x}_{k-1+\Delta_{l-1}:k}^i))$. If k = n go to 4..
- 3. Resampling: Construct the two probability mass functions on $\{1, \ldots, N\}$:

$$r_1^i = \frac{g_{\theta}(y_k | x_k^i)}{\sum_{j=1}^N g_{\theta}(y_k | x_k^j)} \quad r_2^i = \frac{g_{\theta}(y_k | \bar{x}_k^i)}{\sum_{j=1}^N g_{\theta}(y_k | \bar{x}_k^j)} \quad i \in \{1, \dots, N\}$$

For $i \in \{1, ..., N-1\}$ sample (a_k^i, \bar{a}_k^i) from the maximum coupling of the two given probability mass functions, using Algorithm 3. Set k = k + 1 and return to the start of 2...

4. Construct the two probability mass functions on $\{1, \ldots, N\}$:

$$r_1^i = \frac{g_\theta(y_n | x_n^i)}{\sum_{j=1}^N g_\theta(y_n | x_n^j)} \quad r_2^i = \frac{g_\theta(y_n | \bar{x}_n^i)}{\sum_{j=1}^N g_\theta(y_n | \bar{x}_n^j)} \quad i \in \{1, \dots, N\}.$$

Sample $(i, j) \in \{1, ..., N\}^2$ from the maximum coupling of the two given probability mass functions, using Algorithm 3. Return $(x_{\Delta_l:n}^i, \bar{x}_{\Delta_{l-1}:n}^j)$ which are the path of samples at indices *i* and *j* in step 2. when k = n.

Then, setting $m^* \in \{2, 3, ...\}$ one has the following estimator

$$\widehat{\pi}^{s}_{\theta}(G^{s}_{\theta}) := G^{s}_{\theta}(X^{s}_{\Delta_{s}:n}(m^{*})) + \sum_{m=m^{*}+1}^{\tau^{s}-1} \{G^{s}_{\theta}(X^{s}_{\Delta_{s}:n}(m)) - G^{s}_{\theta}(\bar{X}^{s}_{\Delta_{s}:n}(m))\},$$
(3.8)

and one sets $\Xi_{\theta}^{l} = \widehat{\pi}_{\theta}^{l}(G_{\theta}^{l}) - \widehat{\pi}_{\theta}^{l-1}(G_{\theta}^{l-1})$. The procedure for computing Ξ_{θ}^{l} is summarized in Algorithm 12.

3.4 Estimate and Remarks

Given the commentary above we are ready to present the procedure for our unbiased estimate of $\mathfrak{H}_{\theta}^{(ij)}$ for each $(i,j) \in D_{\theta} := \{(i,j) \in \{1,\ldots,d_{\theta}\}^2 : i \leq j\}; \mathfrak{H}_{\theta}$ is a symmetric matrix. The two main Algorithms we will use (Algorithms 6 and 12) are stated in terms of providing Ξ_{θ}^l in terms of one specified function $G_{\theta}^{l,(i)}$ (recall that *i* was suppressed from the notation). However, the algorithms can be run once and provide an unbiased estimate of $\pi_{\theta}^l(G_{\theta}^{l,(i)}) - \pi_{\theta}^{l-1}(G_{\theta}^{l-1,(i)})$ for every $i \in \{1,\ldots,d_{\theta}\}$, of $\pi_{\theta}^l(G_{\theta}^{l,(i)}G_{\theta}^{l,(j)}) - \pi_{\theta}^{l-1}(G_{\theta}^{l-1,(i)}G_{\theta}^{l-1,(j)})$ and $\pi_{\theta}^l(H_{\theta}^{l,(ij)}) - \pi_{\theta}^{l-1}(H_{\theta}^{l-1,(ij)})$ for every $(i,j) \in D_{\theta}$. To that end we will write $\Xi_{\theta}^l(G_{\theta}^{l,(i)}), \Xi_{\theta}^l(G_{\theta}^{l,(i)}G_{\theta}^{l,(j)})$ and $\Xi_{\theta}^l(H_{\theta}^{l,(ij)})$ to denote the appropriate estimators. Our approach consists of the following steps, repeated for $k \in \{1,\ldots,M\}$:

- 1. Generate (L_k, \tilde{L}_k) according to $\mathbb{P}_L \otimes \mathbb{P}_L$.
- 2. Compute $\Xi_{\theta}^{k,0}(G_{\theta}^{0,(i)})$ for every $i \in \{1, \ldots, d_{\theta}\}$ and $\Xi_{\theta}^{k,0}(G_{\theta}^{0,(i)}G_{\theta}^{0,(j)}), \Xi_{\theta}^{k,0}(H_{\theta}^{0,(ij)})$ for every $(i, j) \in D_{\theta}$ using Algorithm 6. Independently, compute $\tilde{\Xi}_{\theta}^{k,0}(G_{\theta}^{0,(i)})$ for every $i \in \{1, \ldots, d_{\theta}\}$ using Algorithm 6.

Algorithm 10 Driving Coupled Conditional Particle Filter at level $l \in \mathbb{N}$.

- 1. Input $((x_{\Delta_l:n}^l, \bar{x}_{\Delta_l:n}^l), (x_{\Delta_{l-1}:n}^{l-1}, \bar{x}_{\Delta_{l-1}:n}^{l-1})) \in \mathbb{Z}^l \times \mathbb{Z}^{l-1}$. Set k = 1, $(x_0^{i,l}, \bar{x}_0^{i,l}) = (x_\star, x_\star) = (x_0^{i,l-1}, \bar{x}_0^{i,l-1}), a_0^{i,l} = \bar{a}_0^{i,l-1} = \bar{a}_0^{i,l-1} = i$ for $i \in \{1, \dots, N-1\}$.
- 2. Sampling: for $i \in \{1, \ldots, N-1\}$ sample

$$\left((x_{k-1+\Delta_l:k}^{i,l},\bar{x}_{k-1+\Delta_l:k}^{i,l}),(x_{k-1+\Delta_{l-1}:k}^{i,l-1},\bar{x}_{k-1+\Delta_{l-1}:k}^{i,l-1})\right)\Big|\left((x_{k-1}^{a_{k-1}^{i,l},l},\bar{x}_{k-1}^{\bar{a}_{k-1}^{i,l},l}),(x_{k-1}^{a_{k-1}^{i,l-1},l-1},\bar{x}_{k-1}^{\bar{a}_{k-1}^{i,l-1},l-1})\right)$$

using the Markov kernel \check{q}^l_θ in Algorithm 7. Set

$$\left((x_{k-1+\Delta_l:k}^{N,l}, \bar{x}_{k-1+\Delta_l:k}^{N,l}), (x_{k-1+\Delta_{l-1}:k}^{N,l-1}, \bar{x}_{k-1+\Delta_{l-1}:k}^{N,l-1}) \right) = \left((x_{k-1+\Delta_l:k}^{l}, \bar{x}_{k-1+\Delta_l:k}^{l}), (x_{k-1+\Delta_{l-1}:k}^{l-1}, \bar{x}_{k-1+\Delta_{l-1}:k}^{l-1}) \right)$$

and for $i \in \{1, ..., N - 1\}$

$$\begin{array}{lll} (x_{\Delta_{l}:k}^{i,l},\bar{x}_{\Delta_{l}:k}^{i,l}) & = & \Big((x_{\Delta_{l}:k-1}^{a_{k-1}^{i,l},l},x_{k-1+\Delta_{l}:k}^{i,l}), (\bar{x}_{\Delta_{k}:k-1}^{\bar{a}_{k-1}^{i,l},l-1},\bar{x}_{k-1+\Delta_{l}:k}^{i,l}) \Big), \\ (x_{\Delta_{l-1}:k}^{i,l-1},\bar{x}_{\Delta_{l-1}:k}^{i,l-1}) & = & \Big((x_{\Delta_{l-1}:k-1}^{a_{k-1}^{i,l-1},l},x_{k-1+\Delta_{l-1}:k}^{i,l-1}), (\bar{x}_{\Delta_{l-1}:k-1}^{\bar{a}_{k-1}^{i,l-1},l-1},\bar{x}_{k-1+\Delta_{l}:k}^{i,l-1}) \Big). \end{array}$$

If k = n stop.

3. Resampling: Construct the four probability mass functions on $\{1, \ldots, N\}$:

$$r_1^i = \frac{g_\theta(y_k | x_k^{i,l})}{\sum_{j=1}^N g_\theta(y_k | x_k^{j,l})} \quad r_3^i = \frac{g_\theta(y_k | \bar{x}_k^{i,l})}{\sum_{j=1}^N g_\theta(y_k | \bar{x}_k^{j,l})} \quad i \in \{1, \dots, N\},$$

and

$$r_{2}^{i} = \frac{g_{\theta}(y_{k}|x_{k}^{i,l-1})}{\sum_{j=1}^{N} g_{\theta}(y_{k}|x_{k}^{j,l-1})} \quad r_{4}^{i} = \frac{g_{\theta}(y_{k}|\bar{x}_{k}^{i,l-1})}{\sum_{j=1}^{N} g_{\theta}(y_{k}|\bar{x}_{k}^{j,l-1})} \quad i \in \{1,\dots,N\}$$

For $i \in \{1, \ldots, N-1\}$ sample $(a_k^{i,l}, a_k^{i,l-1}, \bar{a}_k^{i,l-1})$ using Algorithm 8. Set k = k+1 and return to the start of 2..

Algorithm 11 The Coupled-CCPF at level $l \in \mathbb{N}$.

- $1. \text{ Input } ((x_{\Delta_l:n}^l,\bar{x}_{\Delta_l:n}^l),(x_{\Delta_{l-1}:n}^{l-1},\bar{x}_{\Delta_{l-1}:n}^{l-1})) \in \mathsf{Z}^l \times \mathsf{Z}^{l-1}.$
- 2. Run Algorithm 10.
- 3. Construct the four probability mass functions on $\{1, \ldots, N\}$:

$$r_1^i = \frac{g_{\theta}(y_n | x_n^{i,l})}{\sum_{j=1}^N g_{\theta}(y_n | x_n^{j,l})} \quad r_3^i = \frac{g_{\theta}(y_n | \bar{x}_n^{i,l})}{\sum_{j=1}^N g_{\theta}(y_n | \bar{x}_n^{j,l})} \quad i \in \{1, \dots, N\},$$

and

$$r_{2}^{i} = \frac{g_{\theta}(y_{n}|x_{n}^{i,l-1})}{\sum_{j=1}^{N}g_{\theta}(y_{n}|x_{n}^{j,l-1})} \quad r_{4}^{i} = \frac{g_{\theta}(y_{n}|\bar{x}_{n}^{i,l-1})}{\sum_{j=1}^{N}g_{\theta}(y_{n}|\bar{x}_{n}^{j,l-1})} \quad i \in \{1,\dots,N\}.$$

Sample $(i_1, i_2, i_3, i_4) \in \{1, \ldots, N\}^4$ using Algorithm 8. Return $((x_{\Delta_l:n}^{i_1,l}, \bar{x}_{\Delta_l:n}^{i_3,l}), (x_{\Delta_{l-1}:n}^{i_2,l-1}, \bar{x}_{\Delta_{l-1}:n}^{i_4,l-1}))$ which are the path of samples at indices $i_{1:4}$ in step 2. of Algorithm 10 when k = n.

Algorithm 12 Computing Ξ_{θ}^{l} .

- 1. Initialize the Markov chain by generating \check{Z}_0^l using (3.7). Set m = 1
- 2. Generate $\check{Z}_{m}^{l}|\check{Z}_{m-1}^{l}$ using the Markov kernel described in Algorithm 11. If $x_{\Delta_{l:n}}^{l}(m) = \bar{x}_{\Delta_{l:n}}^{l}(m)$ and $x_{\Delta_{l-1:n}}^{l-1}(m) = \bar{x}_{\Delta_{l-1:n}}^{l-1}(m)$ stop and return $\Xi_{\theta}^{l} = \hat{\pi}_{\theta}^{l}(G_{\theta}^{l}) - \hat{\pi}_{\theta}^{l-1}(G_{\theta}^{l-1})$ where $\hat{\pi}_{\theta}^{s}(G_{\theta}^{s}), s \in \{l, l-1\}$, is as (3.8). Otherwise set m = m + 1 and return to the start of 2..
- 3. If $L_k > 0$ then independently for each $l \in \{1, \ldots, L_k\}$ and independently of step 2. calculate $\Xi_{\theta}^{k,l}(G_{\theta}^{l,(i)})$ for every $i \in \{1, \ldots, d_{\theta}\}$ and $\Xi_{\theta}^{k,l}(G_{\theta}^{l,(i)}G_{\theta}^{l,(j)}), \Xi_{\theta}^{k,l}(H_{\theta}^{l,(ij)})$ for every $(i, j) \in D_{\theta}$ using Algorithm 12.
- 4. If $\tilde{L}_k > 0$ then independently for each $l \in \{1, \ldots, \tilde{L}_k\}$ and independently of steps 2. and 3. calculate $\tilde{\Xi}_{\theta}^{k,l}(G_{\theta}^{l,(i)})$ for every $i \in \{1, \ldots, d_{\theta}\}$ using Algorithm 12.
- 5. Compute for every $(i, j) \in D_{\theta}$

$$\widehat{\mathfrak{H}}_{\theta}^{k,(ij)} = \Big(\sum_{l=0}^{L_k} \frac{\Xi_{\theta}^{k,l}(G_{\theta}^{l,(i)})}{\overline{\mathbb{P}}_L(l)}\Big)\Big(\sum_{l=0}^{\tilde{L}_k} \frac{\tilde{\Xi}_{\theta}^{k,l}(G_{\theta}^{l,(i)})}{\overline{\mathbb{P}}_L(l)}\Big) - \sum_{l=0}^{L_k} \frac{\Xi_{\theta}^{k,l}(G_{\theta}^{l,(i)}G_{\theta}^{l,(j)})}{\overline{\mathbb{P}}_L(l)} - \sum_{l=0}^{L_k} \frac{\Xi_{\theta}^{k,l}(H_{\theta}^{l,(ij)})}{\overline{\mathbb{P}}_L(l)}\Big) - \sum_{l=0}^{L_k} \frac{\Xi_{\theta}^{k,l}(H_{\theta}^{l,(ij)})}{\overline{\mathbb{P}}_L(l)} - \sum_{l=0}^{L_k} \frac{\Xi_{\theta}^{k,l}(H_{\theta}^{l,(ij$$

Then our estimator is for each $(i, j) \in D_{\theta}$

$$\widehat{\mathfrak{H}}_{\theta}^{(ij)} = \frac{1}{M} \sum_{k=1}^{M} \widehat{\mathfrak{H}}_{\theta}^{k,(ij)}.$$
(3.9)

The algorithm and the various settings are described and investigated in details in [18] as well as enhanced estimators. We do not discuss the methodology further in this work.

Proposition 3.1. Assume (D1-2). Then there exists choices of \mathbb{P}_L so that (3.9) is an unbiased and finite variance estimator of $\mathfrak{H}_{\theta}^{(ij)}$ for each $(i, j) \in D_{\theta}$.

Proof. This is the same as [18, Theorem 2], except one must repeat the arguments of that paper given Lemma A.3 in the appendix and given the rate in the proof of Proposition 2.1. Since the arguments and calculations are almost identical, they are omitted in their entirety. \Box

The main point is that the choice of \mathbb{P}_L is as in [18], which is: In the case that σ is constant $\mathbb{P}_L(l) \propto \Delta_l(l+1) \log_2(2+l)^2$ and in the non-constant case $\mathbb{P}_L(l) \propto \Delta_l^{1/2}(l+1) \log_2(2+l)^2$; both choices achieve finite variance and costs to achieve an error of $\mathcal{O}(\epsilon)$ with high-probability as in [27, Propositions 4 and 5].

As we will see in the succeeding section, we will compare our methodology which is based on the C-CCPF to that of another methodology, which is the Δ PF, within particle Markov chain Monte Carlo. Specifically it will be a particle marginal Metropolis Hastings algorithm. We omit such a description of the later, as we only use it as a comparison, but we refer the reader to [11] for a more concrete description. However we emphasis with it, that it is only asymptotically unbiased, in relation to the Hessian identity (2.4).

Remark 3.2. It is important to emphasis that with inverse Hessian, which is required for Newton methodologies, we can debias both the C-CCPF and the ΔPF . This can be achieved by using the same techniques which are presented in the work of Jasra et al. [21].

4 Numerical experiments

In this section we demonstrate that our estimate of the Hessian is unbiased through various different experiments. We consider testing this through the study of the variance and bias of the mean square error, while also provided plots related to the Newton-type learning. Our results will be demonstrated on three underlying diffusion process. Firstly that of a univariate Ornstein–Uhlenbeck process, a multivariate OU process and the Fitzhugh–Nagumo model. We compare our methodology to that of using the ΔPF instead of the coupled-CCPF within our unbiased estimator.

A python package which allows implementation of Hessian estimate (3.9), as well as score estimate in [18] for general partially observed diffusion model can be found in: https://github.com/fangyuan-ksgk/Hessian_Estimate.

4.1 Ornstein–Uhlenbeck process

Our first set of numerical experiments will be conducted on a univariate Ornstein–Uhlenbeck (OU) process, which takes the form

$$dX_t = -\theta_1 X_t dt + \sigma dW_t,$$

$$X_0 = x_0,$$

where $x_0 \in \mathbb{R}^+$ is our initial condition, $\theta_1 \in \mathbb{R}$ is a parameter of interest and $\sigma \in \mathbb{R}$ is the diffusion coefficient. For our discrete observations, we assume that we have Gaussian measurement errors, $Y_t | X_t \sim g_\theta(\cdot | X_t) = \mathcal{N}(X_t, \theta_2)$ for $t \in \{1, \ldots, T\}$ and for some $\theta_2 \in \mathbb{R}^+$. Our observations will be generated with parameter choices defined as $\theta = (\theta_1, \theta_2) = (0.46, 0.38), x_0 = 1$ and T = 500. Throughout the simulation, one observation sequence $\{Y_1, Y_2, \ldots, Y_T\}$ is used. The true distribution of observations can be computed analytically, therefore the Hessian is known. In Figure 1, we present the surface plots comparing the true Hessian with the estimated Hessian, obtained by the Rhee & Glynn estimator (3.9) truncated at discretization level L = 8, this is done by letting $\mathbb{P}_L(l) \propto \Delta_l \mathbb{I}(l \leq L)$. We use $M = 10^4$ to obtain the estimate Hessian surface plot. Both surface plots are evaluated at $\theta_1, \theta_2 \in \{0.2, 0.3, 0.4, \ldots, 1.0\}$. In Figure 2, we test out the convergence of bias of the Hessian estimate (3.9) with respect to its truncated discretization level. This essentially tests the result in Lemma A.2. We uses $L = \{2, 3, 4, 5, 6, 7\}$ and plot the bias against Δ_L .

The bias is obtained by using $M = 10^4$ i.i.d. samples, and taking its entry-wise difference with the true Hessian entry-wise value. Note that the Hessian estimate here is evaluated with true parameter choice. As the parameter θ is two-dimensional, we present four log log plots where the rate represents the fitted slope of log-scaled bias against log-scaled Δ_L . We observe that the Hessian estimate bias is

of order Δ_L^{α} where $\alpha \in \{0.9629, 0.7536, 0.7361, 0.8949\}$ respectively for the four entries, this verifies our result in Lemma A.2. We also compare the wall-clock time cost of obtaining one realization of Hessian estimate (3.9) with the cost of obtaining one realization of score estimate (see [18]), both truncated at same discretization levels $L = \{2, 3, 4, 5, 6, 7\}$, here M = 100. The comparison result is provided on top of Figure 3.

We observe that the cost of obtaining the Hessian estimate. is on average 3 times more expensive than obtaining a Score estimate. The reason for this is that we needs to simulate three CCPF paths in order to obtain one summand in the Hessian estimate, while to estimate the score function, we need only one path. We also record the fitted slope of log-scaled Cost against log-scaled Δ_L for both estimates, the cost for Hessian estimates is roughly proportional to $\Delta_L^{-0.9}$. To verify the rate obtained in Lemma A.3, we compare the variance of the Hessian incremental estimate with respect to discretization level $L \in \{1, 2, 3, 4, 5, 6\}$. The incremental variance is approximated with the sample variance over 10^3 repetitions, and we sum over all 2×2 entries and present the log log plot of the summed variance against Δ_L on the bottom of Figure 3. We observe that the incremental variance is of order $\Delta_L^{1.15}$ for the OU process model. This verifies the result obtained in Lemma A.3. It is known that when truncated, the Rhee & Glynn method essentially serves as a variance reduction method. As a result, compared to the discrete Hessian estimate (2.6), the truncated Hessian estimate (3.9) will require less cost to achieve the same MSE target.

We present on top of Figure 4 the log-log plot of cost against MSE for discrete Hessian estimate (2.6) and the Rhee & Glynn (R & G) Hessian estimate (3.9). We observe that (2.6) requires much less cost for a MSE target compared to (3.9). For (2.6), the cost is proportional to $\mathcal{O}(\epsilon^{-2.974})$ for a MSE target of order $\mathcal{O}(\epsilon^2)$. While for (3.9), the cost is proportional to $\mathcal{O}(\epsilon^{-2.428})$. The average cost ratio between (3.9) and (2.6) under same MSE target is 5.605. On the bottom of Figure 4, we present the log-log plot of cost against MSE for (3.9) and the hessian estimate obtained by the Δ PF method. We observe that under similar MSE target, the latter method on average has costs 5.054 times less than (3.9). In Figure 5, we present the convergence plots for Stochastic Gradient Descent (SGD) method with Score estimate and Newton method with Score & Hessian estimate. For both method, the parameter is initialized at (0.1, 0.1), learning rate for the SGD method is set to 0.002.

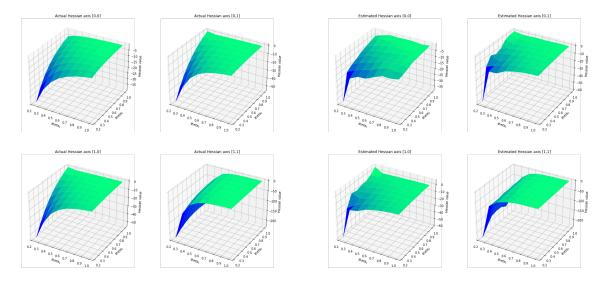


Figure 1: Experiments for the OU model. Left: true values of the Hessian. Right: estimated values of the Hessian.

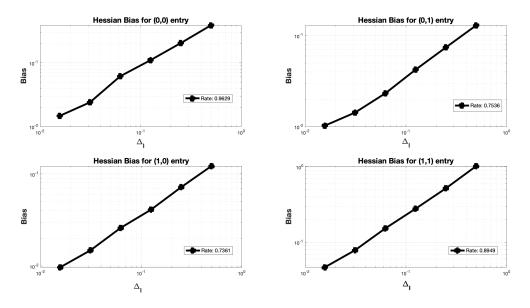


Figure 2: Experiments for the OU model: bias values of Hessian estimate.

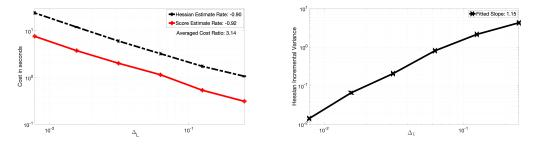


Figure 3: Experiments for the OU model. Top: cost of Hessian & score estimate. Bottom: incremental Hessian estimate variance summed over all entries.

4.2 Multivariate Ornstein-Uhlenbeck process model

Our second model of interest is a two-dimensional OU process defined as

$$\begin{bmatrix} dX_t^{(1)} \\ dX_t^{(2)} \end{bmatrix} = \begin{bmatrix} \theta_1 - \theta_2 X_t^{(1)} \\ -\theta_3 X_t^{(2)} \end{bmatrix} dt + \begin{bmatrix} \sigma_1 \\ \sigma_2 \end{bmatrix} dW_t, \qquad X_0 = x_0.$$

where $x_0 \in \mathbb{R}^2$ is the initial condition and $(\sigma_1, \sigma_2) \in \mathbb{R}^+ \times \mathbb{R}^+$ are the diffusion coefficients. We assume Gaussian measurement errors, $Y_t | X_t \sim g_\theta(\cdot | X_t) = \mathcal{N}_2(X_t, \theta_4 I_2)$ where I_2 is a two-dimensional Identity matrix. We generate one sequence of observations up to time T = 500 with parameter choice $\theta = (\theta_1, \theta_2, \theta_3, \theta_4) = (0.48, 0.78, 0.37, 0.32), \sigma_1 = 0.8, \sigma_2 = 0.6, x_0 = (1, 1)^T$. As before, we study various properties of (3.9) with the true parameter choice. In Figure 6, we present the log-log plot of bias against Δ_L for (3.9), where the five points are evaluated with $L \in \{2, 3, 4, 5, 6\}$. The bias is approximated by the difference between (3.9) and the true Hessian with $M = 10^4$, we sum over all entry-wise bias and present it on the plot. We observe that the summed bias is of order $\Delta_L^{0.972}$. This verifies result in Lemma A.2. On top of Figure 7, we present a log-log plot of cost against Δ_L for (3.9) and the R&G score estimate both with M = 10. The experiments is done over $L \in \{2, 3, 4, 5, 6\}$. We observe that the cost of (3.9) is proportional to $\Delta_L^{-0.866}$. This rate is similar to that of the score estimate, on average the cost ratio

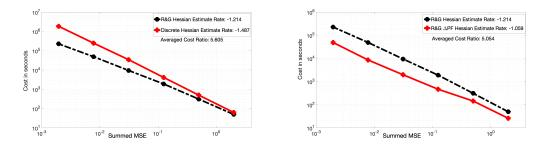


Figure 4: Hessian estimate cost against summed MSE for the OU model

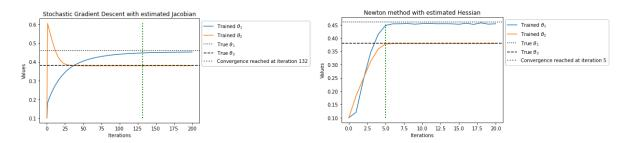


Figure 5: Parameter estimate for the OU model. Top: SGD with score estimate. Bottom: Newton method with score & Hessian estimate.

between (3.9) and the score estimate is 3.495.

In Figure 7, we present on the bottom the log-log plot of summed incremental variance of Hessian estimate against Δ_L for $L \in \{2, 3, 4, 5, 6\}$. We compute the entry-wise sample variance of the incremental Hessian estimate for 10^3 times, and plot the summed variance against Δ_L . We observe that the Hessian incremental variance is proportional to $\Delta_L^{1.068}$. This verifies the result in Lemma A.3. On top of Figure 8, we present the log-log plot of the cost against MSE for (3.9) and (2.6), where the MSE is approximated through averaging over 10^3 i.i.d. repetitions of both estimators. We observe that under a summed MSE target of $\mathcal{O}(\epsilon^2)$, the cost for (3.9) is of order $\mathcal{O}(\epsilon^{-2.362})$, while the cost for (2.6) is of order $\mathcal{O}(\epsilon^{-2.958})$. On average, the cost ratio between (2.6) and (3.9) is 3.575. This verifies the variance reduction effect of truncated R&G scheme. On bottom of Figure 8, we present the log-log plot of the cost against MSE for (3.9) and hessian estimate using ΔPF . We observe that under a similar MSE target, the latter method on average costs 3.165 times less than that of (3.9). In Figure 9, we present the convergence plots for SGD and Newton method. Both the score estimate and the Hessian estimate (3.9) is obtained with $M = 2 \times 10^3$, truncated at level L = 8. The learning rate for the SGD is set to 0.005. The training reach convergence when the relative Euclidean distance between trained and true θ is no bigger than 0.02. We initialize the training parameter at (0.1, 0.1, 0.1, 0.1), we observe that the SGD method reaches convergence with 122 iterations, while the Modified Newton method reaches convergence with 4 iterations. The actual training time until convergence for the Newton method is roughly 7.6 times faster than the SGD method.

4.3 FitzHugh–Nagumo model

Our next model will be a two-dimensional ordinary differential equation, which arises in neuroscience, known as the FitzHugh–Nagumo (FHN) model [7, 12]. It is concerned with the membrane potential of a neuron and a (latent) recovery variable modeling the ion channel kinetics. We consider a stochastic perturbed extended version, given as

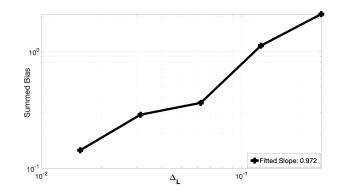


Figure 6: Hessian estimate bias summed over all entries for the multivariate OU diffusion model.

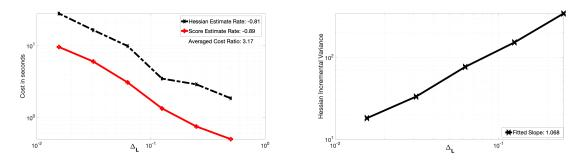


Figure 7: Experiments for the Multivariate OU diffusion model. Top: cost of Hessian & score estimate. Bottom: incremental Hessian estimate variance summed over all entries.

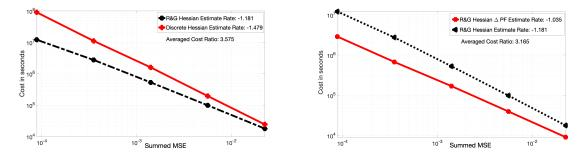


Figure 8: Hessian estimate cost against summed MSE for the multivariate OU diffusion model.

$$\begin{bmatrix} dX_t^{(1)} \\ dX_t^{(2)} \end{bmatrix} = \begin{bmatrix} \theta_1 (X_t^{(1)} - (X_t^{(1)})^3 - X_t^{(2)}) \\ \theta_2 X_t^{(1)} - X_t^{(2)} + \theta_3 \end{bmatrix} dt + \begin{bmatrix} \sigma_1 \\ \sigma_2 \end{bmatrix} dW_t, \qquad X_0 = u_0$$

for the discrete observations, we assume Gaussian measurement errors, $Y_t|X_t \sim g_\theta(\cdot|X_t) = \mathcal{N}_2(X_t, \theta_4 I_2)$, where $(\theta_1, \theta_2, \theta_3, \theta_4) \in \mathbb{R}^+ \times \mathbb{R} \times \mathbb{R} \times \mathbb{R}^+$, $(\sigma_1, \sigma_2) \in \mathbb{R}^+ \times \mathbb{R}^+$ are the diffusion coefficients and, as before, $\{W_t\}_{t\geq 0}$ is a Brownian motion. We generate one observation sequence with parameter choices $\theta = (\theta_1, \theta_2, \theta_3, \theta_4) = (0.89, 0.98, 0.5, 0.79), \sigma = (0.2, 0.4)$. As the true distribution of the observation is not available analytically, we uses L = 10 to simulate out $\{Y_1, Y_2, ..., Y_T\}$ where T = 500. In Figure 10, we compared the bias of (3.9), truncated at discretization level $L \in \{2, 3, 4, 5, 6, 7\}$ and plot it against Δ_L (log-log plot). The summed bias is obtained by taking element-wise difference between average of 10^3

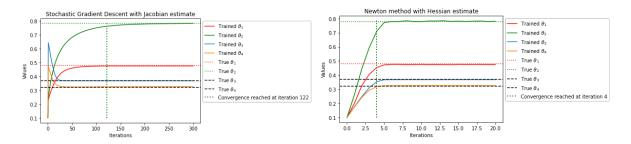


Figure 9: Parameter estimate for the multivariate OU model. Top: SGD with the score estimate. Bottom: Newton method with score & Hessian estimate.

i.i.d. realizations of the Hessian estimate and the true Hessian, then summed over all the element-wise difference. The true Hessian is approximated by (3.9) with $M = 10^4$ and L = 10. We observe that the summed bias is of order $\mathcal{O}(\Delta_L^{1.402})$. This verifies the result in Lemma A.2. At the top of Figure (11), we present the log-log plot of cost against Δ_L for (3.9) and the R&G score estimate both with M = 10. The experiments is done over $L \in \{2, 3, 4, 5, 6, 7\}$. We observe that the cost of (3.9) is of order $\mathcal{O}(\Delta_L^{-0.866})$, while the cost for score estimate is of order $\mathcal{O}(\Delta_L^{-0.867})$. The average cost ratio between (3.9) and the score estimate is 3.495. In the bottom of Figure 11, we present the log-log plot of the summed incremental variance with Δ_L , where $L \in \{2, 3, 4, 5, 6, 7\}$. We observe that the summed incremental variance is of order $\mathcal{O}(\Delta_L^{-1.18})$. This verifies the result in Lemma A.3.

At the top of Figure 12 we present a log-log plot of the cost against the summed MSE of 3.9 over all entries for both (3.9) and (2.6). We observe that under a MSE target of ϵ^2 , (3.9) requires cost of order $\mathcal{O}(\epsilon^{-2.482})$, while (2.6) requires cost of order $\mathcal{O}(\epsilon^{-2.97})$. The average cost ratio between (3.9) and (2.6) under same MSE target is 3.987. This verifies the variance reduction effect of truncated R&G scheme. On the bottom of Figure 12 we present a log-log plot of cost against summed MSE for (3.9) and Hessian estimate using the Δ PF. We observe that under similar MSE target, the latter method on average costs 4.627 times less than that of (3.9). In Figure 13, we present the convergence plots of SGD and the modified Newton method. For the modified Newton method, we set all the off-diagonal entries to zero for the Hessian estimate, and add 0.0001 to the diagonal entries to avoid singularity. When the L_2 norm of the score is smaller than 0.1, we scale the searching step by a learning rate of 0.002. Both the score estimate and the Hessian estimate (3.9) is obtained with $M = 2 \times 10^3$, truncated at level L = 8. The learning rate for the SGD is set to 0.001. The training reach convergence when the relative Euclidean distance between trained and true θ is no bigger than 0.02. We initialize the training parameter at (0.8, 0.8, 0.8, 0.8), we observe that the SGD method reaches convergence with 247 iterations, while the modified Newton method reaches convergence with 5 iterations.

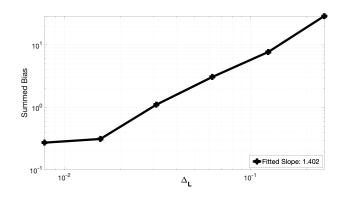


Figure 10: Hessian estimate bias summed over all entries for the FHN model.

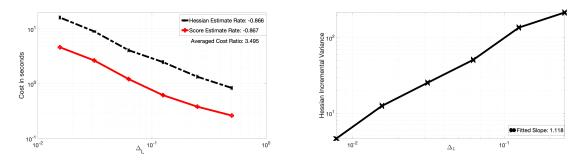


Figure 11: Experiments for the FHN model. Top: cost of Hessian & score estimate. Bottom: incremental Hessian estimate variance summed over all entries.

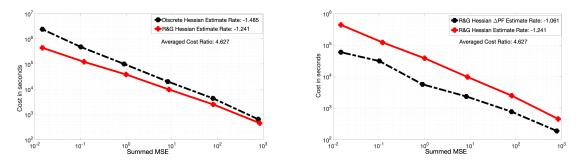


Figure 12: Hessian Estimate Cost against summed MSE for FHN model.

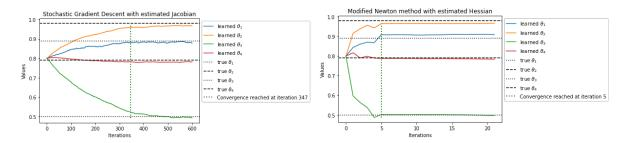


Figure 13: Parameter estimate for the FHN model. Top: SGD with score estimate. Bottom: modified Newton method with score & Hessian estimate.

5 Summary

In this work we were interested in developing an unbiased estimator of the Hessian, related to partially observed diffusion processes. This task is of interest, as computing the Hessian is primarily biased, due to its computational cost, but also its has improved convergence over the score function. We presented a general expression for the Hessian and proved, in the limit of discretization level, that it is consistent with the continuous-form. We demonstrated that we were able to reduce the bias, arising from the discretization. This was shown through various numerical experiments that were tested on a range of diffusion processes. This not only highlighted the reduction in bias, but that convergence is better compared to computing and using the score function. In terms of research directions beyond what we have done, it would be nice firstly to extend this to more complicated diffusion models, such as ones arising in mathematical finance [15, 16]. Such diffusion models would be rough volatility models. Another potential direction would be to consider diffusion bridges, and analyze how one can could use the tools here and adapt them. This has been of interest, with recent works such as [26, 29]. Finally one could aim to

Acknowledgments

This work was supported by KAUST baseline funding.

A Proofs for Proposition 2.1

In this Section we will consider a diffusion process $\{X_t^x\}_{t\geq 0} = \mathbf{X}_T^x$ which follows (2.1) and has an initial condition $X_0 = x \in \mathbb{R}^d$ and we will also consider Euler discretizations (2.5), at some given level l, which are driven by the same Brownian motion as $\{X_t^x\}_{t\geq 0}$ and the same initial condition, written $(\tilde{X}_{\Delta_l}^x, \tilde{X}_{2\Delta_l}^x, \ldots)$. We also consider another diffusion process $\{X_t^x\}_{t\geq 0}$ which also follows (2.1), initial condition $X_0 = x_* \in \mathbb{R}^d$ with the same Brownian motion as $\{X_t^x\}_{t\geq 0}$ and associated Euler discretizations, at level l, which are driven by the same Brownian motion as $\{X_t^x\}_{t\geq 0}$ and the same initial condition, written $(\tilde{X}_{\Delta_l}^x, \tilde{X}_{2\Delta_l}^x, \ldots)$. The use of signifying the initial condition will be made apparent later on in the appendix. The expectation operator for the described process is written \mathbb{E}_{θ} .

We require the following additional assumption called (D2) and all derivatives are assumed to be well-defined.

- $[\Sigma^{-1}]^{j,k} \in \mathcal{B}_b(\mathbb{R}^d) \cap \operatorname{Lip}_{\|\cdot\|_2}(\mathbb{R}^d) \ (j,k) \in \{1,\ldots,d\}^2.$
- For any $\theta \in \Theta$, $a_{\theta}^{j} \in \mathcal{B}_{b}(\mathbb{R}^{d})$, $\sigma^{j,k} \in \mathcal{B}_{b}(\mathbb{R}^{d})$, $(j,k) \in \{1,\ldots,d\}^{2}$.
- For any $\theta \in \Theta$, there exists $0 < \underline{C} < \overline{C} < +\infty$ such that for any $(x, y) \in \mathbb{R}^d \times \mathbb{R}^{d_y}$, $\underline{C} \le g_{\theta}(y|x) \le \overline{C}$. In addition for any $(\theta, y) \in \Theta \times \mathbb{R}^{d_y}$, $g_{\theta}(y|\cdot) \in \operatorname{Lip}_{\|\cdot\|_2}(\mathbb{R}^d)$.
- For any $(\theta, y) \in \Theta \times \mathbb{R}^{d_y}, \frac{\partial}{\partial \theta^{(i)}} (\log\{g_\theta(y|\cdot)\}) \in \mathcal{B}_b(\mathbb{R}^d) \cap \operatorname{Lip}_{\|\cdot\|_2}(\mathbb{R}^d), i \in \{1, \ldots, d_\theta\}.$
- For any $\theta \in \Theta$,

(i, k

$$\frac{\partial}{\partial \theta^{(i)}} (b^{(j)}_{\theta}), \frac{\partial}{\partial \theta^{(i)}} (b^{(j)}_{\theta})^2, \frac{\partial^2}{\partial \theta^{(i)} \partial \theta^{(k)}} (b^{(j)}_{\theta}), \frac{\partial^2}{\partial \theta^{(i)} \partial \theta^{(k)}} (b^{(j)}_{\theta})^2 \in \mathcal{B}_b(\mathbb{R}^d) \cap \operatorname{Lip}_{\|\cdot\|_2}(\mathbb{R}^d)$$

(j) $\in \{1, \dots, d_{\theta}\}^2 \times \{1, \dots, d\}.$

The following result is proved in [18] and is Lemma 1 of that article.

Lemma A.1. Assume (D1-2). Then for any $(n, r, \theta, i) \in \mathbb{N} \times [1, \infty) \times \Theta \times \{1, \ldots, d_{\theta}\}$, there exists a $C < \infty$ such that for any $(l, x) \in \mathbb{N}_0 \times \mathbb{R}^d$

$$\mathbb{E}_{\theta}[|G_{\theta}^{l}(\mathbf{X}_{T}^{l,x})^{(i)} - G_{\theta}(\mathbf{X}_{T}^{x})^{(i)}|^{r}]^{1/r} \leq C\Delta_{l}^{1/2}.$$

We have the following result which can be proved using very similar arguments to Lemma A.1.

Lemma A.2. Assume (D1-2). Then for any $(n, r, \theta, i, j) \in \mathbb{N} \times [1, \infty) \times \Theta \times \{1, \ldots, d_{\theta}\}^2$, there exists a $C < \infty$ such that for any $(l, x) \in \mathbb{N}_0 \times \mathbb{R}^d$:

$$\mathbb{E}_{\theta}[|\varphi_{\theta}(\widetilde{X}_{1:n}^{x})G_{\theta}^{l}(\mathbf{X}_{T}^{l,x})^{(i)} - \varphi_{\theta}(X_{1:n}^{x})G_{\theta}(\mathbf{X}_{T}^{x})^{(i)}|^{r}]^{1/r} \leq C\Delta_{l}^{1/2}, \\ \mathbb{E}_{\theta}[|\varphi_{\theta}(\widetilde{X}_{1:n}^{x})H_{\theta}^{l}(\mathbf{X}_{T}^{l,x})^{(ij)} - \varphi_{\theta}(X_{1:n}^{x})H_{\theta}(\mathbf{X}_{T}^{x})^{(ij)}|^{r}]^{1/r} \leq C\Delta_{l}^{1/2}, \\ \mathbb{E}_{\theta}[|\varphi_{\theta}(\widetilde{X}_{1:n}^{x})G_{\theta}^{l}(\mathbf{X}_{T}^{l,x})^{(i)}G_{\theta}^{l}(\mathbf{X}_{T}^{l,x})^{(j)} - \varphi_{\theta}(X_{1:n}^{x})G_{\theta}(\mathbf{X}_{T}^{x})^{(i)}G_{\theta}(\mathbf{X}_{T}^{x})^{(j)}|^{r}]^{1/r} \leq C\Delta_{l}^{1/2}.$$

Proof of Proposition 2.1. In the following proof we will suppress the initial condition from the notation. We have

$$\mathfrak{H}_{\theta}^{l,(ij)} - \mathfrak{H}_{\theta}^{(ij)} = \sum_{j=1}^{3} T_j$$

where

$$T_1 = \frac{\mathbb{E}_{\theta}[\varphi_{\theta}(\tilde{X}_{1:n})G_{\theta}^{l}(\mathbf{X}_{T}^{l})^{(i)}]}{\mathbb{E}_{\theta}[\varphi_{\theta}(\tilde{X}_{1:n})]} \frac{\mathbb{E}_{\theta}[\varphi_{\theta}(\tilde{X}_{1:n})G_{\theta}^{l}(\mathbf{X}_{T}^{l})^{(j)}]}{\mathbb{E}_{\theta}[\varphi_{\theta}(\tilde{X}_{1:n})]} - \frac{\mathbb{E}_{\theta}[\varphi_{\theta}(X_{1:n})G_{\theta}(\mathbf{X}_{T})^{(i)}]}{\mathbb{E}_{\theta}[\varphi_{\theta}(X_{1:n})]} \frac{\mathbb{E}_{\theta}[\varphi_{\theta}(X_{1:n})G_{\theta}(\mathbf{X}_{T})^{(j)}]}{\mathbb{E}_{\theta}[\varphi_{\theta}(X_{1:n})]},$$

$$T_{2} = \frac{\mathbb{E}_{\theta}[\varphi_{\theta}(\tilde{X}_{1:n})G_{\theta}^{l}(\mathbf{X}_{T}^{l})^{(i)}G_{\theta}^{l}(\mathbf{X}_{T}^{l})^{(j)}]}{\mathbb{E}_{\theta}[\varphi_{\theta}(\tilde{X}_{1:n})]} - \frac{\mathbb{E}_{\theta}[\varphi_{\theta}(X_{1:n})G_{\theta}(\mathbf{X}_{T})^{(i)}G_{\theta}(\mathbf{X}_{T})^{(j)}]}{\mathbb{E}_{\theta}[\varphi_{\theta}(X_{1:n})]},$$

$$T_3 = \frac{\mathbb{E}_{\theta}[\varphi_{\theta}(X_{1:n})H_{\theta}^{l}(\mathbf{X}_{T}^{l})^{(ij)}]}{\mathbb{E}_{\theta}[\varphi_{\theta}(\tilde{X}_{1:n})]} - \frac{\mathbb{E}_{\theta}[\varphi_{\theta}(X_{1:n})H_{\theta}(\mathbf{X}_{T})^{(ij)}]}{\mathbb{E}_{\theta}[\varphi_{\theta}(X_{1:n})]}.$$

We remark that

$$|\mathbb{E}_{\theta}[\varphi_{\theta}(\widetilde{X}_{1:n})] - \mathbb{E}_{\theta}[\varphi_{\theta}(X_{1:n})]| \le C\Delta_{l}^{1/2},\tag{A.1}$$

by using (D2) and convergence of Euler approximations of diffusions. For T_1 we have

$$T_{1} = \left(\frac{\mathbb{E}_{\theta}[\varphi_{\theta}(\tilde{X}_{1:n})G_{\theta}^{l}(\mathbf{X}_{T}^{l})^{(i)}]}{\mathbb{E}_{\theta}[\varphi_{\theta}(\tilde{X}_{1:n})]} - \frac{\mathbb{E}_{\theta}[\varphi_{\theta}(X_{1:n})G_{\theta}(\mathbf{X}_{T})^{(i)}]}{\mathbb{E}_{\theta}[\varphi_{\theta}(X_{1:n})]}\right) \frac{\mathbb{E}_{\theta}[\varphi_{\theta}(\tilde{X}_{1:n})G_{\theta}^{l}(\mathbf{X}_{T}^{l})^{(j)}]}{\mathbb{E}_{\theta}[\varphi_{\theta}(\tilde{X}_{1:n})]} + \frac{\mathbb{E}_{\theta}[\varphi_{\theta}(X_{1:n})G_{\theta}(\mathbf{X}_{T})^{(i)}]}{\mathbb{E}_{\theta}[\varphi_{\theta}(X_{1:n})]} \left(\frac{\mathbb{E}_{\theta}[\varphi_{\theta}(\tilde{X}_{1:n})G_{\theta}^{l}(\mathbf{X}_{T}^{l})^{(j)}]}{\mathbb{E}_{\theta}[\varphi_{\theta}(\tilde{X}_{1:n})]} - \frac{\mathbb{E}_{\theta}[\varphi_{\theta}(X_{1:n})G_{\theta}(\mathbf{X}_{T})^{(j)}]}{\mathbb{E}_{\theta}[\varphi_{\theta}(X_{1:n})]}\right).$$

So one can easily deduce by [18, Theorem 1] and (D2) that for some C that does not depend upon l

$$T_1 \le C\Delta_l^{1/2}$$

Now for any real numbers, a, b, c, d with b, d non-zero we have the simple identity

$$\frac{a}{b} - \frac{c}{d} = \frac{a}{bd}[d-b] + \frac{1}{d}[a-c].$$

So for T_2, T_3 combining this identity with Lemma A.2, (A.1) and (D2) one can easily conclude that for some C that does not depend upon l

$$\max\{T_2, T_3\} \le C\Delta_l^{1/2}.$$

From here the proof is easily concluded.

We end the section with a couple of results which are more-or-less direct Corollaries of [18, Remarks 1 & 2]. We do not prove them.

Lemma A.3. Assume (D1-2). Then for any $(i, j, r, \theta) \in \{1, \ldots, d_{\theta}\}^2 \times [1, \infty) \times \Theta$, there exists a $C < \infty$ such that for any $(l, x, x_{\star}) \in \mathbb{N} \times \mathbb{R}^{2d}$

$$\mathbb{E}_{\theta}[|H_{\theta}^{l}(\mathbf{X}_{T}^{l,x})^{(ij)} - H_{\theta}^{l-1}(\mathbf{X}_{T}^{l-1,x_{\star}})^{(ij)}|^{r}]^{1/r} \leq C\left(\Delta_{l}^{1/2} + \|x - x_{\star}\|_{2}\right)$$
$$\mathbb{E}_{\theta}[|G_{\theta}^{l}(\mathbf{X}_{T}^{l,x})^{(i)}G_{\theta}^{l}(\mathbf{X}_{T}^{l,x})^{(j)} - G_{\theta}^{l-1}(\mathbf{X}_{T}^{l-1,x_{\star}})^{(i)}G_{\theta}^{l-1}(\mathbf{X}_{T}^{l-1,x_{\star}})^{(j)}|^{r}]^{1/r} \leq C\left(\Delta_{l}^{1/2} + \|x - x_{\star}\|_{2}\right).$$

References

- N. Agarwal, B. Bullins and E. Hazan. Second-order stochastic optimization for machine learning in linear time. Journal of Machine Learning Research, 18, 1–40, 2017.
- [2] C. Andrieu, A. Doucet, and R. Holenstein. Particle Markov chain Monte Carlo methods. J. R. Stat. Soc. Ser. B Stat. Methodol., 72(3):269–342, 2010. 2, 7
- [3] C. Andrieu, A. Lee, and M. Vihola. Uniform ergodicity of the iterated conditional SMC and geometric ergodicity of particle Gibbs samplers. *Bernoulli*, 24(2):842–872, 2018.
- [4] A. Bain and D. Crisan. Fundamentals of Stochastic Filtering. Springer, New York, 2009. 1
- [5] A. Beskos and G. O. Roberts. Exact simulation of diffusions. The Annals of Applied Probability, 15(4): 2422-2444, 2005. 1
- [6] A. Beskos, O. Papaspiliopoulos, and G. O. Roberts. Retrospective exact simulation of diffusion sample paths with applications. *Bernoulli*, 12(6):1077–1098, 2006. 1
- [7] J. Bierkens, F. van der Meulen and M. Schauer. Simulation of elliptic and hypo-elliptic conditional diffusions. Adv. Appl. Probab., 52, 173–212, 2020. 18
- [8] J. Blanchet and F. Zhang. Exact simulation for multivariate Ito diffusions. arXiv preprint arXiv:1706.05124, 2017 1
- [9] R. H. Byrd, G. M. Chin, W. Neveitt, and J. Nocedal. On the Use of stochastic Hessian information in optimization methods for machine learning. SIAM J. Optim., 21(3), 977–995, 2011. 2
- [10] O. Cappé, E. Moulines, and T. Ryden. Inference in Hidden Markov Models. 580 Springer, New York, 2005. 1
- [11] N. K. Chada, J. Franks, A Jasra, K. J. H. Law and M. Vihola. Unbiased inference for discretely observed hidden Markov model diffusions. SIAM/ASA J. Unc. Quant., 9 (2), 763–787, 2021. 2, 15
- [12] S. Ditlevsen and A. Samson. Hypoelliptic diffusions: filtering and inference from complete and partial observations. J. R. Stat. Soc. Ser. B Stat. Methodol., 81(2): 361–384, 2019. 18
- [13] P. Fearnhead, O. Papaspiliopoulos, and G. O. Roberts. Particle filters for partially observed diffusions. J. R. Stat. Soc. Ser. B Stat. Methodol., 70(4):755–777, 2008 1
- [14] P. Fearnhead, O. Papaspiliopoulos, G. O. Roberts, and A. Stuart. Random-weight particle filtering of continuous time processes. J. R. Stat. Soc. Ser. B Stat. Methodol., 72(4):497–512, 2010. 1
- [15] J. Gatheral. The volatility surface: a practitioner's guide. John Wiley & Sons, 2006. 22
- [16] J. Gatheral, T. Jaisson, and M. Rosenbaum. Volatility is Rough. Quant. Finance, 933–949, 2018.
 22
- [17] P. W. Glynn and C.H. Rhee. Exact estimation for Markov chain equilibrium expectations. Journal of Applied Probability, 51(A):377–389, 2014 1
- [18] J. Heng, J. Houssineau and A. Jasra. On unbiased score estimation for partially observed diffusions. arXiv: 2105:04912, 2021. 2, 3, 6, 14, 15, 16, 22, 23
- [19] J. Heng, A. Jasra, K. J. Law, and A. Tarakanov. On unbiased estimation for discretized models. arXiv preprint arXiv:2102.12230, 2021. 2
- [20] P. Jacob, F. Lindstein and T. Schön. Smoothing with couplings of conditional particle filters. J. Amer. Statist. Assoc. 115, 721–729, 2021. 6

- [21] A. Jasra, K. J. H Law and F. Yu. Unbiased filtering for a class of partially observed diffusion processes. Adv. Appl. Probab., (to appear), 2021. 2, 15
- [22] A. Jasra, K. Kamatani, K. J. H. Law and Y. Zhou. Bayesian static parameter estimation for partially observed diffusions via multilevel Monte Carlo. SIAM J. Sci. Comp., 40, A887-A902, 2018. 2
- [23] P. E. Kloeden and E. Platen. Numerical solution of stochastic differential equations. volume 23. Springer Science & Business Media, 2013 1
- [24] A. Majda and X. Wang. Non-linear Dynamics and Statistical Theories for Basic Geophysical Flows, Cambridge University Press, 2006. 1
- [25] D. Mcleish. A general method for debiasing a Monte Carlo. Monte Carlo Methods and Applications, 17: 301–315, 2011. 1
- [26] F. van der Meulen and M. Schauer. Bayesian estimation of incompletely observed diffusions. Stochastic, 90(5), 641–662, 2018. 22
- [27] C. H. Rhee and P. Glynn. Unbiased estimation with square root convergence for SDE models. Op. Res. 63, 1026–1043, 2016. 1, 15
- [28] L. M. Ricciardi. Diffusion Processes and Related Topics in Biology. Springer, Lecture Notes in Biomathematics, 1977. 1
- [29] M. Schauer, F. Van Der Meulen, and H. Van Zanten. Guided proposals for simulating multidimensional diffusion bridges. *Bernoulli*, 23(4A):2917–2950, 2017. 22
- [30] S. E. Shreve. Stochastic calculus for finance II: Continuous-time model. Springer Science & Business Media, 2004. 1
- [31] H. Thorisson Coupling, stationarity, and regeneration. Springer: New York, 2002. 11
- [32] M. Vihola. Unbiased estimators and multilevel Monte Carlo. Op. Res., 66, 448–462, 2018. 1, 6