A 99-minute Double-lined White Dwarf Binary from SDSS-V

VEDANT CHANDRA,^{1,2} HSIANG-CHIH HWANG,¹ NADIA L. ZAKAMSKA,¹ BORIS T. GÄNSICKE,³ J. J. HERMES,⁴ AXEL SCHWOPE,⁵ CARLES BADENES,⁶ GAGIK TOVMASSIAN,⁷ EVAN B. BAUER,² DAN MAOZ,⁸ MATTHIAS R. SCHREIBER,^{9,10} ODETTE F. TOLOZA,^{3,9,10} KEITH P. INIGHT,³ HANS-WALTER RIX,¹¹ AND WARREN R. BROWN¹²

¹Department of Physics & Astronomy, Johns Hopkins University, 3400 N Charles St, Baltimore, MD 21218, USA

²Center for Astrophysics | Harvard & Smithsonian, 60 Garden St, Cambridge, MA 02138, USA

³Department of Physics, University of Warwick, Coventry, CV4 7AL, UK

⁴Department of Astronomy, Boston University, 725 Commonwealth Ave., Boston, MA 02215, USA

⁵Leibniz-Institut für Astrophysik Potsdam (AIP), An der Sternwarte 16, 14482 Potsdam, Germany

⁶Department of Physics and Astronomy, University of Pittsburgh, 3941 O'Hara St, Pittsburgh, PA 15260, USA

⁷ Instituto de Astronomia, Universidad Nacional Autonoma de Mexico, Apdo. Postal 877, Ensenada, Baja California 22800, Mexico

⁸School of Physics and Astronomy, Tel-Aviv University, Tel-Aviv 6997801, Israel

⁹Departamento de Física, Universidad Técina Federico Santa María, Avenida España 1680, Valparaíso, Chile

¹⁰ Millennium Nucleus for Planet Formation (NPF), Valparaíso, Chile

¹¹Max-Planck-Institut für Astronomie, Königstuhl 17, D-69117 Heidelberg, Germany

¹²Smithsonian Astrophysical Observatory, 60 Garden Street, Cambridge, MA 02138 USA

ABSTRACT

We report the discovery of SDSS J133725.26+395237.7 (hereafter SDSS J1337+3952), a double-lined white dwarf (WD+WD) binary identified in early data from the fifth generation Sloan Digital Sky Survey (SDSS-V). The double-lined nature of the system enables us to fully determine its orbital and stellar parameters with follow-up Gemini spectroscopy and *Swift* UVOT ultraviolet fluxes. The system is nearby (d = 113 pc), and consists of a $0.51 M_{\odot}$ primary and a $0.32 M_{\odot}$ secondary. SDSS J1337+3952 is a powerful source of gravitational waves in the millihertz regime, and will be detectable by future space-based interferometers. Due to this gravitational wave emission, the binary orbit will shrink down to the point of interaction in $\approx 220 \text{ Myr}$. The inferred stellar masses indicate that SDSS J1337+3952 will likely not explode as a Type Ia supernova (SN Ia). Instead, the system will probably merge and evolve into a rapidly rotating helium star, and could produce an under-luminous thermonuclear supernova along the way. The continuing search for similar systems in SDSS-V will grow the statistical sample of double-degenerate binaries across parameter space, constraining models of binary evolution and SNe Ia.

Keywords: White dwarf stars (1799), DA stars (348), Spectroscopic binary stars (1557), Detached binary stars (375), Gravitational wave sources (677),

1. INTRODUCTION

Compact binaries that contain white dwarfs (WDs), neutron stars, and/or black holes are at the core of many long-standing puzzles of modern astrophysics. Doubledegenerate (WD+WD) binaries are of particular importance, in part because they may be a major source of Type Ia supernovae (SNeIa; see Maoz et al. 2014 for a review), cosmological standard candles used to measure the accelerating expansion of the Universe (e.g., Riess et al. 1998; Perlmutter et al. 1999). Double-degenerate binaries will also be the largest population of gravitational wave sources detectable by future space-based observatories (e.g., Marsh 2011; Kupfer et al. 2018; Lamberts et al. 2019; Li et al. 2020). Studying the population of double-degenerates across a wide range of periods and masses contributes to our understanding of binary evolution from common envelopes to mergers (e.g., Nelemans 2000; Maxted et al. 2002; Marsh et al. 2004; Van Der Sluys et al. 2006; Webbink 2008; Brown et al. 2016; Inight et al. 2021).

Corresponding author: Vedant Chandra vedantchandra@g.harvard.edu

Most detached double-degenerate binaries are discovered by measuring changes in the radial velocities (RVs) of photospheric absorption lines over time (e.g., Brown et al. 2010; Napiwotzki et al. 2020). Usually, one WD dominates the flux contribution in the spectrum, producing one set of absorption lines that vary over time due to Doppler shifts (e.g., Brown et al. 2011). In a small fraction of double-degenerates, the component WDs have comparable flux contributions, producing a double-lined (SB2) system. Double-lined binaries are particularly useful since measurements of both stars' velocities constrain the entire orbital solution of the system, most crucially the stellar masses. However, only ≈ 20 double-lined double-degenerate binaries with wellmeasured parameters are currently known (e.g., Saffer et al. 1988; Marsh 1995; Moran et al. 1997; Parsons et al. 2011; Marsh et al. 2011; Kilic et al. 2020; Parsons et al. 2020; Kilic et al. 2021).

The fifth-generation Sloan Digital Sky Survey (SDSS-V; Kollmeier et al. 2017) is the first all-sky spectroscopic survey to explicitly target WDs with minimal well-measured selection effects. Identifying and characterizing double-degenerate binaries is a core goal of the SDSS-V Milky Way Mapper science program. Each co-added SDSS-V spectrum is composed of numerous 15-minute sub-exposures taken consecutively or split between different nights. These sub-exposures can be used to search for RV variability and identify binary systems (e.g., Badenes et al. 2009; Schwope et al. 2009; Breedt et al. 2017). This method is most sensitive to short orbital periods $\lesssim 1$ day, since this increases the probability that successive spectra will detect RV shifts. Due to the medium resolution of the spectra, the method is also most sensitive to high-amplitude RV variations, i.e. systems with extreme mass ratios. SDSS-V has already observed $\approx 50,000$ sub-exposures of $\approx 6,000$ unique white dwarfs, with the eventual goal of observing $\simeq 100,000$ white dwarfs identified from *Gaia* data (Gentile Fusillo et al. 2019, 2021).

Here we report the discovery of SDSS J133725.26+395237.7 (hereafter SDSS J1337+3952), a 99-minute double-lined binary composed of two hydrogen atmosphere (DA) WDs. We identified SDSS J1337+3952 during a systematic search for RVvariable systems in the first year of SDSS-V. We jointly analyze the SDSS-V data with follow-up time-resolved spectroscopy and broadband photometry to fully determine the orbital and stellar parameters of this system. We summarize our observations in §2 and describe our model-fitting analysis in $\S3$. We present our results in $\S4$, and discuss the past and future evolution of the system in $\S5$.

2. OBSERVATIONS

$2.1. \hspace{0.2cm} SDSS\text{-}V$

SDSS J1337+3952 was observed by the Baryon Oscillation Spectroscopic Survey spectrograph (BOSS; Smee et al. 2013) as a part of the fifth generation Sloan Digital Sky Survey (SDSS-V; Kollmeier et al. 2017). It was originally selected as a WD target from the catalog of Gentile Fusillo et al. (2019). SDSS J1337+3952 has a *Gaia* Early Data Release 3 (EDR3) prior-informed distance $d = 113.3 \pm 0.5 \,\mathrm{pc}$ and tangential velocity $43 \pm 1 \text{ km s}^{-1}$, implying a thin-disk origin for the system (Gaia Collaboration et al. 2018, 2021; Lindegren et al. 2021; Bailer-Jones et al. 2021). Between 2021 March 20 and 2021 July 4, SDSS J1337+3952 was observed with BOSS for a total of 19 sub-exposures. Each exposure was 900 s long and covered a wavelength range of 3600– 10 000 Å with $R \approx 1800$ resolution. At first glance, the optical spectrum of SDSS J1337+3952 is typical for a DA WD, with strong hydrogen Balmer absorption lines being the only discernible features (Figure 1, top). However, several sub-exposures show splitting in the $H\alpha$ and $H\beta$ absorption lines, identifying this system as a double-lined binary candidate (Figure 1, bottom). Furthermore, SDSS J1337+3952 sits a magnitude brighter than the cooling track for $\sim 0.6 M_{\odot}$ WDs on the Gaia color-magnitude diagram, suggesting that the total flux is a composite of two unresolved stars.

2.2. Gemini GMOS

We observed SDSS J1337+3952 with the Gemini North Multi-Object Spectrograph (GMOS-N; Hook et al. 2004) as a part of GN-2021A-FT-112 (PI: Chandra). We used the high-resolution R831 grating centered at 575.0 nm with a 0.5'' slit, for a resolving power $R \approx 4400$ across 450 - 700 nm. We obtained a run of 10 consecutive exposures on 2021 June 2, and 19 exposures on 2021 June 7, with individual exposure times of 300s throughout. The June 7 exposures were split into two runs (10 and nine exposures, respectively) separated by three hours to increase the time baseline. We obtained CuAr arc exposures before each run to ensure a precise wavelength calibration. We reduced our data using the PypeIt utility (Prochaska et al. 2020a,b). This included bias-correction, flat-fielding, wavelength calibration, and source extraction. We performed a secondorder flexure correction to each exposure's wavelength solution using night sky lines. The Gemini spectra covered the H α and H β Balmer lines, but the H α line had twice the signal-to-noise ratio (S/N). The singleexposure H α spectra have S/N $\approx 10 - 25$ per pixel depending on the observing run. Furthermore, the $H\alpha$ line is ideal for measuring RVs of WDs since it is mini-

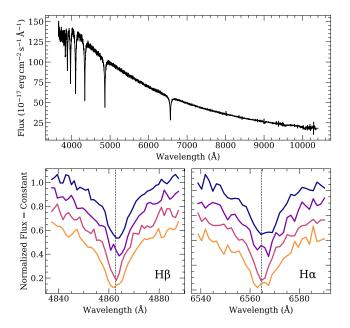


Figure 1. Discovery spectra of SDSS J1337+3952. Top: Stacked SDSS-V spectrum derived by median-combining all 19 sub-exposures from several nights. Bottom: Continuumnormalized Balmer lines of four consecutive sub-exposures from 2021 March 20, spanning ~ 1 hour in total. The exposures are vertically offset for clarity, with the first exposure at the top. The absorption lines visibly split in phase with each other, suggesting that the system is an unresolved binary with two Doppler-shifted components.

mally affected by asymmetric broadening (Halenka et al. 2015). Therefore, we only use the Gemini H α spectra in our RV analysis.

2.3. Spectral Energy Distribution

We assembled the spectral energy distribution (SED) of SDSS J1337+3592 using VizieR (Ochsenbein et al. 2000). SDSS J1337+3592 has secure archival photometry in the Sloan *ugriz* (Fukugita et al. 1996; Gunn et al. 1998; Doi et al. 2010; Blanton et al. 2017; Ahumada et al. 2020), 2MASS J, H, Ks (Skrutskie et al. 2006), and WISE W1, W2 (Wright et al. 2010) bands. Since SDSS 1337+3592 is nearby and lies well out of the Galactic plane ($b \approx 74$ degrees), we assume negligible interstellar extinction. This assumption is supported by the three-dimensional dust maps of Green et al. (2018).

We observed SDSS J1337+3592 with the Ultraviolet and Optical Telescope (UVOT; Roming et al. 2005) on the Neils Gehrels *Swift* space observatory (Gehrels et al. 2004) as a target of opportunity between 2021 June 22– 25 (Target ID 14380, PI: Tovmassian). We obtained a total of 982 s of exposure in the 1928 Å uvw2 band, 736 s in the 2246 Å uvm2 band, 1216 s in the 2600 Å uvw1band, and 962 s in the 3465 Å U band. We performed

Table 1.Adopted spectral energy distribution ofSDSS J1337+3952

Band	$\lambda_{ m ref} ({ m \AA})$	AB Magnitude
uvw2	2055	18.40 ± 0.05
uvm2	2246	17.94 ± 0.04
uvw1	2580	17.70 ± 0.03
U	3467	17.14 ± 0.03
u	3557	17.14 ± 0.03
g	4702	16.65 ± 0.03
r	6175	16.65 ± 0.03
i	7489	16.70 ± 0.03
z	8947	16.82 ± 0.03
J	12358	17.18 ± 0.07
H	16457	17.77 ± 0.20
Ks	21603	18.01 ± 0.25
W1	33526	18.95 ± 0.05
W2	46028	19.84 ± 0.19

NOTE— λ_{ref} is the approximate pivot wavelength of the photometric band. Conversions from Vega to AB magnitudes were performed using coefficients from Blanton & Roweis (2007) for 2MASS and (Cutri et al. 2015) for *WISE*.

photometry with a 5" extraction aperture and a background region a few arcseconds south of the target using the Web–HERA tool (Pence & Chai 2012) provided by The High Energy Astrophysics Science Archive Research Center (HEASARC). We used HEASOFT v6.28 software and calibration procedures to determine the UV magnitudes and fluxes (Breeveld et al. 2011). As expected for a detached binary, no X-ray emission was detected at the source position by the *Swift* X-Ray Telescope (XRT; Burrows et al. 2005), with an upper limit of 0.0026 count/s in the entire 0.3 – 10 keV range.

We summarize our assembled spectral energy distribution in Table 1. To prevent any photometric bands from dominating our fitting procedure due to underestimated systematics, we adopt a floor uncertainty of 0.03 mag in all bands (e.g., Bergeron et al. 1997).

2.4. TESS Light Curve

Some SB2 WD systems exhibit eclipses, enabling their orbital periods and scaled radii to be precisely measured (e.g., Parsons et al. 2011). SDSS J1337+3592 was observed by the *Transiting Exoplanet Survey Satellite* (*TESS*; Ricker et al. 2015) at a 2-minute cadence for nearly one month in Sector 23 (targeted as TIC 22846882). We downloaded and processed the *TESS* light curve with lightkurve (Lightkurve Collaboration et al. 2018; Ginsburg et al. 2019). We corrected the data to remove long-term systematic trends, and searched for coherent variability with a Lomb-Scargle periodogram (Lomb 1976; Scargle 1982). We fail to detect any periodic signals in the *TESS* light curve above the 1% level, after adjusting for crowding of the source in the extracted *TESS* aperture. The non-detection of eclipses suggests that the system's inclination does not have an edge-on configuration. This is confirmed by our model fitting in §3.2, where we find that the inclination of the system is low enough to explain the non-detection of eclipses.

3. ANALYSIS

In this section, we describe our two-stage approach to characterize SDSS J1337+3952. First, we fit the timeresolved Gemini H α spectra to determine the binary orbital parameters of the system. Next, we simultaneously fit the SED, continuum-normalized Balmer lines, and Keplerian constraints to derive the system inclination and stellar parameters of both component WDs.

3.1. Orbital Parameters from Time-Resolved Spectra

To determine the orbital parameters of SDSS J1337+3952, we fit the time-resolved Gemini H α spectra with a double-lined binary model. Due to the medium S/N of the spectra, and the fact that the component stars' absorption lines overlap in a number of exposures, we do not measure radial velocities from individual exposures. Rather, we fit the line profile and orbital model to all 29 exposures simultaneously. We follow the convention of denoting the more massive component as the 'primary.'

We model the orbit with velocity semi-amplitudes K_i (where i indexes the stellar components), period P, and zero point orbital phase in hours since the first exposure ϕ . We allow each star to have its own systemic velocity γ_i , because WDs with different masses will have different systemic velocities due to the gravitational redshift effect (e.g., Einstein 1916; Falcon et al. 2010; Chandra et al. 2020b). Close WD binaries are usually assumed to have circularized orbits due to drag forces during their past common envelope evolution (Paczynski 1976). To test this assumption, we first fit our data allowing for eccentric orbits. The model fit is not improved when eccentricity is included, and we can reject eccentricity $e \gtrsim 0.06$ at the 3-sigma level. We therefore assume a circular orbit with zero eccentricity in our subsequent analysis.

We model each star's contribution to the continuumnormalized H α spectrum as the sum of two Gaussians with a shared centroid but independent width σ and amplitude *a*. This produces four free shape parameters per star $\sigma_{i,j}$, $a_{i,j}$, where *i* indexes the star and *j* indexes the star's pair of Gaussian profiles. The Gaussian centroids are set to the star's modelled orbital velocity at each exposure's phase, and then the profiles from both stars are added to produce the double-lined model. The exposure time of each spectrum spans only 5% of an orbital phase, so we assume the intra-exposure RV 'smearing' of the spectrum is negligible at our resolution and S/N. In total, there are six orbital parameters and eight Gaussian shape parameters, for a total of 14 free parameters in our H α model.

We continuum-normalize the Gemini $H\alpha$ spectra by dividing out a straight line fitted $400 - 500 \,\mathrm{km \, s^{-1}}$ away from the theoretical rest-frame wavelength. We compute a χ^2 residual between the model and observed spectra across all 29 exposures at once (Figure 2, left). We proceed with two-step fitting approach. In the first step, we minimize the χ^2 residual over all parameters using the nonlinear least-squares utility lmfit (Newville & Stensitzki 2018). In the second step, we derive a periodogram by computing χ^2 over a finely-spaced grid of periods (keeping all other parameters fixed) and selecting the period with the lowest χ^2 . We iterate over both steps, using the periodogram period to initialize the least-squares fit, until the period and χ^2 converge. Finally, using this solution as an initial point, we sample the posterior distributions of all parameters using the affine-invariant Markov Chain Monte Carlo (MCMC) sampler emcee (Foreman-Mackey et al. 2019). We select the MCMC sample with the lowest χ^2 as our best-fitting parameter set, and derive uncertainties by computing the standard deviation of the MCMC chains. Our fitted parameters and their uncertainties are summarized in Table 2. For brevity we omit the eight Gaussian shape parameters, which vary between $45 \,\mathrm{kms^{-1}} \lesssim \sigma_{i,j} \lesssim 155 \,\mathrm{kms^{-1}}$ and 0.1 $\lesssim a_{ij} \lesssim 0.2$ (see Figure A1 for all posterior parameter distributions). The best-fit period is P = 1.65082(09) hr, almost exactly 99 minutes.

To confirm that our Gemini-inferred period is robust against aliases, we repeat our H α analysis on the lowerresolution SDSS-V data. We select 10 SDSS-V subexposures that were all coincidentally taken within a week of our Gemini observing run. We do not use the entire set of 19 SDSS-V exposures since their long time baseline introduces significant fine-structure aliasing into the periodogram. Keeping the orbital parameters fixed to their Gemini-inferred values, we fit an independent set of Gaussian shape parameters to the SDSS-V spectra. We then compute the χ^2 statistic of the SDSS-V spectra over a grid of periods, keeping all other parameters fixed. The best-fitting period from the SDSS-V data alone is within ≈ 3 seconds of the Gemini-

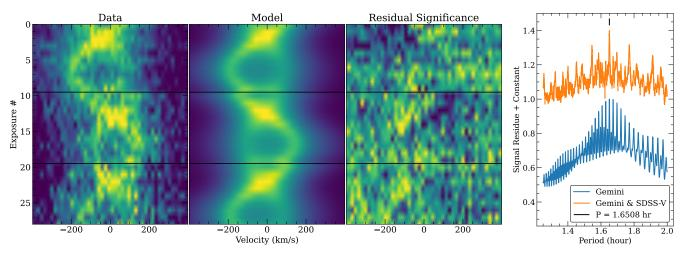


Figure 2. Left: Continuum-normalized Balmer H α spectra of SDSS J1337+3952 from Gemini GMOS across three runs, separated by black lines, along with the double-lined binary model. The residual significance is the difference between the data and model divided by the data uncertainty. The left and center colormaps have the same scale (0.55 – 1 in normalized flux), and the right colormap is scaled to saturate at 3-sigma. The spectrogram plots are smoothed via linear interpolation (Gouraud 1971). Right: χ^2 periodogram of the H α model as a function of period, keeping all other parameters fixed to their final values. The blue periodogram is the signal residue of the Gemini spectra alone, and the orange curve is the average of the Gemini and SDSS-V periodograms, vertically offset by a constant for visual clarity.

inferred period. We normalize the Gemini and SDSS-V periodograms to the [0, 1] range by computing their signal residue, $SR(P) = \min[\chi^2(P)]/\chi^2(P)$ (Hippke & Heller 2019). By averaging these periodograms, we verify that the inclusion of the SDSS-V data promotes the correct peak while damping the aliases (Figure 2, right).

3.2. Stellar Parameters from Spectrophotometry

We determine the stellar parameters of both WDs in SDSS J1337+3952 by simultaneously fitting the parallax, SED, and continuum-normalized Balmer lines on the SDSS-V spectrum. The free parameters are the effective temperatures $T_{\text{eff},i}$ and surface gravities $\log g_i$ of both stars, and the inclination of the system *i*. Our likelihood function treats the photometric datapoints, spectroscopic datapoints, and measured velocity semiamplitudes from §3.1 as Gaussian random variables. Each parameter set $\{T_{\text{eff},i}, \log g_i, i\}$ produces a synthetic dataset of these observables whose likelihood can be calculated according to the chi-square distribution. In the following paragraphs we detail each component of our likelihood function.

From each parameter set of $T_{\text{eff},i}$ and $\log g_i$, we compute the stellar masses M_i and radii R_i using theoretical WD sequences. For the more massive primary, we interpolate thick hydrogen-atmosphere WD evolutionary sequences that assume a carbon/oxygen (C/O) core composition¹ (Kowalski & Saumon 2006; Tremblay et al. 2011; Bédard et al. 2020). For the low-mass secondary, we interpolate helium (He) core sequences from Istrate et al. (2016) that include the effects of element diffusion, with an assumed progenitor metallicity of Z = 0.02. We compute each star's theoretical spectrum by interpolating a grid of 1D hydrogen-atmosphere model spectra² (Koester 2010). We scale the model spectra to the respective stellar radii and parallax-inferred distance, and then add the fluxes. We integrate the model spectra under the relevant transmission curves to derive a synthetic SED (Fouesneau 2020). We compute a photometric chi-square likelihood \mathcal{L}_{phot} comparing the synthetic and observed SED in the UVOT, Sloan, 2MASS, and *WISE* bands (Figure 3, top).

To fit the continuum-normalized hydrogen Balmer lines, we select and median-combine four SDSS-V subexposures in which the velocity difference of the component stars is maximal. According to the ephemeris derived in §3.1, these exposures are within 20% of one another in orbital phase. By co-adding these spectra, we achieve a higher S/N at the cost of some RV 'smearing' in the line core, which is minor compared to the width of the absorption lines. The Balmer lines of synthetic DA spectra have well-known biases due to limitations of the mixing-length approximation for convection (e.g., Tremblay et al. 2010). In particular, 1D models predict systematically higher log g at $T_{\rm eff} \lesssim 14\,000\,{\rm K}$ than

¹ https://www.astro.umontreal.ca/~bergeron/CoolingModels/

² http://svo2.cab.inta-csic.es/theory/newov2/index.php?models= koester2

full 3D models. To account for this, we invert the 1D \rightarrow 3D parameter corrections defined in Tremblay et al. (2013) to interpolate the appropriate 1D spectra from Koester (2010) for a given set of sampled '3D' $T_{\text{eff},i}$ and log g_i . We Doppler shift the model spectra to their appropriate radial velocities at the chosen orbital phase and convolve them to the BOSS resolution and sampling. We continuum-normalize the Balmer lines from H α -H9, and compute a spectroscopic chi-square likelihood $\mathcal{L}_{\text{spec}}$ comparing the composite model spectrum to the observation (Figure 3, bottom).

Finally, we include Keplerian constraints from the orbital solution derived in §3.1. For a given orbital period P, each parameter set uniquely predicts velocity semiamplitudes K_i via Kepler's law,

$$K_1 = \left(\frac{2\pi G \sin^3 i \left(M_1 + M_2\right)}{P \left(1 + M_1/M_2\right)^3}\right)^{1/3} \tag{1}$$

$$K_2 = K_1 \frac{M_1}{M_2}$$
 (2)

where G is Newton's gravitational constant. For a given set of stellar parameters and inclination, we compute the velocity semi-amplitudes predicted by Equations 1-2, fixing the orbital period P to its adopted value from §3.1. We compare these predicted velocities K_i to their observed values from §3.1 with a chi-square Keplerian likelihood \mathcal{L}_{Kep} .

Our combined likelihood for each parameter set $\{T_{\text{eff},i}, \log g_i, i\}$ is $\mathcal{L} = \mathcal{L}_{\text{phot}} \times \mathcal{L}_{\text{spec}} \times \mathcal{L}_{\text{Kep}}$. The photometric likelihood constrains the stellar temperatures via the shape of the SED, as well as the stellar radii via the total light emitted at a certain parallax-inferred distance. The SDSS-V spectroscopic likelihood constrains the effective temperatures and surface gravities of both stars since the Balmer lines are sensitive to pressure broadening (e.g., Tremblay & Bergeron 2009). The Keplerian likelihood constrains both the total mass and mass ratio of the system. This latter constraint is unique to double-lined binary systems, and is crucial to break the degeneracy between the log g_i of the component stars.

For numerical stability, we compute and add the three log-likelihoods (0.5 times the respective χ^2 statistics). We maximize the likelihood \mathcal{L} with nonlinear least-squares (Newville & Stensitzki 2018; Virtanen et al. 2020), and then explore the posterior parameter distributions with emcee. To propagate the distance uncertainty into our parameter uncertainties, we sample and marginalize over the distance as well, with a strong prior set by the *Gaia* EDR3 measurement (Bailer-Jones et al. 2021). We select the MCMC sample with the lowest χ^2 as our best-fit parameter set, and derive uncertainties by computing the standard deviation of the MCMC

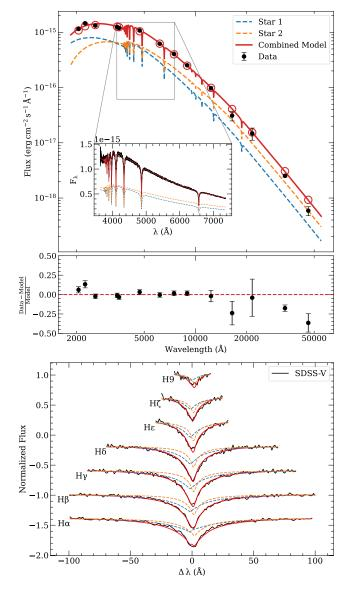


Figure 3. Simultaneous fit to the SED and Balmer absorption lines of SDSS J1337+3952. Top: The observed spectral energy distribution from UV–NIR with 1-sigma error bars. We show each star's contribution to the total model, and the composite model's integrated photometry is overlaid with red circles. The inset compares the composite model to the averaged SDSS-V spectrum. We use a multiplicative fourth-order Chebyshev polynomial to correct the spectrum's absolute flux calibration. Bottom: Continuum-normalized Balmer lines on the SDSS-V spectrum averaged from four sub-exposures at similar orbital phase. The Balmer lines are vertically offset for clarity and arranged H9–H α from top to bottom. The dashed curves approximately indicate each star's contribution at that orbital phase.

chains. We illustrate the posterior parameter distributions in Figure A2.

Figure 3 compares our best-fit stellar model to the observed broadband photometry and SDSS-V spectrum. The stellar parameters and their uncertainties are summarized in Table 2. Uncertainties on all derived parameters like M_i and R_i are propagated via random sampling, with the mean and standard deviation of 10^6 Monte Carlo samples reported. We emphasize that we report formal statistical uncertainties only. Systematic uncertainties in DA white dwarf parameters can be around 2%in T_{eff} and 0.1 dex in log g (Tremblay et al. 2010, 2019). Additionally, the choice of core composition and physics in the adopted evolutionary sequences can introduce a further systematic uncertainty in the derived masses of order $\approx 0.02 M_{\odot}$. We have verified that our assumption of an He core for the secondary is well-founded; if we refit our data with C/O cores assumed for both stars, the derived secondary mass is $M_2 \approx 0.28 M_{\odot}$, well within the regime in which He core models are more appropriate.

As a check on our stellar parameters, we test whether the gravitational redshifts predicted by our stellar model are consistent with the systemic velocity difference measured with the Gemini H α spectra in §3.1. For a star with a given mass M and radius R, the gravitational redshift of light leaving the stellar photosphere is given by $v_g = GM/Rc$, where c is the speed of light (Einstein 1916). Substituting our stellar parameters into this relation, we predict a difference in gravitational redshifts $v_{g,1} - v_{g,2} = 13 \pm 1 \text{ km s}^{-1}$. This is consistent with our measured difference in systemic velocities $\gamma_1 - \gamma_2 = 11\pm 3$ km s⁻¹, securing our confidence in the adopted stellar parameters.

4. RESULTS

We have presented the discovery and analysis of SDSS J1337+3952, a double-lined WD binary with a 99-minute orbital period. In Figure 4 we compare the mass and period measurements of SDSS J1337+3952 to the broader sample of all known double-lined doubledegenerate binaries with well-constrained parameters (Kilic et al. 2021). SDSS J1337+3952 is one of a few double-lined systems containing a WD in the extremelylow-mass (ELM; Brown et al. 2010) regime $\leq 0.3 M_{\odot}$ (Parsons et al. 2011; Bours et al. 2014). The rest of the ELM sample is mostly composed of single-lined systems in which one star dominates the flux contribution (Brown et al. 2020). We also overlay in Figure 4 a sample of eclipsing binaries found by Burdge et al. (2020). Since low-mass WDs are larger and more luminous due to the WD mass-radius relation, the eclipsing search

 Table 2. Adopted measurements of SDSS J1337+3952

Parameter	Value
Gaia EDR3	
Source ID	1500004000845782912
RA (degrees)	204.35524
Dec. (degrees)	39.87712
$G \ (mag)$	16.59
$G_{\rm BP} - G_{\rm RP} \ ({\rm mag})$	0.31
ϖ (mas)	8.80 ± 0.04
d (pc, Bailer-Jones et al. 2021)	113.3 ± 0.5
$\mu (mas/yr)$	80.59 ± 0.04
Gemini H α Fit	
$\gamma_1 ({\rm kms^{-1}})$	-8 ± 2
$\gamma_1 - \gamma_2 (\mathrm{kms^{-1}})$	11 ± 3
$K_1 \; (\mathrm{km s^{-1}})$	100 ± 4
$K_2 ({\rm km s^{-1}})$	168 ± 3
P (hour)	1.65082 ± 0.00009
ϕ (hour)	0.660 ± 0.004
SED + Balmer Fit	
$T_{\rm eff,1}$ (K)	9390 ± 60
$\log g_1$ (dex)	7.85 ± 0.03
$T_{\rm eff,2}~({\rm K})$	7940 ± 70
$\log g_2 \; (\mathrm{dex})$	7.32 ± 0.02
i (degrees)	34 ± 1
Derived Parameters	
$M_1 \; (M_\odot)$	0.51 ± 0.01
$M_2 \ (M_\odot)$	0.32 ± 0.01
$R_1 \; (R_\odot)$	0.0141 ± 0.0002
$R_2~(R_{\odot})$	0.0204 ± 0.0002
$ au_{c,1}$ (Myr)	≈ 600
$ au_{c,2}$ (Myr)	≈ 1200
$v_{g,1} - v_{g,2} \; (\mathrm{km s^{-1}})$	13 ± 1
$ au_{\rm GW}$ (Myr)	≈ 220
$\mathcal{A}/10^{-22}$ (dimensionless)	4.4 ± 0.1

NOTE—We report formal statistical uncertainties only. Uncertainties on derived parameters are propagated via Monte Carlo sampling, with the standard deviation of 10^6 samples reported.

method is biased towards very short-period systems containing one or two low-mass WDs. A magnitude-limited spectroscopic search like SDSS-V will also be biased to find a higher fraction of luminous low-mass binaries, since they are detectable out to a larger search volume.

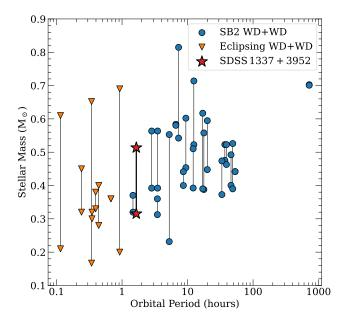


Figure 4. Contextualizing the mass and period measurements of SDSS J1337+3952 within a sample of known double-degenerate WD binaries. SDSS J1337+3952 is shown as a red star. In blue we show the sample of all known double-lined (SB2) double-degenerates compiled by Kilic et al. (2021). In orange we show a sample of eclipsing double-degenerates discovered by Burdge et al. (2020). The primary and secondary masses for each system are joined with a line. Characteristic uncertainties are smaller than the marker sizes.

Since white dwarfs gradually lose heat via radiation after they form, their present-day stellar parameters can be used to estimate a 'cooling age' since their formation (e.g., Fontaine et al. 2001). Interpolating our best-fit stellar parameters for SDSS J1337+3952 from Table 2 onto theoretical evolutionary sequences, we derive respective cooling ages of $\tau_{c,1} \approx 600$ Myr (using C/O core sequences from Bédard et al. 2020) and $\tau_{c,2} \approx 1200$ Myr (using He core sequences from Istrate et al. 2016). The primary could also plausibly be an He core WD, but its parameters lie off the model grid computed by Istrate et al. (2016). Therefore, its cooling age should be viewed with some caution.

Due to its proximity to Earth and short period, SDSS J1337+3952 is among the strongest known sources of gravitational waves (GWs) in the mHz frequency regime (Figure 5). Using formulae from Kupfer et al. (2018) and propagating uncertainties via Monte Carlo sampling, we derive a dimensionless GW strain amplitude $\mathcal{A} = (4.4 \pm 0.1) \times 10^{-22}$. The eventual S/N of the gravitational wave signal is dependent on other factors like sky location, orbital inclination, and detector effects. The relatively low inclination of SDSS J1337+3952 favors its S/N for a future space-

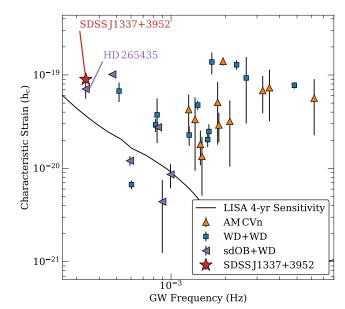


Figure 5. GW characteristic strain $(h_c = A\sqrt{2T_{obs}/P})$ against GW frequency $(f_{GW} = 2/P)$, assuming an observation time T_{obs} of 4 years. We display a sample of known *LISA* sources including detached double WDs, AM Canum Venaticorum (AM CVn) systems, and subdwarf-WD (sdOB+WD) binaries (Kupfer et al. 2018; Burdge et al. 2020; Pelisoli et al. 2021). We overlay the approximate 4-yr *LISA* sensitivity curve from Robson et al. (2019). Horizontal errors are negligible at this scale, and vertical error bars are 1-sigma after propagating mass and distance uncertainties for each system. The vertical error for SDSS J1337+3952 is smaller than the marker size, and the nearby error bar is from the datapoint below it.

based mission like the Laser Interferometer Space Antenna (LISA; Amaro-Seoane et al. 2017), since it promotes a strong signal in both the plus and cross polarizations (e.g., Shah et al. 2012, 2013). Following the methodology outlined in Robson et al. (2019), we estimate SDSS J1337+3952 will reach S/N \approx 5 over a nominal four-year LISA mission. SDSS J1337+3952 could be a useful verification system due its precise estimate for the GW amplitude. This precision stems from its double-lined nature — which allows both component masses to be measured — and its accurate parallaxinferred distance from Gaia.

Looking ahead, SDSS J1337+3952's orbit will continuously shrink as it loses energy via GW emission. For a system with a period P in hours and stellar masses in M_{\odot} , the merging timescale due to gravitational wave emission (e.g., Landau & Lifshitz 1975) is given by

$$\tau_{\rm GW} = 10 \cdot \frac{(M_1 + M_2)^{1/3}}{M_1 M_2} P^{8/3} \text{ Myr}$$
 (3)

Substituting our best-fit parameters for SDSS J1337+3952, we derive $\tau_{\rm GW} \approx 220$ Myr. There-

fore, SDSS J1337+3952 joins a small class of detached double-degenerate systems whose orbits will shrink to the point of interaction well within a Hubble time. Assuming that the cooling age of the younger WD corresponds to the time since the most recent common envelope (CE) phase ($\approx 600 \,\mathrm{Myr}$), we can invert Equation 3 to derive an initial post-CE orbital period ≈ 150 minutes, which is consistent with past surveys of post-CE binaries (Nebot Gómez-Morán et al. 2011). From this we infer that SDSS J1337+3952's period has already reduced by $\approx 30\%$ due to GW emission since the double-degenerate binary was formed.

5. DISCUSSION

Binary star interactions are required to produce all known low-mass WDs, since the Universe is not old enough to evolve isolated stars to WD masses $\leq 0.45 M_{\odot}$ (e.g., Iben 1990; Marsh et al. 1995). The standard formation scenario for close double WDs is two consecutive CE phases, during which dynamically unstable mass transfer leads to the formation of a gaseous envelope engulfing both stars (e.g., Webbink 1984). However, the formation of some close double He core WDs seems to be inexplicable assuming two CE phases (Nelemans et al. 2000) and in these cases it appears more likely that the first phase of mass transfer was stable and nonconservative (Webbink 2008; Woods et al. 2012). Given that the low-mass secondary has a larger cooling age, a plausible formation scenario is outlined by Woods et al. (2012). According to this scenario, the present-day secondary was initially the more massive star, and it ascended the giant branch first and stably lost mass to the present-day primary. The subsequent giant-branch evolution of the present-day primary would have created a common envelope, leading to energy loss and in-spiral, eventually creating a detached double-degenerate binary with a period of a few hours. The progenitor stellar masses were likely between $\sim 1 - 1.5 M_{\odot}$ (e.g., Li et al. 2019), with mass being lost from the system both during the initial stable mass transfer and when the common envelope was ejected.

In ≈ 220 Myr when the WDs in SDSS J1337+3952 are close enough to interact, mass transfer will ensue from the secondary WD onto the primary WD. The mass ratio $q = M_2/M_1 = 0.62 \pm 0.02$ is almost large enough for dynamically unstable mass transfer to be guaranteed (Marsh et al. 2004). The precise fate of the system depends on the spin-orbit coupling and core composition of the accreting primary. If mass transfer is stable, the system could form a binary of the AM Canum Venaticorum (AMCVn) class (e.g., Nelemans et al. 2001; Ramsay et al. 2018). It is then plausible that accreted

helium will undergo successive shell flashes, culminating in an under-luminous thermonuclear supernova of Type .Ia (Bildsten et al. 2007; Shen & Bildsten 2009; Shen et al. 2010). However, it is unlikely that a system with such a moderate mass ratio could sustain stable mass transfer, since the accretion will be via direct impact rather than via an accretion disk. Further, CE dynamical friction could push nearly all close double-degenerate systems to eventually merge (Shen 2015; Brown et al. 2016).

Assuming the more likely scenario that mass transfer is eventually unstable, SDSS J1337+3952 will probably merge to form a rapidly rotating helium star which will end its life as a helium-atmosphere (DB) WD (Saio & Nomoto 1998; Saio & Jeffery 2000, 2002; Schwab 2018). It may experience an intermediate evolutionary phase as an R Coronae Borealis (R Cr B) class star if the primary has a carbon-oxygen core (e.g., Clayton et al. 2011; Zhang et al. 2014; Schwab 2019). During the accretion and merger, the primary is unlikely to become massive enough for the core to detonate as a Type Ia supernova and unbind the star (Shen & Bildsten 2014; Yungelson & Kuranov 2017). However, if the secondary is sufficiently helium-rich, the violent merger could still detonate helium and produce an under-luminous SN.Ia without requiring stable mass transfer (Guillochon et al. 2010; Pakmor et al. 2013; Shen & Moore 2014).

SDSS J1337+3952 is presumably the first of many double-degenerate binaries that will be revealed by SDSS-V. By refining our search routines and applying them to the full survey data that will be obtained over the next few years, we expect to discover dozens more single-lined and double-lined WD+WD systems. We are continuing a systematic search and follow-up program for WDs with significant RV variations in SDSS-V. Although any spectroscopic survey will ultimately be magnitude-limited, a concerted effort is being made in SDSS-V to target WDs all across the color-magnitude diagram. As we have shown here, multi-epoch SDSS-V spectra can reveal binary candidates that warrant follow-up observations, and can also themselves be utilized to constrain a system's stellar and orbital parameters. In the near future, detailed analyses of individual systems will improve our understanding of stellar evolution and binary interaction. Statistical studies of the growing sample of double-degenerates will provide a cross-sectional perspective into the formation, evolution, and fate of compact binaries.

ACKNOWLEDGMENTS

We are grateful to the anonymous referee for their positive and constructive report. VC thanks Jennifer Andrews and Thomas Seccull for assistance with GMOS observations, and J. Xavier Prochaska, Shenli Tang, and Ryan Cooke for assistance with GMOS data reduction. VC and HCH. were supported in part by Space @ Hopkins. VC, HCH, and NLZ were supported in part by NASA-ADAP 80NSSC19K0581. GT acknowledges support from PAPIIT project IN110619. MRS acknowledges support from Fondecyt (grant 1181404) and ANID – Millennium Science Initiative Program – NCN19_171. OFT was supported by a Leverhulme Trust Research Project Grant and FONDECYT project 32103.

Funding for the Sloan Digital Sky Survey V has been provided by the Alfred P. Sloan Foundation, the Heising-Simons Foundation, and the Participating Institutions. SDSS acknowledges support and resources from the Center for High-Performance Computing at the University of Utah. The SDSS web site is www.sdss5.org. SDSS is managed by the Astrophysical Research Consortium for the Participating Institutions of the SDSS Collaboration, including the Carnegie Institution for Science, Chilean National Time Allocation Committee (CNTAC) ratified researchers, the Gotham Participation Group, Harvard University, The Johns Hopkins University, L'Ecole polytechnique fédérale de Lausanne (EPFL), Leibniz-Institut für Astrophysik Potsdam (AIP), Max-Planck-Institut für Astronomie (MPIA Heidelberg), Max-Planck-Institut für Extraterrestrische Physik (MPE), Nanjing University, National Astronomical Observatories of China (NAOC), New Mexico State University, The Ohio State University, Pennsylvania State University, Smithsonian Astrophysical Observatory, Space Telescope Science Institute (STScI), the Stellar Astrophysics Participation Group, Universidad Nacional Autónoma de México, University of Arizona, University of Colorado Boulder, University of Illinois at Urbana-Champaign, University of Toronto, University of Utah, University of Virginia, Yale University, and Yunnan University.

Based in part on observations obtained at the international Gemini Observatory, a program of NSF's NOIR-Lab, which is managed by the Association of Universities for Research in Astronomy (AURA) under a cooperative agreement with the National Science Foundation on behalf of the Gemini Observatory partnership: the National Science Foundation (United States), National Research Council (Canada), Agencia Nacional de Investigación y Desarrollo (Chile), Ministerio de Ciencia, Tecnología e Innovación (Argentina), Ministério da Ciência, Tecnologia, Inovações e Comunicações (Brazil), and Korea Astronomy and Space Science Institute (Republic of Korea). This work was enabled by observations made from the Gemini North telescope, located within the Maunakea Science Reserve and adjacent to the summit of Maunakea. We are grateful for the privilege of observing the Universe from a place that is unique in both its astronomical quality and its cultural significance.

This work has made use of data from the European Space Agency (ESA) mission *Gaia* (https://www. cosmos.esa.int/gaia), processed by the Gaia Data Processing and Analysis Consortium (DPAC, https://www. cosmos.esa.int/web/gaia/dpac/consortium). Funding for the DPAC has been provided by national institutions, in particular the institutions participating in the Gaia Multilateral Agreement. This publication makes use of data products from the Wide-field Infrared Survey Explorer, which is a joint project of the University of California, Los Angeles, and the Jet Propulsion Laboratory/California Institute of Technology, funded by the National Aeronautics and Space Administration. This publication makes use of data products from the Two Micron All Sky Survey, which is a joint project of the University of Massachusetts and the Infrared Processing and Analysis Center/California Institute of Technology, funded by the National Aeronautics and Space Administration and the National Science Foundation. This research has made use of NASA's Astrophysics Data System. This research has made use of the VizieR catalogue access tool, CDS, Strasbourg, France.

Facilities: Sloan, Gemini:North, Swift, FLWO:2MASS, WISE, Gaia, TESS

Software: numpy (Harris et al. 2020), scipy (Virtanen et al. 2020), astropy (Robitaille et al. 2013; Price-Whelan et al. 2018), matplotlib (Hunter 2007), WD_models (https://github.com/SihaoCheng/ WD_models), wdtools (Chandra et al. 2020a; Chandra 2021), lmfit (Newville & Stensitzki 2018), emcee (Foreman-Mackey et al. 2013; Foreman-Mackey et al. 2019), lightkurve (Lightkurve Collaboration et al. 2018)

REFERENCES

Ahumada, R., Prieto, C. A., Almeida, A., et al. 2020, The Astrophysical Journal Supplement Series, 249, 3, doi: 10.3847/1538-4365/ab929e Amaro-Seoane, P., Audley, H., Babak, S., et al. 2017, arXiv, arXiv:1702.00786. https://arxiv.org/abs/1702.00786

- Badenes, C., Mullally, F., Thompson, S. E., & Lupton,
 R. H. 2009, Astrophysical Journal, 707, 971,
 doi: 10.1088/0004-637X/707/2/971
- Bailer-Jones, C. A. L., Rybizki, J., Fouesneau, M., Demleitner, M., & Andrae, R. 2021, The Astronomical Journal, 161, 147, doi: 10.3847/1538-3881/abd806
- Bédard, A., Bergeron, P., Brassard, P., & Fontaine, G. 2020, The Astrophysical Journal, 901, 93, doi: 10.3847/1538-4357/abafbe
- Bergeron, P., Ruiz, M. T., & Leggett, S. K. 1997, The Astrophysical Journal Supplement Series, 108, 339, doi: 10.1086/312955
- Bildsten, L., Shen, K. J., Weinberg, N. N., & Nelemans, G. 2007, ApJL, 662, L95, doi: 10.1086/519489
- Blanton, M. R., & Roweis, S. 2007, The Astronomical Journal, 133, 734, doi: 10.1086/510127
- Blanton, M. R., Bershady, M. A., Abolfathi, B., et al. 2017, The Astronomical Journal, 154, 28, doi: 10.3847/1538-3881/aa7567
- Bours, M. C., Marsh, T. R., Parsons, S. G., et al. 2014, Monthly Notices of the Royal Astronomical Society, 438, 3399, doi: 10.1093/mnras/stt2453
- Breedt, E., Steeghs, D., Marsh, T. R., et al. 2017, Monthly Notices of the Royal Astronomical Society, 468, 2910, doi: 10.1093/mnras/stx430
- Breeveld, A. A., Landsman, W., Holland, S. T., et al. 2011, in American Institute of Physics Conference Series, Vol. 1358, Gamma Ray Bursts 2010, ed. J. E. McEnery, J. L. Racusin, & N. Gehrels, 373–376
- Brown, T. M., Sahu, K., Anderson, J., et al. 2010, Astrophysical Journal Letters, 725, 19, doi: 10.1088/2041-8205/725/1/L19
- Brown, W. R., Kilic, M., Hermes, J. J., et al. 2011, Astrophysical Journal Letters, 737, 1, doi: 10.1088/2041-8205/737/1/L23
- Brown, W. R., Kilic, M., Kenyon, S. J., & Gianninas, A. 2016, The Astrophysical Journal, 824, 46, doi: 10.3847/0004-637x/824/1/46
- Brown, W. R., Kilic, M., Kosakowski, A., et al. 2020, The Astrophysical Journal, 889, 49, doi: 10.3847/1538-4357/ab63cd
- Burdge, K. B., Prince, T. A., Fuller, J., et al. 2020, The Astrophysical Journal, 905, 32, doi: 10.3847/1538-4357/abc261
- Burrows, D. N., Hill, J. E., Nousek, J. A., et al. 2005, SSRv, 120, 165, doi: 10.1007/s11214-005-5097-2
- Chandra, V. 2021, vedantchandra/wdtools, v0.4, Zenodo, doi: 10.5281/zenodo.3828007. https://doi.org/10.5281/zenodo.3828007

- Chandra, V., Hwang, H. C., Zakamska, N. L., & Budavári, T. 2020a, Monthly Notices of the Royal Astronomical Society, 497, 2688, doi: 10.1093/mnras/staa2165
- Chandra, V., Hwang, H.-C., Zakamska, N. L., & Cheng, S. 2020b, The Astrophysical Journal, 899, 146, doi: 10.3847/1538-4357/aba8a2
- Clayton, G. C., Sugerman, B. E., Adam Stanford, S., et al. 2011, Astrophysical Journal, 743, doi: 10.1088/0004-637X/743/1/44
- Cutri, R., Wright, E., Conrow, T., et al. 2015, Explanatory Supplement to the WISE All-Sky Data Release Products. https:
 - //wise2.ipac.caltech.edu/docs/release/allsky/expsup/
- Doi, M., Tanaka, M., Fukugita, M., et al. 2010,
 Astronomical Journal, 139, 1628,
 doi: 10.1088/0004-6256/139/4/1628
- Einstein, A. 1916, Annalen der Physik, 354, 769, doi: 10.1002/andp.19163540702
- Falcon, R. E., Winget, D. E., Montgomery, M. H., & Williams, K. A. 2010, ApJ, 712, 585, doi: 10.1088/0004-637X/712/1/585
- Fontaine, G., Brassard, P., & Bergeron, P. 2001, Publications of the Astronomical Society of the Pacific, 113, 409, doi: 10.1086/319535
- Foreman-Mackey, D., Hogg, D. W., Lang, D., & Goodman, J. 2013, Publications of the Astronomical Society of the Pacific, 125, 306, doi: 10.1086/670067
- Foreman-Mackey, D., Farr, W., Sinha, M., et al. 2019, The Journal of Open Source Software, 4, 1864, doi: 10.21105/joss.01864
- Fouesneau, M. 2020, pyphot. https://github.com/mfouesneau/pyphot
- Fukugita, M., Ichikawa, T., Gunn, J. E., et al. 1996, The Astronomical Journal, 111, 1748, doi: 10.1086/117915
- Gaia Collaboration, Katz, D., Antoja, T., et al. 2018, A&A, 616, A11, doi: 10.1051/0004-6361/201832865
- Gaia Collaboration, Brown, A. G., Vallenari, A., et al. 2021, Astronomy and Astrophysics, 649, 1, doi: 10.1051/0004-6361/202039657
- Gehrels, N., Chincarini, G., Giommi, P., et al. 2004, ApJ, 611, 1005, doi: 10.1086/422091
- Gentile Fusillo, N. P., Tremblay, P. E., Gänsicke, B. T., et al. 2019, Monthly Notices of the Royal Astronomical Society, 482, 4570, doi: 10.1093/mnras/sty3016
- Gentile Fusillo, N. P., Tremblay, P. E., Cukanovaite, E., et al. 2021, MNRAS, 19, 1. https://arxiv.org/abs/2106.07669
- Ginsburg, A., Sipőcz, B. M., Brasseur, C. E., et al. 2019, AJ, 157, 98, doi: 10.3847/1538-3881/aafc33

- Gouraud, H. 1971, IEEE Transactions on Computers, C-20, 623, doi: 10.1109/T-C.1971.223313
- Green, G. M., Schlafly, E. F., Finkbeiner, D., et al. 2018, Monthly Notices of the Royal Astronomical Society, 478, 651, doi: 10.1093/mnras/sty1008
- Guillochon, J., Dan, M., Ramirez-Ruiz, E., & Rosswog, S. 2010, ApJL, 709, L64, doi: 10.1088/2041-8205/709/1/L64
- Gunn, J. E., Carr, M., Rockosi, C., et al. 1998, The Astronomical Journal, 116, 3040, doi: 10.1086/300645
- Halenka, J., Olchawa, W., Madej, J., & Grabowski, B.
 2015, Astrophysical Journal, 808, 131,
 doi: 10.1088/0004-637X/808/2/131
- Harris, C. R., Millman, K. J., van der Walt, S. J., et al. 2020, Nature, 585, 357, doi: 10.1038/s41586-020-2649-2
- Hippke, M., & Heller, R. 2019, Astronomy and Astrophysics, 623, 1, doi: 10.1051/0004-6361/201834672
- Hook, I., Jørgensen, I., Allington-Smith, J., et al. 2004, Publications of the Astronomical Society of the Pacific, 116, 425, doi: 10.1086/383624
- Hunter, J. D. 2007, Computing in Science Engineering, 9, 90, doi: 10.1109/MCSE.2007.55
- Iben, Icko, J. 1990, ApJ, 353, 215, doi: 10.1086/168609
- Inight, K., Gänsicke, B. T., Breedt, E., et al. 2021, Monthly Notices of the Royal Astronomical Society, 504, 2420, doi: 10.1093/mnras/stab753
- Istrate, A. G., Marchant, P., Tauris, T. M., et al. 2016, Astronomy and Astrophysics, 595, 1, doi: 10.1051/0004-6361/201628874
- Kilic, M., Bedard, A., & Bergeron, P. 2021, Monthly Notices of the Royal Astronomical Society, 502, 4972, doi: 10.1093/mnras/stab439
- Kilic, M., Bédard, A., Bergeron, P., & Kosakowski, A. 2020, Monthly Notices of the Royal Astronomical Society, 493, 2805, doi: 10.1093/mnras/staa466
- Koester, D. 2010, MmSAI, 81, 921
- Kollmeier, J. A., Zasowski, G., Rix, H.-W., et al. 2017, in arXiv, 274. http://arxiv.org/abs/1711.03234
- Kowalski, P. M., & Saumon, D. 2006, ApJL, 651, L137, doi: 10.1086/509723
- Kupfer, T., Korol, V., Shah, S., et al. 2018, Monthly Notices of the Royal Astronomical Society, 480, 302, doi: 10.1093/mnras/sty1545
- Lamberts, A., Blunt, S., Littenberg, T. B., et al. 2019, MNRAS, 490, 5888, doi: 10.1093/mnras/stz2834
- Landau, L. D., & Lifshitz, E. M. 1975, The classical theory of fields (4th ed.; Oxford: Pergamon)
- Li, Z., Chen, X., Chen, H.-L., & Han, Z. 2019, ApJ, 871, 148, doi: 10.3847/1538-4357/aaf9a1
- Li, Z., Chen, X., Chen, H.-L., et al. 2020, ApJ, 893, 2, doi: 10.3847/1538-4357/ab7dc2

- Lightkurve Collaboration, Cardoso, J. V. d. M., Hedges, C., et al. 2018, Lightkurve: Kepler and TESS time series analysis in Python. http://ascl.net/1812.013
- Lindegren, L., Klioner, S. A., Hernández, J., et al. 2021, Astronomy & Astrophysics, 649, A2, doi: 10.1051/0004-6361/202039709
- Lomb, N. R. 1976, Ap&SS, 39, 447, doi: 10.1007/BF00648343
- Maoz, D., Mannucci, F., & Nelemans, G. 2014, Annual Review of Astronomy and Astrophysics, 52, 107, doi: 10.1146/annurev-astro-082812-141031
- Marsh, T. R. 1995, Monthly Notices of the Royal Astronomical Society, 275, L1, doi: 10.1093/mnras/275.1.L1
- —. 2011, Classical and Quantum Gravity, 28, doi: 10.1088/0264-9381/28/9/094019
- Marsh, T. R., Dhillon, V. S., & Duck, S. R. 1995, Monthly Notices of the Royal Astronomical Society, 275, 828, doi: 10.1093/mnras/275.3.828
- Marsh, T. R., Gänsicke, B. T., Steeghs, D., et al. 2011,
 Astrophysical Journal, 736, 1,
 doi: 10.1088/0004-637X/736/2/95
- Marsh, T. R., Nelemans, G., & Steeghs, D. 2004, Monthly Notices of the Royal Astronomical Society, 350, 113, doi: 10.1111/j.1365-2966.2004.07564.x
- Maxted, P. F., Marsh, T. R., & Moran, C. K. 2002,
 Monthly Notices of the Royal Astronomical Society, 332, 745, doi: 10.1046/j.1365-8711.2002.05368.x
- Moran, C., Marsh, T. R., & Bragaglia, A. 1997, Monthly Notices of the Royal Astronomical Society, 288, 538, doi: 10.1093/mnras/288.2.538
- Napiwotzki, R., Karl, C. A., Lisker, T., et al. 2020, Astronomy and Astrophysics, 638, 1, doi: 10.1051/0004-6361/201629648
- Nebot Gómez-Morán, A., Gänsicke, B. T., Schreiber, M. R., et al. 2011, Astronomy and Astrophysics, 536, 1, doi: 10.1051/0004-6361/201117514
- Nelemans, G. 2000, Astronomy and Astrophysics, 360, 1011. https://arxiv.org/abs/0006216
- Nelemans, G., Portegies Zwart, S. F., Verbunt, F., & Yungelson, L. R. 2001, A&A, 368, 939, doi: 10.1051/0004-6361:20010049
- Nelemans, G., Verbunt, F., Yungelson, L. R., & Portegies Zwart, S. F. 2000, A&A, 360, 1011. https://arxiv.org/abs/astro-ph/0006216
- Newville, M., & Stensitzki, T. 2018, Non-Linear Least-Squares Minimization and Curve-Fitting for Python, 65, doi: 10.5281/ZENODO.11813
- Ochsenbein, F., et al. 2000, The VizieR database of astronomical catalogues, doi: 10.26093/cds/vizier

- Paczynski, B. 1976, in Structure and Evolution of Close Binary Systems, ed. P. Eggleton, S. Mitton, & J. Whelan, Vol. 73, 75
- Pakmor, R., Kromer, M., Taubenberger, S., & Springel, V. 2013, Astrophysical Journal Letters, 770, doi: 10.1088/2041-8205/770/1/L8
- Parsons, S. G., Marsh, T. R., Gänsicke, B. T., Drake, A. J., & Koester, D. 2011, Astrophysical Journal Letters, 735, 2, doi: 10.1088/2041-8205/735/2/L30
- Parsons, S. G., Brown, A. J., Littlefair, S. P., et al. 2020, Nature Astronomy, 4, 690, doi: 10.1038/s41550-020-1037-z
- Pelisoli, I., Neunteufel, P., Geier, S., et al. 2021, Nature Astronomy, doi: 10.1038/s41550-021-01413-0
- Pence, W., & Chai, P. 2012, in Astronomical Society of the Pacific Conference Series, Vol. 461, Astronomical Data Analysis Software and Systems XXI, ed. P. Ballester, D. Egret, & N. P. F. Lorente, 103
- Perlmutter, S., Aldering, G., Goldhaber, G., et al. 1999, ApJ, 517, 565, doi: 10.1086/307221
- Price-Whelan, A. M., Sipőcz, B. M., Günther, H. M., et al. 2018, The Astronomical Journal, 156, 123, doi: 10.3847/1538-3881/aabc4f
- Prochaska, J. X., Hennawi, J. F., Westfall, K. B., et al. 2020a, Journal of Open Source Software, 5, 2308, doi: 10.21105/joss.02308
- Prochaska, J. X., Hennawi, J., Cooke, R., et al. 2020b, pypeit/PypeIt: Release 1.0.0, v1.0.0, Zenodo, doi: 10.5281/zenodo.3743493
- Ramsay, G., Green, M. J., Marsh, T. R., et al. 2018, Astronomy and Astrophysics, 620, 1, doi: 10.1051/0004-6361/201834261
- Ricker, G. R., Winn, J. N., Vanderspek, R., et al. 2015, JATIS, 1, 014003, doi: 10.1117/1.JATIS.1.1.014003
- Riess, A. G., Filippenko, A. V., Challis, P., et al. 1998, AJ, 116, 1009, doi: 10.1086/300499
- Robitaille, T. P., Tollerud, E. J., Greenfield, P., et al. 2013, Astronomy and Astrophysics, 558, 1, doi: 10.1051/0004-6361/201322068
- Robson, T., Cornish, N. J., & Liug, C. 2019, Classical and Quantum Gravity, 36, doi: 10.1088/1361-6382/ab1101
- Roming, P. W. A., Kennedy, T. E., Mason, K. O., et al. 2005, SSRv, 120, 95, doi: 10.1007/s11214-005-5095-4
- Saffer, R. A., Liebert, J., & Olszewski, E. W. 1988, The Astrophysical Journal, 334, 947, doi: 10.1086/166888
- Saio, H., & Jeffery, C. S. 2000, Monthly Notices of the Royal Astronomical Society, 313, 671, doi: 10.1046/j.1365-8711.2000.03221.x
- —. 2002, Monthly Notices of the Royal Astronomical Society, 333, 121, doi: 10.1046/j.1365-8711.2002.05384.x

- Saio, H., & Nomoto, K. 1998, The Astrophysical Journal, 500, 388, doi: 10.1086/305696
- Scargle, J. D. 1982, ApJ, 263, 835, doi: 10.1086/160554
- Schwab, J. 2018, Monthly Notices of the Royal Astronomical Society, 476, 5303, doi: 10.1093/MNRAS/STY586
- . 2019, The Astrophysical Journal, 885, 27, doi: 10.3847/1538-4357/ab425d
- Schwope, A. D., Nebot Gomez-Moran, A., Schreiber, M. R., & Gänsicke, B. T. 2009, A&A, 500, 867, doi: 10.1051/0004-6361/200911699
- Shah, S., Nelemans, G., & van der Sluys, M. 2013, A&A, 553, A82, doi: 10.1051/0004-6361/201321123
- Shah, S., van der Sluys, M., & Nelemans, G. 2012, A&A, 544, A153, doi: 10.1051/0004-6361/201219309
- Shen, K. J. 2015, Astrophysical Journal Letters, 805, 1, doi: 10.1088/2041-8205/805/1/L6
- Shen, K. J., & Bildsten, L. 2009, Astrophysical Journal, 692, 324, doi: 10.1088/0004-637X/692/1/324
- 2014, Astrophysical Journal, 785, doi: 10.1088/0004-637X/785/1/61
- Shen, K. J., Kasen, D., Weinberg, N. N., Bildsten, L., & Scannapieco, E. 2010, Astrophysical Journal, 715, 767, doi: 10.1088/0004-637X/715/2/767
- Shen, K. J., & Moore, K. 2014, Astrophysical Journal, 797, doi: 10.1088/0004-637X/797/1/46
- Skrutskie, M. F., Cutri, R. M., Stiening, R., et al. 2006, The Astronomical Journal, 131, 1163, doi: 10.1086/498708
- Smee, S. A., Gunn, J. E., Uomoto, A., et al. 2013, AJ, 146, 32, doi: 10.1088/0004-6256/146/2/32
- Tremblay, P. E., & Bergeron, P. 2009, Astrophysical Journal, 696, 1755, doi: 10.1088/0004-637X/696/2/1755
- Tremblay, P. E., Bergeron, P., & Gianninas, A. 2011, Astrophysical Journal, 730, doi: 10.1088/0004-637X/730/2/128
- Tremblay, P. E., Bergeron, P., Kalirai, J. S., & Gianninas, A. 2010, Astrophysical Journal, 712, 1345, doi: 10.1088/0004-637X/712/2/1345
- Tremblay, P. E., Cukanovaite, E., Gentile Fusillo, N. P., Cunningham, T., & Hollands, M. A. 2019, Monthly Notices of the Royal Astronomical Society, 482, 5222, doi: 10.1093/mnras/sty3067
- Tremblay, P. E., Ludwig, H. G., Steffen, M., & Freytag, B. 2013, Astronomy and Astrophysics, 559, A104, doi: 10.1051/0004-6361/201322318
- Van Der Sluys, M. V., Verbunt, F., & Pols, O. R. 2006, Astronomy and Astrophysics, 460, 209, doi: 10.1051/0004-6361:20065066
- Virtanen, P., Gommers, R., Oliphant, T. E., et al. 2020, Nature Methods, 17, 261, doi: 10.1038/s41592-019-0686-2

- Webbink, R. F. 1984, The Astrophysical Journal, 277, 355, doi: 10.1086/161701
- 2008, in Short-Period Binary Stars: Observations, Analyses, and Results (Astrophysics and Space Science Library), 233–257. http:

//link.springer.com/10.1007/978-1-4020-6544-6{_}13

- Woods, T. E., Ivanova, N., Van Der Sluys, M. V., & Chaichenets, S. 2012, Astrophysical Journal, 744, doi: 10.1088/0004-637X/744/1/12
- Wright, E. L., Eisenhardt, P. R. M., Mainzer, A. K., et al. 2010, AJ, 140, 1868, doi: 10.1088/0004-6256/140/6/1868
- Yungelson, L. R., & Kuranov, A. G. 2017, Monthly Notices of the Royal Astronomical Society, 464, 1607, doi: 10.1093/mnras/stw2432
- Zhang, X., Jeffery, C. S., Chen, X., & Han, Z. 2014, Monthly Notices of the Royal Astronomical Society, 445, 660, doi: 10.1093/mnras/stu1741

APPENDIX

A. MCMC POSTERIORS

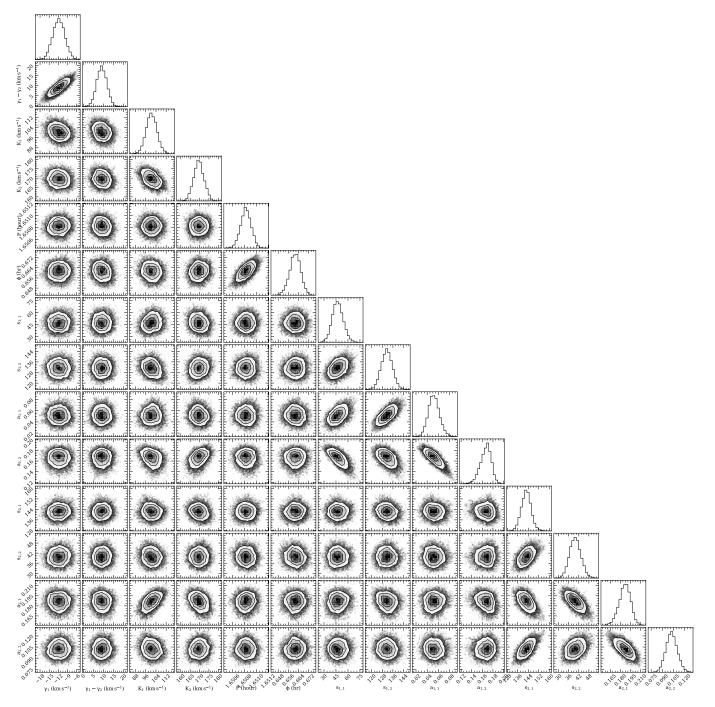


Figure A1. Corner plot of the posterior distributions of orbital parameters fitted to the time-resolved Gemini H α spectra.

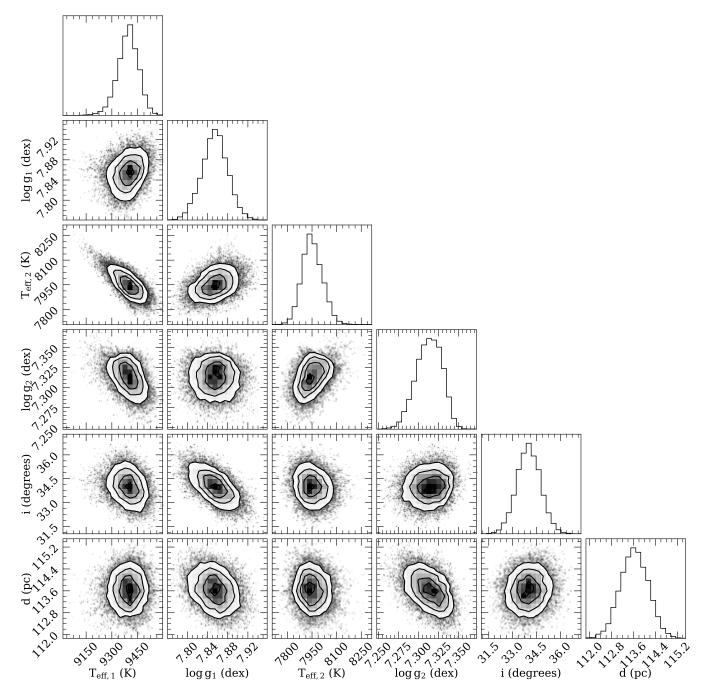


Figure A2. Corner plot of the posterior distributions of stellar parameters fitted simultaneously to the broadband photometry, SDSS-V spectrum, and Keplerian constraints.