



Simulation study for the future IceCube-Gen2 surface array

The IceCube-Gen2 Collaboration

(a complete list of authors can be found at the end of the proceedings)
E-mail: alanc@udel.edu, agnieszka.leszczynska@kit.edu,
mark.weyrauch@student.kit.edu

The next generation of the IceCube Neutrino Observatory, IceCube-Gen2, will constitute a much larger detector, increasing the rate of high-energy neutrinos. IceCube-Gen2 will address the long-standing questions about astrophysical accelerators. The experiment will also include a surface air-shower detector which will allow for measurements of cosmic rays in the energy region where a transition between Galactic and extragalactic accelerators is expected. As a baseline design for the surface detector, we consider a surface array above the optical in-ice array consisting of the same type of stations used for the IceTop enhancement, i.e., scintillation detectors and radio antennas. In order to better understand the capabilities of such an array, we performed simulations of its response to air showers, including both detector types. We will show the results of this simulation study and discuss the prospects for the surface array of IceCube-Gen2.

Corresponding authors: Alan Coleman¹, Agnieszka Leszczyńska^{2*}, Mark Weyrauch²

¹ Bartol Research Institute and University of Delaware Department of Physics & Astronomy, Newark, DE, USA

² Karlsruhe Institute of Technology, Institute of Experimental Particle Physics, D-76021 Karlsruhe, Germany

* Presenter

37th International Cosmic Ray Conference (ICRC 2021) July 12th – 23rd, 2021 Online – Berlin, Germany

1. Surface array of IceCube-Gen2

High-energy cosmic rays can enter the Earth's atmosphere, creating an avalanche of secondaries. From one perspective they bring us information about distant astrophysical objects. From another, the initiated extensive air showers can give us insights into particle interactions for energy scales at-and-above that of the LHC. A unique possibility to study both of these topics can be realized by the planned surface component of the next generation of the IceCube Observatory — IceCube-Gen2 [1, 2]. IceCube-Gen2 is foreseen to include three major additions to the current design of the Observatory. Firstly, the volume of in-ice optical detectors will be increased by about a factor of 8 which will increase the number of measured high-energy neutrinos and will allow us to do neutrino science in broad range of energies. Secondly, a sparse array of in-ice radio antennas will provide sensitivity to the highest energy neutrinos ($\gtrsim 30$ PeV) where the GZK flux is expected [3]. This addition will help to determine their astrophysical origin, which can be associated with sources of ultra high-energy cosmic rays. Finally, the observatory will be completed with a surface array, further extending the planned IceTop enhancement by a factor of ≈ 8 , which is the focus of this work.

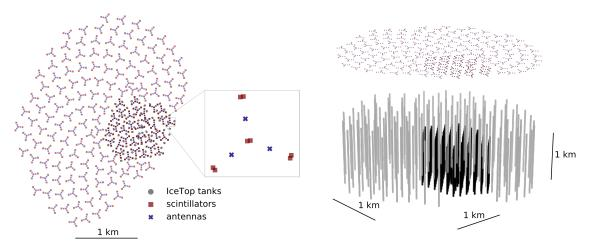


Figure 1: *Left:* Surface array of IceCube-Gen2 (lighter colors) and IceTop enhancement (darker colors) consisting of hybrid stations with eight scintillation detectors and three radio antennas (inset). In addition IceTop tanks are shown. *Right:* View of the optical array of IceCube-Gen2 (gray) and the current IceCube configuration (black) with the surface detectors above.

We plan to deploy, at the surface above the in-ice strings, hybrid stations consisting of eight scintillator panels (arranged in four pairs with 5 m distance to reduce trenching length) and three radio antennas. The top view of the surface detector as well as the in-ice optical strings are shown in Figure 1. The surface-station layout is motivated by the ongoing efforts of the IceTop enhancement [4], which consists of adding such stations within the IceTop footprint. The differing response of the scintillators, tanks, and radio antennas will help us to disentangle the particle content (i.e. electromagnetic and muonic) of individual air showers and increase the accuracy of reconstructing the information about the primary particle [5]. Additionally, the array will be crucial for vetoing the air-shower particles which make up the primary background for neutrino detection in the ice. The discrimination power will be amplified in IceCube-Gen2 due to the

increase in the aperture for coincident events by a factor of $\gtrsim 30$ in comparison to the existing IceCube-IceTop design. Indeed, the coincident measurements of secondary particles at the surface and the \gtrsim TeV muonic core in the in-ice array is what makes the Observatory a unique facility for studying cosmic rays *and* particle physics. On the one hand, coincident measurements are a promising method in the determination of the cosmic-ray mass composition [6]. On the other hand, muon measurements depend on the simulations of extensive air showers and therefore on our understanding of the hadronic interactions. Consequently, they can contribute to the verification of the hadronic models [7]. These measurements will be enhanced by the better precision of the hybrid air-shower reconstruction.

Moreover, the larger aperture of the IceCube-Gen2 surface array will increase statistics in the measurements performed by IceTop and hence extend the energy region further into the so called *transition region* where cosmic rays are expected to be dominantly accelerated by extragalactic objects. A more detailed view on different science cases which can be covered with this instrumentation are discussed in [2]. In this work we will focus on some aspects of the capabilities of the foreseen surface array. We will present the current simulation results for the array of scintillation detectors and radio antennas.

2. Simulation overview

To quantify the scientific potential of the design of the IceCube-Gen2 surface array, a library of air showers was produced. CORSIKA [8] and CoREAS [9] were used to simulate the surface particle content and radio emission, respectively. CORSIKA was compiled with FLUKA [10, 11] for low-energy interactions and Sibyll 2.3d [12] for high-energy ones. Due to the large computational requirements for radio simulations and to minimize the requirement to thin the simulations, two approaches were used. Simulations with only the CORSIKA routine and only the scintillator array response were performed without the thinning method for air showers with $10^{13} < E_{CR} < 10^{17}$ eV and zenith angles up to $\approx 51^{\circ}$ ($\approx 72^{\circ}$ for energies up to $10^{16.5}$ eV only for trigger efficiency studies). For the simulations which included radio emission, the thinning al-

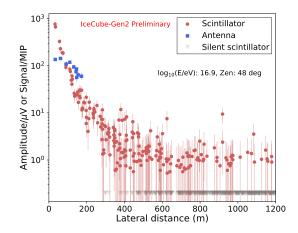


Figure 2: Lateral distribution of a thinned iron shower, as observed by the scintillators (circles/triangles) and antennas (squares), is given above. There are additional hit scintillators above 1.2 km which are not shown.

gorithm was applied. The external trigger from scintillation detectors was not simulated as they are no longer a limiting factor for radio antennas to trigger (Figure 3). Proton and iron primaries were used as limiting cases.

Each air shower is injected multiple times with cores randomly distributed over the 1.5 km radius from the center of the IceCube-Gen2 surface array. A simulation of the detector response was then performed for both the scintillators and antennas. The secondary particles on the ground were

injected into the scintillator panels and their energy losses were calculated using Geant4 toolkit (Geant4-10.4.0) [13], including a parameterization of the losses and delays in the wavelength-shifting fibres. The signal is then expressed in the units of minimum-ionizing particles (MIPs). For more details see [14, 15].

The radio emission from CoREAS was generated on a star-shaped pattern such that individual simulations could be re-used for such multiple core locations (see [16]). The electric field at each antenna was then convolved with the vector effective length to produce a voltage waveform. This was then further folded with the frequency-dependent response of the various amplifiers, cables, and digitizer to produce a 1 μ s waveform with 1 GHz sampling. For more see [17, 18]. Additional noise was included using the Cane model [19] for diffuse emission from the Galaxy. Finally, individual antennas were then selected based on a signal-to-noise ratio (SNR) cut, (peak/RMS)² > 18.3.

The main cosmic ray observables are derived from the distribution of signal amplitudes and time stamps in the coordinate system of the air-shower axis. An example of such a lateral distribution of signals is shown in Figure 2 for both detector types for an air shower initiated by an iron primary with an energy of \approx 75 PeV. For the larger IceCube-Gen2 surface footprint, the shower geometry will be very well estimated using the scintillation reconstruction. The IceTop tanks, shielded by a few meters of snow, can be used as muon-sensitive detectors at, for instance, \geq 600 m from the shower axis, as in [20]. Regarding the radio emission, for $\theta \geq 40^\circ$, a Cherenkov ring is visible [21], seen in the plot as a peak at about 100 m. This structure can be used to indirectly infer the cosmic ray composition as the ring-radius is proportional to the geometric distance to X_{max}.

3. Capabilities of air shower detection

We foresee that the surface array will share a global triggering system between all future and existing detector components. As the scintillators are the most sensitive component of the surface hardware, they set the energy threshold at which cosmic ray detection will be possible. The efficiency curves for the scintillators, are shown in Figure 3 for proton and iron primaries in various

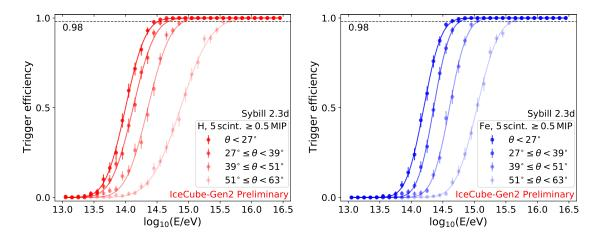


Figure 3: Trigger efficiency for the scintillator array for proton- (left) and iron- (right) induced air showers. An event is considered to be detected when at least five scintillator panels are triggered in the whole array. Each panel is triggered when a signal of at least 0.5 MIP is obtained.

zenith angle bins. To show the capabilities of the whole IceCube-Gen2 surface array, a selection was performed in which true core locations were selected out to 100 m inside the array's edge and include the current IceTop footprint. The scintillator array is fully efficient in triggering on ≥ 0.5 PeV for the most vertical bin studied, but the thresholds increase with inclination mainly due to the increased absorption of the electromagnetic component with slant depth. A similar effect is visible for both species but proton-initiated showers are more efficiently detected, likely due to their deeper interaction point in the atmosphere and therefore increased particle content on the ground.

For showers up to 63° a threshold close to the current threshold for the IceTop high-level analysis is obtained [22]. However, the Ice-Top threshold constantly increases due to the snow accumulation. The radio array is foreseen to be externally triggered by the other detector components. Thus we instead calculate the reconstruction efficiency by requiring that a plane-wave fit to the selected antennas (SNR > 18.3) is consistent to within 5° of the simulated shower axis. Contrary to the case of the scintillators, the efficiency improves with increasing zenith angle as presented in Figure 4. For quasivertical showers, only partial efficiency in the explored energy range is achievable, while for more inclined trajectories, the array is fully efficient near 50 PeV.

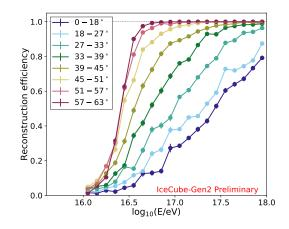


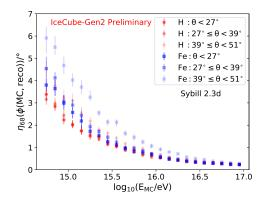
Figure 4: Reconstruction efficiency for radio surface array for proton and iron induced air showers for different zenith ranges. An event is counted as reconstructed when a plane wave fit agrees to within 5° of the simulated one and at least three antennas are triggered.

3.1 Outlook of the air shower reconstruction using scintillators

The scintillator reconstruction is based on the efforts carried out for the IceTop enhancement and was tuned to the zenith range up to 45° . The signal and timing information is included in a three-step negative-log-likelihood minimization procedure in which the shower axis and the impact point on the ground are estimated, as well as the parameters of the lateral distribution (see Figure 2) and shower front functions. The likelihood function takes into account the signal fluctuations obtained from the simulations of air showers, however, in the future, observational values could be used. The reconstruction of the radio waveforms beyond a simple geometric fit is currently under development.

For contained showers, the resolution of the reconstructed arrival direction is shown in Figure 5. At the threshold energies of around 1 PeV, the direction can be reconstructed with an accuracy of a few degrees, while above 10 PeV, it reaches the sub-degree level. Such good estimation of the shower geometry, together with a good estimation of the impact point at the ground, will constitute a relevant input to the radio reconstruction. Further, a reliable direction estimation can be of interest for studies of cosmic-ray anisotropy.

Preliminary studies were performed on the cosmic-ray energy estimator which was considered here as the signal expected at a lateral distance of 340 m. In this work, the reference distance is



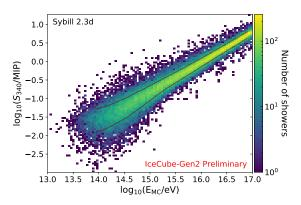


Figure 5: Angular resolution of the scintillator reconstruction for proton and iron initiated air showers for different zenith ranges.

Figure 6: Distribution of the reconstructed energy estimator as a function of simulated energy for proton-induced air showers up to 45° zenith angles. Brown lines indicate 2-sigma width.

obtained as an average from the distribution of lateral distances of triggered detectors [23]. With this approach, a small mass dependency was achieved [14] while still keeping good statistical precision of the energy. The distribution for proton-initiated air showers for inclinations up to 45° is shown in Figure 6. The width of the distribution reflects the resolution with which one can reconstruct cosmic ray energies. It narrows towards higher energies, leading to a width of less than 0.1 in decimal logarithm of energy. Further optimisation and validation of the shower-size reconstruction algorithms are ongoing.

While radio antennas will bring an even better estimation of the electromagnetic content and therefore the energy, the scintillator array will be able to extend the measurements beyond the second knee at 100 PeV and make comprehensive studies across several decades in energy. Moreover, radio emission provides a measurement of X_{max} , which is sensitive to cosmic ray mass.

4. Conclusions and future prospects

The IceCube Observatory with its surface detectors (and enhancement) is unique for studying cosmic rays as it allows for the study of the many low-energy muons and electromagnetic particles while simultaneously measuring \approx TeV muons in the in-ice volume. Combining the observations in the ice with the IceTop measurements has already proven useful for understanding the cosmic-ray mass distribution [22] and discerning between hadronic interaction models [24].

The planned IceCube-Gen2 can enhance cosmic ray studies by extending the phase space to higher angles and higher energies, with an increase by a factor of $\gtrsim 30$ in geometric aperture for coincident events compared to IceCube. Further, increased discrimination power will come from the inclusion of the X_{max} measurements by the radio antennas and the calorimetric energy measurements, particularly in the transition region between Galactic and extragalactic sources.

This net effect of the increase in effective area is shown in Figure 7 by the expected number of events per year which is obtained for various detection schemes. The cosmic ray flux, given by the H4a model [25], was multiplied by the aperture (containment area of the IceCube-Gen2 surface array

including IceTop and its enhancement footprint, zenith range up to $\approx 51^{\circ}$) and a given detection probability. The various probabilities were calculated using the number of hit scintillators, the observed

antenna signals, and after propagating the muons through the in-ice volume [26], as needed. For the scintillator array, we require at least 5 hit detectors within the full array. For the radio array, we additionally require that there are at least 3 antennas with signals with SNR > 18.3to reconstruct the electromagnetic energy content, $E_{\rm EM}$, of the shower. A requirement of at least 5 antennas is used as a proxy for the events for which we may be able to reconstruct X_{max} as well [27]. The events with an in-ice muon require a scintillator trigger and that the event can be reconstructed by the optical detectors. In the absence of a full in-ice reconstruction, we instead calculate an upper and lower limit given by an optimistic and pessimistic situation. We use the probability that we can use the optical detector to reconstruct a single muon with energy (see [28] for details), E_{μ} , and zenith angle, θ , at the edge of the in-ice volume, $P(E_{\mu}, \theta)$. We then calculate, for individual events,

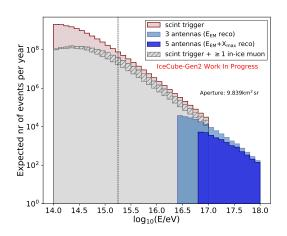


Figure 7: Event rate for CRs with $\theta \leq 51^{\circ}$ assuming an H4a flux for scintillator-triggered events (red), scintillator trigger and a reconstructed in-ice muon(s) (gray). The rates for which the EM energy content (blue) as well as X_{max} (dark blue) of a shower can be determined using the antennas are shown. Vertical dashed line indicates the energy where the scintillator array reaches full trigger efficiency ($\theta \leq 51^{\circ}$).

1. the probability to reconstruct at least one of N uncorrelated muons, $1 - \prod_{i=1}^{n} [1 - P(E_{\mu,i}, \theta_i)]$,

2. the probability to reconstruct the most energetic muon, $P(E_{\mu,max},\theta)$,

given the N muons that propagate to the edge of the detector volume. Near the second knee, the array will detect $O(10^2 - 10^4)$ events per year with many including a reconstruction of X_{max} , E_{EM} , and/or the ~1 GeV (surface) and ~1 TeV (in-ice) muon content.

With these capabilities the new detector will complement the current cosmic-ray measurements from other experiments. At lower energies, the measurement will overlap with, for example, LHAASO [29] which studies cosmic rays from Galactic sources, with an order of magnitude higher statistics provided by the IceCube-Gen2 surface array. It will also allow for an overlap at higher energies with the low-energy extensions of Auger [30] and TA [31]. Thus, the IceCube-Gen2 surface array will play an important part in understanding the transition between Galactic and extra-galactic sources. The multi-hybrid measurements at the surface and in the ice provide a unique advantage, not only for air shower analyses but also for astrophysical neutrino searches.

Acknowledgement: The authors acknowledge support by the High Performance and Cloud Computing Group at the Zentrum für Datenverarbeitung of the University of Tübingen, the state of Baden-Württemberg through bwHPC and the German Research Foundation through grant no INST 37/935-1 FUGG. Additional support also from U.S. National Science Foundation-EPSCoR (RII Track-2 FEC, award ID 2019597).

References

- IceCube-Gen2 Collaboration, A. Karle and M. Kowalski *PoS* ICRC2021 (these proceedings) 22.
- [2] IceCube-Gen2 Collaboration, F. G. Schroeder *PoS* ICRC2021 (these proceedings) 407.
- [3] IceCube-Gen2 Collaboration, S. Hallmann, B. Clark, C. Glaser, and D. Smith *PoS* ICRC2021 (these proceedings) 1183.
- [4] IceCube Collaboration, A. Haungs EPJ Web Conf. 210 (2019) 06009.
- [5] E. M. Holt, F. G. Schröder, and A. Haungs Eur. Phys. J. C79 no. 5, (2019) 371.
- [6] IceCube Collaboration, P. Koundal, M. Plum, and J. Saffer *PoS* ICRC2021 (these proceedings) 323.
- [7] J. Albrecht *et al.*, "The muon puzzle in cosmic-ray induced air showers and its connection to the large hadron collider," 2021.
- [8] D. Heck *et al.*, "Corsika: A monte carlo code to simulate extensive air showers," tech. rep., 1998. 51.02.03; LK 01; Wissenschaftliche Berichte, FZKA-6019 (Februar 98).
- [9] T. Huege, M. Ludwig, and C. W. James AIP Conf. Proc. 1535 no. 1, (2013) 128–132.
- [10] A. Ferrari et al. CERN-2005-10 (2005), INFN/TC_05/11, SLAC-R-77.
- [11] T. T. Böhlen et al. Nucl. Data Sheets 120 (2014) 211–214.
- [12] F. Riehn, R. Engel, A. Fedynitch, T. K. Gaisser, and T. Stanev *Phys. Rev. D* 102 (Sep, 2020) 063002.
- [13] GEANT4 Collaboration, S. Agostinelli et al. Nucl. Instrum. Meth. A506 (2003) 250–303.
- [14] IceCube Collaboration, A. Leszczyńska and M. Plum *PoS* ICRC2019 (2020) 332.
- [15] A. S. Leszczyńska, *Potential of the IceTop Enhancement with a Scintillation Detector Array*. Phd thesis, Karlsruhe Institute of Technology, 2021.
- [16] E. N. Paudel, A. Coleman, and F. G. Schroeder *PoS* ICRC2021 (these proceedings) 429.
- [17] IceCube Collaboration, M. Oehler and R. Turcotte PoS ICRC2021 (these proceedings) 225.
- [18] IceCube Collaboration, A. Coleman PoS ICRC2021 (these proceedings) 317.
- [19] H. Cane Mon. Not. R. Astron. Soc. 189 no. 3, (1979) 465–478.
- [20] IceCube Collaboration, D. Soldin PoS ICRC2021 (these proceedings) 342.
- [21] A. Nelles et al. Astropart. Phys. 65 (2015) 11–21.
- [22] IceCube Collaboration, M. G. Aartsen et al. Phys. Rev. D 100 no. 8, (2019) 082002.
- [23] F. Kislat, Measurement of the energy spectrum of cosmic rays with the 26 station configuration of the IceTop detector. PhD thesis, Humboldt-Universität zu Berlin, Mathematisch-Naturwissenschaftliche Fakultät I, 2012.
- [24] IceCube Collaboration, S. Verpoest, D. Soldin, and S. De Ridder *PoS* ICRC2021 (these proceedings) 357.
- [25] T. K. Gaisser, T. Stanev, and S. Tilav Front. Phys. (Beijing) 8 (2013) 748–758.
- [26] J.-H. Koehne, K. Frantzen, M. Schmitz, T. Fuchs, W. Rhode, D. Chirkin, and J. Becker Tjus Computer Physics Communications 184 no. 9, (2013) 2070–2090.
- [27] P. A. Bezyazeekov et al. Phys. Rev. D 97 no. 12, (2018) 122004.
- [28] IceCube-Gen2 Collaboration, Anastasiia Omeliukh PoS ICRC2021 (these proceedings) 1184.
- [29] LHAASO Collaboration, G. Di Sciascio Nucl. Part. Phys. Proc. 279-281 (2016) 166–173.
- [30] Pierre Auger Collaboration, A. Coleman *PoS* ICRC2019 (2020) 225.
- [31] Telescope Array Collaboration, R. U. Abbasi et al. Astrophys. J. 909 no. 2, (2021) 178.

Full Author List: IceCube-Gen2 Collaboration

R. Abbasi¹⁷, M. Ackermann⁷¹, J. Adams²², J. A. Aguilar¹², M. Ahlers²⁶, M. Ahrens⁶⁰, C. Alispach³², P. Allison^{24, 25}, A. A. Alves Jr.³⁵, N. M. Amin⁵⁰, R. An¹⁴, K. Andeen⁴⁸, T. Anderson⁶⁷, G. Anton³⁰, C. Argüelles¹⁴, T. C. Arlen⁶⁷, Y. Ashida⁴⁵, S. Axani¹⁵, X. Bai⁵⁶, A. Balagopal V.⁴⁵, A. Barbano³², I. Bartos⁵², S. W. Barwick³⁴, B. Bastian⁷¹, V. Basu⁴⁵, S. Baur¹², R. Bay⁸, J. J. Beatty^{24, 25}, K.-H. Becker⁷⁰, J. Becker Tjus¹¹, C. Bellenghi³¹, S. BenZvi⁵⁸, D. Berley²³, E. Bernardini^{71, 72}, D. Z. Besson^{38, 73}, G. Binder^{8, 9}, D. Bindig⁷⁰, A. Bishop⁴⁵, E. Blaufuss²³, S. Blot⁷¹, M. Boddenberg¹, M. Bohmer³¹, F. Bontempo³⁵, J. Borowka¹, S. Böser⁴⁶, O. Botner⁶⁹, J. Böttcher¹, E. Bourbeau²⁶, F. Bradascio⁷¹, J. Braun⁴⁵, S. Bron³², J. Brostean-Kaiser⁷¹, S. Browne³⁶, A. Burgman⁶⁹, R. T. Burley², R. J. Bottcher⁴, E. Bourbeau^{2*}, F. Bradascio¹⁺, J. Braun^{2*}, S. Bron²⁻, J. Brostean-Kaiser¹⁺, S. Brown^{e⁻⁵}, A. Burgman^{5*}, R. I. Burley⁻, R. S. Busse⁴⁹, M. A. Campana⁵⁵, E. G. Carnie-Bronca², M. Cataldo³⁰, C. Chen⁶, D. Chirkin⁴⁵, K. Choi⁶², B. A. Clark²⁸, K. Clark³⁷, R. Clark⁴⁰, L. Classen⁴⁹, A. Coleman⁵⁰, G. H. Collin¹⁵, A. Connolly^{24, 25}, J. M. Conrad¹⁵, P. Coppin¹³, P. Correa¹³, D. F. Cowen^{66, 67}, R. Cross⁵⁸, C. Dappen¹, P. Dave⁶, C. Deaconu^{20, 21}, C. De Clercq¹³, S. De Kockere¹³, J. J. DeLaunay⁶⁷, H. Dembinski⁵⁰, K. Deoskar⁶⁰, S. De Ridder³³, A. Desai⁴⁵, P. Desiati⁴⁵, K. D. de Vries¹³, G. de Wasseige¹³, M. de With¹⁰, T. De Young²⁸, S. Dharani¹, A. Diaz¹⁵, J. C. Díaz-Vélez⁴⁵, M. Dittmer⁴⁹, H. Dujmovic³⁵, M. Dunkman⁶⁷, M. A. DuVernois⁴⁵, E. Dvorak⁵⁶, T. Ehrhardt⁴⁶, P. Eller³¹, R. Engel^{35, 36}, H. Erpenbeck¹, J. Evans²³, J. J. Evans⁴⁷, P. A. Evenson⁵⁰, K. L. Fan²³, K. Farrag⁴¹, A. R. Fazely⁷, S. Fiedlschuster³⁰, A. T. Fienberg⁶⁷, K. Filimonov⁸, C. Finley⁶⁰, L. Fischer⁷¹, D. Fox⁶⁶, A. Franckowiak^{11, 71}, E. Friedman²³, A. Fritz⁴⁶, P. Fürst¹, T. K. Gaisser⁵⁰, J. Gallagher⁴⁴, E. Ganster¹, A. Garcia¹⁴, S. Garrappa⁷¹, A. Gartner³¹, L. Gerhardt⁹, R. Gernhaeuser³¹, A. Ghadimi⁶⁵, P. Giri³⁹, C. Glaser⁶⁹, T. Glauch³¹, T. Glüsenkamp³⁰, A. Goldschmidt⁹, J. G. Gonzalez⁵⁰, S. Goswami⁶⁵, D. Grant²⁸, T. Grégoire⁶⁷, S. Griswold⁵⁸, M. Gündüz¹¹, C. Günther¹, C. Haack³¹, A. Hallgren⁶⁹, R. Halliday²⁸, S. Hallmann⁷¹, L. Halve¹, F. Halzen⁴⁵, M. Ha Minh³¹, K. Hanson⁴⁵, J. Hardin⁴⁵, A. A. Harnisch²⁸, J. Haugen⁴⁵, A. Haungs³⁵, S. Hauser¹, D. Hebecker¹⁰, D. Heinen¹, K. Helbing⁷⁰, B. Hendricks^{67, 68}, F. Henningsen³¹, E. C. Hettinger²⁸, S. Hickford⁷⁰, J. Hignight²⁹, C. Hill¹⁶, G. C. Hill², K. D. Hoffman²³, B. Hoffmann³⁵, R. Hoffmann⁷⁰, T. Hoinka²⁷, B. Hokanson-Fasig⁴⁵, K. Holzapfel³¹, K. Hoshina^{45, 64}, F. Huang⁶⁷, M. Huber³¹, T. Huber³⁵, T. Huege³⁵, K. Hughes^{19, 21}, K. Hultqvist⁶⁰, M. Hünnefeld²⁷, R. Hussain⁴⁵, S. In⁶², N. Iovine¹², A. Ishihara¹⁶, M. Jansson⁶⁰, Huber*, I. Hugges*, K. Hughes****, K. Hultdvist**, M. Hunneleid**, K. Hussain**, S. in**, N. lovine**, A. Isninara**, M. Jansson**,
 G. S. Japaridze⁵, M. Jeong⁶², B. J. P. Jones⁴, O. Kalekin³⁰, D. Kang³⁵, W. Kang⁶², X. Kang⁵⁵, A. Kappes⁴⁹, D. Kappesser⁴⁶, T. Karg⁷¹,
 M. Karl³¹, A. Karle⁴⁵, T. Katori⁴⁰, U. Katz³⁰, M. Kauer⁴⁵, A. Keivani⁵², M. Kellermann¹, J. L. Kelley⁴⁵, A. Kheirandish⁶⁷, K. Kin¹⁶,
 T. Kintscher⁷¹, J. Kiryluk⁶¹, S. R. Klein^{8, 9}, R. Koirala⁵⁰, H. Kolanoski¹⁰, T. Kontrimas³¹, L. Köpke⁴⁶, C. Kopper²⁸, S. Kopper⁶⁵, D. J. Koskinen²⁶, P. Koundal³⁵, M. Kovacevich⁵⁵, M. Kowalski^{10, 71}, T. Kozynets²⁶, C. B. Krauss²⁹, I. Kravchenko³⁹, R. Krebs^{67, 68}, E. Kun¹¹, N. Kurahashi⁵⁵, N. Lad⁷¹, C. Lagunas Gualda⁷¹, J. L. Lanfranchi⁶⁷, M. J. Larson²³, F. Lauber⁷⁰, J. P. Lazar^{14, 45}, J. W. Lee⁶², K. Leonard⁴⁵, A. Leszczyńska³⁶, Y. Li⁶⁷, M. Lincetto¹¹, Q. R. Liu⁴⁵, M. Liubarska²⁹, E. Lohfink⁴⁶, J. LoSecco⁵³, C. J. Lozano Mariscal⁴⁹, L. Lu⁴⁵, F. Lucarelli³², A. Ludwig^{28, 42}, W. Luszczak⁴⁵, Y. Lyu^{8, 9}, W. Y. Ma⁷¹, J. Madsen⁴⁵, K. B. M. Mahn²⁸, Y. Makino⁴⁵, S. Mancina⁴⁵, S. Mandalia⁴¹, I. C. Mariş¹², S. Marka⁵², Z. Marka⁵², R. Maruyama⁵¹, K. Mase¹⁶, T. McElroy²⁹, F. McNally⁴³, J. V. Mead²⁶, K. Meagher⁴⁵, A. Medina²⁵, M. Meier¹⁶, S. Meighen-Berger³¹, Z. Meyers⁷¹, J. Micallef²⁸, D. Mockler¹², T. Montaruli³², R. W. Moore²⁹, R. Morse⁴⁵, M. Moulai¹⁵, R. Naab⁷¹, R. Nagai¹⁶, U. Naumann⁷⁰, J. Necker⁷¹, A. Nelles^{30, 71}, L. V. Nguyễn²⁸, H. Niederhausen³¹, M. U. Nisa²⁸, S. C. Nowicki²⁸, D. R. Nygren⁹, E. Oberla^{20, 21}, A. Obertacke Pollmann⁷⁰, M. Oehler³⁵, A. Olivas²³, A. Omeliukh⁷¹, E. O'Sullivan⁶⁹, H. Pandya⁵⁰, D. V. Pankova⁶⁷, L. Papp³¹, N. Park³⁷, G. K. Parker⁴, E. N. Paudel⁵⁰, L. Paul⁴⁸, C. Pérez de los Heros⁶⁹, L. Peters¹, T. C. Petersen²⁶, J. Peterson⁴⁵, S. Philippen¹, D. Pieloth²⁷, S. Pieper⁷⁰, J. L. Pinfold²⁹, M. Pittermann³⁶, A. Pizzuto⁴⁵, I. Plaisier⁷¹, M. Plum⁴⁸, Y. Popovych⁴⁶, A. Porcelli³³, M. Prado Rodriguez⁴⁵, P. B. Price⁸, B. Pries²⁸, G. T. Przybylski⁹, L. Pyras⁷¹, C. Raab¹², A. Raissi²², M. Rameez²⁶, K. Rawlins³, I. C. Rea³¹, A. Rehman⁵⁰, P. Reichherzer¹¹, R. Reimann¹, G. Renzi¹², E. Resconi³¹, S. Reusch⁷¹, W. Rhode²⁷, M. Richman⁵⁵, B. Riedel⁴⁵, M. Riegel³⁵, E. J. Roberts², S. Robertson^{8, 9}, G. Roellinghoff⁶², M. Rongen⁴⁶, C. Rott^{59, 62}, T. Ruhe²⁷, D. Ryckbosch³³, D. Rysewyk Cantu²⁸, I. Safa^{14, 45}, J. Saffer³⁶, S. E. Sanchez Herrera²⁸, A. Sandrock²⁷, J. Sandroos⁴⁶, P. Sandstrom⁴⁵, M. Santander⁶⁵, S. Sarkar⁵⁴, S. Sarkar²⁹, K. Satalecka⁷¹, M. Scharf¹, M. Schaufel¹, H. Schieler³⁵, S. Schindler³⁰, P. Schlunder²⁷, T. Schmidt²³, A. Schneider⁴⁵, J. Schneider³⁰, F. G. Schröder^{35, 50}, L. Schumacher³¹, G. Schwefer¹, S. Sclafani⁵⁵, D. Seckel⁵⁰, S. Seunarine⁵⁷, M. H. Shaevitz⁵², A. Sharma⁶⁹, S. Shefali³⁶, M. Silva⁴⁵, B. Skrzypek¹⁴, D. Smith^{19, 21}, B. Smithers⁴, R. Snihur⁴⁵, J. Soedingrekso²⁷, D. Soldin⁵⁰, S. Söldner-Rembold⁴⁷, D. Southall^{19, 21}, C. Spannfellner³¹, G. M. Spiczak⁵⁷, C. Spiering^{71, 73}, J. Stachurska⁷¹, M. Stamatikos²⁵, T. Stanev⁵⁰, R. Stein⁷¹, J. Stettner¹, A. Steuer⁴⁶, T. Stezelberger⁹, T. Stürwald⁷⁰, T. Stuttard²⁶, G. W. Sullivan²³, I. Taboada⁶, A. Taketa⁶⁴, H. K. M. Tanaka⁶⁴, F. Tenholt¹¹, S. Ter-Antonyan⁷, S. Tilav⁵⁰, F. Tischbein¹, K. Tollefson²⁸, L. Tomankova¹¹, C. Tönnis⁶³, J. Torres^{24, 25}, S. Toscano¹², D. Tosi⁴⁵, A. Trettin⁷¹, M. Tselengidou³⁰, C. F. Tung⁶, A. Turcati³¹, R. Turcotte³⁵, C. F. Turley⁶⁷, J. P. Twagirayezu²⁸, B. Ty⁴⁵, M. A. Unland Elorrieta⁴⁹, N. Valtonen-Mattila⁶⁹, J. Vandenbroucke⁴⁵, N. van Eijndhoven¹³, D. Vannerom¹⁵, J. van Santen⁷¹, D. Veberic³⁵, S. Verpoest³³, A. Vieregg^{18, 19, 20, 21}, M. Vraeghe³³, C. Walck⁶⁰, T. B. Watson⁴, C. Weaver²⁸, P. Weigel¹⁵, A. Weindl³⁵, L. Weinstock¹, M. J. Weiss⁶⁷, J. Weldert⁴⁶, C. Welling⁷¹, C. Wendt⁴⁵, J. Werthebach²⁷, M. Weyrauch³⁶, N. Whitehorn^{28, 42}, C. H. Wiebusch¹, D. R. Williams⁶⁵, S. Wissel^{66, 67, 68}, M. Wolf³¹, K. Woschnagg⁸, G. Wrede³⁰, S. Wren⁴⁷, J. Wulff¹¹, X. W. Xu⁷, Y. Xu⁶¹, J. P. Yanez²⁹, S. Yoshida¹⁶, S. Yu²⁸, T. Yuan⁴⁵, Z. Zhang⁶¹, S. Zierke1

¹ III. Physikalisches Institut, RWTH Aachen University, D-52056 Aachen, Germany

² Department of Physics, University of Adelaide, Adelaide, 5005, Australia

³ Dept. of Physics and Astronomy, University of Alaska Anchorage, 3211 Providence Dr., Anchorage, AK 99508, USA

⁴ Dept. of Physics, University of Texas at Arlington, 502 Yates St., Science Hall Rm 108, Box 19059, Arlington, TX 76019, USA

⁵ CTSPS, Clark-Atlanta University, Atlanta, GA 30314, USA

⁶ School of Physics and Center for Relativistic Astrophysics, Georgia Institute of Technology, Atlanta, GA 30332, USA

⁷ Dept. of Physics, Southern University, Baton Rouge, LA 70813, USA

⁸ Dept. of Physics, University of California, Berkeley, CA 94720, USA

⁹ Lawrence Berkeley National Laboratory, Berkeley, CA 94720, USA

¹⁰ Institut für Physik, Humboldt-Universität zu Berlin, D-12489 Berlin, Germany

¹¹ Fakultät für Physik & Astronomie, Ruhr-Universität Bochum, D-44780 Bochum, Germany

¹² Université Libre de Bruxelles, Science Faculty CP230, B-1050 Brussels, Belgium

¹³ Vrije Universiteit Brussel (VUB), Dienst ELEM, B-1050 Brussels, Belgium

14 Department of Physics and Laboratory for Particle Physics and Cosmology, Harvard University, Cambridge, MA 02138, USA

¹⁵ Dept. of Physics, Massachusetts Institute of Technology, Cambridge, MA 02139, USA

¹⁶ Dept. of Physics and Institute for Global Prominent Research, Chiba University, Chiba 263-8522, Japan

¹⁷ Department of Physics, Loyola University Chicago, Chicago, IL 60660, USA

¹⁸ Dept. of Astronomy and Astrophysics, University of Chicago, Chicago, IL 60637, USA

¹⁹ Dept. of Physics, University of Chicago, Chicago, IL 60637, USA

²⁰ Enrico Fermi Institute, University of Chicago, Chicago, IL 60637, USA

²¹ Kavli Institute for Cosmological Physics, University of Chicago, Chicago, IL 60637, USA

²² Dept. of Physics and Astronomy, University of Canterbury, Private Bag 4800, Christchurch, New Zealand

²³ Dept. of Physics, University of Maryland, College Park, MD 20742, USA

²⁴ Dept. of Astronomy, Ohio State University, Columbus, OH 43210, USA

²⁵ Dept. of Physics and Center for Cosmology and Astro-Particle Physics, Ohio State University, Columbus, OH 43210, USA

²⁶ Niels Bohr Institute, University of Copenhagen, DK-2100 Copenhagen, Denmark

²⁷ Dept. of Physics, TU Dortmund University, D-44221 Dortmund, Germany

²⁸ Dept. of Physics and Astronomy, Michigan State University, East Lansing, MI 48824, USA

²⁹ Dept. of Physics, University of Alberta, Edmonton, Alberta, Canada T6G 2E1

³⁰ Erlangen Centre for Astroparticle Physics, Friedrich-Alexander-Universität Erlangen-Nürnberg, D-91058 Erlangen, Germany

³¹ Physik-department, Technische Universität München, D-85748 Garching, Germany

³² Département de physique nucléaire et corpusculaire, Université de Genève, CH-1211 Genève, Switzerland

³³ Dept. of Physics and Astronomy, University of Gent, B-9000 Gent, Belgium

³⁴ Dept. of Physics and Astronomy, University of California, Irvine, CA 92697, USA

³⁵ Karlsruhe Institute of Technology, Institute for Astroparticle Physics, D-76021 Karlsruhe, Germany

³⁶ Karlsruhe Institute of Technology, Institute of Experimental Particle Physics, D-76021 Karlsruhe, Germany

³⁷ Dept. of Physics, Engineering Physics, and Astronomy, Queen's University, Kingston, ON K7L 3N6, Canada

³⁸ Dept. of Physics and Astronomy, University of Kansas, Lawrence, KS 66045, USA

³⁹ Dept. of Physics and Astronomy, University of Nebraska–Lincoln, Lincoln, Nebraska 68588, USA

⁴⁰ Dept. of Physics, King's College London, London WC2R 2LS, United Kingdom

⁴¹ School of Physics and Astronomy, Queen Mary University of London, London E1 4NS, United Kingdom

⁴² Department of Physics and Astronomy, UCLA, Los Angeles, CA 90095, USA

⁴³ Department of Physics, Mercer University, Macon, GA 31207-0001, USA

⁴⁴ Dept. of Astronomy, University of Wisconsin–Madison, Madison, WI 53706, USA

⁴⁵ Dept. of Physics and Wisconsin IceCube Particle Astrophysics Center, University of Wisconsin–Madison, Madison, WI 53706, USA

⁴⁶ Institute of Physics, University of Mainz, Staudinger Weg 7, D-55099 Mainz, Germany

⁴⁷ School of Physics and Astronomy, The University of Manchester, Oxford Road, Manchester, M13 9PL, United Kingdom

⁴⁸ Department of Physics, Marquette University, Milwaukee, WI, 53201, USA

⁴⁹ Institut für Kernphysik, Westfälische Wilhelms-Universität Münster, D-48149 Münster, Germany

⁵⁰ Bartol Research Institute and Dept. of Physics and Astronomy, University of Delaware, Newark, DE 19716, USA

⁵¹ Dept. of Physics, Yale University, New Haven, CT 06520, USA

⁵² Columbia Astrophysics and Nevis Laboratories, Columbia University, New York, NY 10027, USA

⁵³ Dept. of Physics, University of Notre Dame du Lac, 225 Nieuwland Science Hall, Notre Dame, IN 46556-5670, USA

⁵⁴ Dept. of Physics, University of Oxford, Parks Road, Oxford OX1 3PU, UK

⁵⁵ Dept. of Physics, Drexel University, 3141 Chestnut Street, Philadelphia, PA 19104, USA

⁵⁶ Physics Department, South Dakota School of Mines and Technology, Rapid City, SD 57701, USA

⁵⁷ Dept. of Physics, University of Wisconsin, River Falls, WI 54022, USA

⁵⁸ Dept. of Physics and Astronomy, University of Rochester, Rochester, NY 14627, USA

⁵⁹ Department of Physics and Astronomy, University of Utah, Salt Lake City, UT 84112, USA

⁶⁰ Oskar Klein Centre and Dept. of Physics, Stockholm University, SE-10691 Stockholm, Sweden

⁶¹ Dept. of Physics and Astronomy, Stony Brook University, Stony Brook, NY 11794-3800, USA

⁶² Dept. of Physics, Sungkyunkwan University, Suwon 16419, Korea

⁶³ Institute of Basic Science, Sungkyunkwan University, Suwon 16419, Korea

⁶⁴ Earthquake Research Institute, University of Tokyo, Bunkyo, Tokyo 113-0032, Japan

⁶⁵ Dept. of Physics and Astronomy, University of Alabama, Tuscaloosa, AL 35487, USA

⁶⁶ Dept. of Astronomy and Astrophysics, Pennsylvania State University, University Park, PA 16802, USA

⁶⁷ Dept. of Physics, Pennsylvania State University, University Park, PA 16802, USA

⁶⁸ Institute of Gravitation and the Cosmos, Center for Multi-Messenger Astrophysics, Pennsylvania State University, University Park, PA 16802, USA

- ⁶⁹ Dept. of Physics and Astronomy, Uppsala University, Box 516, S-75120 Uppsala, Sweden
- ⁷⁰ Dept. of Physics, University of Wuppertal, D-42119 Wuppertal, Germany
- ⁷¹ DESY, D-15738 Zeuthen, Germany
- ⁷² Università di Padova, I-35131 Padova, Italy
- ⁷³ National Research Nuclear University, Moscow Engineering Physics Institute (MEPhI), Moscow 115409, Russia

Acknowledgements

USA - U.S. National Science Foundation-Office of Polar Programs, U.S. National Science Foundation-Physics Division, U.S. National Science Foundation-EPSCoR, Wisconsin Alumni Research Foundation, Center for High Throughput Computing (CHTC) at the University of Wisconsin-Madison, Open Science Grid (OSG), Extreme Science and Engineering Discovery Environment (XSEDE), Frontera computing project at the Texas Advanced Computing Center, U.S. Department of Energy-National Energy Research Scientific Computing Center, Particle astrophysics research computing center at the University of Maryland, Institute for Cyber-Enabled Research at Michigan State University, and Astroparticle physics computational facility at Marquette University; Belgium - Funds for Scientific Research (FRS-FNRS and FWO), FWO Odysseus and Big Science programmes, and Belgian Federal Science Policy Office (Belspo); Germany - Bundesministerium für Bildung und Forschung (BMBF), Deutsche Forschungsgemeinschaft (DFG), Helmholtz Alliance for Astroparticle Physics (HAP), Initiative and Networking Fund of the Helmholtz Association, Deutsches Elektronen Synchrotron (DESY), and High Performance Computing cluster of the RWTH Aachen; Sweden - Swedish Research Council, Swedish Polar Research Secretariat, Swedish National Infrastructure for Computing (SNIC), and Knut and Alice Wallenberg Foundation; Australia - Australian Research Council; Canada - Natural Sciences and Engineering Research Council of Canada, Calcul Québec, Compute Ontario, Canada Foundation for Innovation, WestGrid, and Compute Canada; Denmark - Villum Fonden and Carlsberg Foundation; New Zealand -Marsden Fund; Japan – Japan Society for Promotion of Science (JSPS) and Institute for Global Prominent Research (IGPR) of Chiba University; Korea - National Research Foundation of Korea (NRF); Switzerland - Swiss National Science Foundation (SNSF); United Kingdom - Department of Physics, University of Oxford.