Structure dependent and strain tunable magnetic ordering in ultrathin chromium telluride

Jun Zhou^{1,†}, Xiaohe Song,^{2,†} Jianwei Chai¹, Nancy Lai Mun Wong¹, Xiaoguang Xu³, Yong Jiang⁴, Yuan Ping Feng^{2,5}, Ming Yang^{6,*}, and Shijie Wang^{1,*}

¹ Institute of Materials Research & Engineering, A*STAR (Agency for Science, Technology and Research), 2 Fusionopolis Way, Innovis, Singapore 138634, Singapore

² Integrative Sciences and Engineering Programme, NUS Graduate School, National University of Singapore, Singapore 117551, Singapore

³ School of Materials Science and Engineering, University of Science and Technology Beijing, Beijing, 100083 China

⁴ School of Electrical and Electronic Engineering, Tiangong University, Tianjin 300387, China

⁵ Department of Physics, National University of Singapore, Singapore 117551, Singapore

⁶ Department of Applied Physics, The Hong Kong Polytechnic University, Hung Hom, Kowloon, Hong Kong SAR, China

[†] These authors contribute equally to this work.

* Correspondence should be addressed to M. Y. (<u>mingyang@polyu.edu.hk</u>) or S.J.W(<u>sj-wang@imre.a-star.edu.sg</u>)

Two-dimensional (2D) chromium tellurides have attracted considerable research interest for their high Curie temperatures. Their magnetic properties have been found diverse in various experiments, the understanding of which however remains limited. In this work, we report that the magnetic ordering of ultrathin chromium tellurides is structure dependent and can be tuned by external strain. Based on first-principles calculations and Monte Carlo simulations, we show long-range stable magnetism with high and low Curie temperature, and short-range magnetism in 2D Cr₅Te₈, CrTe₂, and Cr₂Te₃ layers, respectively. We further find that ferromagnetic-toantiferromagnetic transition can be realized by 2% compressive strain for CrTe₂ and 2% tensile strain for Cr₂Te₃, and their magnetic easy axis is tuned from out-of-plane to in-plane by the medium tensile and compressive strain. This strain dependent magnetic coupling is found to be related to Cr-Cr direct exchange and the change of magnetic anisotropy is understood by the atom and orbital resolved magnetic anisotropy energy and second order perturbation theory. Our results reveal the important roles of the structure and strain in determining the magnetic ordering in 2D chromium telluride, shedding light on understanding of the diverse magnetic properties observed in experiments.

Keywords: 2D magnet, chromium tellurides, strain engineering, DFT

1. Introduction

Long-range magnetic ordering in low-dimension system was predicted to be unstable and can be destroyed by thermal fluctuation at any infinite temperature according to Mermin-Wagner theorem.[1] The breakthrough was achieved in 2017 by the experimental realization of truly two-dimensional (2D) magnet CrI₃ in monolayer limit and the underlying mechanism for the existence of 2D magnetism was uncovered by a scenario based on an opening of a spinwave excitation gap caused by magnetic anisotropy.[2, 3] Consequently, more 2D magnetic materials such as Fe₃GeTe₂,[4] FePS₃,[5] VSe₂,[6] MnSe₂,[7] and CrOCl[8] have been reported. However, due to the decreased exchange coupling with thickness, the Curie temperature (T_c) for 2D magnetic materials is usually low. Although room-temperature ferromagnetism in this system followed.[6, 9-11] Later, the room-temperature magnetism in VSe₂ was argued to be not intrinsic and was caused by defects.[12, 13] An alternative way to achieve roomtemperature 2D magnetism was experimentally demonstrated to be feasible by applying ionic gating on Fe₃GeTe₂ monolayer.[4] However, intrinsic room-temperature 2D magnets are vigorously pursued for practical next-generation nanodevice applications.

Recently, the class of non-layered chromium telluride Cr_xTe_y has attracted increasing research interest for high temperature magnetism.[14-17] The structures of bulk chromium tellurides (Cr_xTe_y) can be considered as layered octahedral $CrTe_2$ (an analogy to 1T MoS₂) with different concentrations of intercalated Cr atoms between the layers. Their monolayer growth thickness has been reported using chemical vapour deposition (CVD) and/or molecular beam epitaxy (MBE).[16, 18-21] Interestingly, room-temperature magnetism has been shown to persist in monolayer limit in this system.[15] However, due to the multivalent nature of the Cr, a large variation of stable compositions are possible for Cr_xTe_y ,[22], and in experiment, diverse magnetic properties have been reported, [9, 15, 20, 23] which deserve a systematic study on the magnetic properties of Cr_xTe_y in monolayer limit.

Another interesting fact about the low-dimensional magnetism is the tunability by multiple degree of freedom, such as stacking, thickness, strain, pressure, doping, external electric field, etc.[24-29] Among them, strain engineering is of particular interest for 2D materials, because the atomic thickness and strong chemical bonds within layers make 2D materials mechanically flexible. For example, MoS₂ monolayer has been shown to withstand up to 20% biaxial strain by indenting with an atomic force microscope.[30]. More importantly, strain engineering has been shown to tune the magnetic properties of 2D materials effectively. The ferromagnetic-to-antiferromagnetic transition as well as change of magnetic anisotropy between out-of-plane and in-plane have been reported.[31-34] Due to the rich physics and appealing applications, the concept straintronics has been proposed.[35, 36]

In this work, we focus on three Te terminated and high-symmetry Cr_xTe_y monolayers with 3 (CrTe2), 5 (Cr₂Te₃) and 7 (Cr₅Te₈) atomic layers. Via first-principles calculations, we show that both the magnetic configurations and magnetic anisotropy of the Cr_xTe_y monolayers can be effectively tuned by biaxial in-plane strains. The change of magnetic anisotropy was studied by atom and orbital resolved magnetic anisotropy energy (MAE) and understood by the second order perturbation theory. We show that spin-orbital coupling of Te atoms contribute most of the magnetic anisotropy energies of the Cr_xTe_y monolayers and their overall magnetic anisotropies are the results of the competition between the positive contribution from p_y/p_z hybridization and negative contribution from p_x/p_y hybridizations. Our Monte Carlo simulations predict diverse magnetic properties of Cr_xTe_y monolayers. Cr₅Te₈ has a Curie temperature as high as 440 K, but CrTe₂ monolayer has a much lower T_c , while long-range magnetism is absent in ML Cr₂Te₃ at finite temperature, in their strain-free pristine form.

2. Methodology

The first-principles calculations were performed based on the projector augmented-wave method as implemented in the Vienna ab initio simulation package (VASP.5.4.4). [37, 38] The exchange-correlation interaction was treated with the Perdew–Burke–Ernzerhof form of the generalized gradient approximation (GGA).[39] The Hubbard U of 3.7 eV was adopted to deal with the strongly correlated *d* orbitals of Cr.[40] The plane-wave cutoff energy was set to 500 eV. The lattice parameters and atomic positions were fully relaxed until the energy and force on each atom were converged to less than 1×10^{-5} eV and 1×10^{-3} eV/Å, respectively. For magnetic anisotropy energy, the spin-orbital coupling was included with a higher accuracy of 1×10^{-8} eV. Γ -centre 15 \times 15 \times 1 and 31 \times 31 \times 1 *k*-meshes were adopted for structure relaxation and static and MAE calculations, respectively.

The VAMPIRE package was used for metropolis Monte Carlo (MC) simulations [41], which was based on the following Heisenberg spin Hamiltonian:

$$\widetilde{H} = \sum_{ij} J_{ij} \boldsymbol{S}_i \cdot \boldsymbol{S}_j - A \sum_i S_{iz}^2 \tag{1}$$

where S_i and S_j are the classical Heisenberg spins with unit magnitude at the site *i* and *j*. *J* is the nearest neighbouring spin-spin coupling, and *A* is the magnetic anisotropic energy. It is worth noting that we focus on the collinear exchange coupling in this work, the noncollinear terms in the Hamiltonian induced by spin-orbital coupling are not included. The simulated temperature dependent magnetization is fitted to the Curie-Bloch equation in the classical limit $m(T) = (1 - T/T_c)^{\beta}$, where β is the critical exponent.

The simulated spin systems for CrTe₂, Cr₂Te₃, Cr₅Te₈ consisted of 3600, 7200, 8000 spins, respectively, to ensure the converged magnetization-temperature curve. At each temperature, the orientations of spins were initially randomized, and all the spins were first thermalized for

10,000 equilibrium steps and then by 50,000 averaging steps to derive the thermal equilibrium magnetization.

3. Results and discussion

The top and side view of the structures of CrTe₂, Cr₂Te₃ and Cr₅Te₈ are shown in Fig. 1. The Cr atoms are coordinated with six surrounding Te atoms in the form of octahedrons. The octahedral crystal field split the five-degenerate *d* orbitals of Cr to upper e_g (d_{z^2} , $d_{x^2+y^2}$) and lower t_{2g} (d_{xy} , d_{xz} , d_{yz}) states. The CrTe₂ monolayer has a 1T-phase structure with a space group of $P\overline{3}m1$. The relaxed in-plane lattice parameters are a = b = 3.72 Å, in line with previous reports.[42] The Cr₂Te₃ monolayer has a mirror symmetry along *c* axis with a space group of $P\overline{6}m2$. The relaxed lattice parameters a = b = 4.01 Å are slightly larger than that of CrTe₂ monolayer. The Cr atoms form slightly longer bonds with the middle Te atoms (2.88 Å) than with the top and bottom Te atoms (2.76 Å). The Cr₅Te₈ monolayer can be taken as a CrTe₂ bilayer with interlayer intercalated Cr atoms in a concentration of 50%.[43] Such intercalation leads to a 2 × 1 periodic distortion along the *b* axis of the top and bottom CrTe₂ sublayers. Both the upper and lower CrTe₂ sublayers resemble the T' phase, with uneven Cr-Cr distances of 3.86 Å and 4.12 Å in the left and right half of the unit cell, respectively. Overall, the Cr₅Te₈ monolayer has a space group of P2/m with lattice parameters a = 3.99 Å and b = 6.90 Å.

The three Cr_xTe_y monolayers studied in this work are magnetic conductors. The magnetic moments of Cr atoms are 3.47 μ_B in CrTe₂, 3.62 μ_B in Cr₂Te₃, and 3.56 μ_B (in top and bottom layer) and 3.72 μ_B (middle layer) for Cr₅Te₈, respectively. To study the magnetic ground state, we consider two antiferromagnetic (AFM) configurations in this work. Within each Cr atomic layer, the Cr atoms form a triangular lattice, in which a stripe AFM was adopted [denoted as in-plane antiferromagnetic (AFM//)]. An example of the spin density for AFM// is shown in the inset of Fig. 2(a). On the contrary, the out-of-plane antiferromagnetic (AFM_⊥) configuration is

the interlayer AFM between Cr atomic layers. Inset of Fig. 2(b) shows an example of the spin density for AFM_{\perp}. Their respective energy differences with the FM state are defined as $\Delta E_{//} = E_{\text{AFM}//} - E_{\text{FM}}$ and $\Delta E_{\perp} = E_{\text{AFM}\perp} - E_{\text{FM}}$.

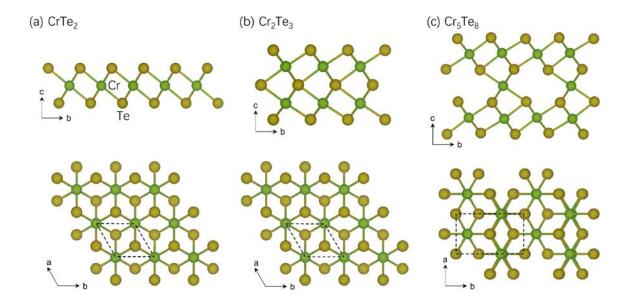


Fig. 1. Structural guidance in side (upper panel) and top (lower panel) view of (a) $CrTe_2$, (b) Cr_2Te_3 , and (c) Cr_5Te_8 monolayers. The rhombus and rectangle in dash line indicate the unit cell in-plane lattice.

As the strain dependent energy difference shown in Fig. 2 (a)-(c), both $\Delta E_{//}$ and ΔE_{\perp} are positive without strain, indicating CrTe₂, Cr₂Te₃, and Cr₅Te₈ monolayers all prefer a FM configuration in the pristine form. It also shows that an in-plane biaxial strain effectively change both $\Delta E_{//}$ and ΔE_{\perp} , in a monotonically proportional manner. A stark contrast is that $\Delta E_{//}$ increases with the in-plane lattice parameters while an opposite trend is observed for ΔE_{\perp} . However, such contrast can be compatible from the perspective of Cr-Cr distance. As the inplane Cr-Cr distance increases from compressive to tensile strain, the out-of-plane Cr-Cr decreases correspondingly. For example, the interlayer Cr-Cr distance in Cr₂Te₃ monolayer shrinks from 3.56 Å to 3.29 Å when the strain changes from 4% compressive to 4% tensile strain, respectively. Overall, the energy difference between AFM and FM increases with the Cr-Cr distance. A similar trend between exchange coupling strength and inter-atom distance can be found in magnetic metals, which is referred to as Bethe–Slater curve.[44, 45] Interestingly, a FM-to-AFM transition can be achieved by a 2% compressive strain for $CrTe_2$ monolayer and a 2% tensile strain for Cr_2Te_3 . Considering monotonic nature of the curves, the FM-to-AFM transition may also be possible for Cr_5Te_8 but requires a much higher biaxial strain, beyond the range studied in this work.

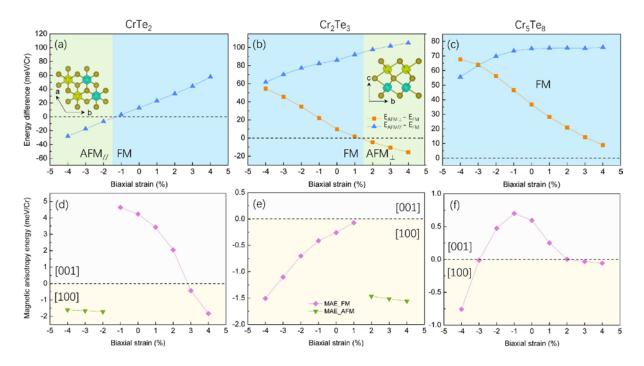


Fig. 2. Strain dependent energy differences between AFM and FM configurations for monolayer (a) $CrTe_2$, (b) Cr_2Te_3 and (c) Cr_5Te_8 as well as magnetic anisotropy energies for monolayer (d) $CrTe_2$, (e) Cr_2Te_3 and (f) Cr_5Te_8 . The inset in (a) is the spin density of the inplane antiferromagnetic configuration (AFM//) and the one in (b) is out-of-plane antiferromagnetic configuration (AFM \perp). The yellow and cyan colours represent the spin density of different spin polarization.

The magnetic anisotropy is the key for the long-range magnetic ordering in 2D magnetic materials. The strain effects on magnetic anisotropy of the three Cr_xTe_y monolayers are studied

by calculating the magnetic anisotropy energy (MAE). The magnetic anisotropy energy is defined by $MAE = E_{[100]} - E_{[001]}$, where the $E_{[100]}$ and $E_{[001]}$ are the total energies of the system in magnetic ground state when all the spins aligning along lattice vector *a* and *c*, respectively. Thus, a positive value indicates an out-of-plane magnetic easy axis while a negative value suggests an in-plane anisotropy.

As the strain dependent MAE shown in the in Fig. 2 (d)-(f), both CrTe₂ and Cr₅Te₈ prefer an out-of-plane anisotropy with a value of 4.23 meV/Cr and 0.60 meV/Cr, respectively, while Cr₂Te₃ has an in-plane anisotropy with -0.26 meV/Cr. In addition, the MAE is guite sensitive with the strain effects for the FM ground state but changes less significantly for the AFM configuration. The sudden jumps of MAE in Fig. 2 (d) and (e) are the results of the different magnetic configurations (purple squares for FM and green triangles for AFM). Overall, the MAE is largest in the vicinity of the pristine case and decreases with both the compressive and tensile strain. More specifically, for CrTe₂, the biaxial strain can trigger an out-of-plane to inplane magnetic anisotropy transition at 3% tensile strain and 2% compressive strain, the latter of which accompanies a ferromagnetic-to-antiferromagnetic transition simultaneously. For Cr₂Te₃, the magnetic anisotropy stays within the plane for the strain range studied in this work and is unlikely to change the magnetic easy axis in a wider range as the MAE keeps decreasing with larger strain. Thus, a long-range magnetic order is not expected in Cr₂Te₃ monolayer. The out-of-plane magnetic easy axis of Cr₅Te₈ is well maintained at the strain range from -2% to 1% and beyond this range, it turns to an in-plane anisotropy. These results suggest the destructive role of a large biaxial strain to the long-range FM ordering of CrTe₂, and Cr₅Te₈.

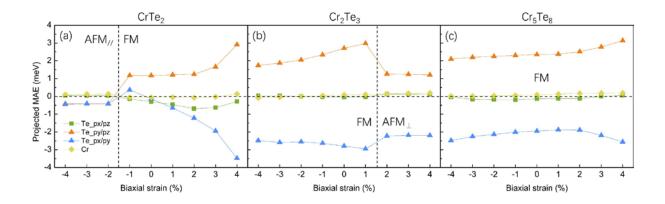


Fig. 3. Strain dependent atom and orbital resolved magnetic anisotropy energies for monolayer (a) CrTe₂, (b) Cr₂Te₃ and (c) Cr₅Te₈.

To understand the strain dependent magnetic anisotropy, we further analyse the atom and orbital resolved MAE for the CrTe₂, Cr₂Te₃ and Cr₅Te₈. As shown in Fig. 3, the main contribution of MAE is from Te atoms. It is expected as the spin-orbital coupling (SOC) strength increases geometrically with the atomic number Z ($Z_{Cr} = 24$ and $Z_{Te} = 52$).[46] Thus, we focus on the orbital resolved MAE of Te in the following discussions. According to the second order perturbation theory, the SOC coupling is non-zero only by the hybridization of different orbitals.[47] Within the 5*p* orbital of Te, the MAE from the hybridization of p_x/p_z is also negligible. And the overall MAE is a result of the competition between the positive (out-of-plane) p_y/p_z hybridization and the negative (in-plane) p_x/p_y hybridization. Besides, both the FM state, leading the less strain dependent overall MAE of the AFM configuration.

The different sign and strength of the orbital resolved MAE of Te are further understood based on the second order perturbation theory, according to which the MAE from the orbital hybridization can be determined by the following equation.[47]

$$\Delta E = E^{\sigma\sigma'}(x) - E^{\sigma\sigma'}(z)$$

$$= (2\delta_{\sigma\sigma'} - 1)\xi^2 \sum_{o^{\sigma}, u^{\sigma'}} \frac{\left| \left\langle o^{\sigma} \left| L_z \left| u^{\sigma'} \right\rangle \right|^2 - \left| \left\langle o^{\sigma} \left| L_x \left| u^{\sigma'} \right\rangle \right|^2 \right|^2}{E_u^{\sigma'} - E_o^{\sigma}}$$
(2)

where, ξ is the SOC constant; *o* and *u* indicate the occupied and unoccupied states, respectively; σ and σ' are the different spin states.

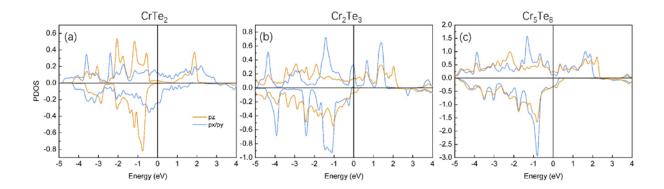


Fig. 4. Projected density of states for Te p orbitals for monolayer (a) CrTe₂, (b) Cr₂Te₃ and (c) Cr₅Te₈.

The projected density of states (PDOS) of Te 5*p* orbitals for CrTe₂, Cr₂Te₃ and Cr₅Te₈ monolayers are shown in Fig. 4. Near the Fermi level, the unoccupied states are mainly in the spin-up channel ($|u^{\uparrow}\rangle$) while the spin-down states contribute more to the occupied states ($|o^{\downarrow}\rangle$). Thus, the MAE from contributions of hybridization of 5*p* orbitals are:

$$\Delta E(p_x, p_y) = (-1) \frac{\left| \langle p_x^{\downarrow} | L_z | p_y^{\uparrow} \rangle \right|^2 - \left| \langle p_x^{\downarrow} | L_x | p_y^{\uparrow} \rangle \right|^2}{E_u^{\uparrow} - E_o^{\downarrow}} = \frac{-1}{E_u^{\uparrow}(p_x) - E_o^{\downarrow}(p_y)}$$

$$\Delta E(p_x, p_z) = (-1) \frac{|\langle p_x^{\downarrow} | L_z | p_z^{\uparrow} \rangle|^2 - |\langle p_x^{\downarrow} | L_x | p_z^{\uparrow} \rangle|^2}{E_u^{\uparrow} - E_o^{\downarrow}} = 0$$

$$\Delta E(p_{y}, p_{z}) = (-1) \frac{\left| \langle p_{y}^{\downarrow} | L_{z} | p_{z}^{\uparrow} \rangle \right|^{2} - \left| \langle p_{y}^{\downarrow} | L_{x} | p_{z}^{\uparrow} \rangle \right|^{2}}{E_{u}^{\uparrow} - E_{o}^{\downarrow}} = \frac{1}{E_{u}^{\uparrow}(p_{y}) - E_{o}^{\downarrow}(p_{z})}$$

These results are in line with the negative (in-plane), negligible and positive (out-of-plane) contribution from the p_x/p_y , p_x/p_z and p_y/p_z hybridization to the orbital resolved MAE, respectively.

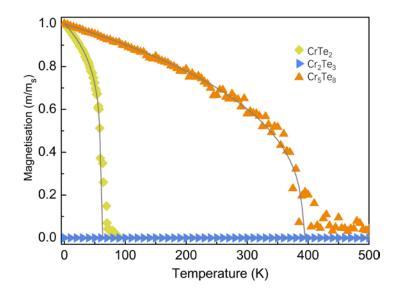


Fig. 5. The temperature dependence of normalized magnetization for monolayer $CrTe_2$, Cr_2Te_3 and Cr_5Te_8 .

At last, we perform Monte Carlo simulations based on the Heisenberg model to study the temperature dependent magnetization for $CrTe_2$, Cr_2Te_3 and Cr_5Te_8 monolayers. As shown in Fig. 5, both $CrTe_2$ and Cr_5Te_8 monolayers can form a long-range ferromagnetic ordering due to their out-of-plane easy magnetic axis, leading to a non-zero overall magnetization. However, the Cr_5Te_8 monolayer has a much larger Curie temperature (around 391 K) than that of $CrTe_2$ (59 K). On the contrary, Cr_2Te_3 monolayer has an in-plane magnetic anisotropy, and its long-range magnetic ordering is disturbed by any amount of thermal energy. Thus, a macroscopic magnetization is missing at any temperature for Cr_2Te_3 monolayer.

We note that a Curie temperature of around 200 K has been shown experimentally for CrTe₂ monolayer.[14] The discrepancy may rise from different aspects. Firstly, the magnetic exchange strength used in MC simulations is extracted from an energy mapping of the AFM

and FM configurations. However, the metallic nature of $CrTe_2$ suggests the importance of electronic excitations in determining the total energy beside spins. And the Heisenberg spin model is classical without considering the quantum nature of spins. These might result in an underestimated Curie temperature. Secondly, the T_C of $CrTe_2$ was estimated experimentally by element-specific XMCD characterization due to the week signal of magnet in monolayer limit, which however in a strict sense only probes local magnetic moments.[14] Thirdly, the $CrTe_2$ monolayer was grown on a substrate in the experiment, which may introduce strain, doping and interface effects. It is interesting to note the ΔE_{ll} of $CrTe_2$ increases from 12.96 meV/Cr to 23.15 meV/Cr by only 1% strain, indicating a much higher T_C for $CrTe_2$ under strain. Further studies are needed to clarify this discrepancy.

In conclusion, we have systematically studied the strain effects on the magnetic configurations and magnetic anisotropy of Te-terminated high-symmetry Cr_xTe_y with 3, 5 and 7 atomic layers. Our results show that the biaxial strain can effectively tune the magnetic configurations as well as the magnetic anisotropy of these three monolayers. The strain dependent magnetic ground state is understood by the accordingly changed Cr-Cr distances. And the atom and orbital resolved MAE and the second order perturbation theory suggest the strain tuneable magnetic anisotropy is the result of the competition between the negative contribution from Te p_x/p_y hybridization and the positive p_y/p_z contribution. The Monte Carlo simulations reproduce the high Curie temperature for Cr_5Te_8 monolayer as well as a low Tc and absence of long-range magnetic ordering for $CrTe_2$ and Cr_2Te_3 , respectively. Our results may shed lights on the understanding of the experimental observations of this hot 2D system and the strain tuneable magnetic properties are appealing for spintronic and straintronic applications.

Author Contributions

S.J W. and M.Y. conceived the idea. Z. J. and X.H.S. performed calculations with the input from M.Y. Y.P.F. Y.J. and X.G.X. All authors analysed the data. Z.J. and X.H.S wrote the manuscript. All authors discussed the results and commented on the manuscript.

Conflicts of interest

There are no conflicts to declare.

Acknowledgements

This work is supported by the Ministry of Education, Singapore, under its MOE Tier 1 Awards R-144-000-441-114 & R-144-000-413-114. M.Y. acknowledges the funding support (project ID: 1-BE47) from The Hong Kong Polytechnic University. We acknowledge Centre for Advanced 2D Materials and Graphene Research at National University of Singapore, and the National Supercomputing Centre of Singapore for providing computing resources.

References

 [1] N.D. Mermin, H. Wagner, Absence of Ferromagnetism or Antiferromagnetism in One- or Two-Dimensional Isotropic Heisenberg Models, Physical Review Letters, 17 (1966) 1133-1136.

[2] B. Huang, G. Clark, E. Navarro-Moratalla, D.R. Klein, R. Cheng, K.L. Seyler, D. Zhong,
E. Schmidgall, M.A. McGuire, D.H. Cobden, W. Yao, D. Xiao, P. Jarillo-Herrero, X. Xu,
Layer-dependent ferromagnetism in a van der Waals crystal down to the monolayer limit,
Nature, 546 (2017) 270-273.

[3] C. Gong, L. Li, Z. Li, H. Ji, A. Stern, Y. Xia, T. Cao, W. Bao, C. Wang, Y. Wang, Z.Q. Qiu, R.J. Cava, S.G. Louie, J. Xia, X. Zhang, Discovery of intrinsic ferromagnetism in twodimensional van der Waals crystals, Nature, 546 (2017) 265-269.

[4] Y. Deng, Y. Yu, Y. Song, J. Zhang, N.Z. Wang, Z. Sun, Y. Yi, Y.Z. Wu, S. Wu, J. Zhu, J. Wang, X.H. Chen, Y. Zhang, Gate-tunable room-temperature ferromagnetism in twodimensional Fe₃GeTe₂, Nature, 563 (2018) 94-99.

[5] J.U. Lee, S. Lee, J.H. Ryoo, S. Kang, T.Y. Kim, P. Kim, C.H. Park, J.G. Park, H. Cheong, Ising-Type Magnetic Ordering in Atomically Thin FePS₃, Nano Lett, 16 (2016) 7433-7438.

[6] M. Bonilla, S. Kolekar, Y. Ma, H.C. Diaz, V. Kalappattil, R. Das, T. Eggers, H.R. Gutierrez,
M.H. Phan, M. Batzill, Strong room-temperature ferromagnetism in VSe₂ monolayers on van
der Waals substrates, Nat Nanotechnol, 13 (2018) 289-293.

[7] D.J. O'Hara, T. Zhu, A.H. Trout, A.S. Ahmed, Y.K. Luo, C.H. Lee, M.R. Brenner, S. Rajan, J.A. Gupta, D.W. McComb, R.K. Kawakami, Room Temperature Intrinsic Ferromagnetism in Epitaxial Manganese Selenide Films in the Monolayer Limit, Nano Lett, 18 (2018) 3125-3131.
[8] N. Miao, B. Xu, L. Zhu, J. Zhou, Z. Sun, 2D Intrinsic Ferromagnets from van der Waals Antiferromagnets, J Am Chem Soc, 140 (2018) 2417-2420.

[9] A.O. Fumega, M. Gobbi, P. Dreher, W. Wan, C. González-Orellana, M. Peña-Díaz, C. Rogero, J. Herrero-Martín, P. Gargiani, M. Ilyn, M.M. Ugeda, V. Pardo, S. Blanco-Canosa, Absence of Ferromagnetism in VSe₂ Caused by Its Charge Density Wave Phase, The Journal of Physical Chemistry C, 123 (2019) 27802-27810.

[10] P.M. Coelho, K. Nguyen Cong, M. Bonilla, S. Kolekar, M.-H. Phan, J. Avila, M.C. Asensio, I.I. Oleynik, M. Batzill, Charge Density Wave State Suppresses Ferromagnetic Ordering in VSe₂ Monolayers, The Journal of Physical Chemistry C, 123 (2019) 14089-14096.
[11] J. Feng, D. Biswas, A. Rajan, M.D. Watson, F. Mazzola, O.J. Clark, K. Underwood, I. Markovic, M. McLaren, A. Hunter, D.M. Burn, L.B. Duffy, S. Barua, G. Balakrishnan, F. Bertran, P. Le Fevre, T.K. Kim, G. van der Laan, T. Hesjedal, P. Wahl, P.D.C. King, Electronic Structure and Enhanced Charge-Density Wave Order of Monolayer VSe₂, Nano Lett, 18 (2018) 4493-4499.

[12] W. Yu, J. Li, T.S. Herng, Z. Wang, X. Zhao, X. Chi, W. Fu, I. Abdelwahab, J. Zhou, J. Dan, Z. Chen, Z. Chen, Z. Li, J. Lu, S.J. Pennycook, Y.P. Feng, J. Ding, K.P. Loh, Chemically Exfoliated VSe₂ Monolayers with Room-Temperature Ferromagnetism, Adv Mater, 31 (2019) e1903779.

[13] D.W. Boukhvalov, A. Politano, Unveiling the origin of room-temperature ferromagnetism in monolayer VSe₂: the role of extrinsic effects, Nanoscale, 12 (2020) 20875-20882.

[14] X. Zhang, Q. Lu, W. Liu, W. Niu, J. Sun, J. Cook, M. Vaninger, P.F. Miceli, D.J. Singh, S.W. Lian, T.R. Chang, X. He, J. Du, L. He, R. Zhang, G. Bian, Y. Xu, Room-temperature intrinsic ferromagnetism in epitaxial CrTe2 ultrathin films, Nat Commun, 12 (2021) 2492.

[15] R. Chua, J. Zhou, X. Yu, W. Yu, J. Gou, R. Zhu, L. Zhang, M.B.H. Breese, W. Chen, K.P. Loh, Y.P. Feng, M. Yang, Y.L. Huang, A.T.S. Wee, Room temperature ferromagnetism of monolayer chromium telluride with perpendicular magnetic anisotropy, arXiv:2103.00251.

[16] X. Sun, W. Li, X. Wang, Q. Sui, T. Zhang, Z. Wang, L. Liu, D. Li, S. Feng, S. Zhong, H. Wang, V. Bouchiat, M. Nunez Regueiro, N. Rougemaille, J. Coraux, A. Purbawati, A. Hadj-Azzem, Z. Wang, B. Dong, X. Wu, T. Yang, G. Yu, B. Wang, Z. Han, X. Han, Z. Zhang, Room temperature ferromagnetism in ultra-thin van der Waals crystals of 1T-CrTe2, Nano Research, 13 (2020) 3358-3363.

[17] Y. Wen, Z. Liu, Y. Zhang, C. Xia, B. Zhai, X. Zhang, G. Zhai, C. Shen, P. He, R. Cheng,
L. Yin, Y. Yao, M. Getaye Sendeku, Z. Wang, X. Ye, C. Liu, C. Jiang, C. Shan, Y. Long, J.
He, Tunable Room-Temperature Ferromagnetism in Two-Dimensional Cr₂Te₃, Nano Lett, 20
(2020) 3130-3139.

[18] D. Zhao, L. Zhang, I.A. Malik, M. Liao, W. Cui, X. Cai, C. Zheng, L. Li, X. Hu, D. Zhang,J. Zhang, X. Chen, W. Jiang, Q. Xue, Observation of unconventional anomalous Hall effect inepitaxial CrTe thin films, Nano Research, 11 (2018) 3116-3121.

[19] D.M. Burn, L.B. Duffy, R. Fujita, S.L. Zhang, A.I. Figueroa, J. Herrero-Martin, G. van der Laan, T. Hesjedal, Cr2Te3 Thin Films for Integration in Magnetic Topological Insulator Heterostructures, Sci Rep, 9 (2019) 10793.

[20] H. Li, L. Wang, J. Chen, T. Yu, L. Zhou, Y. Qiu, H. He, F. Ye, I.K. Sou, G. Wang, Molecular Beam Epitaxy Grown Cr2Te3 Thin Films with Tunable Curie Temperatures for Spintronic Devices, ACS Applied Nano Materials, 2 (2019) 6809-6817.

[21] A. Roy, S. Guchhait, R. Dey, T. Pramanik, C.-C. Hsieh, A. Rai, S.K. Banerjee, Perpendicular Magnetic Anisotropy and Spin Glass-like Behavior in Molecular Beam Epitaxy Grown Chromium Telluride Thin Films, ACS Nano, 9 (2015) 3772–3779.

[22] H. Ipser, K. L.Komarek, K. O.Klepp, Transition metal-chalcogen systems viii: The Cr-Te phase diagram, Journal of the Less-Common Metals, 92 (1983) 265-282.

[23] <2011.05620.pdf>.

[24] T. Song, Z. Fei, M. Yankowitz, Z. Lin, Q. Jiang, K. Hwangbo, Q. Zhang, B. Sun, T. Taniguchi, K. Watanabe, M.A. McGuire, D. Graf, T. Cao, J.H. Chu, D.H. Cobden, C.R. Dean, D. Xiao, X. Xu, Switching 2D magnetic states via pressure tuning of layer stacking, Nat Mater, 18 (2019) 1298-1302.

[25] T. Li, S. Jiang, N. Sivadas, Z. Wang, Y. Xu, D. Weber, J.E. Goldberger, K. Watanabe, T. Taniguchi, C.J. Fennie, K. Fai Mak, J. Shan, Pressure-controlled interlayer magnetism in atomically thin CrI3, Nat Mater, 18 (2019) 1303-1308.

[26] I.A. Verzhbitskiy, H. Kurebayashi, H. Cheng, J. Zhou, S. Khan, Y.P. Feng, G. Eda, Controlling the magnetic anisotropy in Cr2Ge2Te6 by electrostatic gating, Nature Electronics, 3 (2020) 460-465.

[27] S. Jiang, L. Li, Z. Wang, K.F. Mak, J. Shan, Controlling magnetism in 2D CrI3 by electrostatic doping, Nat Nanotechnol, 13 (2018) 549-553.

[28] Q. Xie, W. Lin, B. Yang, X. Shu, S. Chen, L. Liu, X. Yu, M.B.H. Breese, T. Zhou, M. Yang, Z. Zhang, S. Wang, H. Yang, J. Chai, X. Han, J. Chen, Giant Enhancements of Perpendicular Magnetic Anisotropy and Spin-Orbit Torque by a MoS2 Layer, Adv Mater, 31 (2019) e1900776.

[29] Y.P. Feng, L. Shen, M. Yang, A. Wang, M. Zeng, Q. Wu, S. Chintalapati, C.-R. Chang, Prospects of spintronics based on 2D materials, Wiley Interdisciplinary Reviews: Computational Molecular Science, 7 (2017) e1313.

[30] R.C. Cooper, C. Lee, C.A. Marianetti, X. Wei, J. Hone, J.W. Kysar, Nonlinear elastic behavior of two-dimensional molybdenum disulfide, Physical Review B, 87 (2013).

[31] R. Han, Y. Yan, Strain-tunable electric structure and magnetic anisotropy in monolayer CrSI, Phys Chem Chem Phys, 21 (2019) 20892-20900.

[32] Z. Wu, J. Yu, S. Yuan, Strain-tunable magnetic and electronic properties of monolayerCrI3, Phys Chem Chem Phys, 21 (2019) 7750-7755.

[33] L. Webster, J.-A. Yan, Strain-tunable magnetic anisotropy in monolayer CrCl₃, CrBr₃, and CrI₃, Physical Review B, 98 (2018).

[34] S. Yan, W. Qiao, D. Jin, X. Xu, W. Mi, D. Wang, Role of exchange splitting and ligandfield splitting in tuning the magnetic anisotropy of an individual iridium atom on TaS₂ substrate, Physical Review B, 103 (2021).

[35] F. Miao, S.-J. Liang, B. Cheng, Straintronics with van der Waals materials, npj Quantum Materials, 6 (2021).

[36] Z. Dai, L. Liu, Z. Zhang, Strain Engineering of 2D Materials: Issues and Opportunities at the Interface, Adv Mater, 31 (2019) e1805417.

[37] P.E. Blochl, Projector augmented-wave method, Phys Rev B Condens Matter, 50 (1994) 17953-17979.

[38] G. Kresse, J. Furthmuller, Efficient iterative schemes for ab initio total-energy calculations using a plane-wave basis set, Phys. Rev. B, 54 (1996) 11169-11186.

[39] J.P. Perdew, K. Burke, M. Ernzerhof, Generalized gradient approximation made simple, Phys. Rev. Lett., 77 (1996) 3865-3868.

[40] A.I. Liechtenstein, V.V. Anisimov, J. Zaanen, Density-functional theory and strong interactions: Orbital ordering in Mott-Hubbard insulators, Phys Rev B Condens Matter, 52 (1995) R5467-R5470.

[41] R.F. Evans, W.J. Fan, P. Chureemart, T.A. Ostler, M.O. Ellis, R.W. Chantrell, Atomistic spin model simulations of magnetic nanomaterials, J Phys Condens Matter, 26 (2014) 103202.
[42] S. Li, S.-S. Wang, B. Tai, W. Wu, B. Xiang, X.-L. Sheng, S.A. Yang, Tunable anomalous Hall transport in bulk and two-dimensional 1T–CrTe₂: A first-principles study, Physical Review B, 103 (2021).

[43] K. Lasek, P.M. Coelho, K. Zberecki, Y. Xin, S.K. Kolekar, J. Li, M. Batzill, Molecular Beam Epitaxy of Transition Metal (Ti-, V-, and Cr-) Tellurides: From Monolayer Ditellurides to Multilayer Self-Intercalation Compounds, ACS Nano, 14 (2020) 8473-8484.

[44] J.C. Slater, Cohesion in Monovalent Metals, Physical Review, 35 (1930) 509-529.

[45] J.C. Slater, Atomic Shielding Constants, Physical Review, 36 (1930) 57-64.

[46] M. Kurpas, P.E. Faria Junior, M. Gmitra, J. Fabian, Spin-orbit coupling in elemental twodimensional materials, Physical Review B, 100 (2019).

[47] D. Wang, R. Wu, A.J. Freeman, First-principles theory of surface magnetocrystalline anisotropy and the diatomic-pair model, Phys Rev B Condens Matter, 47 (1993) 14932-14947.