Can we infer player behavior tendencies from a player's decision-making data? Integrating Theory of Mind to Player Modeling

Murtuza N. Shergadwala,¹ Zhaoqing Teng,¹ Magy Seif El-Nasr,¹

¹University of California, Santa Cruz

mshergad@ucsc.edu, zhteng@ucsc.edu, mseifeln@ucsc.edu

Abstract

Game AI systems need the theory of mind, which is the humanistic ability to infer others' mental models, preferences, and intent. Such systems would enable inferring players' behavior tendencies that contribute to the variations in their decision-making behaviors. To that end, in this paper, we propose the use of inverse Bayesian inference to infer behavior tendencies given a descriptive cognitive model of a player's decision making. The model embeds behavior tendencies as weight parameters in a player's decision-making. Inferences on such parameters provide intuitive interpretations about a player's cognition while making in-game decisions. We illustrate the use of inverse Bayesian inference with synthetically generated data in a game called *BoomTown* developed by Gallup. We use the proposed model to infer a player's behavior tendencies for moving decisions on a game map. Our results indicate that our model is able to infer these parameters towards uncovering not only a player's decision making but also their behavior tendencies for making such decisions.

1 Introduction

In this study, we consider the problem of computationally identifying behavior tendencies from a player's game decision-making data. By "behavior tendencies" we refer to a player's consideration of the relevance of attributes that helps them make a specific decision. For example, a player's decision to move on a map can be influenced by several situational factors or attributes such as the location of a valuable resource or the presence of a threat. Each player has their own subjective characteristics that determine the relevance of such attributes that ultimately influence the variations in their decision making behaviors across a player population.

Humans can easily identify such behavior tendencies by observing someone's gameplay – an ability called the Theory of Mind (Premack and Woodruff 1978), which is often attributed to successful collaboration in teams (Engel et al. 2014) and other environments. While such capability is important, game AI agents/characters are not developed with it. While there has been much work on developing algorithms to infer plans, goals, or personality from gamelog data e.g., (Bunian et al. 2017; Baker, Saxe, and Tenenbaum 2009; Albrecht, Zukerman, and Nicholson 1998), to mention a few, much of this work face various challenges. First, inferring behavior tendencies, intent or preferences require inferring latent (cognitive) variables that are not observed through game logs or game data, which requires probabilistic modeling. Second, such variables are player specific which makes it further difficult to generalize inferences across a player population. This makes it hard to use off-the-shelf machine learning techniques without further modeling. Third, there is a lack of theory driven player models that are required to make inferences on latent variables in an explainable and meaningful manner. While cognitive science have made various strides, the complexity of game environments accompanied by the need to integrate many different cognitive processes to explain players' problem-solving process makes it hard to apply current cognitive models without an integrative approach.

In this paper we address this gap by specifically targeting the research question of: *How can we infer player-specific tendencies that influence their decision-making behaviors in a digital game*? To address this question, we develop a simple yet explainable probabilistic player model to simulate a player's 2-sequence decision (D1, D2), where a player makes decision D1 then as a consequence will need to make a decision D2. We limited the decision model to two consecutive decisions as a starting point, which we aim to expand in future work. We then leverage inverse Bayesian inference to infer model parameters given synthetically generated data for agents with varying behavior tendencies. We verify the inferred parameters with the actual parameter values.

Our contribution includes the proposed model and an illustration of the model contextualization and implementation via a use case game called *BoomTown* developed by Gallup. The objective of the game is simple: maximize the amount of gold (resource) collected through mining in a given map with rocks and gold. In such a scenario, we consider two behavior tendencies: (1) rock agnostic tendency, and (2) a rock aversion tendency. A player with rock agnostic tendency would attribute much consideration to large gold clusters and would not care about the amount of rock structures surrounding the gold clusters. On the other hand, a player with rock aversion tendency focuses more on the gold in the rock-free regions such that they would not have to mine through the rocky

Copyright © 2021, Association for the Advancement of Artificial Intelligence (www.aaai.org). All rights reserved.

mountains to reach to the gold. Our approach enables us to model such behavior tendencies which can be extended to other games and gameplay contexts.

2 Related Work

Existing work on player modeling can be categorized as "generative" or "descriptive" based on the purpose of modeling (Smith et al. 2011). Generative purpose of player modeling focuses more on producing simulations of human player (Yannakakis et al. 2013; Machado, Fantini, and Chaimowicz 2011a; van den Herik, Donkers, and Spronck 2005; Machado, Fantini, and Chaimowicz 2011a; Machado, Fantini, and Chaimowicz 2011b). Whereas, descriptive purpose of player modeling focuses more on describing player's decisions, behaviors, and preferences (Andersen et al. 2010; Holmgård et al. 2015; Holmgård et al. 2014c; Bindewald, Peterson, and Miller 2016; Cowling et al. 2014). In this paper, we focus on descriptive player modeling. However, we note that the vocabulary provided by Smith et. al. (Smith et al. 2011) to classify descriptive player models insinuates that descriptive models are intended to provide "high-level description" of player behavior. On the contrary, we illustrate modeling the decision-making process of the players at a granular level such that it abstracts a player's cognitive processes while making game-specific decisions. Thus, there is a lack of descriptive and computational cognitive models of player behaviors that are explainable towards understanding a player's behavioral tendencies. Consequently, we focus on related work in plan recognition within games that closely matches the categorization of descriptive modeling with granular details such as a player's decision making process.

Player plan recognition refers to algorithms that focus on computationally recognizing a player's behaviors, strategies, goals, plans, and intent. Work in this area is summarized in (El-Nasr, Drachen, and Canossa 2016; Seif El-Nasr et al. 2021 in press). The approaches used to do so span different methods, including probabilistic planbased approaches (e.g., (Kabanza et al. 2010)), Bayesian Networks (e.g., (Albrecht, Zukerman, and Nicholson 1998)), Hidden Markov Models (e.g., (Matsumoto and Thawonmas 2004)), and Partially Observable Markov Decision Process (POMDPs) (Baker and Tenenbaum 2014). While many approaches have been proposed, none of these approaches target behavior tendencies modeled through individual differences in a game, which is the goal of our current work.

A great example that used a probabilistic plan-based approach to plan recognition is the work of Kabanza et al. (Kabanza et al. 2010). They developed a plan-based approach to probabilistically infer plans and goals in a strategy game. They used a Hierarchical Task Network to generate plans and then used these plans to infer what plans or goals players are taking given their behavioral data. While the approach showed some success, it results in low accuracy prediction rates and is intractable for most complex games. Bayesian Networks have been used in several games, especially adventure games (Albrecht, Zukerman, and Nicholson 1998) to infer next action, and educational games (Conati et al. 1997; Conati, Gertner, and Vanlehn 2002) to infer knowledge or

learning. However, none of these techniques produce high enough accuracy or have been tested in today's games. Further, they also do not model behavior tendencies which tend to vary across individuals and even across time.

The only work that investigated modeling individual variations to infer player types or personalities was the work of Bunian et al. (Bunian et al. 2017). They used HMMs to uncover individual differences between players using *VPAL* (Virtual Personality Assessment Lab) game data. However, it does not focus on why players tend to exhibit such characteristics. The tendency of the players' observed behaviors to make decisions still remains elusive due to the lack of descriptive modeling of behaviors such as players' decision making.

Similar to our work is the work on using POMDPs to perform plan recognition (Baker and Tenenbaum 2014), belief modeling (Baker 2012), and intent recognition (Sukthankar et al. 2014). Specifically, Baker and Tenanbaum's work (Baker and Tenenbaum 2014) is relevant as they develop a computational model to capture theory of mind using POMDPs. While such works have made progress towards enabling a computational approach to the theory of mind it does not explicitly model the behavior tendencies that contribute to a player's decision making process. Instead, decisions are viewed as a means to fulfil some desires or goals which are inverse inferred. Another sub-area of player modeling relevant to our approach is player decision modeling (Holmgard et al. 2014b; Holmgård et al. 2014a). In these works, while the focus is on a player's decision-making behaviors, the purpose of modeling is generative (Smith et al. 2011) implying that there is a lack of rationale for a given decision being made while the emphasis lies on the decisions being closely reproduced (Bindewald, Peterson, and Miller 2016). Such models has been applied to agents that act as play testers (Liapis et al. 2015). However, there is lack of player decision modeling from a descriptive standpoint while maintaining the granularity and cognitive underpinnings of the modeled decisions. Thus, further work is required to model granular details of a player's decision making process towards understanding their behavioral tendencies.

3 A Computational Cognitive Model of A Player's Decision Making

3.1 An Abstraction of A Player's Decision Making Process

We make the following assumptions to abstract a player's decision making process. First, we assume that a player perfectly knows the game mechanism. Thus, there is no uncertainty stemming from a player's lack of knowledge about the game. This is equivalent to assuming that a player is an expert. Second, we assume that a player has bounded rationality and limited cognitive resources. This implies that a player does not think multiple steps ahead neither can they realize the end state of the map. Thus, a player's decision making is modeled myopically such that only the situational state of the game at any time step influences their subsequent decisions. Third, we assume a player can view the entire game map. This is equivalent to having a "mini-map" feature in a game that enables players to have a birds eye view of the map. Fourth, we do not model multiplayer interactions and consider individual player's decision making and cognitive behaviors.

We abstract a player's sequential decision making process as follows. We consider that a player makes two decisions D = (X, Y) in a sequential manner. We assume that the decisions have discrete and finite outcomes such that the outcomes of decision X influence the outcomes of decision Y. Such an abstraction enables us to consider sequential decision making in a parsimonious manner (minimum number of decisions required to create a sequence of decisions). We also assume to have the game state data \mathcal{G} which holds relevant information about the state of the game when a player made the corresponding decisions. Thus, for a random number of samples N of a player's decision making data across several sessions of their gameplay, we assume to have a set of player's sequential decisions $D_{1:N} = (X_{1:N}, Y_{1:N})$ and the corresponding game states $\mathcal{G}_{1:N}$.

3.2 Cognitive Modeling of A Player's Decision Making

After abstracting a player's decision-making process, we model how players make the specific decisions. To do so, we leverage decision theory to model decisions as functions of attributes or features of observed data within the game weighted differently by each individual player. Feature functions enable deterministic modeling that leverage game states to model decision attributes. Decision outcomes are modeled probabilistically using likelihood functions, with function parameters such as an individual's behavior tendency θ , which adds stochasticity in the predictions. Our modeling approach acknowledges that players make decisions subjectively based on their behavior tendency or individual preferences. Moreover, the assumption of probabilistic decisions assumes the limited cognitive ability of a player to make accurate decisions even though their judgments may be aligned with rational judgments.

Formally, we refer to a mapping between the observed game data to some situational factor as a *feature function*. A feature function (or simply feature) incorporates the observed game state \mathcal{G}_n for a data sample *n* into the decision models. Given that multiple situational factors may influence decisions, a decision strategy is specified in terms of a weighted sum of multiple independent features. Moreover, a threshold value is associated with each feature to model an individual's mental activation to the subjective strength of a particular feature.

Mathematically, we characterize a decision strategy for a decision X_n in a data sample n with O discrete outcomes $\{x_{n,1}, \ldots, x_{n,O}\}$ using R independent attributes or features denoted by $g_{1,x}(\mathcal{G}_n), \ldots, g_{R,x}(\mathcal{G}_n)$. The values of the features can be dependent on the decision alternative in consideration. Then, we model the stochastic decision process as follows:

$$X_n = \begin{cases} x_{n,o}, & \text{with probability softmax}_{x_o} \left(\sum_{r=1}^R w_r \left(g_{r,x}(\mathcal{G}_n) - \delta_r \right) \right) \end{cases}$$
(1)

and, the outcome probability is given by,

$$\operatorname{softmax}_{x_{o}}\left(\sum_{r=1}^{R} w_{r}\left(g_{r,x}(\mathcal{G}_{n}) - \delta_{r}\right)\right) = \frac{\exp\left(\sum_{r=1}^{R} w_{r}\left(g_{r,x_{o}}(\mathcal{G}_{n}) - \delta_{r}\right)\right)}{\sum\limits_{\forall X} \exp\left(\sum_{r=1}^{R} w_{r}\left(g_{r,x}(\mathcal{G}_{n}) - \delta_{r}\right)\right)}.$$
(2)

where, $X_n = x_{n,o}$ is the observation that an individual chose an alternative $x_{n,o}$ for a decision X for a data sample n, $\theta = \{w_{1:R}, \delta_{1:R}\}$ are player-specific cognitive parameters modeled as the feature weight and feature threshold parameters. The weight parameter w_r can be positive or negative depending on whether an increase in $g_{r,x}(\mathcal{G}_n)$, respectively, increases or decreases the probability of an outcome. The threshold parameters imply that the weighted sum of the situational factors *as activated by a player* determines their decision strategy.

The decision strategy for a decision Y_n can also be defined using a similar approach as discussed for the decision X_n in Equation 1. The only difference in consideration of the outcome probabilities of Y_n will be that they are conditioned on the outcomes of X_n .

3.3 Inverse Inference

Here, we mention a general strategy for inverse Bayesian inference. However, we note that it's important to consider game-specific causal models that represent the influence of situational factors on a player's decision making. Given decision data $D_{1:N}$, a prior over θ , $p(\theta)$, a prior over game states $\mathcal{G}_{1:N}$, and the outcome probabilities for decision X_n , $p(X_n|\theta, \mathcal{G}_{1:N})$ and the outcome probabilities for decision Y_n , $p(Y_n|\theta, X_n, \mathcal{G}_{1:N})$, inference over posterior of θ is given by Bayes' rule:

$$p(\boldsymbol{\theta}|D_{1:N}, \mathcal{G}_{1:N}) \propto p(X_{1:N}|\boldsymbol{\theta}, \mathcal{G}_{1:N}) p(Y_{1:N}|\boldsymbol{\theta}, X_{1:N}, \mathcal{G}_{1:N}) p(\boldsymbol{\theta}) p(\mathcal{G}_{1:N}).$$
(3)

We illustrate this inference in further detail in our use case in Section 4.2.

4 Case Study: *BoomTown* Game

We implemented our model in a game called BoomTown which is a resource acquisition game developed by Gallup. Figure 1 is a screenshot of the game. The objective of Boom-Town is for players to maximize their collection of "gold nugget", a game-specific resource. Players can do so by exploring a game map. The map is constructed through fundamental units called tiles. There are four different tiles including road tile, rock tile, gold nugget tile and obstacle tile. An agent can be physically present only on a road tile. The rock tile and the gold tile can be destroyed by the player while the obstacle tile is immovable and cannot be destroyed. Players can destroy the rock tile and the gold tile through the use of several items. By destroying gold tiles, players get a certain amount of gold per gold tile. A destroyed rock or gold tile becomes road tile. As players collect gold nuggets, a counter updates the amount of gold overall collected by the team. The game ends after a fixed period of time.

We chose *BoomTown* because, (1) the game is a single objective resource collection game which enables us to abstract player's decision making process as a simple sequential decision making scenario. This enables us to focus on the

cognitive modeling aspect of computational player modeling as opposed to modeling the complexity of a game environment, (2) we have human data on gameplay behaviors which can be leveraged in the long run to run validation studies on the proposed computational model in this study, and (3) the game has multi-player mode which also provides flexibility to build our model in future work for more complex scenarios that match esports-like contexts.



Figure 1: Screenshot of Boomtown.

4.1 Modeling BoomTown Decisions

For *BoomTown*, we consider players' sequential moving decisions. These include the decision to move or not M_n and which direction to move D_n . At any point in the game, a player decides whether they want to move in the map or not. If they decide to move, then they need to decide which direction to move. If they choose to stay, they decide to use items in the game to mine gold. We do not model the use items decision. We only model the moving decisions to illustrate the sequential nature of the decision making process.

We note that the first decision to move or not has two outcomes. We consider two significant situational features in the game for a player's decision to move: the rock tile and the gold nugget tile. Thus, R = 2 for our move decision model. For other games, model developers would need to investigate the situational factors that influence players' gameplay. The first situational factor is *Gold Around*, $GA_n = g_1(\mathcal{G}_n)$ which represents how many gold nuggets are around a player within some map region for a data sample *n*. The second situational factor is *Rock Around*, $RA_n = g_2(\mathcal{G}_n)$ which represents how many rocks are around a player within some map region for a data sample *n*. The calculation of these features is independent of the alternative to move or not thus we drop the term *x* in $g_{r,x}(.)$ as discussed in Section 3.2. We model the stochastic moving process M_n for *BoomTown* as follows:

$$M_n = \begin{cases} 1, & \text{with probability sigm} \left(\sum_{r=1}^2 w_r \left(g_r(\mathcal{G}_n) - \delta_r \right) \right) \\ 0, & \text{otherwise,} \end{cases}$$
(4)

and, the moving probability is given by,

$$p(M_n = 1|\mathcal{G}_n) = \frac{1}{1 + \exp(w_1(GA_n - \delta_1) - w_2(RA_n - \delta_2))},$$
(5)

where, without loss of generality, the weight parameter $w_{1:2}$ are considered to be positive while the negative or positive influence of each of the features on the moving probability is intuitively coded. Thus, increase in gold around the player decreases the probability to move while increase in rock around the player increases their probability to move. Moreover, the sigmoid function sigm() is a special case of the softmax() function discussed in Equation 1 for a decision with two outcomes.

The second decision of where to move D_n is considered to have five alternatives, namely, North $(d_{n,1})$, South $(d_{n,2})$, East $(d_{n,3})$, West $(d_{n,4})$, and no direction $(d_{n,5})$. Thus, $D_n = \{d_{n,1:5}\}$. Moreover, we consider five situational factors such that R = 5. The situational factors are dependent on a direction alternative $d_{n,i}$ and include Gold Around, $GA_{n,i} = g_{1,i}(\mathcal{G}_n)$, and Rock Around, $RA_{n,i} = g_{2,i}(\mathcal{G}_n)$ which represents how many gold nuggets and rocks are around a player in a direction $d_{n,i}$ for a data sample *n*. There are three additional situational factors, namely, $GD_{n,i} = g_{3,i}(\mathcal{G}_n)$ the average distance of the gold around, $RD_{n,i} = g_{4,i}(\mathcal{S}_t)$ the average distance of the rock around the player, and $OA_{n,i} = g_{5,i}(\mathcal{G}_n)$ the obstacle tiles around player position in direction $d_{n,i}$.

The player moves in no direction $D_n = d_{n,5}$ given the decision to move $M_n = 0$. Thus, the stochastic decision of which direction D_n to move, given the decision to move $M_n = 1$, is modeled as follows:

$$D_{n} = \begin{cases} d_{n,1}, & \text{with probability softmax}_{d_{1}} \left(w_{1:R}, g_{r,d}(\mathcal{G}_{n}) \right) \\ d_{n,2}, & \text{with probability softmax}_{d_{2}} \left(w_{1:R}, g_{r,d}(\mathcal{G}_{n}) \right) \\ d_{n,3}, & \text{with probability softmax}_{d_{3}} \left(w_{1:R}, g_{r,d}(\mathcal{G}_{n}) \right) \\ d_{n,4}, & \text{with probability softmax}_{d_{4}} \left(w_{1:R}, g_{r,d}(\mathcal{G}_{n}) \right) \end{cases}$$
(6)

where, the probability to move in a direction is given by,

$$p(D_n = d | M_n = 1, \mathcal{G}_n, \theta) = \operatorname{softmax}_{d_i} (w_{1:R}, g_{r,d}(\mathcal{G}_n)),$$
(7)
such that.

softmax_{d_i} (.) =
$$\frac{\mathbb{1}_{0} \left(g_{5,d}(\mathcal{G}_{n}) w_{5} \right) \exp \left(\sum_{r=1}^{2} \frac{w_{r}}{w_{r+2}} \frac{g_{r,d_{i}}(\mathcal{G}_{n})}{g_{r+2,d_{i}}(\mathcal{G}_{n})} \right)}{\sum_{d=1}^{d=4} \mathbb{1}_{0} \left(g_{5,d}(\mathcal{G}_{n}) w_{5} \right) \exp \left(\sum_{r=1}^{2} \frac{w_{r}}{w_{r+2}} \frac{g_{r,d_{i}}(\mathcal{G}_{n})}{g_{r+2,d_{i}}(\mathcal{G}_{n})} \right)}$$

where, $D_n = d$ is the observation that an individual moves in direction d on the map for the n^{th} sample, $\theta = \{w_{1:R}\}$ are player-specific cognitive parameters modeled as feature weights for R = 5. The weight parameter w_r can be positive or negative depending on whether an increase in $g_{r,i}(\mathcal{G}_n)$, respectively, increases or decreases the probability of moving. We consider the average distance of the gold and rock in a particular direction to be inversely proportional to an individual's utility to move in that direction. Moreover, the ratio of the total gold amount to the average gold distance in a particular direction signifies that an individual player would balance exploration of large gold clusters further away with the exploitation of smaller clusters closer to them. Similarly for rock, a player would be averse to large rock clusters in vicinity and prefer less rock dense areas. The feature $g_{5,d}(\mathcal{G}_n)$ indicates if there is an obstacle in the cell next to a player in direction d. Thus, the indicator function $\mathbb{1}_0(g_{5,d}(\mathcal{G}_n)w_5)$

only avails the directions where a player can move. Consequently, we drop w_5 as obstacles are a part of game mechanics that affects each player in the same way. Moreover, we set the threshold parameters $\delta_r = 0$ to model where to move. This is because the player has already decided to move and the minimum threshold required to move in any direction is a positive value of the features. Also, it's the *relative* evaluation of the gold and rock amount to their average distances which is of importance to a player's direction decision. We note that we deliberately wrote Equation 8 in a different form than Equation 2 to highlight that game-specific considerations will influence how model developers choose to represent decision models towards better explainability. Figure 2 illustrates the behavior tendency parameters θ as utilized in *BoomTown*.

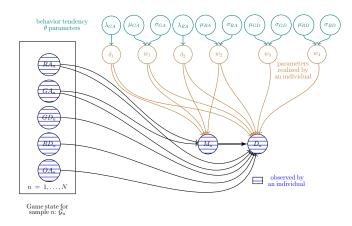


Figure 2: Graphical illustration of the decision to move M_n and where to move D_n influenced by the game data \mathcal{G}_n and individual specific parameters θ . The parameters $w_{1:4}$ and $\delta_{1:2}$ are cognitively realized by the individual. The parameters λ_{GA} , μ_{GA} , σ_{GA} , λ_{RA} , μ_{RA} , σ_{RA} , μ_{GD} , σ_{GD} , μ_{RD} , and σ_{RD} are a part of an individual's behavior tendency θ .

4.2 Inferring A Player's Cognitive Variables from Data

In this section, we discuss how to infer an individual's modeled cognitive parameters, that is, their θ given *N* samples of the game state $\mathbf{g}_{1:N}$ and the decision data history $h_{1:N} = \{m_{1:N}, d_{1:N}\}$ which includes the player's data for their decisions to move m_n and where to move d_n for each sample *n*.

We proceeded in a Bayesian way which required the specification of a prior $p(\theta)$ for θ , a prior $p(\mathbf{g}_{1:N})$ for game state, a likelihood $p(h_{1:N}|\theta)$ for decisions to move $m_{1:N}$ and where to move $d_{1:N}$ given θ . The posterior state of knowledge about θ is simply given by Bayes' rule:

$$p(\boldsymbol{\theta}|h_{1:N}, \mathbf{g}_{1:N}) \propto p(h_{1:N}|\boldsymbol{\theta}, \mathbf{g}_{1:N}) p(\boldsymbol{\theta}) p(\mathbf{g}_{1:N}), \quad (9)$$

and we characterized it approximately via sampling. We now describe each of these steps in detail.

We associate behavior tendency with the vector of parameters $\theta = \{w_{1:R}, \delta_{1:R}\}$ defined in Section 4.1. We describe our prior state of knowledge about θ by assigning a probability density function such that it becomes a random vector modeling our epistemic uncertainty about the actual cognition of the individual. Having no reason to believe otherwise, we assume that all components of an individual's behavior tendency are a priori independent, i.e., the prior probability density (PDF) factorizes as:

$$p(\theta) = \prod_{r=1}^{r=4} p(w_r) \prod_{r=1}^{r=2} p(\delta_r),$$
 (10)

where, $p(w_r)$ is assigned an uninformative Jeffrey's prior, i.e., $p(w_r) \propto \frac{1}{w_r}$, and

$$\begin{array}{ll}
\delta_1 & \sim & \mathcal{N}(50, 25), \\
\delta_2 & \sim & \mathcal{N}(50, 25).
\end{array}$$
(11)

The mean and standard deviation of the normal distribution for the threshold priors were chosen based on the game ranges for rock and gold values.

The game state $\mathbf{g}_{1:N}$ is a vector of features sampled randomly for a sample N and is thus assumed to have a uniform distribution. Such an assumption enables us to circumvent the problem of modeling the game mechanics where player actions influence the game states. Thus, we note that N samples of game data are equivalent to sampling decision data $m_{1:N}$ and $d_{1:N}$ of a player from N randomly generated map scenarios. In general, derivation of game specific prior probabilities for game states will require understanding of the game mechanics that govern the initialization of game states for a game map.

The likelihood $p(h_{1:N}|\boldsymbol{\theta}, \mathbf{g}_{1:N})$ is calculated conditioned on $\boldsymbol{\theta}$ and $\mathbf{g}_{1:N}$. We have:

$$p(h_{1:N}|\boldsymbol{\theta}, \mathbf{g}_{1:N}) = \prod_{q=1}^{N} p(h_q|\boldsymbol{\theta}, \mathbf{g}_q), \qquad (12)$$

given the independent sampling assumption of our model For each product term, we have:

$$p(h_q|\boldsymbol{\theta}, \mathbf{g}_q) = p(m_q|\mathbf{g}_q, \boldsymbol{\theta}) p(d_q|m_q, \mathbf{g}_q, \boldsymbol{\theta}).$$
(13)

The first term in Equation 13 is:

$$p(m_q | \mathbf{g}_q, \theta) = \left[\operatorname{sigm} \left(\sum_{r=1}^R w_r \left(g_r(\mathbf{g}_q) - \delta_r \right) \right) \right]^{m_q} \\ \left[1 - \operatorname{sigm} \left(\sum_{r=1}^R w_r \left(g_r(\mathbf{g}_q) - \delta_r \right) \right) \right]^{1-m_q},$$
(14)

where, weights w and threshold δ parameters are conditioned on θ . This equation is derived from Equation 4.

The second term is:

$$p(d_q|m_q, \mathbf{g}_q, \theta) = \begin{bmatrix} \operatorname{softmax}_{d_1}(\theta, \mathbf{g}_{q,r,d})^{d_{1,q}} \operatorname{softmax}_{d_2}(\theta, \mathbf{g}_{q,r,d})^{d_{2,q}} \end{bmatrix}_{m_q}^{m_q}, \\ \begin{bmatrix} \operatorname{softmax}_{d_3}(\theta, \mathbf{g}_{q,r,d})^{d_{3,q}} \operatorname{softmax}_{d_4}(\theta, \mathbf{g}_{q,r,d})^{d_{4,q}} \end{bmatrix}_{m_q}^{m_q}, \\ (15)$$

where, $d_q = \{d_{1,q}, d_{2,q}, d_{3,q}, d_{4,q}\}$ is 1 or 0 when a player moves in one of the directions or not for each sample q. We note that when a player chooses to stay then $m_q = 0$ and the decision of where to move is not relevant. This equation is derived from Equation 6.

5 Verification Strategy and Results

5.1 Synthetic Data Generation

We generate game play data by simulating the model discussed in Section 4.1 with N = 5000. We considered two behavior tendencies, (1) rock agnostic tendency, and (2) a rock aversion tendency. A player with rock agnostic tendency is one who attributes a lot of consideration to large gold clusters and is agnostic about the amount of rock structures. On the other hand, a player with rock averse tendency focuses more on the gold in the rock-free regions such that they would not have to mine through the rocks to reach to the gold.

Our model enables capturing such player tendencies through an initialization of the weight and threshold parameters. Table 1 tabulates the initialized parameters for the two behavior tendencies. We note that the differentiating parameter for the two tendencies is w_2 . This parameter quantifies the tendency of a player to consider the rock around. We note that a rock agnostic tendency doesn't focus much on the rock around $w_2 = 0.3$ whereas the rock averse tendency attributes high weight to the rock around $w_2 = 0.8$ implying an avoidance to rock clusters. We note that since the game objective is to collect gold, both behavioral tendencies have a high weight w_1 on gold. The threshold parameters $\delta_{1,2}$ focus on a player's emphasis on the size of the rock and gold clusters but they do not explain the tendencies of interest.

Table 1: Player behavior tendency settings.

θ Tendency	<i>w</i> ₁	<i>w</i> ₂	δ_1	δ_2	<i>w</i> ₃	<i>w</i> 4
Rock Agnostic Tendency	0.90	0.30	20.00	60.00	1.13	1.00
Rock Averse Tendency	0.95	0.80	50.00	20.00	3.17	1.14

5.2 Inverse Inference Using MCMC

We sampled from the posterior (Equation 9) using the No-U-Turn Sampler (NUTS) (Hoffman and Gelman 2014), a self-tuning variant of Hamiltonian Monte Carlo (Duane et al. 1987) from the PyMC3 (Salvatier, Wiecki, and Fonnesbeck 2016) Python module. We ran two chains of the (Markov Chain Monte Carlo) MCMC simulations and for each chain we ran 10000 iterations with a *burn-in* period of 2000 samples that are discarded.

5.3 Results

We infer the behavioral tendency parameters for both the simulated datasets and are able to differentiate the behavioral data using the inferred parameters. Specifically, the posterior of w_2 differentiates the two tendencies of interest as intended from the simulated data sets. Figure 3 shows the posteriors distributions over each modeled parameter. The blue and red vertical lines represents the setting of the rock agnostic and rock averse tendency used for data simulation, respectively.

For rock agnostic tendency, Table 2 shows the statistical summary data from MCMC simulation. The (highest density interval) hdi%3 and hdi97% show the range of points of distribution which is credible. We find that the weight estimations have less standard deviation than the threshold estimations. The narrow range between hdi3% and hdi97%

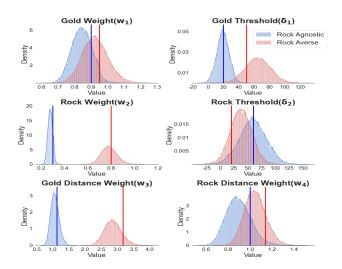


Figure 3: Posterior of parameters for rock agnostic and rock averse tendencies.

Table 2: Rock agnostic tendency summary statistic values.

Statistics Variables	mean	sd	hdi3%	hdi97%
<i>w</i> ₁	0.84	0.06	0.73	0.95
w ₂	0.28	0.02	0.24	0.31
δ_1	19.52	7.91	4.17	33.88
δ_2	59.19	23.88	13.44	103.02
w3	1.13	0.09	0.71	1.06
w4	0.97	0.03	0.26	0.37

Table 3: Rock averse tendency summary statistic values.

Statistics Variables	mean	sd	hdi3%	hdi97%
w1	0.93	0.08	0.79	1.08
w ₂	0.78	0.06	0.66	0.90
δ_1	64.93	16.25	34.05	94.99
δ_2	37.86	19.22	1.21	73.31
w_3	2.97	0.01	0.30	0.35
	1.06	0.03	0.69	0.80

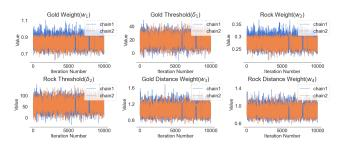


Figure 4: MCMC traces of two chains for rock agnostic tendency.

also represents the certainty of belief on weight estimations. Figure 4 shows the sampling process. Figure 5 shows a representative autocorrelation of all six cognitive variables. The low autocorrelation at the end shows the convergence of w_1 . The same is also true for other cognitive variables. We find

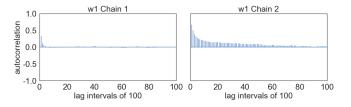


Figure 5: Autocorrelation of w_1 for rock agnostic tendency.

similar results for rock averse players and we only show the summary statistics in Table 3.

6 Conclusions and Future Work

The proposed model in this study serves as a stepping stone towards inferring player cognition in digital games. Currently, our model is only verified to retrieve cognitive parameters from synthetically generated data which does not have any noise such as deviations from the modeled decision making strategy. Thus, future work includes testing our model with human subjects data to validate the generalizability of the modeled cognitive parameters across several games where moving decisions are made by players.

Our model does not account for several other decisions that players make such as drafting a team or selecting the resources or items used within a gameplay. However, through this study we provide a foundation towards modeling such decisions and extending our model to account for other decisions and decision making processes. For example, in this study, we assume two sequential decisions. This assumption can be relaxed by considering greater number of decision sequences where each decision is conditionally dependent on previous decisions. This would increase the number of nodes illustrated in Figure 2. However, the specifics of the decisions and the sequences will be dependent on the game mechanics, the level of abstraction of player behaviors, and the game-specific processes.

Our model also does not consider multiple players which would be crucial in several theory of mind contexts. Currently, our model is assumed to be a spectator for a single player who may engage in practice sessions and receive feedback about the model's theory of mind for their gameplay. Moreover, further work is required to transform the inferences about player cognition to explainable rationales which would require further investigations on rationale generation in context of the theory of mind.

References

- [Albrecht, Zukerman, and Nicholson 1998] Albrecht, D. W.; Zukerman, I.; and Nicholson, A. E. 1998. Bayesian models for keyhole plan recognition in an adventure game. *User modeling and user-adapted interaction* 8(1):5–47.
- [Andersen et al. 2010] Andersen, E.; Liu, Y.-E.; Apter, E.; Boucher-Genesse, F.; and Popović, Z. 2010. Gameplay analysis through state projection. In *Proceedings of the fifth international conference on the foundations of digital games*, 1–8.

- [Baker and Tenenbaum 2014] Baker, C. L., and Tenenbaum, J. B. 2014. Modeling human plan recognition using bayesian theory of mind. *Plan, activity, and intent recognition: Theory and practice* 7:177–204.
- [Baker, Saxe, and Tenenbaum 2009] Baker, C. L.; Saxe, R.; and Tenenbaum, J. B. 2009. Action understanding as inverse planning. *Cognition* 113(3):329–349.
- [Baker 2012] Baker, C. L. 2012. Bayesian theory of mind: Modeling human reasoning about beliefs, desires, goals, and social relations. Ph.D. Dissertation, Massachusetts Institute of Technology.
- [Bindewald, Peterson, and Miller 2016] Bindewald, J. M.; Peterson, G. L.; and Miller, M. E. 2016. Clustering-based online player modeling. In *Computer Games*. Springer. 86– 100.
- [Bunian et al. 2017] Bunian, S.; Canossa, A.; Colvin, R.; and El-Nasr, M. S. 2017. Modeling individual differences in game behavior using hmm. In *Proceedings of the AAAI Conference on Artificial Intelligence and Interactive Digital Entertainment*, volume 13.
- [Conati et al. 1997] Conati, C.; Gertner, A. S.; VanLehn, K.; and Druzdzel, M. J. 1997. On-line student modeling for coached problem solving using bayesian networks. In *User Modeling*, 231–242. Springer.
- [Conati, Gertner, and Vanlehn 2002] Conati, C.; Gertner, A.; and Vanlehn, K. 2002. Using bayesian networks to manage uncertainty in student modeling. *User modeling and useradapted interaction* 12(4):371–417.
- [Cowling et al. 2014] Cowling, P. I.; Devlin, S.; Powley, E. J.; Whitehouse, D.; and Rollason, J. 2014. Player preference and style in a leading mobile card game. *IEEE Transactions on Computational Intelligence and AI in Games* 7(3):233–242.
- [Duane et al. 1987] Duane, S.; Kennedy, A. D.; Pendleton, B. J.; and Roweth, D. 1987. Hybrid monte carlo. *Physics letters B* 195(2):216–222.
- [El-Nasr, Drachen, and Canossa 2016] El-Nasr, M. S.; Drachen, A.; and Canossa, A. 2016. *Game analytics*. Springer.
- [Engel et al. 2014] Engel, D.; Woolley, A. W.; Jing, L. X.; Chabris, C. F.; and Malone, T. W. 2014. Reading the mind in the eyes or reading between the lines? theory of mind predicts collective intelligence equally well online and face-to-face. *PloS one* 9(12):e115212.
- [Hoffman and Gelman 2014] Hoffman, M. D., and Gelman, A. 2014. The no-u-turn sampler: adaptively setting path lengths in hamiltonian monte carlo. *Journal of Machine Learning Research* 15(1):1593–1623.
- [Holmgård et al. 2014a] Holmgård, C.; Liapis, A.; Togelius, J.; and Yannakakis, G. N. 2014a. Evolving personas for player decision modeling. In 2014 IEEE Conference on Computational Intelligence and Games, 1–8. IEEE.
- [Holmgard et al. 2014b] Holmgard, C.; Liapis, A.; Togelius, J.; and Yannakakis, G. N. 2014b. Generative agents for player decision modeling in games.
- [Holmgård et al. 2014c] Holmgård, C.; Liapis, A.; Togelius, J.; and Yannakakis, G. N. 2014c. Personas versus clones for

player decision modeling. In International Conference on Entertainment Computing, 159–166. Springer.

- [Holmgård et al. 2015] Holmgård, C.; Liapis, A.; Togelius, J.; and Yannakakis, G. N. 2015. Monte-carlo tree search for persona based player modeling. In *Eleventh Artificial Intelligence and Interactive Digital Entertainment Conference*.
- [Kabanza et al. 2010] Kabanza, F.; Bellefeuille, P.; Bisson, F.; Benaskeur, A. R.; and Irandoust, H. 2010. Opponent behaviour recognition for real-time strategy games. *Plan, Activity, and Intent Recognition* 10(05).
- [Liapis et al. 2015] Liapis, A.; Holmgård, C.; Yannakakis, G. N.; and Togelius, J. 2015. Procedural personas as critics for dungeon generation. In *European Conference on the Applications of Evolutionary Computation*, 331–343. Springer.
- [Machado, Fantini, and Chaimowicz 2011a] Machado, M. C.; Fantini, E. P.; and Chaimowicz, L. 2011a. Player modeling: Towards a common taxonomy. In 2011 16th international conference on computer games (CGAMES), 50–57. IEEE.
- [Machado, Fantini, and Chaimowicz 2011b] Machado,
- M. C.; Fantini, E. P.; and Chaimowicz, L. 2011b. Player modeling: What is it? how to do it? *Proceedings of SBGames.*
- [Matsumoto and Thawonmas 2004] Matsumoto, Y., and Thawonmas, R. 2004. Mmog player classification using hidden markov models. In *International Conference on Entertainment Computing*, 429–434. Springer.
- [Premack and Woodruff 1978] Premack, D., and Woodruff, G. 1978. Does the chimpanzee have a theory of mind? *Behavioral and brain sciences* 1(4):515–526.
- [Salvatier, Wiecki, and Fonnesbeck 2016] Salvatier, J.; Wiecki, T. V.; and Fonnesbeck, C. 2016. Probabilistic programming in python using pymc3. *PeerJ Computer Science* 2:e55.
- [Seif El-Nasr et al. 2021 in press] Seif El-Nasr, M.; Nguyen, T.-H.; Drachen, A.; and Canossa, A. 2021 (in press). *Game Data Science*. Oxford University Press.
- [Smith et al. 2011] Smith, A. M.; Lewis, C.; Hullet, K.; Smith, G.; and Sullivan, A. 2011. An inclusive view of player modeling. In *Proceedings of the 6th International Conference on Foundations of Digital Games*, 301–303.
- [Sukthankar et al. 2014] Sukthankar, G.; Geib, C.; Bui, H. H.; Pynadath, D.; and Goldman, R. P. 2014. *Plan, activity, and intent recognition: Theory and practice.* Newnes.
- [van den Herik, Donkers, and Spronck 2005] van den Herik, H. J.; Donkers, H.; and Spronck, P. H. 2005. Opponent modelling and commercial games. *Proceedings of the IEEE* 15–25.
- [Yannakakis et al. 2013] Yannakakis, G. N.; Spronck, P.; Loiacono, D.; and André, E. 2013. Player modeling.