

THE SPUM AND SUM-DIAMETER OF GRAPHS: LABELINGS OF SUM GRAPHS

RUPERT LI

ABSTRACT. A *sum graph* is a finite simple graph whose vertex set is labeled with distinct positive integers such that two vertices are adjacent if and only if the sum of their labels is itself another label. The *spum* of a graph G is the minimum difference between the largest and smallest labels in a sum graph consisting of G and the minimum number of additional isolated vertices necessary so that a sum graph labeling exists. We investigate the spum of various families of graphs, namely cycles, paths, and matchings. We introduce the *sum-diameter*, a modification of the definition of spum that omits the requirement that the number of additional isolated vertices in the sum graph is minimal, which we believe is a more natural quantity to study. We then provide asymptotically tight general bounds on both sides for the sum-diameter, and study its behavior under numerous binary graph operations as well as vertex and edge operations. Finally, we generalize the sum-diameter to hypergraphs.

1. INTRODUCTION

In 1990, Harary [10] defined a *sum graph* to be a graph whose vertices can be labeled with distinct positive integers such that two vertices are adjacent if and only if the sum of their labels is itself another label in the graph. Not every graph is a sum graph: the vertex with highest label must be isolated, so any graph without isolated vertices cannot be a sum graph. However, if one adds enough isolated vertices to a graph it will become possible to represent it as a sum graph, and Harary analyzed the minimum number of isolated vertices one must add to an (unlabeled) graph so that it can be represented as a sum graph, which he called the *sum number* $\sigma(G)$. The sum number of various special families of graphs have been identified, notably including complete graphs K_n , cycles C_n , and trees. See Gallian's survey [7, Table 20] for a comprehensive list of known results on the sum number. Four years later, Harary [11] extended his notion of a sum graph to allow distinct integer labels, rather than simply positive integers; the corresponding graph is called an *integral sum graph*, and the corresponding *integral sum number* is denoted $\zeta(G)$. For precise definitions of all of these concepts, see Section 2.

Date: January 17, 2022.

Key words and phrases. sum graph, graph labeling, spum, sum-diameter, path, cycle, matching, graph union, graph join, hypergraphs.

Goodell, Beveridge, Gallagher, Goodwin, Gyori, and Joseph [9] introduced the notion of *spum*¹, which is the minimum possible difference between the maximum and minimum labels for a labeling of the sum graph obtained by adding $\sigma(G)$ isolated vertices to G . Singla, Tiwari, and Tripathi [16] found $\text{spum}(K_n) = 4n - 6$ for $n \geq 2$, as well as calculated the spum for other families of graphs, such as $K_{1,n}$ and $K_{n,n}$, and bounding the spum of paths P_n and cycles C_n . They also introduce the natural integral variant of spum, where integral spum concerns itself with integral sum graphs, and adds $\zeta(G)$ isolated vertices to G instead of $\sigma(G)$ vertices. They then find the integral spum for the same families of graphs.

While investigating spum, we came to the conclusion that a modified concept called the sum-diameter is a more fruitful definition. The *sum-diameter* of a graph G , denoted $\text{sd}(G)$, considers labelings of sum graphs consisting of G along with any number of isolated vertices; while spum restricts consideration to using the minimum possible number $\sigma(G)$ of additional isolated vertices, sum-diameter is defined identically, except without requiring the usage of exactly $\sigma(G)$ additional isolated vertices. Similarly, the integral variant of this is called the *integral sum-diameter*, denoted $\text{isd}(G)$. While $\text{spum}(G)$ and $\text{ispum}(G)$ are not necessarily related, lifting the restriction of using exactly $\sigma(G)$ or $\zeta(G)$ additional vertices, respectively, yields that for all graphs, $\text{isd}(G) \leq \text{sd}(G)$. This is to be expected, as expanding the set of labels from the positive integers \mathbb{Z}_+ to simply the integers \mathbb{Z} should allow for a more optimal labeling, i.e., a labeling with a smaller difference between maximum and minimum label. In other words, the requirement that we first optimize the number of isolated vertices before optimizing the labeling is unnatural and impedes natural properties such as $\text{isd}(G) \leq \text{sd}(G)$. We find this makes bounding $\text{isd}(G)$ far easier than $\text{ispum}(G)$ in numerous cases.

In this paper, we provide a tight general lower bound linear in the number of vertices n , as well as an asymptotically tight general upper bound quadratic in n for the sum-diameter of a graph. A constructive general upper bound similar to this result would be much harder for spum, as $\sigma(G)$ has not been determined in general. We then expand upon our analysis of the sum-diameter, computing certain special families of graphs and studying its behavior under various binary graph operations and vertex or edge operations. For completeness, we also determine the spum for various families of graphs, extending the analysis by [16] while correcting their numerous errors.

In more detail, in Section 2, we formally define the necessary concepts and provide a lemma refining the general lower bound on $\text{spum}(G)$ provided in [16]. In Section 3, we improve the existing bounds on the spum of paths $\text{spum}(P_n)$. Then in Section 4, we find the exact value of $\text{spum}(C_n)$ for all cycles C_n , notably addressing multiple errors in [16]. Next, in Section 5, we improve the existing bounds on the integral spum of cycles $\text{ispum}(C_n)$. Then, in Section 6 we exactly determine $\text{spum}(nK_2)$ and $\text{ispum}(nK_2)$ for all perfect matchings of $2n$ vertices nK_2 .

In Section 7, we introduce the notion of the sum-diameter $\text{sd}(G)$ of a graph G , as well as the integral sum-diameter $\text{isd}(G)$. We discuss basic relationships between $\text{spum}(G)$, $\text{ispum}(G)$,

¹the etymology of spum appears to be a portmanteau of “the *span* number of a *sum* graph.”

$\text{sd}(G)$, and $\text{isd}(G)$, generalize the linear lower bounds of [16] to (integral) sum-diameter, and provide a quadratic upper bound on $\text{sd}(G)$. We then demonstrate that this upper bound is tight up to a constant factor, as the maximum of $\text{sd}(G)$ among all graphs G with n vertices is $\Omega(n^2)$. In Section 8, we augment the previous analysis of $\text{spum}(K_n)$ and $\text{ispum}(K_n)$ by [16] to exactly identify the values of $\text{sd}(K_n)$ and $\text{isd}(K_n)$, while simultaneously correcting some errors in the original proof for the value of $\text{spum}(K_n)$ and $\text{ispum}(K_n)$. In Section 9, we bound the sum-diameter and integral sum-diameter of cycles C_n and paths P_n . In Section 10, we provide upper bounds on the sum-diameter under various binary graph operations, in particular including the disjoint union and graph join. In Section 11, we provide upper bounds on the sum-diameter under various natural graph transformations, namely vertex addition and deletion, which extends to induced subgraphs, as well as edge addition, deletion, and contraction. We pose an open question concerning the monotonicity of the sum-diameter with respect to induced subgraphs.

In Section 12 we introduce the generalization of sum-diameter to hypergraphs, and generalize our previous general upper and lower bounds to provide preliminary bounds on both sides for arbitrary k -uniform hypergraphs. Finally, we conclude in Section 13 with some remarks on areas for further research and some open questions.

2. PRELIMINARIES

Let $S \subset \mathbb{Z}$ and $a \in \mathbb{Z}$. It will be useful to define the following notation:

$$\begin{aligned} S + a &= \{s + a \mid s \in S\} \\ S - a &= \{s - a \mid s \in S\} \\ aS &= \{as \mid s \in S\} \\ -S &= (-1)S. \end{aligned}$$

Also, define $\text{range}(S) = \max S - \min S$. Finally, let \mathbb{Z}_+ denote the set of positive integers.

We start with the definition of a sum graph and an integral sum graph, introduced by [10] and [11], respectively.

Definition 2.1. The *induced sum graph* of a set $L \subset \mathbb{Z}$ is the simple graph whose vertex set is L and $(u, v) \in E$ if and only if $u + v \in L$.

A simple graph $G = (V, E)$ is called a *sum graph* if it is isomorphic to the induced sum graph of some set $L \subset \mathbb{Z}_+$. We call L a set of labels for the sum graph G . We will often not distinguish between the vertices and their respective labels.

Similarly, a graph G is called an *integral sum graph* if such a bijection exists to a set of integers $L \subset \mathbb{Z}$.

Conversely, any set of positive integers L induces a sum graph with vertex set $V = L$, and any set of integers L induces an integral sum graph. Notice that the vertex with maximum label in a sum graph must be isolated, so a graph without isolated vertices cannot be a sum

graph. In particular, a connected graph on at least two vertices cannot be a sum graph. This leads to the following definition.

Definition 2.2. The *sum number* of a graph G , denoted $\sigma(G)$, is the minimum number of isolated vertices that must be added to G in order to yield a sum graph.

Similarly, the *integral sum number* of a graph G , denoted $\zeta(G)$, is the minimum number of isolated vertices that must be added to G in order to yield an integral sum graph.

It was shown in [10] that $\sigma(G) \leq |E|$, and as we clearly have $\zeta(G) \leq \sigma(G)$ for all G , this implies both $\sigma(G)$ and $\zeta(G)$ are finite.

The sum number and integral sum numbers of various classes of graphs are known; for a collection of such results, we refer the reader to [7].

We now define the spum of a graph G .

Definition 2.3. The *spum* of a graph G , denoted $\text{spum}(G)$, is the minimum value of $\text{range}(L)$ among all sets of positive integers that induce the sum graph consisting of G with $\sigma(G)$ isolated vertices.

Similarly, the *integral spum* of G , denoted $\text{ispum}(G)$, is the minimum value of $\text{range}(L)$ among all sets of integers L that induce the integral sum graph consisting of G with $\zeta(G)$ isolated vertices.

According to [7], the notion of spum was first introduced in an unpublished paper [9], which supposedly also proved that $\text{spum}(K_n) = 4n - 6$. This result has been confirmed in [16], which also calculated the spum and integral spum for several other classes of graphs, namely including $K_{1,n}$ and $K_{n,n}$, along with bounds for path graphs P_n and cycles C_n .

Remark 2.4. For any graph G without isolated vertices and a corresponding sum graph labeling L that achieves $\text{range}(L) = \text{spum}(G)$, let $S \subset L$ be the set of labels assigned to the vertices of G . Notice that $\min S = \min L$, as otherwise removing the label $\min L$ does not change the fact that this labeling induces G , while strictly decreasing its range, contradicting the minimality of $\text{range}(L) = \text{spum}(G)$.

In [16, Theorem 2.1], it was shown that for all connected graphs G with n vertices and maximum and minimum vertex degrees Δ and δ , respectively, $\text{spum}(G) \geq 2n - (\Delta - \delta) - 2$. The result can be extended to all graphs G without isolated vertices without changing the proof. We provide the following refinement for the equality case.

Lemma 2.5. *Let G be a graph without isolated vertices, whose order is n and whose maximum and minimum vertex degrees are Δ and δ , respectively. If $\text{spum}(G) = 2n - (\Delta - \delta) - 2$, then let L be any labeling that achieves this spum value. Let $S \subset L$ be the set of labels assigned to the vertices of G and let $a_1 = \min S$. Then $[a_1, 2a_1] \subseteq S$.*

Proof. The proof uses the same structure as the proof of [16, Theorem 2.1], with some additional arguments.

We use the same notation as in the statement of the lemma. Assume for the sake of contradiction that $[a_1, 2a_1] \not\subseteq S$. Sort $S = \{a_1, \dots, a_n\}$ in increasing order $a_1 < \dots < a_n$. Define $S_1 = S \cap [a_1, 2a_1]$, $S_2 = S \setminus S_1$, $S_3 = S_2 - a_1$, and $T = [a_1, a_n] \setminus S$. As $[a_1, 2a_1] \not\subseteq S$, we have $|S_1| \leq a_1$. Notice that every element of $S_3 \cap S$ is adjacent to a_1 : for each $x \in S_3$, we have $a_1 + x \in S_2 \subseteq S$ and thus if $x \in S$ then x is adjacent to a_1 . Hence, $|S \cap S_3| \leq \Delta$. As $S_3 \subseteq [a_1 + 1, a_n - a_1]$, we find

$$|S_3 \cap S| + |S_3 \cap T| = |S_3 \cap [a_1, a_n]| = |S_3| = |S_2| = |S| - |S_1| \geq n - a_1.$$

If $|S \cap S_3| = \Delta$, then $|S_3 \cap T| \geq n - \Delta - a_1$, and a_1 is already adjacent to Δ labels in $[a_1 + 1, a_n - a_1]$, so it cannot be adjacent to a_n . We have

$$(a_n - a_1 + 1) - n = |T| \geq |S_3 \cap T| \geq n - \Delta - a_1,$$

which implies $a_n \geq 2n - \Delta - 1$. As a_n is adjacent to at least $\delta \geq 1$ vertices and is not adjacent to a_1 , it is adjacent to some vertex with label at least $a_{\delta+1}$, so we have

$$\max L \geq a_n + a_{\delta+1} \geq 2n - \Delta - 1 + a_1 + \delta,$$

so $\text{range}(L) \geq 2n - (\Delta - \delta) - 1$, contradicting the assumption that $\text{range}(L) = 2n - (\Delta - \delta) - 2$.

Otherwise, we have $|S \cap S_3| \leq \Delta - 1$, so $|S_3 \cap T| \geq n - \Delta - a_1 + 1$, and thus $a_n \geq 2n - \Delta$ following the same argument as before. As a_n is adjacent to at least $\delta \geq 1$ vertices, we have

$$\text{range}(L) \geq a_n + a_\delta - a_1 \geq 2n - \Delta + (\delta - 1) = 2n - (\Delta - \delta) - 1,$$

again contradicting the assumption that $\text{range}(L) = 2n - (\Delta - \delta) - 2$.

Hence, $[a_1, 2a_1] \subseteq S$. ■

3. SPUM OF PATHS

In this section we improve the bounds on $\text{spum}(P_n)$ given in [16], where P_n denotes the path graph with n vertices. In particular, we prove the following result.

Theorem 3.1. *For $3 \leq n \leq 6$, we have $\text{spum}(P_n) = 2n - 3$, and for $n \geq 7$, we have*

$$2n - 2 \leq \text{spum}(P_n) \leq \begin{cases} 2n + 1 & \text{if } n \text{ is odd} \\ 2n - 1 & \text{if } n \text{ is even.} \end{cases}$$

As $P_2 = K_2$ and the spum and integral spum of complete graphs are completely determined, we only consider $n \geq 3$. It was shown in [10] that $\sigma(P_n) = 1$, and in [11] that $\zeta(P_n) = 0$, for all such n .

The previously known best bounds for $\text{spum}(P_n)$ are

$$(1) \quad 2n - 3 \leq \text{spum}(P_n) \leq \begin{cases} 2n + 1 & \text{if } n \text{ is odd} \\ 2n + 2 & \text{if } n \text{ is even,} \end{cases}$$

due to [16], where the upper bounds hold for $n \geq 9$ and the lower bound holds for $n \geq 3$.

We improve the upper bound in the following result, lowering the gap between upper and lower bounds from 5 to 2 in the even case.

Theorem 3.2. *For $n \geq 3$, we have $\text{spum}(P_n) \leq \begin{cases} 2n+1 & \text{if } n \text{ is odd} \\ 2n-1 & \text{if } n \text{ is even.} \end{cases}$*

Proof. For even $n \geq 4$, let $L = \{1, 3, 5, \dots, 2n-3\} \cup \{2n-4, 2n\}$. We claim that L induces P_n with an additional isolated vertex as its sum graph, and as $\text{range}(L) = 2n-1$, this proves the upper bound. We claim the path formed is given by the sequence

$$2n-4, 1, 2n-5, 5, 2n-9, 9, 2n-13, \dots, 2n-7, 3, 2n-3,$$

where after $2n-4$ the sequence alternates between the integers equivalent to 1 modulo 4 from 1 to $2n-3$, inclusive, and the integers equivalent to 3 modulo 4 from $2n-5$ to 3, inclusive.

It suffices to show that these edges are the only edges in the induced sum graph. If an edge is between two odd vertices, then they must sum to either $2n-4$ or $2n$. The edges whose vertices sum to $2n-4$ are $(1, 2n-5), (3, 2n-7), \dots, (n-3, n-1)$, and the edges whose vertices sum to $2n$ are $(3, 2n-3), (5, 2n-5), \dots, (n-1, n+1)$.

No edge can be between two even vertices, as $2n = \max L$ must be isolated. For an edge to be between an even and an odd vertex, the even vertex must be $2n-4$, and the only such edge is $(1, 2n-4)$. Hence, we find L induces P_n .

For odd $n \geq 9$, the upper bound was shown in [16, Theorem 7.1]. For $n \in \{3, 5, 7\}$, refer to the constructions in Table 1, all of which show that $\text{spum}(P_n) \leq 2n+1$ in this case. ■

n	Lexicographically first optimal labeling	$\text{spum}(P_n)$
3	$\{1, 2, 3, 4\}$	3
4	$\{1, 2, 3, 4, 6\}$	5
5	$\{1, 2, 4, 5, 6, 8\}$	7
6	$\{1, 2, 4, 5, 7, 9, 10\}$	9
7	$\{1, 2, 4, 6, 7, 9, 12, 13\}$	12
8	$\{1, 2, 4, 6, 7, 9, 12, 15, 16\}$	15
9	$\{1, 2, 4, 5, 8, 12, 15, 17, 18, 20\}$	19
10	$\{1, 3, 5, 7, 9, 11, 13, 15, 16, 17, 20\}$	19
11	$\{1, 3, 5, 7, 9, 11, 13, 15, 16, 17, 19, 24\}$	23
12	$\{1, 3, 5, 7, 9, 11, 13, 15, 17, 19, 20, 21, 24\}$	23
13	$\{1, 3, 5, 7, 9, 11, 13, 15, 17, 19, 20, 21, 25, 28\}$	27
14	$\{1, 3, 5, 7, 9, 11, 13, 15, 17, 19, 21, 23, 24, 25, 28\}$	27
15	$\{1, 3, 5, 7, 9, 11, 13, 15, 17, 19, 21, 23, 24, 25, 27, 32\}$	31

TABLE 1. Initial values of $\text{spum}(P_n)$.

Remark 3.3. The upper bound for even n is not sharp for $n \in \{4, 6\}$, as $L = \{1, 2, 3, 4, 6\}$ induces P_4 with $\text{range}(L) = 5 < 2n - 1 = 7$, and $L = \{1, 2, 4, 5, 7, 9, 10\}$ induces P_6 with $\text{range}(L) = 9 < 2n - 1 = 11$, but is sharp for even n between 8 and 14, inclusive. Similarly, the upper bound for odd n is not sharp for $n \in \{3, 5, 7\}$, but is sharp for odd n between 9 and 15, inclusive.

Recall that $\sigma(P_n) = 1$ for $n \geq 3$. Let $x = 2n - 3$. If L is a labeling that induces P_n with range x . Sorting the n vertices of our path graph $a_1 < \dots < a_n$, we find a_n must be adjacent to some vertex a_i for $i < n$, meaning $a_n + a_i \in L$, so $a_1 + x = \max L \geq a_n + a_i \geq a_n + a_1 \geq 2a_1 + n - 1$, which implies $1 \leq \min L = a_1 \leq x - n + 1$. Hence, $\text{spum}(P_n) = x$ if and only if there exists a set $L \subset [1, 2x - n + 1]$ with range x that induces P_n . Otherwise, we increase x by one and repeat. Using an exhaustive computer search, we can use this to compute $\text{spum}(P_n)$ for $3 \leq n \leq 15$. The results are in Table 1. A similar table was provided in [16], though they erroneously list $\text{spum}(P_n) = 2n + 2$ for $n = 10, 12, 14$, where our construction demonstrates $\text{spum}(P_n) \leq 2n - 1$ for these values; we also provide more values for n in our table.

Our construction of a $2n - 1$ bound for $\text{spum}(P_n)$ when n is even falsifies a previous conjecture on $\text{spum}(P_n)$ by [16, Conjecture 7.1], but we provide the following updated conjecture.

Conjecture 3.4. For $n \geq 8$, we have $\text{spum}(P_n) = \begin{cases} 2n + 1 & \text{if } n \text{ is odd} \\ 2n - 1 & \text{if } n \text{ is even.} \end{cases}$

Table 1 verifies this conjecture for $8 \leq n \leq 15$.

For $3 \leq n \leq 6$, we observe $\text{spum}(P_n) = 2n - 3$ achieves its lower bound from Eq. (1) following Theorem 3.1, but for $n \geq 7$, this lower bound inequality appears to be strict; Table 1 shows this inequality is strict for $7 \leq n \leq 15$. The following result shows that this is indeed true for all $n \geq 7$, as the lower bound can be improved.

Theorem 3.5. For $n \geq 7$, we have $\text{spum}(P_n) \geq 2n - 2$.

Proof. From [16] we have $\text{spum}(P_n) \geq 2n - 3$, so assume for the sake of contradiction that $\text{spum}(P_n) = 2n - 3$. Suppose L is a labeling with $\text{range}(L) = 2n - 3$ that induces P_n with one additional isolated vertex. Suppose the set of labels of P_n is $S = \{a_1, \dots, a_n\}$, where $a_1 < \dots < a_n$, and suppose the isolated vertex is labeled b , so that $L = \{a_1, \dots, a_n\} \cup \{b\}$. From Lemma 2.5, $\text{spum}(P_n) = 2n - 3$ implies $[a_1, 2a_1] \subseteq S$.

As a_n has at least one neighbor, $\max L \geq a_n + a_1 \geq 2a_1 + n - 1$, so $2n - 3 = \text{range}(L) \geq a_1 + n - 1$, and thus $a_1 \leq n - 2$. We now eliminate the cases where $a_1 = n - 2$ or $a_1 = n - 3$ so that we may assume $a_1 \leq n - 4$.

If $a_1 = n - 2$, then $b = 3n - 5$. We have $a_n \geq 2n - 3$, and in order to be adjacent to some vertex this means $a_n = 2n - 3$ and a_n is (only) adjacent to a_1 . Hence $S = [n - 2, 2n - 3]$, and we have a path a_n, a_1, a_2, a_{n-1} . But $a_{n-1} = 2n - 4$ is not adjacent to any other vertices, so as $n \geq 7$, we find L does not induce P_n as assumed. Thus $a_1 \neq n - 2$.

If $a_1 = n - 3$, then $b = 3n - 6$, and either $a_n = 2n - 4$ or $a_n = 2n - 3$.

Case 1: $a_n = 2n - 4$. This yields $S = [n - 3, 2n - 4]$ and we have a path $a_n, a_2, a_1, a_3, a_{n-1}$, where $a_{n-1} = 2n - 5$. However, a_{n-1} is not adjacent to any other vertices, and as this path only has 5 vertices and $n \geq 7$, we find L does not induce P_n as assumed.

Case 2: $a_n = 2n - 3$. This yields $S = [n - 3, 2n - 3] \setminus \{k\}$ for some $n - 3 < k < 2n - 3$. In other words, it is only missing one integer in the interior of $[n - 3, 2n - 3]$. We notice that $a_1 + a_n = b$ so a_1 is adjacent to a_n . We also notice that $a_1 + n = a_n$, $a_1 + (n - 1) = 2n - 4$, and $a_1 + (n - 2) = 2n - 5$. For $n \geq 7$, we have $n - 2, n - 1, n, 2n - 5$, and $2n - 4$ are all distinct labels in the interior of $[n - 3, 2n - 3]$, and at most one of them is missing from S , which means that for at least two of the three given equations, all terms are in S and thus a_1 is adjacent to at least two vertices with labels in $[n - 2, n]$. As a_1 is also adjacent to a_n , this yields a_1 has degree at least 3, which is forbidden.

We may now assume $a_1 \leq n - 4$. As $[a_1, 2a_1] \subset S$ and $a_1 + 1 \leq n - 3$, we have at least 3 elements in S strictly larger than $2a_1$. Any element $x \in S$ contained in $[2a_1 + 1, 3a_1]$ would yield $x - a_1$ being adjacent to a_1 , so as $\deg(v_1) \leq 2$, we can have at most 2 elements of S in $[2a_1 + 1, 3a_1]$. If there are $x \leq 2$ such elements, there are at least $3 - x \geq 1$ elements of S strictly greater than $3a_1$, and the largest such element is at least $3a_1 + 3 - x$. If $x < 2$, this element is at least $3a_1 + 2$, and as its vertex has degree at least 1, we have $\max L \geq 3a_1 + 2 + a_1 = 4a_1 + 2$. Otherwise $x = 2$, which implies v_1 is already adjacent to two vertices whose labels are in $[a_1 + 1, 2a_1]$, so $\max S \geq 3a_1 + 1$ and its vertex has degree at least 1, but is not adjacent to v_1 , so we still have $\max L \geq 3a_1 + 1 + a_1 + 1 = 4a_1 + 2$. This means $\text{spum}(P_n) = 2n - 3 \geq 3a_1 + 2$, so $a_1 \leq \frac{2n-5}{3}$.

Similarly, the same reasoning as in the proof of [16, Claim 2] with only some very minor modifications implies $a_1 \geq n - 7$. The inequalities $n - 7 \leq a_1 \leq \frac{2n-5}{3}$ yield no integer solution for a_1 when $n \geq 17$, so for $n \geq 17$ we have $\text{spum}(P_n) \neq 2n - 3$.

Table 1 gives that $\text{spum}(P_n) \geq 2n - 2$ for $7 \leq n \leq 15$. The final remaining case of $n = 16$ can be easily verified via computer search. We must have $a_1 = 9$ and $[9, 18] \subset S$ with $b = 9 + 29 = 38$, which leaves 6 more labels for S that must be within $[19, 37]$, so only $\binom{19}{6} = 27132$ labelings must be checked. \blacksquare

Together, these results prove Theorem 3.1.

4. SPUM OF CYCLES

In this section we show that $\text{spum}(C_n) = 2n - 1$ for $n \geq 4$, where C_n is the cycle graph on n vertices. This corrects for a logical flaw in the proof by Singla, Tiwari, and Tripathi [16] that $\text{spum}(C_n) = 2n - 1$ for $n \geq 13$, as well as extending it to include $4 \leq n \leq 12$.

The spum and integral spum were determined exactly for complete graphs in [16], so as the cycle graphs are complete for $n \leq 3$, we only consider cycle graphs C_n for $n \geq 4$.

We know from [10] that the sum number $\sigma(C_n) = 2$, except for $n = 4$ where $\sigma(C_4) = 3$. Likewise, from Sharary [14] the integral sum number $\zeta(C_n) = 0$, except for $n = 4$ where $\zeta(C_4) = 3$, from Xu [17].

Remark 4.1. The authors of [16, Theorem 6.1] show that $\text{spum}(C_n) \leq 2n - 1$ for all $n \geq 4$; however, as $\sigma(C_n)$ is different for $n = 4$, their construction does not hold for $n = 4$. We provide a valid construction in Theorem 4.2 for this case, and thus the result still holds, despite the original proof not accounting for $n = 4$.

A lower bound of $\text{spum}(C_n) \geq 2n - 2$ for all $n \geq 4$ follows from [16, Theorem 2.1], so $2n - 2 \leq \text{spum}(C_n) \leq 2n - 1$.

Then in [16, Theorem 6.2], it is claimed that $\text{spum}(C_n) = 2n - 1$ for all $n \geq 13$. However, in this proof, in particular the proof of Claim 1, they argue that a vertex with label $2a_1$, where $a_1 = \min L$ is the minimum label, is adjacent to a vertex with label greater than a_1 . They then claim that this implies the maximum label a_n associated to one of the n vertices of C_n is greater than $3a_1$. Unfortunately, while it can be concluded that a vertex with label greater than $3a_1$ exists in L , this vertex does not necessarily belong to C_n , as it can be one of the two isolated vertices. As a simple example of this, consider the labeling $L = [3, 6] \cup [8, 10]$, which induces C_4 with the four labels in $[3, 6]$ constituting C_4 , while the three labels in $[8, 10]$ are additional isolated vertices. In this case $a_1 = 3$, and $2a_1 = 6$ is indeed adjacent to a label greater than $a_1 = 3$, namely 4. Hence $\max L = 10 > 9 = 3a_1$, but their statement that $a_n > 3a_1$ is false, as $a_n = 6$ while $3a_1 = 9$.

In Theorem 4.2, we prove this result, and extend it to also address the $4 \leq n \leq 12$ cases, thus including all $n \geq 4$. So while the original proof may not be correct, the result of [16, Theorem 6.2] is still true. Many of the techniques used in this proof are inspired by the original argument from [16].

Theorem 4.2. *For $n \geq 3$, we have $\text{spum}(C_n) = \begin{cases} 6 & n = 3 \\ 2n - 1 & n \geq 4. \end{cases}$*

Proof. If $n = 3$, we recover $C_3 = K_3$, whose spum was found in [16] to be 6.

We first separately address the case $n = 4$. As $\sigma(C_4) = 3$, we have 7 total vertices. Notice that $L = [3, 6] \cup [8, 10]$ induces a sum graph consisting of C_4 and three isolated vertices, so $\text{spum}(C_4) \leq \text{range}(L) = 7$.

Assume for the sake of contradiction that $\text{spum}(C_4) \neq 7$, so we have $\text{spum}(C_4) = 6$, meaning the labels have to be a consecutive block of 7 positive integers. Let the smallest of these seven integers be a . For $a \leq 3$, we have that a has degree strictly larger than 2, so this cannot yield C_4 . For $a \geq 4$, the only edges in the induced sum graph are incident to a , because for any two distinct vertices b and c that are both not a , we have $b+c \geq 2a+3 \geq a+7$, while $\max L = a+6$. This cannot yield C_4 . Hence we have $\text{spum}(C_4) = 7$, as desired.

From [16, Remark 6.1], we know $2n - 2 \leq \text{spum}(C_n) \leq 2n - 1$ for all $n \geq 5$.

Assume for the sake of contradiction that $\text{spum}(C_n) = 2n - 2$. Suppose the vertices of C_n are labeled $a_1 < \dots < a_n$, and the two isolated vertices are labeled $b < c$ in a labeling L that achieves $\text{range}(L) = 2n - 2$. Notice that in order for a_n to be adjacent to two other labels a_i and a_j for $i < j < n$, we must have $b = a_i + a_n$ and $c = a_j + a_n$, so the total ordering of our $n + 2$ labels is $a_1 < \dots < a_n < b < c$. Let $S = \{a_i \mid 1 \leq i \leq n\}$. From Lemma 2.5, we know $\text{spum}(C_n) = 2n - 2$ implies $[a_1, 2a_1] \subset S$. Notice that $a_1 \leq n - 2$, as $a_n \geq a_1 + n - 1$, so

$$\text{spum}(C_n) \geq (a_1 + n - 1 + a_1 + 1) - a_1 = a_1 + n,$$

and thus $a_1 + n \leq 2n - 2$ yields $a_1 \leq n - 2$.

We first eliminate the possibility that $a_1 = n - 2$. If this were so, then $\max L = c = 3n - 4$. We have $a_n \geq 2n - 3$, and as a_n is adjacent to two labels in S , this yields

$$\max L \geq (2n - 3) + (n - 1) = 3n - 4.$$

As we need this inequality to be sharp, we require $a_n = 2n - 3$ and a_n being adjacent to a_1 and a_2 . With $a_n = 2n - 3$, this means $S = [n - 2, 2n - 3]$. We must have $a_n + a_1 = 3n - 5 \in L \setminus S$, so $b = 3n - 5$. However, we find that $a_1 + a_2 = 2n - 3 = a_n$, so a_1 and a_2 are adjacent. Thus a_1, a_2 , and a_n form a triangle, so this does not yield C_n for $n \geq 5$.

Now we eliminate the possibility that $a_1 = n - 3$. If this were so, then $\max L = c = 3n - 5$. We have $a_n \geq 2n - 4$, so $\max L \geq (2n - 4) + (n - 2) = 3n - 6$. As $c = 3n - 5$, we have a slackness of 1, which affords only a small number of cases:

- 1) $a_n = 2n - 4$ and a_n is adjacent to a_1 and a_2 .

As $a_n = 2n - 4$, this requires $S = [n - 3, 2n - 4]$. We have $a_1 + a_n = 3n - 7 \in L \setminus S$, so $b = 3n - 7$. We also have $a_2 + a_n = (n - 2) + (2n - 4) = 3n - 6 \in L \setminus S$, so $c = 3n - 6$, contradicting the fact that $c = 3n - 5$.

- 2) $a_n = 2n - 4$ and a_n is adjacent to a_1 and a_3 .

Notice that $a_1 + a_3 = (n - 3) + (n - 1) = 2n - 4 = a_n$, so we have a triangle between a_1, a_3 , and a_n , contradicting the fact that our induced sumgraph is C_n for $n \geq 5$.

- 3) $a_n = 2n - 4$ and a_n is adjacent to a_2 and a_3 .

We have $a_2 + a_n = 3n - 6 = b$, while $a_3 + a_n = 3n - 5 = c$. Then $a_{n-1} = 2n - 5$ is adjacent to $a_3 = n - 1$ as $a_3 + a_{n-1} = b$. So a_3 is adjacent to a_n and a_{n-1} . However, notice that $a_1 + a_3 = (n - 3) + (n - 1) = 2n - 4 = a_n$, so a_3 is also adjacent to a_1 , giving a_3 degree 3, contradicting the fact that each vertex in C_n has degree 2.

- 4) $a_n = 2n - 3$ and a_n is adjacent to a_1 and a_2 .

We have $a_2 \geq n - 2$, but $a_2 + a_n \geq 3n - 5 = c$, so we need equality and thus $a_2 = n - 2$. We find $a_1 + a_n = 3n - 6 \in L \setminus S$, so $b = 3n - 6$. With $a_n = 2n - 3$, we have $S = [n - 3, 2n - 3] \setminus \{k\}$ for some integer k where $n - 1 \leq k \leq 2n - 4$. We cannot have an edge between a_1 and a_2 , or else a_1, a_2 , and a_n form a triangle. So $a_1 + a_2 = 2n - 5 \notin S$, which means $k = 2n - 5$.

Then $a_1 + a_3 = 2n - 4 \in S$, so a_1 and a_3 are adjacent. If $n \geq 6$, then $2n - 5 \geq n + 1$, so $a_4 = n$ and $a_1 + a_4 = 2n - 3 = a_n$, so a_1 is adjacent to a_3 , a_4 , and a_n , contradicting the fact that it must have degree 2.

Otherwise $n = 5$, and we have $S = \{2, 3, 4, 6, 7\}$ with $b = 9$ and $c = 10$. We observe 3 is adjacent to 4, 6, and 7, contradicting the fact that it must have degree 2.

So we can now assume $a_1 \leq n - 4$. As $[a_1, 2a_1] \subset S$, which accounts for $a_1 + 1 \leq n - 3$ of the elements of S , we have at least 3 elements in S that are strictly larger than $2a_1$. Any such element x contained in $[2a_1 + 1, 3a_1]$ would cause $x - a_1$ to be adjacent to a_1 , so as $\deg(v_1) = 2$, we can have at most 2 elements of S in $[2a_1 + 1, 3a_1]$. If there are $x \leq 2$ such elements, there are at least $3 - x \geq 1$ elements of S greater than $3a_1$. The largest such element is at least $3a_1 + 3 - x$, and if $x < 2$ then this element is at least $3a_1 + 2$, and its vertex has degree 2, so $\max L \geq 3a_1 + 2 + a_1 + 1 = 4a_1 + 3$. Otherwise $x = 2$, which implies v_1 is already adjacent to two vertices whose labels are in $[a_1 + 1, 2a_1]$, so while the element is at least $3a_1 + 1$, its vertex has degree 2 and is not adjacent to v_1 , so we still have $\max L \geq 3a_1 + 1 + a_1 + 2 = 4a_1 + 3$. This means $\text{spum}(C_n) = 2n - 2 \geq 3a_1 + 3$, so $a_1 \leq \frac{2n-5}{3}$.

On the other hand, we have $a_1 \geq n - 7$ from [16, Claim 2].

We now analyze what occurs if $a_1 \leq n - 6$. As a_1 is adjacent to all elements of

$$(S \cap [2a_1 + 1, 3a_1]) - a_1 \subseteq [a_1 + 1, 2a_1],$$

we have $|S \cap [2a_1 + 1, 3a_1]| \leq 2$, and similarly, as $2a_1$ is adjacent to 2 labels, we have $|S \cap [3a_1, 4a_1 - 1]| \leq 2$. So

$$|S \cap [a_1, 4a_1 - 1]| \leq a_1 + 5 \leq n - 1,$$

and thus we have $a_n \geq 4a_1 + n - a_1 - 6 = 3a_1 + n - 6$. Let $x = |S \cap [2a_1 + 1, 3a_1]|$; if $x = 2$, then a_1 cannot be adjacent to a_n , meaning $\max L \geq 4a_1 + n - 4$. Otherwise $x < 2$, so we improve our original bound $|S \cap [a_1, 4a_1 - 1]| \leq a_1 + 4$, yielding $a_n \geq 4a_1 + n - a_1 - 5$, and so $\max L \geq 4a_1 + n - 4$. In either case, we have $a_1 + 2n - 2 = \max L \geq 4a_1 + n - 4$, which yields $a_1 \leq \frac{n+2}{3}$.

Notice that for $n \geq 11$, we have $a_1 \leq \lfloor \frac{2n-5}{3} \rfloor \leq n - 6$, and thus $n - 7 \leq a_1 \leq \frac{n+2}{3}$, which admits no integer solutions for a_1 when $n \leq 11$. So we have proven the result for all $n \geq 12$.

The only remaining cases are $5 \leq n \leq 11$, where we know $\max\{1, n - 7\} \leq a_1 \leq \lfloor \frac{2n-5}{3} \rfloor$.

We now show that $a_1 \geq 2$ by showing that if $a_1 = 1$, the degree of a_1 is at least 3. If $a_1 = 1$, then $c = 2n - 1$ and a_1 could be adjacent to x , for all integers $2 \leq x \leq 2n - 2$. There are $2n - 3$ such integers x . The only way for x to not be adjacent to a_1 is if $x \notin L$ or $x + 1 \notin L$. As b and the $n - 1$ other labels in S are contained in $[2, 2n - 2]$, there are only $2n - 3 - n = n - 3$ values in this interval not contained in L . Each such missing value y can prevent a_1 from being adjacent to y and $y - 1$, so these $n - 3$ missing values obstruct at most $2n - 6$ potential edges out of the $2n - 3$, meaning that a_1 has at least 3 incident edges.

For $n = 5$, our original $a_1 \leq n - 4$ bound gives $a_1 \leq 1$, but we also need $a_1 \geq 2$, which yields no solution. For $n = 11$, we have $a_1 \leq 5 = n - 6$ which requires $a_1 \leq \frac{n+2}{3}$,

so we can eliminate the possibility of $a_1 = 5$. Hence, we have reduced our problem to $6 \leq n \leq 11$, with the following bounds on a_1 for each remaining value of n , derived from $\max\{2, n-7\} \leq a_1 \leq \lfloor \frac{2n-5}{3} \rfloor$:

- If $n = 6$, then $2 \leq a_1 \leq 2$.
- If $n = 7$, then $2 \leq a_1 \leq 3$.
- If $n = 8$, then $2 \leq a_1 \leq 3$.
- If $n = 9$, then $2 \leq a_1 \leq 4$.
- If $n = 10$, then $3 \leq a_1 \leq 5$.
- If $n = 11$, then $4 \leq a_1 \leq 4$.

These remaining cases can be easily ruled out by computer search. We have bounded $a_1 = \min L$, and as we assume $\text{range}(L) = 2n - 2$, we have $\max L = a_1 + 2n - 2$. Between these two values we must pick n more integer values to form L , and one can simply check that the induced sum graphs for all such subsets do not yield C_n .

If one wanted to do these remaining cases by hand, the following is an example for the case $n = 6$. The other cases would follow similarly, though they would be tedious.

For $n = 6$, we have $2, 3, 4 \in S$, and $c = 12$. Among 5, 6, and 7, we can have at most 2 elements; otherwise, 2 is adjacent to 3, 4, and 5. This yields $a_n \geq 8$, but also notice that $\max L = 12 \geq a_n + a_2 = a_2 + 3$, so $a_n \leq 9$. If $a_n = 8$, then 8 and 4 are adjacent, and 8 is also adjacent to either 2 or 3. However, 8 cannot be adjacent to 2, as then $b = 10$, but then $a_1 = 2$ and $b = 10$ would be adjacent. So 8 is adjacent to 3 and 4; additionally, 7 cannot be in S , as otherwise 3, 4, and 8 would form a triangle. So the remaining two elements must be 5 and 6, but this yields 2 being adjacent to 3 and 4, forming a 4-cycle with 2, 3, 4, and 8, while we want a 6-cycle. Otherwise, we have $a_n = 9$, which must be adjacent to 2 and 3, so $b = 11$. As 2 is adjacent to some element in $\{3, 4, 5\}$ for each element in $S \cap \{5, 6, 7\}$, we have $|S \cap \{5, 6, 7\}| \leq 1$, forcing $a_5 = 8$. This gives a path 2–9–3–8–4, and the only element in $\{5, 6, 7\}$ which when added to S would create an edges between itself and both 2 and 4 is 7, which would cause an additional edge between 3 and 4, thus not creating C_6 . ■

5. INTEGRAL SPUM OF CYCLES

The spum of cycles has now been determined as $\text{spum}(C_n) = 2n - 1$. It was previously bounded within $[2n - 2, 2n - 1]$; on the other hand, the best previously known bounds for $\text{ispum}(C_n)$ are significantly worse, namely

$$(2) \quad 2n - 5 \leq \text{ispum}(C_n) \leq \begin{cases} 17(n - 9) & \text{if } n \text{ is odd} \\ \frac{3}{2}(3n - 14) & \text{if } n \text{ is even,} \end{cases}$$

where this upper bound, due to Melnikov and Pyatkin [12], only holds for $n \geq 10$. The lower bound is due to Singla, Tiwari, and Tripathi [16].

Recall that $\zeta(C_n) = 0$ for $n \geq 5$. Let $x = 2n - 5$. If L is a labeling of C_n with range x , then it must contain at least one label of each sign, so $1 - x \leq \min L \leq -1$ and $1 \leq \max L \leq x - 1$.

Hence, $\text{ispum}(C_n) = x$ if and only if there exists a set $L \subset [1 - x, 1 + x]$ with range x that induces C_n . Otherwise, we increase x by one and repeat. Using an exhaustive search on a computer, we can use this to compute $\text{ispum}(C_n)$ for $5 \leq n \leq 14$. The results are in Table 2.

For $n = 4$, we have $\zeta(C_4) = \sigma(C_4) = 3$, so $\text{ispum}(C_4) \geq 6$. As 0 cannot be a label, if the labels are all of the same sign, then $\text{range}(L) \geq \text{spum}(C_4) = 7$. If there exist positive and negative labels, then $0 \in [\min L, \max L] \setminus L$, so $\text{range}(L) \geq 7$. A construction with $\text{range}(L) = 7$ is possible, so $\text{ispum}(C_4) = 7$.

n	Lexicographically first optimal labeling	$\text{ispum}(C_n)$
4	$\{-10, -9, -8, -6, 5, -4, -3\}$	7
5	$\{-3, -2, -1, 1, 2\}$	5
6	$\{-5, -3, -2, -1, 2, 3\}$	8
7	$\{-7, -5, -4, -3, 1, 2, 4\}$	11
8	$\{-11, -10, -8, -7, -3, -1, 1, 3\}$	14
9	$\{-9, -8, -7, -4, -2, 1, 2, 4, 8\}$	17
10	$\{-13, -12, -10, -9, -4, -3, -2, 2, 3, 4\}$	17
11	$\{-16, -15, -12, -11, -5, -4, -3, -2, 3, 4, 5\}$	21
12	$\{-19, -18, -17, -14, -13, -6, -5, -3, 3, 4, 5, 6\}$	25
13	$\{-20, -19, -15, -14, -7, -6, -5, -4, -3, 3, 4, 5, 6\}$	26
14	$\{-26, -25, -22, -21, -19, -14, -13, -12, -6, -5, -4, 3, 4, 5\}$	31

TABLE 2. Initial values of $\text{ispum}(C_n)$.

We improve the upper bounds in the following result.

Theorem 5.1. *For $n \geq 12$, we have $\text{ispum}(C_n) \leq \begin{cases} 8(n-9) & \text{if } n \text{ is odd} \\ \frac{3}{2}(3n-14) & \text{if } n \text{ is even.} \end{cases}$*

Proof. For the even case, the result is unchanged from Eq. (2).

For the odd case, we reference Table 2 to find that the bound holds for $n = 13$. We now assume $n \geq 15$. We construct a labeling L for C_{2k+9} , where $k \geq 3$.

Let L be the set

$$L = [-8k, -7k+1] \cup [4k, 5k] \cup \{-3k, -3k+1\} \cup \{-5k, -k-1\} \cup \{7k-1, 8k\}.$$

This induces a cycle given by the following list of cyclically adjacent vertices:

$$-8k, 5k, -8k+1, 5k-1, \dots, 4k, -7k+1, -k-1, 8k, -3k, -5k, -3k+1, 7k-1, -8k.$$

The initial sequence is an interleaved sequence of $-8k$ increasing to $-7k+1$ and $5k$ decreasing to $4k$. One can easily confirm that the edges in this cycle exist, and that L consists of $2k+9$ distinct labels. It is slightly more tedious, but straightforward, to verify that no other edges exist in the induced sum graph, as long as $k \geq 3$.

Hence, $\text{ispum}(C_n) \leq \text{range}(L) = 16k = 8(n-9)$. ■

6. SPUM AND INTEGRAL SPUM OF MATCHINGS

The spum and integral spum of matchings nK_2 , the disjoint union of n copies of K_2 , have not been studied previously. However, Harary [10] showed that $\zeta(nK_2) = 0$ for all positive integers n , so the study of these spum values is tractable. Before we address the integral spum of nK_2 , however, we first have the following result for spum.

Theorem 6.1. *For all positive integers n , we have $\sigma(nK_2) = 1$ and $\text{spum}(nK_2) = 4n - 2$.*

Proof. As no vertex in nK_2 is isolated, clearly we need $\sigma(nK_2) \geq 1$, and $\sigma(nK_2) \leq 1$ due to the labeling $L = [2n - 1, 4n - 2] \cup \{6n - 3\}$, where the $2n$ labels in $[2n - 1, 4n - 2]$ are matched up in pairs that sum to $6n - 3$, and as $(2n - 1) + 2n = 4n - 1 > 4n - 2$, no other edges exist. Thus L induces nK_2 with one additional isolated vertex, so we find $\sigma(nK_2) = 1$, and as $\text{range}(L) = (6n - 3) - (2n - 1) = 4n - 2$, we have $\text{spum}(nK_2) \leq 4n - 2$. On the other hand, the general lower bound $\text{spum}(G) \geq 2|V| - (\Delta - \delta) - 2$ given by [16, Theorem 2.1] gives $\text{spum}(nK_2) \geq 4n - 2$, as nK_2 has $2n$ vertices and all vertices have degree 1. Thus, $\text{spum}(nK_2) = 4n - 2$. \blacksquare

We now determine $\text{ispum}(nK_2)$ for all values of n .

Theorem 6.2. *For all positive integers n , we have $\text{ispum}(nK_2) = \begin{cases} 4 & n = 2 \\ 4n - 3 & n \neq 2 \end{cases}$.*

Proof. When $n = 1$ we recover K_2 , whose integral spum can easily be seen is 1 using the labeling $L = \{0, 1\}$, as first observed by [16]. For $n \geq 2$, we lower bound $\text{ispum}(nK_2) \geq 4n - 4$ using the general lower bound from [16, Theorem 2.2]. Equality is reached for $n = 2$ using the labeling $L = \{-2, -1, 1, 2\}$.

We now address $n \geq 3$. We first demonstrate that $\text{ispum}(nK_2) \leq 4n - 3$, using the labeling $L = \{-1, 1, 3, \dots, 4n - 5\} \cup \{4n - 4\}$. The only edges between two odd labels must sum to the unique even label $4n - 4$, so the $2n - 2$ labels between 1 and $4n - 5$, inclusive, are perfectly matched by those that sum to $4n - 4$. In order to have an edge incident to an even label, i.e., to $4n - 4 = \max L$, the other incident vertex must be negative, i.e., is -1 . So we find L induces nK_2 , and thus $\text{ispum}(nK_2) \leq \text{range}(L) = 4n - 3$.

We now closely follow the proof of [16, Theorem 2.2] in order to eliminate the equality case of the lower bound, i.e., to show that $\text{ispum}(nK_2) \neq 4n - 4$, and thus $\text{ispum}(nK_2) = 4n - 3$. Assume for the sake of contradiction that we have a labeling L that achieves $\text{range}(L) = \text{ispum}(nK_2) = 4n - 4$; enumerate $L = \{a_1, \dots, a_{2n}\}$ in increasing order $a_1 < \dots < a_{2n}$. As $0 \notin L$ and L must contain integers of both signs, define r as the unique index such that $a_r < 0 < a_{r+1}$. Using $-L$ instead of L if necessary, we may assume $a_{r+1} \leq |a_r| = -a_r$.

Define $S_1 = \{a_1, \dots, a_r\}$, $S_2 = \{a_{r+1}, \dots, a_{2n}\}$, $S_3 = S_1 + a_{r+1}$, and $S_4 = S_2 - a_{r+1}$. First, notice that for any $x \in S_1 \cap S_3$, we have $x - a_{r+1}$ is adjacent to a_{r+1} . Similarly, for any $x \in (S_2 \cap S_4) \setminus \{a_{r+1}\}$, we have x is adjacent to a_{r+1} . As the degree of a_{r+1} is 1, we have

$$|(S_1 \cap S_3) \cup ((S_2 \cap S_4) \setminus \{a_{r+1}\})| = 1,$$

so

$$(3) \quad |(S_1 \cap S_3) \cup (S_2 \cap S_4)| \leq 2,$$

with equality if and only if $a_{r+1} \in S_2 \cap S_4$, or equivalently $2a_{r+1} \in S_2$. All four sets S_1, S_2, S_3 , and S_4 are contained in $[a_1, a_n]$, and $S_i \cap S_j = \emptyset$ for all $1 \leq i < j \leq 4$ except possibly $(i, j) \in \{(1, 3), (2, 4), (3, 4)\}$. As $\max S_3 = a_r + a_{r+1} \leq 0$ and $\min S_4 = 0$, we have

$$(4) \quad |S_3 \cap S_4| \leq 1,$$

with equality if and only if $a_r = -a_{r+1}$. Combining Eq. (3) and Eq. (4) yields

$$\text{range}(L) \geq \left| \bigcup_{i=1}^4 S_i \right| - 1 \geq \sum_{i=1}^4 |S_i| - 3 - 1 = 4n - 4,$$

with equality if and only if the following three conditions hold: first,

$$[\min L, \max L] = [a_1, a_{2n}] = \bigcup_{i=1}^4 S_i;$$

second, Eq. (3) must be equality, which occurs if and only if $2a_{r+1} \in S_2$; and third, Eq. (4) must be equality, which occurs if and only if $a_r = -a_{r+1}$.

The only set S_i that can contain any integers in $[1, a_{r+1} - 1]$ is S_4 , so $[1, a_{r+1} - 1] \subseteq S_4$, and thus $S_2 \supseteq [a_{r+1}, 2a_{r+1}]$, which uses our previous observation that $2a_{r+1} \in S_2$. Similarly, the only set S_i that can contain any integers in $[-a_{r+1} + 1, -1]$ is S_3 , so $[-a_{r+1} + 1, -1] \subseteq S_3$, and thus $[-2a_{r+1} + 1, -a_{r+1} - 1] \subseteq S_1$. We also have $a_r = -a_{r+1} \in S_1$. Notice that

$$(5) \quad |(S_1 \cap S_3) \cup ((S_2 \cap S_4) + a_{r+1})| = 2,$$

as the two sets are disjoint and $|S_1 \cap S_3| + |S_2 \cap S_4| = 2$. As $a_r = -a_{r+1}$ is adjacent to all elements in $((S_1 \cap S_3) \setminus \{-a_{r+1}\}) \cup ((S_2 \cap S_4) + a_{r+1})$, but the degree of a_r is 1, Eq. (5) means $a_r = -a_{r+1} \in S_1 \cap S_3$, so $-2a_{r+1} \in S_1$. This yields $[-2a_{r+1}, -a_{r+1}] \subseteq S_1$. We have shown the disjoint sets $S_1 \subset L$ and $S_2 \subset L$ each contain $a_{r+1} + 1$ distinct labels, so $|L| = 2n \geq 2a_{r+1} + 2$, and thus $a_{r+1} \leq n - 1$. Furthermore, we have found $-a_{r+1} \in S_1 \cap S_3$ and $a_{r+1} \in S_2 \cap S_4$, and these two intersections collectively have 2 elements, so we conclude $S_1 \cap S_3 = \{-a_{r+1}\}$ and $S_2 \cap S_4 = \{a_{r+1}\}$. Thus a_{r+1} is adjacent to $-2a_{r+1}$, and $-a_{r+1} = a_r$ is adjacent to $2a_{r+1}$. Any element $x \in L \cap [2a_{r+1} + 1, 3a_{r+1}]$ yields $x - a_{r+1}$ is adjacent to a_{r+1} , but as a_{r+1} is already matched, this cannot occur, so L is disjoint from $[2a_{r+1} + 1, 3a_{r+1}]$. If $1 < a_{r+1} < n - 1$, so that there are labels in $L \setminus ([-2a_{r+1}, -a_{r+1}] \cup [a_{r+1}, 2a_{r+1}])$, then without loss of generality suppose this label is positive (as we can use $-L$ instead). Then $\max L > 3a_{r+1}$, but our previous observation that $[\min L, \max L] = \bigcup_{i=1}^4 S_i$ requires that $3a_{r+1} - 1 \in [2a_{r+1} + 1, 3a_{r+1}]$, which is not in S_1, S_2 , or S_3 , must therefore be in S_4 , so $4a_{r+1} - 1 \in L$, and as $2a_{r+1} - 1 \in [a_{r+1}, 2a_{r+1}] \subset L$, we find $2a_{r+1}$ is adjacent to $2a_{r+1} - 1$, yet $2a_{r+1}$ is already matched to $-a_{r+1}$, which yields a contradiction.

Thus it remains to check $a_{r+1} = n - 1$ and $a_{r+1} = 1$. If $a_{r+1} = n - 1$, then we've already identified all $2n$ elements of L : namely,

$$L = [-2a_{r+1}, -a_{r+1}] \cup [a_{r+1}, 2a_{r+1}] = [-2n + 2, -n + 1] \cup [n - 1, 2n - 2].$$

As $n \geq 3$, we see that $a_{r+2} = n$ is not adjacent to any vertex, contradicting the assumption that L induces nK_2 : it cannot be adjacent to any positive label as $n + (n - 1) > 2n - 2$, and it cannot be adjacent to any negative label as $n + [-2n + 2, -n + 1] = [-n + 2, 1]$ is disjoint from L .

Finally, we have the case that $a_{r+1} = 1$. We know $[-2, -1] \cup [1, 2] \subset L$, which has $2n \geq 6$ elements. Our previous argument showed $[2a_{r+1} + 1, 3a_{r+1}] = \{3\}$ is disjoint from L , so $3 \notin L$. But as $a_{r+1} = 1 < n - 1$ as $n \geq 3$, our previous argument demonstrates that as 3 is not in S_1 , S_2 , or S_3 , it must be in S_4 , so $4 \in L$. But then -2 is adjacent to 4, contradicting the fact that -2 is already matched with 1. Hence, we find that assuming $\text{ispum}(nK_2) = 4n - 4$ yields a contradiction, and thus $\text{ispum}(nK_2) = 4n - 3$. \blacksquare

7. THE SUM-DIAMETER OF A GRAPH

As integral spum is allowed to use the integers \mathbb{Z} instead of just the positive integers \mathbb{Z}_+ , we expect $\text{ispum}(G)$ to be lower than $\text{spum}(G)$. For example, we have

$$\text{spum}(K_3) = 6 > 2 = \text{ispum}(K_3)$$

as shown in [16]. However, there is no obvious relationship between $\text{ispum}(G)$ and $\text{spum}(G)$, due to $\zeta(G)$ possibly being strictly smaller than $\sigma(G)$, i.e., when the inequality $\zeta(G) \leq \sigma(G)$ is strict. For example, Theorem 4.2 implies $\text{spum}(C_{12}) = 23$, yet $\text{ispum}(C_{12}) = 25$ as calculated in [16], which we independently verified by exhaustive computer search. In such cases, $\text{ispum}(G)$ is restricted to work with fewer additional isolated vertices, which can make it more difficult to have a lower $\text{range}(L)$. It would be convenient to remove the restriction that we are simultaneously minimizing the number of additional vertices as well as the range of the labeling, and instead solely minimize the range. Motivated by this, we introduce the following modification of spum, which we call the sum-diameter.

Definition 7.1. The *sum-diameter* of a graph G , denoted $\text{sd}(G)$, is the minimum possible value of $\text{range}(L)$ for a set L of positive integer labels, such that the induced sum graph of L consists of the disjoint union of G with any number of isolated vertices.

The difference between the definition of sum-diameter and spum is that in spum, one is required to use the minimum number of additional isolated vertices possible.

Notice that the sum-diameter is not related to the distance along edges of a graph, though the terminology is consistent with the diameter of a set in a metric space, if one considers the set of labels L to be inside a metric space.

We similarly define the *integral sum-diameter* of a graph G , denoted $\text{isd}(G)$, by allowing the labels to be arbitrary distinct integers.

Clearly $\text{sd}(G) \leq \text{spum}(G)$, as any set of labels L from the definition of $\text{spum}(G)$, i.e., on $n + \sigma(G)$ vertices, is a valid labeling for the definition of $\text{sd}(G)$. Similarly, $\text{isd}(G) \leq \text{ispum}(G)$. Finally, as desired, any labeling L from the definition of $\text{sd}(G)$ is a valid labeling for the definition of $\text{isd}(G)$, which yields the following proposition.

Proposition 7.2. *For all graphs G , $\text{isd}(G) \leq \text{sd}(G)$.*

These relations can thus be visually represented by Fig. 1.

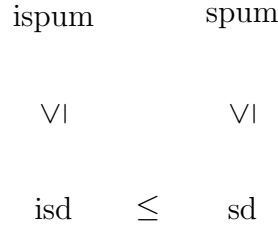


FIGURE 1. The relationships between (integral) spum and (integral) sum-diameter.

Example 7.3. Our previous observation of $\text{spum}(C_{12}) = 23$ while $\text{ispum}(C_{12}) = 25$ implies that $\text{isd}(C_{12}) \leq 23 < \text{ispum}(C_{12}) = 25$, so the leftmost relationship of Fig. 1 can be strict. This means that adding more isolated vertices than minimally necessary can decrease $\text{range}(L)$ for labelings over the integers \mathbb{Z} . In general, any situation where $\text{spum}(G) < \text{ispum}(G)$ yields $\text{isd}(G) < \text{ispum}(G)$.

Example 7.4. The middle relationship of Fig. 1 can also be strict. Take for example K_2 and K_3 ; in Lemma 8.2 we prove $\text{isd}(K_2) = 1 < \text{sd}(K_2) = 2$ and $\text{isd}(K_3) = 2 < \text{sd}(K_3) = 6$. Thus, allowing nonpositive integers can decrease $\text{range}(L)$.

Example 7.5. Lastly, the rightmost relationship of Fig. 1 can also be strict. For example, consider the path graph with 9 vertices P_9 . Table 1 shows $\text{spum}(P_9) = 19$, yet $\text{sd}(P_9) \leq 17$ as the labeling $L = [9, 17] \cup [25, 26]$ induces the sum graph consisting of a path 13, 12, 14, 11, 15, 10, 16, 9, 17, with 25 and 26 as isolated vertices, and $\text{range}(L) = 17$. Hence, adding more isolated vertices than minimally necessary can decrease $\text{range}(L)$ for labelings over the positive integers \mathbb{Z}_+ .

Remark 7.6. Our observation in Remark 2.4 regarding spum also applies to sum-diameter. If L is an optimal sum graph labeling for a graph G without isolated vertices, i.e., $\text{range}(L) = \text{sd}(G)$, and $S \subset L$ are the labels corresponding to the vertices of G , then $\min S = \min L$, as otherwise removing the label $\min L$ does not change the fact that this labeling induces G , while strictly decreasing its range, contradicting the minimality of $\text{range}(L) = \text{sd}(G)$.

The following result was initially stated for $\text{spum}(G)$ rather than $\text{sd}(G)$, but we note that the same proof works to obtain the following stronger result.

Theorem 7.7 ([16, Theorem 2.1]). *For graphs G of order n without any isolated vertices, with maximum and minimum vertex degree Δ and δ , respectively, we have*

$$\text{sd}(G) \geq 2n - (\Delta - \delta) - 2.$$

Remark 7.8. Moreover, our refinement in Lemma 2.5 of the equality case of this result also generalizes to the equality case $\text{sd}(G) = 2n - (\Delta - \delta) - 2$, with the same proof.

Similarly, the proof of [16, Theorem 2.2] does not use the assumption that exactly $\zeta(G)$ isolated vertices are present when bounding $\text{ispum}(G)$, and thus the following strengthening holds.

Theorem 7.9 ([16, Theorem 2.2]). *For graphs G of order n without any isolated vertices, with maximum degree Δ , we have*

$$\text{isd}(G) \geq 2n - \Delta - 3.$$

As noted in [16], these two inequalities stated originally in terms of $\text{spum}(G)$ and $\text{ispum}(G)$ are sharp, and as $\text{sd}(G) \leq \text{spum}(G)$ and $\text{isd}(G) \leq \text{ispum}(G)$ for all graphs G , we find the same constructions imply that the two bounds of Theorem 7.7 and Theorem 7.9 are sharp.

At the time of writing, no general upper bounds are known for $\text{spum}(G)$ or $\text{ispum}(G)$, i.e., there are no known upper bounds that hold for all graphs. The primary difficulty in creating such a bound is that the sum number $\sigma(G)$ and integral sum number $\zeta(G)$ are not known for arbitrary graphs.

One way in which the sum-diameter is arguably a better graph property to study is that simple upper bounds on $\text{sd}(G)$ and $\text{isd}(G)$ can be obtained for arbitrary graphs G , as Theorem 7.11 shows. Before we present the theorem, however, we first define the notion of a Sidon set.

Definition 7.10. A set S of positive integers is a *Sidon set* if whenever $a, b, c, d \in S$ satisfy $a + b = c + d$, we have $\{a, b\} = \{c, d\}$.

We use Sidon sets to prove the following result.

Theorem 7.11. *Let G be a graph with n vertices. Then $\text{sd}(G) \leq 64n^2 - 64n + 9$.*

Proof. For $n = 1$, we have $\text{sd}(G) = 0$ so the bound holds.

For $n \geq 2$, we provide a general construction for a set of labels L that induces $G = (V, E)$ along with $|E|$ number of isolated vertices, where $|E|$ is the number of edges in G . As $n \geq 2$, we have by the well-known Bertrand's postulate, first proven by Chebyshev, that there exists an odd prime p such that $n \leq p < 2n$ (see, for example, Derbyshire [4, p. 124]). Erdős and Turán [6] showed that there exists a Sidon set with p elements contained in $[1, 2p^2]$. Pick an arbitrary n -element subset of such a Sidon set, enumerating them s_1 through s_n in increasing order. Clearly $S = \{4s_i + 1 \mid 1 \leq i \leq n\}$ is also a Sidon set itself. Enumerating the n vertices 1 through n , we label each vertex i with $4s_i + 1$. For each edge $(i, j) \in E$, add the label

$4s_i + 4s_j + 2$ to L . We claim L , which has size $|L| = |V| + |E|$, induces G along with $|E|$ isolated vertices.

Our labeling L has “vertex-type” labels that are all congruent to 1 mod 4, and “edge-type” labels that are all congruent to 2 mod 4. Thus, by simply considering their sums modulo 4, the only edges that L can induce are between vertex-type labels. So it suffices to show that L induces an edge between labels $4s_i + 1$ and $4s_j + 1$ if and only if $(i, j) \in E$. By construction, if $(i, j) \in E$, then $4s_i + 4s_j + 2 \in L$, so there is an edge between labels $4s_i + 1$ and $4s_j + 1$. For the other direction, suppose L induces an edge between labels $4s_i + 1$ and $4s_j + 1$ for $i \neq j$, or in other words $4s_i + 4s_j + 2 \in L$. Then as $4s_i + 4s_j + 2 \equiv 2 \pmod{4}$, this is an edge-type label, and was constructed for some edge $(u, v) \in E$ for $u \neq v$. So

$$(4s_i + 1) + (4s_j + 1) = (4s_u + 1) + (4s_v + 1),$$

but as S is a Sidon set this implies $\{i, j\} = \{u, v\}$. Hence $(i, j) \in E$.

Thus L correctly induces G along with $|E|$ isolated vertices. We observe that

$$\max L \leq 4s_{n-1} + 4s_n + 2 \leq 8 \cdot 2p^2 - 2 \leq 16(2n - 1)^2 - 2$$

and $\min L = 4s_1 + 1 \geq 5$, so

$$\text{sd}(G) \leq \text{range}(L) \leq 64n^2 - 64n + 9,$$

as desired. ■

Remark 7.12. This result also trivially bounds $\sigma(G) \leq |E|$ by the number of edges of G , which redemonstrates a result by [10], though the construction provided in that paper would yield a worse bound for $\text{sd}(G)$, namely a bound exponential in n .

Improvements can certainly be made to the coefficient of the quadratic term; for example, much stronger results are known than simply Bertrand’s postulate. Alternatively, more efficient Sidon sets can be used, for example using Singer’s construction [15].

Using Proposition 7.2, we have that Theorem 7.11 implies $\text{isd}(G) \leq 64n^2 - 64n + 9$ as well.

We now demonstrate that this bound is tight up to a constant factor, i.e., an upper bound asymptotically lower than quadratic is impossible.

Theorem 7.13. *Let $f(n)$ be defined as the maximum value of $\text{sd}(G)$ over all graphs G with n vertices. Then $f(n) \geq \frac{n^2}{4} - O(n \log n) = \Omega(n^2)$.*

Proof. Consider the set of unlabeled connected graphs G with n vertices. The cardinality of this set is easily seen to be at least $(1 - o(1))2^{\binom{n}{2}}/n!$. For each unlabeled connected graph G , consider a labeling L that induces G while achieving $\text{range}(L) = \text{sd}(G)$. The labelings for all of the unlabeled connected graphs must be pairwise distinct. All of these labelings satisfy $\text{range}(L) \leq f(n)$, and induce a connected graph G with n vertices, along with some additional isolated vertices. We claim there are at most $2^{2f(n)}$ such labelings. Consider the set of labels $S \subset L$ of the n vertices of G , and enumerate them a_1, \dots, a_n . Notice that

$a_1 = \min S = \min L$, as otherwise labels below a_1 can be removed while still inducing G , and strictly decreasing $\text{range}(L)$, contradicting the minimality of $\text{sd}(G)$. Then a_1 must be adjacent to some label, meaning $a_1 + a_i \in L$ for some i , and thus

$$a_1 + \text{sd}(G) = \max L \geq a_1 + a_i \geq a_1 + a_2 \geq 2a_1 + 1,$$

so $a_1 \leq \text{sd}(G) - 1$. Thus

$$\max L = a_1 + \text{sd}(G) \leq 2\text{sd}(G) - 1 \leq 2f(n).$$

There are only $2^{2f(n)}$ sets of positive integers such that the maximum element is at most $2f(n)$, and as each distinct connected graph with n vertices must have a distinct such labeling, we find $2^{2f(n)} \geq (1 - o(1))2^{\binom{n}{2}}/n!$, so

$$2f(n) \geq \binom{n}{2} - \log_2(n!) = \frac{n^2}{2} - O(n \log n)$$

using Stirling's approximation, and thus we have $f(n) \geq \frac{n^2}{4} - O(n \log n)$, as desired. \blacksquare

Remark 7.14. In fact, the proof of Theorem 7.13 implies that not only does some graph have $\Omega(n^2)$ sum-diameter, but for sufficiently large n , nearly all, i.e., $1 - o(1)$ proportion, of the graphs on n vertices have $\Omega(n^2)$ diameter. This follows from the observation that only $o(1)$ proportion of the graphs can have $o(n^2)$ sum-diameter. This sharply contrasts the current knowledge of bounds on the sum-diameter, upper bounded by the spum, of special families of graphs, e.g. K_n , C_n , $K_{1,n}$, $K_{n,n}$, and nK_2 , all of which have been upper bounded linearly.

8. SUM-DIAMETER OF COMPLETE GRAPHS K_n

We find that the (integral) sum-diameters have the same values as the (integral) spum for complete graphs, i.e., $\text{spum}(K_n) = \text{sd}(K_n)$ for all $n \geq 2$ and $\text{ispum}(K_n) = \text{isd}(K_n)$ for all $n \geq 2$.

Proposition 8.1. *For $n \geq 5$, we have*

$$\text{isd}(K_n) = \text{sd}(K_n) = \text{ispum}(K_n) = \text{spum}(K_n) = 4n - 6.$$

Proof. From [16, Theorem 3.2] we know $\text{ispum}(K_n) = \text{spum}(K_n) = 4n - 6$. Hence

$$\text{isd}(K_n) \leq \text{sd}(K_n) \leq \text{spum}(K_n) = 4n - 6.$$

It suffices to show that $\text{isd}(K_n) \geq 4n - 6$.

Our proof is similar to the original proof by Singla, Tiwari, and Tripathi [16, Theorem 3.2] that $\text{ispum}(K_n) = 4n - 6$. Let L be a labeling of an integral sum graph G consisting of K_n and some isolated vertices. Let the labels of K_n be $S = \{a_1, \dots, a_n\}$, sorted in increasing order $a_1 < \dots < a_n$. As any two a_i and a_j must be adjacent, we have $a_i + a_j \in L$ for all $1 \leq i < j \leq n$. Furthermore, observe that if $x, x + a_i \in L$ for some i such that $x \neq a_i$, then $x \in S$, because a_i and x are adjacent and thus x must be part of K_n . We will make use of this fact frequently.

Define $A = a_1 + (S \setminus \{a_1\})$ and $B = a_n + (S \setminus \{a_1, a_n\})$. From Chen [3, Theorem 1] we know that for $n \geq 5$, the sets A , B , and S are pairwise disjoint. Hence, $A \cup B \subseteq L \setminus S$. We now show that $a_i + a_j \in L \setminus S$ for all $1 \leq i < j \leq n$. Using the prior results about A and B , it suffices to show this for the remaining case $1 < i < j < n$. Suppose otherwise, that $a_i + a_j \in S$ for some $1 < i < j < n$, so that $a_i + a_j = a_k$ for some $1 \leq k \leq n$. Then $a_n + a_j \in L$ and $(a_n + a_j) + a_i = a_n + a_k \in L$. As $\zeta(K_n) = 2n - 3 > 0$, we find $0 \notin L$; we can assume $a_n > 0$, as otherwise all $a_i < 0$ and we can use $-L$ instead of L . Moreover, $a_n + a_j > 0 + a_i$, so $a_n + a_j \neq a_i$, so by our prior observation this implies $a_n + a_j \in S$, yet $a_n + a_j \in B$ which is disjoint from S , a contradiction.

We now consider $B - |a_1|$, and we split into two cases depending on the sign of a_1 .

If $a_1 > 0$, notice that $B - a_1$ is disjoint from S , as $\max S = a_n < a_n + (a_2 - a_1) = \min(B - a_1)$. We now claim $B - a_1$ is disjoint from L . Suppose otherwise: then there exists an i such that $a_n + a_i - a_1 \in L \setminus S$. Suppose $a_n + a_i - a_1 = x$, for $x \in L$. Then $x + a_1 = a_n + a_i$, where $x = a_n + a_i - a_1 > a_i > a_1$, so x and a_1 are adjacent, but a_1 cannot be adjacent to an element in $L \setminus S$. Note that $B - a_1 \subset [\min L, \max L]$, as

$$\min L \leq \max S < \min(B - a_1) < \max(B - a_1) < \max B \leq \max L.$$

If $a_1 < 0$, then $B + a_1$ is disjoint from L , as otherwise $a_n + a_i + a_1 \in L$ for some i . But then $a_n + a_i \in L \setminus S$ is adjacent to $a_1 \in S$, which is forbidden. Note that $B + a_1 \subset [\min L, \max L]$, as

$$\begin{aligned} \min L &\leq a_1 + a_2 < a_1 + a_2 + a_n = \min(B + a_1) < \max(B + a_1) \\ &= a_1 + a_{n-1} + a_n < a_{n-1} + a_n \leq \max L. \end{aligned}$$

In either case, as $A \cup B \subseteq L \setminus S$, we have

$$|L| \geq |S| + |A| + |B| = n + (n - 1) + (n - 2) = 3n - 3,$$

and as $|B - |a_1|| = n - 2$, we have

$$\max L - \min L \geq |L| + |B - |a_1|| - 1 \geq (n + (2n - 3)) + (n - 2) - 1 = 4n - 6.$$

Hence, $\text{isd}(K_n) \geq 4n - 6$. ■

It is known and easy to confirm that $\sigma(K_2) = 1$ and $\sigma(K_3) = 2$ (see for example [7]), whereas $\zeta(K_2) = \zeta(K_3) = 0$, which can be seen by the labelings $\{0, 1\}$ and $\{0, \pm 1\}$. From [16, Lemma 3.1], we have $\text{spum}(K_n) = 4n - 6$ even for $n = 2, 3$, but $\text{ispum}(K_2) = 1$ and $\text{ispum}(K_3) = 2$.

Lemma 8.2. *We have $\text{sd}(K_n) = \text{spum}(K_n) = 4n - 6$ for $n = 2, 3$, as well as $\text{isd}(K_2) = \text{ispum}(K_2) = 1$ and $\text{isd}(K_3) = \text{ispum}(K_3) = 2$.*

Proof. The spum and ispum values are already known. To show that $\text{sd}(K_2) = 2$, notice that as K_2 has no isolated vertices, at least one additional vertex is needed, yielding at least 3 vertices and thus $\text{range}(L) \geq 2$ for all valid labelings L . A range of 2 can be achieved by $\{1, 2, 3\}$, and thus $\text{sd}(K_2) = 2$.

To show that $\text{sd}(K_3) = 6$, since we have $\sigma(K_3) = 2$ we need at least two more vertices. If we use exactly two additional vertices, then the smallest value of $\text{range}(L)$ is simply $\text{spum}(K_3) = 6$. If we use at least four additional vertices, for a total of at least seven, then $\text{range}(L) \geq 6$. The only remaining case is using three additional vertices. With six vertices, we have $\text{range}(L) \geq 5$. In order to rule out $\text{sd}(K_3) = 5$, we simply need to check the cases when $L = \{a_1, a_1 + 1, \dots, a_1 + 5\}$. If $a_1 \leq 2$, then the degree of a_1 exceeds two, while the maximum degree in K_3 is two. If $a_1 \geq 3$, then all edges are incident to a_1 , as any other edge, say between a_i and a_j , would require $a_i + a_j \in L$, but

$$a_i + a_j \geq a_2 + a_3 = 2a_1 + 3 \geq a_1 + 6 \geq \max L,$$

so this is impossible. This cannot yield K_3 , so $\text{sd}(K_3) = 6$.

To show that $\text{isd}(K_2) = 1$, notice that K_2 already has two vertices so $\text{isd}(K_2) \geq 1$, but $\text{isd}(K_2) \leq \text{ispum}(K_2) = 1$, so $\text{isd}(K_2) = 1$.

Similarly, to show that $\text{isd}(K_3) = 2$, as K_3 itself has three vertices, we have $\text{isd}(K_3) \geq 2$, but $\text{isd}(K_3) \leq \text{ispum}(K_3) = 2$, so $\text{isd}(K_3) = 2$. ■

Lemma 8.3. *For $n = 4$, we have $\text{isd}(K_n) = \text{sd}(K_n) = \text{ispum}(K_n) = \text{spum}(K_n) = 4n - 6$.*

Proof. From [16, Theorem 3.1] we know $\text{ispum}(K_n) \leq \text{spum}(K_n) \leq 4n - 6$. Hence it suffices to show that $\text{isd}(K_n) \geq 4n - 6$.

The proof is similar to the original proof that $\text{ispum}(K_n) = 4n - 6$, except $n = 4$ requires some additional consideration due to the result from [3] assuming $n \geq 5$. In particular, [3] requires that at least three labels in S are of the same sign. So if at least three of the four labels in S are of the same sign, the same argument as in Proposition 8.1 applies, yielding $\text{range}(L) \geq 4n - 6 = 10$.

Otherwise, we have $a_1 < a_2 < 0 < a_3 < a_4$. Note that 0 cannot be in L as 0 would be adjacent to every other label, yet we must have at least $\zeta(K_4) = \sigma(K_4) = 2n - 3 = 5$ isolated vertices. We need at least 9 total vertices. If there are exactly 9 vertices in our graph, and the interval $[\min L, \max L]$ must contain $0 \notin L$, we find $\text{range}(L) \geq 9$ with equality if and only if there are no other gaps, i.e., $L = [x, x + 9] \setminus \{0\}$ for some $x < 0$. Replacing L with $-L$ if necessary, we can assume at least 5 of the terms are positive, whereas at least 2 of the terms are negative as $a_1 < a_2 < 0 < a_3 < a_4$. So L contains $[1, 5] \cup [-2, -1]$, meaning 1 is adjacent to 2, 3, 4, and -2 , yielding degree 4 which is too high. Thus $\text{range}(L) \geq 10$ in this case.

If we have at least 10 vertices, where $a_1 < a_2 < 0 < a_3 < a_4$, then $[\min L, \max L]$ contains $0 \notin L$, so $\text{range}(L) \geq 10$.

In all cases, $\text{range}(L) \geq 10$, so $\text{isd}(K_4) \geq 10 = 4n - 6$. ■

Together, these three results imply the following theorem.

Theorem 8.4. *We have $\text{sd}(K_n) = \text{spum}(K_n) = 4n - 6$ for all $n \geq 2$. In addition, for all $n \geq 2$ we have $\text{isd}(K_n) = \text{ispum}(K_n) = \begin{cases} n - 1 & n \leq 3 \\ 4n - 6 & n \geq 4. \end{cases}$*

Remark 8.5. In [16], Theorem 3.2 states that for $n \geq 4$, we have $\text{spum}(K_n) = \text{ispum}(K_n) = 4n - 6$. Their proof cites results from [3] claiming that S is sum-free, i.e., $a_i + a_j \in L \setminus S$ for all $1 \leq i < j \leq n$. However, [3] only demonstrates that $A \cup B \subseteq L \setminus S$, i.e., they only address sums $a_i + a_j$ where either $i = 1$ or $j = n$. Thankfully, as shown in the proof of Proposition 8.1, it is not hard to extend this observation to include all $a_i + a_j$; this has also been addressed in a recent paper by Elizeche and Tripathi [5].

More pressingly, [3] assumes $n \geq 5$ in order for at least three labels to be of the same sign, which allows them to conclude that $A \cup B \subseteq L \setminus S$. Thus, the proof of [16, Theorem 3.2] does not hold for $n = 4$. We separately address this case in Lemma 8.3, taking care to only assume $\text{ispum}(K_4) \leq \text{spum}(K_4) \leq 10$ using the explicit construction from [16, Theorem 3.1], rather than using the stronger assertion of [16, Theorem 3.2].

Lemma 8.3 resolves the case $n = 4$, and thus while the proof of [16, Theorem 3.2] may not be entirely correct, the result itself is demonstrably correct.

9. INTEGRAL SUM-DIAMETER OF CYCLES C_n AND PATHS P_n

The current knowledge regarding $\text{ispum}(C_n)$ and $\text{ispum}(P_n)$ is relatively lacking compared to other common families of graphs. The integral spum of complete graphs K_n , star graphs $K_{1,n}$ and complete symmetric bipartite graphs $K_{n,n}$ are all exactly known [16]. The spum of cycles was previously bounded within $[2n - 2, 2n - 1]$ by [16]; however, the current best bounds for the integral spum of cycles are

$$2n - 5 \leq \text{ispum}(C_n) \leq \begin{cases} 8(n - 9) & \text{if } n \text{ is odd} \\ \frac{3}{2}(3n - 14) & \text{if } n \text{ is even,} \end{cases}$$

where the upper bound comes from Theorem 5.1 and holds for $n \geq 12$. The lower bound is due to [16] and holds for all $n \geq 4$.

Intuitively, the reason it is harder to close this gap for the integral spum of cycles is that $\zeta(C_n) = 0$ for all $n \neq 4$, as shown by [14], while $\sigma(C_n) = 2$ for all $n \neq 4$. This restriction to not being able to use additional isolated vertices makes constructing an efficient, i.e., low range, labeling L quite difficult.

This is a second example in which the sum-diameter is arguably a better property to study, in addition to there being simple upper bounds on the sum-diameter of arbitrary graphs as provided in Section 7. First, we bound $\text{sd}(C_n)$ by the same bounds as for $\text{spum}(C_n)$. Notice that we assume $n \geq 4$, as when $n = 3$ we recover K_3 , which we have completely determined in Section 8.

Proposition 9.1. *For all $n \geq 4$, we have*

$$2n - 2 \leq \text{sd}(C_n) \leq 2n - 1.$$

Proof. The upper bound follows from the fact that $\text{sd}(C_n) \leq \text{spum}(C_n) = 2n - 1$, from Theorem 4.2. The lower bound follows from Theorem 7.7. ■

This allows us to bound $\text{isd}(C_n)$ far more effectively than the current bounds for $\text{ispum}(C_n)$.

Proposition 9.2. *For all $n \geq 4$, we have*

$$2n - 5 \leq \text{isd}(C_n) \leq 2n - 1.$$

Proof. The lower bound follows from Theorem 7.9, and the upper bound follows from $\text{isd}(C_n) \leq \text{sd}(C_n) \leq 2n - 1$, where the first inequality comes from Proposition 7.2 and the second comes from Proposition 9.1. ■

Similarly, for the path graphs P_n , the current best bounds for $\text{spum}(P_n)$ are

$$2n - 2 \leq \text{spum}(P_n) \leq \begin{cases} 2n + 1 & \text{if } n \text{ is odd} \\ 2n - 1 & \text{if } n \text{ is even,} \end{cases}$$

where the lower bound is due to Theorem 3.5 and holds for $n \geq 7$, and the upper bound is from Theorem 3.2. However, the current best bounds for $\text{ispum}(P_n)$ are

$$(6) \quad 2n - 5 \leq \text{ispum}(P_n) \leq \begin{cases} \frac{5}{2}(n - 3) & \text{if } n \text{ is odd} \\ 2n - 3 & \text{if } n \text{ is even,} \end{cases}$$

again due to [16], where the upper bounds were proven for $n \geq 7$.

Despite the integral spum being able to work with a larger set of possible labels, due to $\zeta(P_n) = 0$ [11] being strictly less than $\sigma(P_n) = 1$ [10], it is not necessarily true that $\text{ispum}(P_n) \leq \text{spum}(P_n)$, and without any additional isolated vertices to work with, constructing an efficient labeling L is quite difficult.

However, by using the sum-diameter, we find a much tighter result for integral sum-diameter. First, we translate Eq. (1) to $\text{sd}(P_n)$.

Proposition 9.3. *For $n \geq 3$, we have*

$$2n - 3 \leq \text{sd}(P_n) \leq \begin{cases} 2n + 1 & \text{if } n \text{ is odd} \\ 2n - 1 & \text{if } n \text{ is even.} \end{cases}$$

Proof. The upper bound follows from Theorem 3.2 and the fact that $\text{sd}(P_n) \leq \text{spum}(P_n)$ for all n . The lower bound follows from Theorem 7.7. ■

In fact, we can improve the upper bound using a construction with two isolated vertices.

Proposition 9.4. *For $n \geq 3$, we have*

$$2n - 3 \leq \text{sd}(P_n) \leq 2n - 2.$$

Proof. The lower bound follows from Proposition 9.3. The upper bound follows from the labeling $L = [n-1, 2n-2] \cup \{3n-4, 3n-3\}$, which induces the path $2n-2, n-1, 2n-3, n, \dots$, alternating between decreasing from $2n-2$ and increasing from $n-1$, where the exact formulation of the other end of the path depends on the parity of n . It is straightforward to check that no other edges exist, as all edges must have their sum of the two labels being either $3n-4$ or $3n-3$. ■

An exhaustive computer search yields $\text{sd}(P_n) = 2n-3$ for $3 \leq n \leq 6$, but $\text{sd}(P_n) = 2n-2$ for $7 \leq n \leq 13$. This yields the following conjecture.

Conjecture 9.5. *For $n \geq 3$, we have*

$$\text{sd}(P_n) = \begin{cases} 2n-3 & 3 \leq n \leq 6, \\ 2n-2 & n \geq 7. \end{cases}$$

In order to address the general case of $n \geq 7$, it suffices to assume $\text{sd}(P_n) = 2n-3$, which allows one to use Remark 7.8, and reach a contradiction.

This yields a far more efficient bound for $\text{isd}(P_n)$ than the bounds for $\text{ispum}(P_n)$.

Proposition 9.6. *For $n \geq 3$, we have*

$$2n-5 \leq \text{isd}(P_n) \leq \begin{cases} 2n-2 & \text{if } n \text{ is odd} \\ 2n-3 & \text{if } n \text{ is even.} \end{cases}$$

Proof. The lower bound follows from Theorem 7.9. The upper bound for the odd case follows by applying Proposition 7.2 to Proposition 9.4, and the upper bound for the even case when $n \geq 8$ follows from Eq. (6) and the fact that $\text{isd}(P_n) \leq \text{ispum}(P_n)$ for all n . For $n \in \{4, 6\}$, we have $\text{isd}(P_n) \leq \text{ispum}(P_n) \leq 2n-4 < 2n-3$ by using $L = \{-1, 1, 2, 3\}$ and $L = \{-1, 1, 3, 4, 6, 7\}$. ■

10. SUM-DIAMETER UNDER VARIOUS BINARY GRAPH OPERATIONS

In this section we discuss the behavior of the sum-diameter under various binary graph operations.

First, we prove the following lemma, which will be frequently used.

Lemma 10.1. *Let G be a graph with no isolated vertices. Then for a labeling L that induces G along with some additional isolated vertices and achieves $\text{range}(L) = \text{sd}(G)$, we have $\max L \leq 2\text{sd}(G) - 1$.*

Proof. Suppose the labels of G in L are S , so that $L \setminus S$ are the labels of the additional isolated vertices. Let $S = \{a_1, \dots, a_n\}$ where we sort $a_1 < \dots < a_n$. As G has no isolated vertices, a_1 must be adjacent to some other vertex a_i for some $i \geq 2$, which means $a_1 + a_i \in L$, and thus $a_1 + a_i \leq \max L = a_1 + \text{sd}(G)$, so $a_i \leq \text{sd}(G)$. As $a_1 \leq a_i - (i-1) \leq \text{sd}(G) - 1$, we find $\max L = a_1 + \text{sd}(G) \leq 2\text{sd}(G) - 1$. ■

10.1. Disjoint union. Let $G_1 \cup G_2$ denote the disjoint union of graphs G_1 and G_2 . The following result provides an upper bound on $\text{sd}(G_1 \cup G_2)$ given $\text{sd}(G_1)$ and $\text{sd}(G_2)$.

Theorem 10.2. *Suppose G_1 and G_2 are two graphs with no isolated vertices. Then*

$$(7) \quad \text{sd}(G_1 \cup G_2) \leq 2(2\text{sd}(G_1) - 1)(2\text{sd}(G_2) - 1) - 1.$$

Proof. Consider a labeling L_1 that induces G_1 (along with some isolated vertices) while achieving $\text{range}(L_1) = \text{sd}(G_1)$ and likewise a labeling L_2 that induces G_2 while achieving $\text{range}(L_2) = \text{sd}(G_2)$. From Lemma 10.1, we know $\max L_1 \leq 2\text{sd}(G_1) - 1$ and $\max L_2 \leq 2\text{sd}(G_2) - 1$.

Now consider the labeling $L'_2 = (4\text{sd}(G_1) - 2)L_2$, i.e., every label in L_2 is multiplied by $4\text{sd}(G_1) - 2$. We claim $L_1 \cup L'_2$ induces a labeling consisting of $G_1 \cup G_2$ along with some isolated vertices. Notice that scaling a labeling does not change its induced sum graph, so L'_2 induces G_2 and L_1 induces G_1 . Hence it suffices to show that no additional edges exist between L_1 and L'_2 , and no additional edges exist between the vertices in L_1 due to the presence of L'_2 or vice versa.

As $\text{sd}(G_1) \geq 1$, we have $4\text{sd}(G_1) - 2 \geq 2\text{sd}(G_1) > 2\text{sd}(G_1) - 1$. So,

$$\max L_1 \leq 2\text{sd}(G_1) - 1 < 4\text{sd}(G_1) - 2 \leq \min L'_2.$$

If an edge existed between L_1 and L'_2 , suppose this edge is between $x_1 \in L_1$ and $y_1 \in L'_2$. Then $x_1 + y_1 \in L'_2$, so suppose $x_1 + y_1 = y_2$ for $y_2 \in L'_2$. As $x_1 > 0$ we have $y_2 > y_1$, and in particular $x_1 = y_2 - y_1 \geq 4\text{sd}(G_1) - 2 > 2\text{sd}(G_1) - 1$, but $x_1 \leq \max L_1 \leq 2\text{sd}(G_1) - 1$, a contradiction. Thus no edge exists between L_1 and L'_2 .

Clearly no additional edge between two vertices in L'_2 exists due to the presence of L_1 , as $\min L'_2 > \max L_1 > 0$. It remains to show that no additional edge between two vertices in L_1 exists due to the presence of L'_2 . Suppose otherwise, that there exist distinct $x_1, x_2 \in L_1$ such that $x_1 + x_2 \in L'_2$. However, we find

$$x_1 + x_2 \leq 2\max L_1 - 1 \leq 4\text{sd}(G_1) - 3 < 4\text{sd}(G_1) - 2 \leq \min L'_2,$$

so $x_1 + x_2 \notin L'_2$, and thus no such edge exists.

We now evaluate $\text{range}(L_1 \cup L'_2)$. As $\max L_1 < \min L'_2$, we have

$$\begin{aligned} \text{range}(L_1 \cup L'_2) &= (4\text{sd}(G_1) - 2)\max L_2 - \min L_1 \leq (4\text{sd}(G_1) - 2)(2\text{sd}(G_2) - 1) - 1 \\ &= 2(2\text{sd}(G_1) - 1)(2\text{sd}(G_2) - 1) - 1. \end{aligned}$$

Hence, $\text{sd}(G_1 \cup G_2) \leq 2(2\text{sd}(G_1) - 1)(2\text{sd}(G_2) - 1) - 1$. ■

Remark 10.3. The proof of Theorem 10.2 cannot be modified to work for spum, as while the proof shows $\sigma(G_1 \cup G_2) \leq \sigma(G_1) + \sigma(G_2)$, without knowing the precise value of $\sigma(G_1 \cup G_2)$, this construction may not be a valid labeling for $\text{spum}(G_1 \cup G_2)$ if it does not use the minimum number of additional vertices necessary, i.e., if $\sigma(G_1 \cup G_2) < \sigma(G_1) + \sigma(G_2)$.

If we had $\sigma(G_1 \cup G_2) = \sigma(G_1) + \sigma(G_2)$, then one could replace all of the sum-diameters in Eq. (7) with spums, as the same proof would hold.

This is a third reason, in addition to the ones provided in Section 7 and 9, as to why sum-diameter is arguably a better property to study than spum.

The previous result relies on the fact that the sum graph structure is invariant under scaling of the labelings. While the sum graph structure is not invariant under translation, the following lemma demonstrates translation can be a useful construction method to enforce additional structure on a labeling.

Lemma 10.4. *Let G be a graph with no isolated vertices, and let L be a labeling that induces G along with some additional isolated vertices that achieves $\text{range}(L) = \text{sd}(G)$. Let $S \subset L$ be the set of labels associated with G itself, and let T be the set of labels $c \in L$ such that there exist distinct $a, b \in L$ where $a + b = c$. Then for any $x \geq \text{sd}(G) - 1 - \min L$, let $L' = (S + x) \cup (T + 2x)$. Then L' induces G along with some additional isolated vertices, so that if for any $c \in L'$ there exist distinct $a, b \in L'$ with $a + b = c$, then c is an isolated vertex.*

Proof. If we originally had an edge relation of the form $a + b = c$ in L , as $a, b \in S$ and $c \in T$, then we still have this edge relation in L' , for $(a + x) + (b + x) = c + 2x$. From Lemma 10.1 we know $L \subseteq [\min L, \min L + \text{sd}(G)]$, and as $\max L$ must be isolated, we have $\max L \notin S$, so $S \subseteq [\min L, \min L + \text{sd}(G) - 1]$. Hence $S + x \subseteq [\min L + x, \min L + \text{sd}(G) + x - 1]$. Similarly, $T \subseteq [2 \min L + 1, \min L + \text{sd}(G)]$ yields $T + 2x \subseteq [2 \min L + 1 + 2x, \min L + \text{sd}(G) + 2x]$. Notice that $\max(S + x) < \min(T + 2x)$ as $x \geq \text{sd}(G) - 1 - \min L$. We have

$$\text{range}(T + 2x) \leq \text{sd}(G) - \min L - 1 < \text{sd}(G),$$

so there are no edges between $S + x$ and $T + 2x$ in the induced sum graph of L' . There are no edges between two elements of $T + 2x$ as the sum of any two such elements strictly exceeds $\max L' = \max T + 2x$, again using the assumption that $x \geq \text{sd}(G) - 1 - \min L$. Two elements of $S + x$ are adjacent in the induced sum graph of L' if and only if their corresponding elements in S are adjacent in the induced sum graph of L . The sum of two adjacent elements in $S + x$ must be in $T + 2x$, by construction. Hence, we have the desired result. \blacksquare

Notice that this translation construction separates S and T , for $\max(S + x) < \min(T + 2x)$. As $S + x$ corresponds to the vertices of G while $T + 2x$ consists of isolated vertices that induce the desired edges in G , we will often refer to $S + x$ as the set of “vertex labels” and $T + 2x$ as the set of “edge labels.”

The translation method of Lemma 10.4 implies the following result.

Lemma 10.5. *Let G be a graph with no isolated vertices. The minimum range of a labeling L' of G that only has edges of the form (u, v) where $u + v$ is an isolated vertex is at most $2 \text{sd}(G) - 2$.*

Proof. Let L be a labeling that induces G along with some additional isolated vertices that achieves $\text{range}(L) = \text{sd}(G)$. We use the construction of Lemma 10.4 with $x = \text{sd}(G) - 1 -$

$\min L$ to yield L' . Notice that L' satisfies the required condition, and we observe

$$\begin{aligned} \text{range}(L) &= \max L - \min L = \max T - \min S + x \leq \min L + \text{sd}(G) - \min L + x \\ &= \text{sd}(G) + x = 2\text{sd}(G) - 1 - \min L \leq 2\text{sd}(G) - 2, \end{aligned}$$

as desired. ■

The following result now uses translation for a more efficient bound on $\text{sd}(G_1 \cup G_2)$ than that provided in Theorem 10.2, though it may use more than $\sigma(G_1) + \sigma(G_2)$ isolated vertices, unlike the previous proof.

Theorem 10.6. *Suppose G_1 and G_2 are two graphs with no isolated vertices. Then*

$$\text{sd}(G_1 \cup G_2) \leq 10 \max\{\text{sd}(G_1), \text{sd}(G_2)\} + \text{sd}(G_1) + \text{sd}(G_2) + 2.$$

Proof. As in Theorem 10.2, consider an optimal labeling L_1 that induces G_1 (along with some isolated vertices) and likewise an optimal labeling L_2 that induces G_2 . Let the labels associated with G_1 and G_2 themselves be $S_1 \subset L_1$ and $S_2 \subset L_2$. From Lemma 10.1, we know $\max L_1 \leq 2\text{sd}(G_1) - 1$ and $\max L_2 \leq 2\text{sd}(G_2) - 1$. This is equivalent to $\min L_1 \leq \text{sd}(G_1) - 1$ and $\min L_2 \leq \text{sd}(G_2) - 1$. Without loss of generality, assume $\text{sd}(G_1) \geq \text{sd}(G_2)$.

We apply the translation construction in Lemma 10.4 using $x = \text{sd}(G_1) + 1 - \min L_1$ to yield a labeling L'_1 that induces G_1 . We now have $\min L'_1 = \text{sd}(G_1) + 1$. As the vertex labels were originally in $[\min L_1, \min L_1 + \text{sd}(G_1) - 1]$, they are now in $[\text{sd}(G_1) + 1, 2\text{sd}(G_1)]$. Similarly, the edge labels were originally in $[2\min L_1 + 1, \min L_1 + \text{sd}(G_1)]$, so they are now in $[2\text{sd}(G_1) + 3, 3\text{sd}(G_1) + 2 - \min L_1]$.

We now address G_2 , which we will incorporate by translating L_2 to be above L'_1 . We use the Lemma 10.4 translation technique with $x = 6\text{sd}(G_1) + 2 - \min L_2 > \text{sd}(G_2) - 1 - \min L_2$, to yield a labeling L'_2 that by itself induces G_2 . Notice that as $\max L'_1 \leq 3\text{sd}(G_1) + 1$, as $\min L'_2 = 6\text{sd}(G_1) + 2 \geq 2\max L'_1$, no additional edges are created between two vertices in L'_1 due to the inclusion of L'_2 . Using the same analysis as for L'_1 , this puts the vertex labels in the interval $[6\text{sd}(G_1) + 2, 6\text{sd}(G_1) + \text{sd}(G_2) + 1]$, and puts the edge labels in the interval $[12\text{sd}(G_1) + 5, 12\text{sd}(G_1) - \min L_2 + \text{sd}(G_2) + 4]$.

Finally, it remains to show that there are no edges between L'_1 and L'_2 . The maximum element of L'_1 is at most $3\text{sd}(G_1) + 1$, and the distance between any vertex label of L'_2 and an edge label of L'_2 is at least $6\text{sd}(G_1) - \text{sd}(G_2) + 4 \geq 5\text{sd}(G_1) + 4$, so we never have $a + b = c$ for $a \in L'_1$, b a vertex label of L'_2 , and c an edge label of L'_2 . The minimum element of L'_1 is $\text{sd}(G_1) + 1 \geq \text{sd}(G_2) + 1$, which is larger than the range of the interval containing the vertex labels of L'_2 as well as the range of the interval containing the edge labels of L'_2 , so we find that no edge exists between a label in L'_1 and a label in L'_2 .

Thus, $L'_1 \cup L'_2$ induces $G_1 \cup G_2$ along with some isolated vertices. Hence,

$$\begin{aligned} \text{sd}(G_1 \cup G_2) &\leq \text{range}(L'_1 \cup L'_2) \leq (12\text{sd}(G_1) - \min L_2 + \text{sd}(G_2) + 4) - (\text{sd}(G_1) + 1) \\ &\leq 11\text{sd}(G_1) + \text{sd}(G_2) + 2, \end{aligned}$$

and invoking our assumption that $\text{sd}(G_1) \geq \text{sd}(G_2)$ yields the result. \blacksquare

See Fig. 2 for a schematic diagram of the construction used in Theorem 10.6.

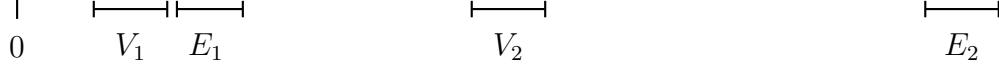


FIGURE 2. Schematic diagram of the Theorem 10.6 construction. V_1 and E_1 denote the intervals that contain the vertex and edge labels that induce G_1 , and similarly V_2 and E_2 denote the intervals that contain the vertex and edge labels that induces G_2 .

Remark 10.7. The upper bound from Theorem 10.6 can be tight up to a constant factor.

To see this, consider the infinite family of graphs $C_n \cup C_m$ for $n, m \geq 4$. From Theorem 7.7 we know $\text{sd}(C_n \cup C_m) \geq 2(n+m) - 2$. For $n \geq 4$, by Proposition 9.1 we know $\text{sd}(C_n) \leq 2n - 1$, so $\text{sd}(C_n \cup C_m) \geq 2(n+m) - 2 \geq \text{sd}(C_n) + \text{sd}(C_m)$, and thus for this family of graphs, the upper bound is within a factor of 11 of the true sum-diameter value.

10.2. Adding isolated vertices. Theorem 10.6 assumes G_1 and G_2 do not have isolated vertices. For completeness, if one wishes to add isolated vertices to a graph G , the following upper bound holds.

Theorem 10.8. *Suppose G is a graph with no isolated vertices, and let N_k be the empty graph on k vertices, so that $G \cup N_k$ is the graph consisting of G with k additional isolated vertices. Then*

$$\text{sd}(G \cup N_k) \leq \max\{k, 4 \text{sd}(G)\} + k - 5.$$

Proof. Consider a labeling L that induces G , along with at least one additional isolated vertex, that achieves $\text{range}(L) = \text{sd}(G)$. From Lemma 10.1, we know $\max L \leq 2 \text{sd}(G) - 1$, and thus adding additional vertices with labels at least $4 \text{sd}(G) - 2$ does not add any edges incident to any vertex in L . We now separate into two cases.

Case 1: $k \leq 4 \text{sd}(G)$. If we add isolated vertices with labels in $[4 \text{sd}(G) - 2, 8 \text{sd}(G) - 4]$, these vertices cannot be adjacent to each other, as their smallest sum is $8 \text{sd}(G) - 3$, which is larger than any label. This is a total of $4 \text{sd}(G) - 1$ possible labels, so if $k - 1 \leq 4 \text{sd}(G) - 1$ we can simply add the $k - 1$ labels in $[4 \text{sd}(G) - 2, 4 \text{sd}(G) + k - 4]$ to L , which will induce G along with at least k isolated vertices, namely the $k - 1$ isolated vertices we added along with the at least one additional isolated vertex that L must have originally induced, due to G not having any isolated vertices. As $4 \text{sd}(G) + k - 4$ is the new largest label and $\min L \geq 1$, the range of our labeling is at most $4 \text{sd}(G) + k - 5 = \max\{k, 4 \text{sd}(G)\} + k - 5$.

Case 2: $k > 4 \text{sd}(G)$. We can add in $k - 1$ isolated vertices with labels being $[k - 2, 2k - 4]$, where $k - 2 \geq 4 \text{sd}(G) - 1 > 4 \text{sd}(G) - 2$, so these vertices are truly isolated and do not add any edges incident to any vertex in L . As $2k - 4$ is the new largest label and $\min L \geq 1$, the range of our labeling is at most $2k - 5 = \max\{k, 4 \text{sd}(G)\} + k - 5$. \blacksquare

Remark 10.9. The upper bound from Theorem 10.8 is tight up to a constant factor.

To see this, notice that $\text{sd}(G \cup N_k) \geq \max\{\text{sd}(G), k+1\}$, so if $\text{sd}(G) \geq k+1$, then

$$5 \text{sd}(G \cup N_k) \geq 5 \text{sd}(G) \geq \max\{k, 4 \text{sd}(G)\} + k - 5,$$

and if $\text{sd}(G) \leq k$, then

$$5 \text{sd}(G \cup N_k) \geq 5k + 5 \geq \max\{4k, 4 \text{sd}(G)\} + k + 5 \geq \max\{k, 4 \text{sd}(G)\} + k - 5,$$

so the upper bound is within a factor of 5 of the true sum-diameter value.

10.3. Graph join. Let $G_1 + G_2$ denote the join of graphs G_1 and G_2 , which is the disjoint union $G_1 \cup G_2$ together with all the edges joining V_1 and V_2 , i.e., edges where one vertex is from the first vertex set and the other from the second.

Before we address the graph join, however, we first address adding a vertex with arbitrary edges incident to it.

Theorem 10.10. *Let G be a graph with no isolated vertices, and let G' be a graph obtained by adding a vertex to G along with any desired edges incident to this new vertex. Then*

$$\text{sd}(G') \leq 4 \text{sd}(G) - 1.$$

Proof. Let L be an optimal labeling that induces G along with some isolated vertices. Lemma 10.1 implies that $\min L \leq \text{sd}(G) - 1$. We use the translation construction in Lemma 10.4 with $x = \text{sd}(G) - \min L$ to yield L' , which induces G . The vertex labels of L' are within $[\text{sd}(G), 2 \text{sd}(G) - 1]$ as the vertex labels of L are within $[\min L, \min L + \text{sd}(G) - 1]$, and the edge labels of L are within $[2 \min L + 1, \min L + \text{sd}(G)]$, so the edge labels of L' are within $[2 \text{sd}(G) + 1, 3 \text{sd}(G) - \min L]$.

Now multiply all labels of L' by 2 to yield L'' , which still induces G . Thus the vertex labels are within $[2 \text{sd}(G), 4 \text{sd}(G) - 2]$ and the edge labels are within $[4 \text{sd}(G) + 2, 6 \text{sd}(G) - 2]$. Now we add our new vertex with label $b = 2 \text{sd}(G) + 1$. For every vertex label $a_i \in L''$ that our new vertex is adjacent to in G' , we add an edge label $b + a_i$, so that our new vertex is adjacent to the desired vertices in G . As all the labels of L'' are even and the new labels are all odd, these new labels do not create new edges between any pair of labels in L'' . As all edge labels are distinct from the vertex labels in L'' , no edge label of L'' is adjacent to b . Now it remains to show that all the new edge labels $b + a_i$ are isolated. Clearly b cannot be adjacent to such an edge label, as $b + b + a_i \geq 6 \text{sd}(G) + 2$, which is larger than any label. And any label $\ell \in L''$ cannot be adjacent to $b + a_i$, as this would require $\ell + b + a_i = b + a_j$, which implies $\ell = a_j - a_i \leq 2 \text{sd}(G) - 2$, but $\ell \geq \min L'' = 2 \text{sd}(G)$, so no such ℓ exists. Finally, $b + a_i$ and $b + a_j$ cannot be adjacent, as their sum is larger than any label.

This labeling induces G' , so we find $\text{sd}(G') \leq (b + 4 \text{sd}(G) - 2) - 2 \text{sd}(G) = 4 \text{sd}(G) - 1$. ■

Remark 10.11. In particular, having our new vertex be adjacent to all original vertices yields $G' = G + K_1$, and thus $\text{sd}(G + K_1) \leq 4 \text{sd}(G) - 1$. The graph $G + K_1$ is obtained from G by adding a vertex that is connected to all vertices in G , which visually adds a “cone” over G .

Repeatedly joining K_1 to a graph n times, which is equivalent to $G + K_n$, has been called the n th cone over G , and its chip-firing dynamics have been studied by Brown, Morrow, and Zureick-Brown [2] and then by Goel and Perkinson [8].

In the other extreme case, if we do not wish for this new vertex in G' to have any edges incident to it, we can use Theorem 10.8 instead for a better bound, namely $\text{sd}(G \cup K_1) \leq 4 \text{sd}(G) - 4$.

Theorem 10.6 had four intervals containing labels, which in increasing order were the vertex labels for G_1 , the edge labels for G_1 , the vertex labels for G_2 , and the edge labels for G_2 . Similarly, Theorem 10.10 also uses four intervals in its translation-based argument, though these intervals were slightly different as they were able to overlap by having different parities: the vertex labels for G , the edge labels for G , the vertex label for K_1 , and the edge labels for the join. We could have instead made the vertex label for the additional vertex sufficiently large, and then the edge labels for the join above that, similar to the construction in Theorem 10.6, though this would have yielded a worse bound. It stands to reason that the join between two arbitrary graphs can be constructed using five intervals containing labels, in the following increasing order: the vertex labels for G_1 , the edge labels for G_1 , the vertex labels for G_2 , the join between G_1 and G_2 , and the edge labels for G_2 . See Fig. 3 for a visual schematic of this construction. Using this concept, the following result provides an upper bound on $\text{sd}(G_1 + G_2)$.

Theorem 10.12. *Suppose G_1 and G_2 are two graphs with no isolated vertices, where without loss of generality $\text{sd}(G_1) \leq \text{sd}(G_2)$. Then*

$$\text{sd}(G_1 + G_2) \leq 8 \text{sd}(G_2) + 11 \text{sd}(G_1) - 5.$$

Proof. We use the same notation as in Theorem 10.6. We apply the translation construction in Lemma 10.4 with $x = \text{sd}(G_1) + \text{sd}(G_2) - \min(L_1)$ to yield a labeling L'_1 that induces G_1 . Let the set of vertex labels of L'_1 be V_1 , and let the set of edge labels of L'_1 be E_1 . Similar reasoning as before yields

$$V_1 \subseteq [\text{sd}(G_1) + \text{sd}(G_2), 2 \text{sd}(G_1) + \text{sd}(G_2) - 1]$$

and

$$E_1 \subseteq [2 \text{sd}(G_1) + 2 \text{sd}(G_2) + 1, 3 \text{sd}(G_1) + 2 \text{sd}(G_2) - 1].$$

From our previous argument in Theorem 10.6, we needed $\min L'_2 \geq 2 \max L'_1$ to ensure the addition of L'_2 would not induce additional edges between labels in L'_1 . Thus we apply the translation construction in Lemma 10.4 using $x = 6 \text{sd}(G_1) + 4 \text{sd}(G_2) - 2 - \min L_2$, to get a labeling L'_2 that in isolation induces G_2 . Similar to V_1 and E_1 , define V_2 and E_2 . We find

$$V_2 \subseteq [6 \text{sd}(G_1) + 4 \text{sd}(G_2) - 2, 6 \text{sd}(G_1) + 5 \text{sd}(G_2) - 3]$$

and

$$E_2 \subseteq [12 \text{sd}(G_1) + 8 \text{sd}(G_2) - 3, 12 \text{sd}(G_1) + 9 \text{sd}(G_2) - 5].$$

By the same reasoning as in Theorem 10.6, we find this labeling $L'_1 \cup L'_2$ induces $G_1 \cup G_2$.

We now add in all the edges between a vertex of G_1 and a vertex in G_2 , i.e., all $a_i + b_j$ where $a_i \in V_1$ and $b_j \in V_2$. Let the set of these labels be denoted E_{12} . It suffices to simply add the entire interval

$$[\min V_1 + \min V_2, \max V_1 + \max V_2] = [7 \text{sd}(G_1) + 5 \text{sd}(G_2) - 2, 8 \text{sd}(G_1) + 6 \text{sd}(G_2) - 4] \supseteq E_{12}.$$

We find that these sets of labels, in increasing order, are V_1, E_1, V_2, E_{12} , and E_2 .

We now confirm this does not add any unwanted edges, i.e., edges not between V_1 and V_2 . Suppose E_{12} caused an additional edge not incident to a label in E_{12} . As $\min E_{12} \geq 2 \max E_1$, the two labels cannot both be from $V_1 \cup E_1 = L'_1$. Thus at least one of the labels must be from V_2 . We easily see that the labels cannot both be from V_2 as $2 \min V_2 + 1 > \max E_{12}$, and any edge between V_1 and V_2 was already wanted, so it remains to check sums between E_1 and V_2 . But

$$\min E_1 + \min V_2 \geq 8 \text{sd}(G_1) + 6 \text{sd}(G_2) - 1 > 8 \text{sd}(G_1) + 6 \text{sd}(G_2) - 4 \geq \max E_{12},$$

so no such unwanted edges are induced. Finally, suppose E_{12} caused an additional edge incident to a label in E_{12} . The labels cannot both be from E_{12} as $2 \min E_{12} + 1 > \max E_2$. If the sum of the labels of this edge was in E_{12} , as the range of the interval containing E_{12} is $\text{sd}(G_1) + \text{sd}(G_2) - 2$, the other label incident to this edge must have value at most $\text{sd}(G_1) + \text{sd}(G_2) - 2 < \min V_1$, but no such label exists. Otherwise, the sum of the labels of this edge must be in E_2 , but the minimum distance between an element of E_2 and an element of E_{12} is at least $4 \text{sd}(G_1) + 2 \text{sd}(G_2) + 1$, so the label must be at least this value, which excludes V_1 and E_1 from consideration. The only remaining possibility is a label in V_2 plus a label in E_{12} equals a label in E_2 . But

$$\min V_2 + \min E_{12} \geq 13 \text{sd}(G_1) + 9 \text{sd}(G_2) - 4 > 12 \text{sd}(G_1) + 9 \text{sd}(G_2) - 5 \geq \max E_2,$$

so this is not possible.

Hence, the addition of E_{12} only induces edges between V_1 and V_2 , and it induces all such edges, as desired. Our labeling L thus induces $G_1 + G_2$, so

$$\text{sd}(G_1 + G_2) \leq \text{range}(L) \leq 11 \text{sd}(G_1) + 8 \text{sd}(G_2) - 5,$$

proving the result. ■

See Fig. 3 for a schematic diagram of the construction used in Theorem 10.12.

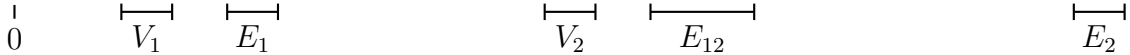


FIGURE 3. Schematic diagram of the Theorem 10.12 construction.

Remark 10.13. The upper bound from Theorem 10.12 can be tight up to a constant factor.

To see this, consider the infinite family of graphs $K_n + K_m = K_{n+m}$ for $n, m \geq 2$. From Theorem 8.4 we know $\text{sd}(K_n + K_m) = 4(n + m) - 6 = \text{sd}(K_n) + \text{sd}(K_m) + 6$. Thus for this family of graphs, the upper bound is within a factor of $\frac{19}{2}$ of the true sum-diameter value.

11. SUM-DIAMETER UNDER VERTEX AND EDGE OPERATIONS

In Section 10 we looked at the sum-diameter under various binary graph operations, including the disjoint union and graph join. In this section we study the sum-diameter under removing or adding a vertex or edge, as well as contracting an edge.

In Theorem 10.8 and Theorem 10.10 we already bounded the sum-diameter under adding a vertex with any arbitrary set of incident edges. We now study the reverse direction, removing a vertex v along with its incident edges from G , which we denote $G - v$.

Proposition 11.1. *Let G be a graph with no isolated vertices, and let v be a vertex of G . Then*

$$\text{sd}(G - v) \leq 2 \text{sd}(G) - 2.$$

Proof. From Lemma 10.5, we find that the optimal range of a labeling of G for which no label is simultaneously both a vertex label and an edge label is at most $2 \text{sd}(G) - 2$. For such a labeling, removing the vertex label associated with v thus removes v along with its incident edges from G , but as this label is not an edge label, does not change the induced sum graph otherwise. Hence, a labeling L with $\text{range}(L) \leq 2 \text{sd}(G) - 2$ exists which induces $G - v$, so $\text{sd}(G - v) \leq 2 \text{sd}(G) - 2$, as desired. ■

In fact, by using the same argument but removing multiple vertices, we have the following result on induced subgraphs of G . Recall that for a subset $U \subseteq V$ of the vertex set V of a graph G , the induced subgraph $G[U]$ is the subgraph of G consisting of U and all of the edges connecting pairs of vertices in U .

Proposition 11.2. *Let G be a graph with no isolated vertices, and let $U \subseteq V$ be a subset of the vertex set V of G . Then*

$$\text{sd}(G[U]) \leq 2 \text{sd}(G) - 2.$$

We present the following stronger statement as an open question.

Question 11.3. *For any induced subgraph $G[U]$ of G , is $\text{sd}(G[U]) \leq \text{sd}(G)$?*

Intuitively, the answer to this question seems to be yes: deleting vertices should make the graph simpler, so a labeling with smaller range would be expected. However, difficulty arises due to the possibility that some of the deleted vertex labels could simultaneously be edge labels, so that removing them would also remove an edge of the induced subgraph. We observe that Question 11.3 holds for complete graphs, and would hold for cycles assuming cycles $\text{sd}(C_n) = 2n - 1$, i.e., being sharp on the upper bound of Proposition 9.1, due to the upper bound on $\text{sd}(P_n)$ from Proposition 9.3.

Now we look at deleting or contracting an edge. For some edge $e = (u, v)$ in G , let $G \setminus e$ denote edge deletion, i.e., the graph G with e removed, and let G/e denote edge contraction, the graph obtained from G by removing e and then identifying u and v together.

Proposition 11.4. *Suppose G is a graph with no isolated vertices, and let $e = (u, v)$ be an edge of G . Then*

$$\text{sd}(G \setminus e) \leq 4 \text{sd}(G) - 1$$

and

$$\text{sd}(G/e) \leq 4 \text{sd}(G) - 1.$$

Proof. We first address the $\text{sd}(G \setminus e)$ bound. Intuitively, our approach will be remove v and then re-insert it with e missing. Suppose u_1, \dots, u_k are the vertices other than u to which v is adjacent, and let their corresponding vertex labels be a_1, \dots, a_k . We start with the construction as in Theorem 10.10, where we add a new vertex v' with label $b = 2 \text{sd}(G) + 1$ that is adjacent to vertices u_1, \dots, u_k by adding edge labels $b + a_1, \dots, b + a_k$. This gives a new labeling that has range at most $4 \text{sd}(G) - 1$. This construction initially translated the labels so that the vertex labels and edge labels are separated, and thus by the same reasoning as Proposition 11.1, removing the label associated with vertex v simply removes v from the induced sum graph, as this label is not an edge label so it does not remove any edges not incident to v . Removing this label cannot increase the range, and we find the net effect on the induced sum graph is that we replaced v with v' , where v' is adjacent to the same vertices except u , so our induced sum graph is $G \setminus e$, and thus $\text{sd}(G \setminus e) \leq 4 \text{sd}(G) - 1$.

For the $\text{sd}(G/e)$ bound, the proof is essentially identical: we remove both vertices u and v , replacing them by a vertex with the desired edges resulting from the edge contraction. ■

Similarly, we look at adding an edge. For two vertices u, v in G that are not adjacent, the graph obtained from G by adding edge $e = (u, v)$ will be denoted $G + e$.

Proposition 11.5. *Suppose G is a graph with no isolated vertices, and let $e = (u, v)$ be an edge between two vertices of G that is not present in G . Then*

$$\text{sd}(G + e) \leq 4 \text{sd}(G) - 1.$$

Proof. The proof is essentially the same as that of Proposition 11.4, where we instead reinsert v with the extra edge e rather than deleting it. ■

12. THE SUM-DIAMETER OF HYPERGRAPHS

In this section we generalize the sum-diameter to be defined for k -uniform hypergraphs and study some of its basic properties. Recall that a hypergraph is a generalization of a graph where edges can be incident to an arbitrary number of vertices, and a k -uniform hypergraph is a hypergraph where all edges are incident to k (distinct) vertices. When $k = 2$, we recover the definition of a graph, so we will study k -uniform hypergraphs for $k > 2$. As loops, i.e., edges that are incident to only one vertex, cannot occur in such a graph, a simple k -uniform hypergraph is simply a k -uniform hypergraph where no edges are repeated.

We first generalize the notion of a sum graph to a k -sum hypergraph.

Definition 12.1. A simple k -uniform hypergraph G is called a *k -sum hypergraph* if there is a bijection ℓ from the vertex set V to a set of positive integers $L \subset \mathbb{Z}_+$ such that edge $(v_1, \dots, v_k) \in E$ exists if and only if $\ell(v_1) + \dots + \ell(v_k) \in L$. We call L a set of labels for the k -sum hypergraph G . We will often not distinguish between the vertices and their respective labels.

Similarly, a simple k -uniform hypergraph G is called an *integral k -sum hypergraph* if such a bijection exists to a set of integers $L \subset \mathbb{Z}$.

Conversely, any set of positive integers L induces a k -sum hypergraph with vertex set $V = L$, and any set of integers L induces an integral k -sum hypergraph. As before, the vertex with maximum label in a k -sum hypergraph must be isolated, so any hypergraph without isolated vertices cannot be a k -sum hypergraph. This leads to the following generalization of the sum number of a graph G .

Definition 12.2. The *sum number* of a k -uniform hypergraph G , denoted $\sigma(G)$, is the minimum number of isolated vertices that must be added to G in order to yield a k -sum hypergraph.

Similarly, the *integral sum number* of a k -uniform hypergraph G , denoted $\zeta(G)$, is the minimum number of isolated vertices that must be added to G in order to yield an integral k -sum hypergraph.

Finally, we generalize the sum-diameter of a graph G .

Definition 12.3. The *sum-diameter* of a k -uniform hypergraph G , denoted $\text{sd}(G)$, is the minimum possible value of $\text{range}(L)$ for a set L of positive integer labels, such that the induced k -sum hypergraph of L consists of the disjoint union of G with a nonnegative number of isolated vertices, namely at least $\sigma(G)$ additional isolated vertices.

We similarly define the *integral sum-diameter* of a k -uniform hypergraph G , denoted $\text{isd}(G)$.

As before, it is clear that $\zeta(G) \leq \sigma(G)$ for all k -uniform hypergraphs G , and thus we have the following proposition.

Proposition 12.4. *For all k -uniform hypergraphs G , we have $\text{isd}(G) \leq \text{sd}(G)$.*

We now provide a lower bound on $\text{sd}(G)$ for k -uniform hypergraphs G .

Theorem 12.5. *For k -uniform hypergraphs G of order n without any isolated vertices, we have*

$$\text{sd}(G) \geq n + \frac{k(k-1)}{2} - 1.$$

Proof. Consider an arbitrary labeling L that induces G along with some isolated vertices and achieves $\text{range}(L) = \text{sd}(G)$. Then let $S \subset L$ be the set of vertex labels of L , i.e., the set of labels that correspond to vertices of G in the induced k -sum hypergraph. Sort

$S = \{a_1, \dots, a_n\}$ in increasing order $a_1 < \dots < a_n$. Notice that $a_1 = \min L$ as any labels smaller than a_1 could be removed while still inducing G , and this would decrease $\text{range}(L)$, contradicting the assumption that $\text{range}(L) = \text{sd}(G)$ is minimized. As no vertices of G are isolated, a_n must have an edge incident to it, and the existence of this edge implies an edge label of value at least

$$a_n + a_1 + \dots + a_{k-1} \geq ka_1 + \frac{(k-2)(k-1)}{2} + n - 1,$$

where this inequality uses the observation that $a_i \geq a_1 + (i-1)$ for all i . Hence,

$$\text{range}(L) \geq (k-1)a_1 + \frac{(k-2)(k-1)}{2} + n - 1 \geq n + \frac{k(k-1)}{2} - 1,$$

as desired. ■

Similar to Theorem 7.11, we provide an upper bound on $\text{sd}(G)$ for k -uniform hypergraphs G using the analogous generalization of Sidon sets to k -Sidon sets. However, first we introduce the necessary definitions for k -Sidon sets. We use the notation of O'Bryant [13], who provides a comprehensive survey of Sidon sets.

Definition 12.6. A set of integers \mathcal{A} is a B_k set if the coefficients of $(\sum_{a \in \mathcal{A}} z^a)^k$ are bounded by $k!$.

Notice that a B_2 set is equivalent to a Sidon set: if $a + b \neq c + d$ when $\{a, b\} \neq \{c, d\}$, then each coefficient is at most 2, as we can have $a + b$ and $b + a$ for a given sum. So a B_k set is a generalization of a Sidon set, i.e., a k -Sidon set as it is otherwise referred to.

Definition 12.7. Let $R_k(k!, n)$ denote the largest cardinality of a B_k set contained in $[1, n]$. Then $\sigma_k(k!)$ is defined by

$$\sigma_k(k!) = \lim_{n \rightarrow \infty} \frac{R_k(k!, n)}{\sqrt[k]{n}}.$$

The construction of Bose and Chowla [1] shows that $\sigma_k \geq 1$, so conversely there exists a B_k set of cardinality n contained in $[1, f(n)]$ where $f(n) = O(n^k)$.

Theorem 12.8. For k -uniform hypergraphs G of order n , we have

$$\text{sd}(G) = O(k^3 n^k).$$

Proof. We provide a general construction for a set of labels L that induces $G = (V, E)$ along with $|E|$ isolated vertices in a similar manner as Theorem 7.11. We use the construction of a B_k set of cardinality n contained in $[1, O(n^k)]$, and enumerate the elements of this set s_1 through s_n in increasing order. Clearly $S = \{k^2 s_i + 1 \mid 1 \leq i \leq n\}$ is also a B_k set, so we label the vertices of G using S . For each edge $(v_{i_1}, \dots, v_{i_k}) \in E$, where each v_{i_j} is labeled with $k^2 s_{i_j} + 1$, add the label $k^2(s_{i_1} + \dots + s_{i_k}) + k$ to L . We claim L , which has size $|L| = |V| + |E|$, induces G along with $|E|$ isolated vertices.

The reasoning is essentially the same as Theorem 7.11. Our vertex labels are all congruent to 1 mod k^2 , and the edge labels are all congruent to k mod k^2 . By simply considering their sums modulo k^2 , the only edges that L can induce are between k vertex labels, and thus it suffices to show that L induces an edge between k distinct vertex labels if and only if these k vertices form an edge in G . By construction, if k vertices form an edge in G , then these k vertex labels form an edge in the induced k -sum hypergraph. For the other direction, suppose L induces an edge between k distinct vertex labels. The sum of these k vertex labels is thus an edge label, and was constructed for some edge $e \in E$. Noting that e is a set of k elements, and as all $k!$ orderings of these k elements yield a sum that equals this edge label, by the definition of a B_k set we know no other sums can equal the value of this edge label, so e must correspond to our k vertex labels. Essentially, the B_k set condition ensures that no two sums of k distinct vertex labels are the same, so adding the necessary edge label for a given edge does not induce other edges.

Thus L correctly induces G along with $|E|$ isolated vertices. We observe that $\max L = O(k^3 n^k)$ as each edge label is the sum of k vertex labels, each of which are at most $O(k^2 n^k)$. Hence, $\text{sd}(G) \leq \text{range}(L) \leq \max L = O(k^3 n^k)$. ■

13. CONCLUSION AND OPEN QUESTIONS

There are many avenues for further research regarding sum-diameter. One could determine or bound the sum-diameter or integral sum-diameter for other special families of graphs. In particular, the sum-diameter for path graphs has been bounded to be either $2n - 3$ and $2n - 2$, and supported by computer data we conjecture it is the latter for all $n \geq 7$, as stated in Conjecture 9.5. The spum of path graphs is similarly bounded within a constant number of options, and a computer search supports our conjecture, Conjecture 3.4, that the current upper bound is tight for $\text{spum}(P_n)$.

In Question 11.3, we also leave as an open question whether the sum-diameter is monotonic with respect to taking induced subgraphs.

While we naturally introduced the integral sum-diameter in addition to the sum-diameter, many of our bounding techniques for sum-diameter cannot immediately generalize to integral sum-diameter. Thus, the basic properties of the integral sum-diameter are still open to be studied.

Lastly, we generalized and bounded the sum-diameter of k -uniform hypergraphs. The generalization of a Sidon set, or a B_2 set, to a B_k set allows us to upper bound the sum-diameter, but requires the k -uniform assumption. It is thus an open question as to how the study of sum-diameter can be extended to hypergraphs that are not k -uniform.

ACKNOWLEDGEMENTS

We sincerely thank Amanda Burcroff for her input throughout the research process, especially for her insights regarding Sidon sets. We would also like to thank Milan Haiman and Maya Sankar for helpful ideas regarding construction techniques for the disjoint union

and graph join bounds. We also thank Ashwin Sah and Michael Ren for helpful input. We thank Mitchell Lee for his editing feedback. We would like to thank Prof. Joe Gallian for his editing feedback and operation of the Duluth REU program. This research was conducted at the University of Minnesota Duluth Mathematics REU and was supported, in part, by NSF-DMS Grant 1949884 and NSA Grant H98230-20-1-0009. Additional support was provided by the CYAN Mathematics Undergraduate Activities Fund.

REFERENCES

- [1] Raj C. Bose and Sarvadaman Chowla. Theorems in the additive theory of numbers. *Commentarii Mathematici Helvetici*, 37(1):141–147, 1962.
- [2] Morgan V. Brown, Jackson S. Morrow, and David Zureick-Brown. Chip-firing groups of iterated cones. *Linear Algebra and its Applications*, 556:46–54, 2018.
- [3] Zhibo Chen. Harary’s conjectures on integral sum graphs. *Discrete Mathematics*, 160(1–3):241–244, 1996.
- [4] John Derbyshire. *Prime obsession: Bernhard Riemann and the greatest unsolved problem in mathematics*. Joseph Henry Press, 2003.
- [5] Edgar F. Elizeche and Amitabha Tripathi. A characterization of the sum and integral sum labellings of some classes of graphs. *Integers: Electronic Journal of Combinatorial Number Theory*, 20:A33, 2020.
- [6] Paul Erdős and Pál Turán. On a problem of Sidon in additive number theory, and on some related problems. *Journal of the London Mathematical Society*, 1(4):212–215, 1941.
- [7] Joseph A. Gallian. A dynamic survey of graph labeling. *Electronic Journal of Combinatorics*, DS6, 2020.
- [8] Gopal Goel and David Perkinson. Critical groups of iterated cones. *Linear Algebra and its Applications*, 567:138–142, 2019.
- [9] James Goodell, Andrew Beveridge, Maura Gallagher, Dee Goodwin, Jenn Gyori, and Anne Joseph. Sum graphs. 1990, unpublished.
- [10] Frank Harary. Sum graphs and difference graphs. *Congressus Numerantium*, 72:101–108, 1990.
- [11] Frank Harary. Sum graphs over all the integers. *Discrete Mathematics*, 124(1–3):99–105, 1994.
- [12] Leonid S. Melnikov and Artem V. Pyatkin. Regular integral sum graphs. *Discrete Mathematics*, 252(1–3):237–245, 2002.
- [13] Kevin O’Bryant. A complete annotated bibliography of work related to Sidon sequences. *Electronic Journal of Combinatorics*, DS11, 2004.
- [14] Ahmad Sharary. Integral sum graphs from complete graphs, cycles and wheels. *Arab Gulf Journal of Scientific Research*, 14(1):1–14, 1996.
- [15] James Singer. A theorem in finite projective geometry and some applications to number theory. *Transactions of the American Mathematical Society*, 43(3):377–385, 1938.
- [16] Sahil Singla, Apurv Tiwari, and Amitabha Tripathi. Some results on the spum and the integral spum of graphs. *Discrete Mathematics*, 344(5):112311, 2021.
- [17] Baogen Xu. On integral sum graphs. *Discrete Mathematics*, 194(1–3):285–294, 1999.

MASSACHUSETTS INSTITUTE OF TECHNOLOGY, 77 MASSACHUSETTS AVENUE, CAMBRIDGE, MA 02139, USA

Email address: rupertli@mit.edu