Neutron spectroscopy with N₂-filled high-pressure large-volume spherical proportional counters

I Giomataris², S Green¹, I. Katsioulas¹, P Knights¹, I Manthos¹, J Matthews¹, T Neep¹, K Nikolopoulos¹, T Papaevangelou², B Phoenix¹, J Sanders¹ and R Ward¹

¹ University of Birmingham, School of Physics and Astronomy, B15 2TT, Birmingham, UK
² CEA Saclay, Universite Paris-Saclay, IRFU, F-91191, Gif-sur-Yvette, France

E-mail: i.manthos@bham.ac.uk

Abstract. Precise in-situ measurements of the neutron flux in underground laboratories is crucial for direct dark matter searches, as neutron induced backgrounds can mimic the typical dark matter signal. The development of a novel neutron spectroscopy technique using Spherical Proportional Counters is investigated. The detector is operated with nitrogen and is sensitive to both fast and thermal neutrons through the ¹⁴N(n, α)¹¹B and ¹⁴N(n, p)¹⁴C reactions. This method holds potential to be a safe, inexpensive, effective, and reliable alternative to ³He-based detectors. Measurements of fast and thermal neutrons from an Am-Be source with a Spherical Proportional Counter operated at pressures up to 2 bar at Birmingham are discussed.

1. Introduction and detector concept

The concept of neutron spectroscopy dates back to neutron discovery in 1932. Despite several attempts towards an efficient neutron spectroscopy system, such measurements remain cumbersome and detailed neutron spectra are sparse both in scientific laboratories and industrial sites. The most widely used approach to-date relies on ³He-based detectors, which are particularly expensive given the scarcity of ³He. Neutron spectroscopy using Spherical Proportional Counter (SPC) [3], filled with a nitrogen-based mixture, may provide a viable alternative. The detection principle [1], exploits the following reactions:

$${}^{14}N + n \rightarrow {}^{14}C + p + 625 \,\mathrm{keV},$$

$${}^{14}N + n \rightarrow {}^{11}B + \alpha - 159 \,\mathrm{keV}$$

It exhibits all major advantages of ³He-based detection at a small fraction of the cost.

The SPC is a gaseous detector with a spherical geometry. The vessel is grounded and serves as the cathode. A sensor is placed at the centre of the vessel, which comprises one or more anodes. Through the anodes of the sensor, the high voltage is applied and the signal is read-out. The sensor is supported by a grounded metallic rod, as shown in Fig. 1(a).

The SPC exhibits low electronic noise even for large volumes. In the ideal case of a single anode floating at the detector centre, the capacitance is practically independent of the size:

$$C = 4\pi\epsilon\epsilon_0 \frac{r_c r_\alpha}{r_c - r_\alpha} \approx 4\pi\epsilon\epsilon_0 r_\alpha \tag{1}$$

where r_c and r_a are the cathode and anode radius, respectively. The radial electric field magnitude is:

$$E(r) \approx \frac{V_0}{r^2} r_a \tag{2}$$

where V_0 is the bias of the central anode. The electric field magnitude scales as $1/r^2$ with the distance r from the centre, separating the volume to a drift and an amplification region. For large detectors or detectors operating at high pressure, the small ratio of the electric field to the gas pressure increases the probability for electron attachment and recombination. A solution to this problem is the use of a multi-anode structure, called ACHINOS [2], which decouples drift and amplification fields. This advancement improves the field homogeneity in the detector volume, provides efficient charge collection with high gain and allows increased target masses. Such a sensor [4] is shown in Fig. 1(b).

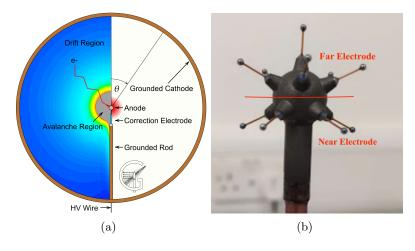


Figure 1. (a) A schematic of the Spherical Proportional Counter and its principle of operation. (b) A multi-anode read-out structure with 11-anodes.

2. Neutron measurements with SPC

The large SPC volume, the capability of operation at high pressure and the high interaction probability of neutrons with N_2 , approaching this of ³He as shown in Fig. 2(a), makes the detector efficient for both fast and thermal neutron detection. Examples of simulated [5] fast and thermal neutrons interactions in the SPC and the resulting pulses are shown in Fig. 2(b). Potential wall effect, due to reaction products reaching the detector walls, is suppressed thanks to the increased pressure.

A 30 cm diameter SPC equipped with an 11-anode ACHINOS sensor with 1 mm anode diameter was operated at the University of Birmingham (UoB) using N₂ at pressures up to 2 bar. The sensor was readout in two channels, as shown in Fig. 1(b): The 5 anodes closest to the supporting rod ("near" side), and the rest ("far" side). Neutrons are provided by an ²⁴¹Am⁹Be source (A = 2.6×10^6 Bq) placed inside the graphite stack shown in Fig. 3(a). Emitted neutrons thermalise through interactions with the graphite. The probability of a neutron to reach the detector is estimated with simulations to be 5.22×10^{-3} , while the energy distribution of the neutrons at the SPC is shown in Fig. 3(b).

3. Measurements results

In the following, SPC measurements of thermal and fast neutrons using N_2 at pressures up to 2 bar are presented. Pulse shape quality criteria, such as pulse rise and fall time, full-width at

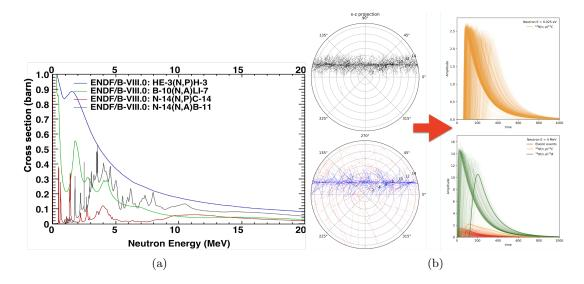


Figure 2. (a) Neutron absorption cross-section for different targets. (b) Simulated neutron events and the obtained pulses in the SPC for thermal (top) and fast neutrons (down).

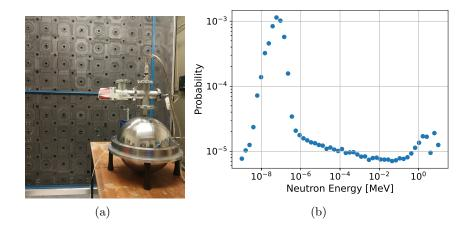


Figure 3. (a) The 30 cm in diameter SPC in front of the graphite stack. (b) Probability for an emitted neutron to reach the detector, as a function of its energy at the detector.

half-maximum (FWHM), and ratio of amplitude to FWHM, are applied. The pulse amplitude obtained for the thermal neutrons in the near channel at 1.5 bar with 4.5 kV anode voltage is presented in Fig. 4(a). The peak at 109 ADU corresponds to the recoil energy of 625 keV and exhibits a resolution of approximately 20%. The observed rate of 5 Hz corresponds in a detection efficiency of approximately 3.7×10^{-4} , in agreement with simulations. In Fig. 4(b), the amplitude distributions obtained for fast and thermal neutrons are compared. The α particles from the ²²²Rn decay chain are also observed. The ²²²Rn peak at 868 ADU confirms the thermal neutron peak position.

Detection of thermal neutrons at operating pressures of 2 bar is demonstrated in Fig. 5 at a rate of approximately 8 Hz. The pulse rise time versus amplitude clearly discriminates events originated from thermal neutrons as shown in Fig. 5(a), while in Fig. 5(b) the peak observed at 104 ADU is estimated with a resolution of approximately 26%.

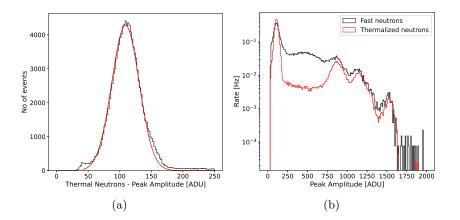


Figure 4. Data with N_2 at 1.5 bar and 4.5 kV anode voltage: (a) Thermal neutrons amplitude distribution; and (b) comparison of amplitude distribution for thermal and fast neutrons.

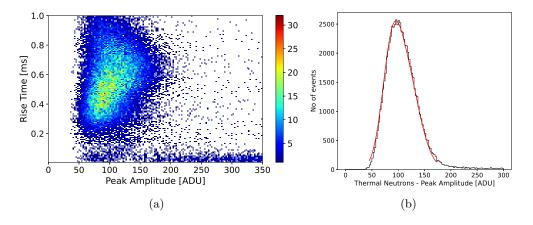


Figure 5. Data with N_2 at 2 bar and 4.95 kV anode voltage: (a) Rise time versus amplitude; and (b) Thermal neutrons amplitude distribution.

4. Conclusions

SPCs filled with N_2 is a promising alternative to ³He-based detectors. Fast and thermal neutron detection with a N_2 -filled SPC at high pressures of up to 2 bar is demonstrated for the first time. Further detailed studies are planned, including at the Boulby Underground Laboratory.

Acknowledgments

This research is supported by European Union's H2020 Research and Innovation Programme under Marie Skłodowska-Curie grants neutronSphere (845168) and DarkSphere (841261).

References

- E. Bougamont et al. Neutron spectroscopy with the Spherical Proportional Counter based on nitrogen gas. Nucl. Instrum. Meth. A, 847:10, 2017.
- [2] A. Giganon et al. A multiball read-out for the spherical proportional counter. JINST, 12:P12031, 2017.
- [3] I. Giomataris et al. A Novel large-volume Spherical Detector with Proportional Amplification read-out. JINST, 3:P09007, 2008.
- [4] I. Giomataris et al. A resistive ACHINOS multi-anode structure with DLC coating for spherical proportional counters. JINST, 15:11, 2020.
- [5] I. Katsioulas et al. Development of a simulation framework for spherical proportional counters. JINST, 15:C06013, 2020.