Connecting Spatially Coupled LDPC Code Chains for Bit-Interleaved Coded Modulation

Yihuan Liao, Min Qiu, and Jinhong Yuan

School of Electrical Engineering and Telecommunications, University of New South Wales, Sydney, NSW, Australia

Abstract—This paper investigates the design of spatially coupled low-density parity-check (SC-LDPC) codes constructed from connected-chain ensembles for bit-interleaved coded modulation (BICM) schemes. For short coupling lengths, connecting multiple SC-LDPC chains can improve decoding performance over singlechains and impose structured unequal error protection (UEP). A joint design of connected-chain ensembles and bit mapping to further exploit the UEP from codes and high-order modulations is proposed. Numerical results demonstrate the superiority of the proposed design over existing connected-chain ensembles and over single-chain ensembles with existing bit mapping design.

I. INTRODUCTION

S PATIALLY coupled low-density parity-check (SC-LDPC) codes have received a lot of attention in both academia and industry [1]–[7]. The idea of coupling a sequence of identical LDPC block code (LDPC-BC) graphs into a chain was first proposed in [1]. Additionally, by using iterative belief propagation (BP) decoding, the reliable information can propagate from the boundaries to the middle of the chain. Furthermore, the BP decoding threshold of SC-LDPC codes achieves the maximum a posteriori (MAP) threshold of the individual uncoupled codes. This is a phenomenon known as *threshold saturation* [2]–[5]. Threshold saturation requires the coupling lengths of SC-LDPC codes to be very large. Whereas, for small coupling length, there exists a noticeable gap between the BP decoding threshold and the MAP threshold [8].

Recently, connected-chain SC-LDPC codes were introduced by extending the spatial graph coupling phenomenon from coupling individual LDPC-BC graphs in a chain to more general coupled structures [8]–[10]. Specifically, several individual SC-LDPC code chains, referred to as the *single-chain ensembles*, are connected to form a *connected-chain ensemble*. These connected-chain SC-LDPC codes have a decoding performance improvement of about 0.4 dB over single-chain SC-LDPC codes for binary phase-shift keying (BPSK) modulation with the same codeword length and code rate [8]. Whereas, the authors in [11], [12] proposed a continuous transmission by connecting multiple chains in a layered format, where encoding, transmission, and decoding are performed in a continuous fashion.

In modern communication systems, coded modulation (CM) is indispensable for achieving high spectral efficiency. Bitinterleaved coded modulation (BICM), as a pragmatic ap-

proach in CM, has been extensively investigated for many wireless and optical communication systems [13]-[17]. It is well known that a properly designed bit mapping, determines the mapping of coded bits to bit-channels, provides nonnegligible performance improvement in high-order modulation schemes with unequal error protection (UEP) property. The bit mapping design for single-chain SC-LDPC coded BICM schemes has been investigated in [18] by using density evolution [19]. Furthermore, the authors in [20] design the bit mapping using the protograph-based extrinsic information transfer chart (PEXIT) [21]. However, when it comes to small coupling lengths, the performance of single-chain SC-LDPC coded BICM noticeably differs from the capacity limit. Connectedchain SC-LDPC codes perform better than their single-chain counterparts at small coupling lengths for BPSK modulation. However, the design of connected-chain SC-LDPC codes for high-order modulations has not been reported in the literature yet.

The design of connected-chain SC-LDPC codes requies determining the type and the number of single chains to be connected, the coupling length, the choice of connectpositions, and the structure of connection. Therefore, the bit mapping design needs to take into account all the these factors. This paper investigates the design of connectedchain ensembles and the bit mapping for BICM systems. Specifically, a new method is proposed to connect multiple single-chains, introducing UEP among VNs within each chainposition connected to other chains. We consider the mapping of coded bits to bit-channels in BICM using connected-chain SC-LDPC codes constructed from the proposed method. Then, we develop a differential evolution [22] based optimization algorithm to jointly optimize the connect-positions and the bit mapping to improve the decoding threshold computed via density evolution. Numerical results show that our jointly designed connected-chain SC-LDPC code and the bit mapper outperform the existing connected-chain SC-LDPC codes from [8]–[12] with the bit mapper design in [18], [20].

II. SYSTEM MODEL

In this paper, we consider SC-LDPC coded BICM schemes over an additive white Gaussian noise (AWGN) channel. The block diagram of an SC-LDPC coded BICM system is shown in Fig. 1. We consider the AWGN channel y = x + z, where $x \in \chi$ is the channel input from a constellation χ and $z \sim C\mathcal{N}(0, 1)$. Each symbol in a constellation χ is mapped to a

The work was partially supported by the Australian Research Council (ARC) Discovery Projects under Grant DP190101363 and by the ARC Linkage Project under Grant LP170101196.

unique binary string of length $m = \log_2 |\chi|$. These *m* bits are transmitted in *m* parallel bit-channels with capacity $C_i, i \in \{0, 1, \dots, m-1\}$.

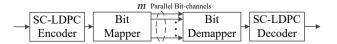


Fig. 1. Block diagram of SC-LDPC coded BICM system.

The capacity of bit-channels under the AWGN channel are converted to the corresponding parallel binary erasure channels (BECs) with equivalent channel quality. Use $\epsilon_i = 1 - C_i$, to denote the erasure probability of the *i*-th BEC. And the overall quality of these *m* parallel bit-channels is

$$\bar{\epsilon} = \frac{\sum_{i=0}^{m-1} \epsilon_i}{m}, \quad i \in \{0, \cdots, m-1\}.$$
 (1)

In Fig. 2, we show the correspondence between $\bar{\epsilon}$ and ϵ_i , for a 16-ary quadrature amplitude modulation (QAM). We emphasize that density evolution under the equivalent parallel BECs is effective in estimating the decoding threshold for BICM under AWGN channels. The mutual information of the channel dominates the decoding threshold for BICM schemes [15]. Compared to the model which considers parallel binary input AWGN channels, e.g., [16], the complexity of the decoding threshold analysis using density evolution is greatly simplified for considering their corresponding BECs [18].

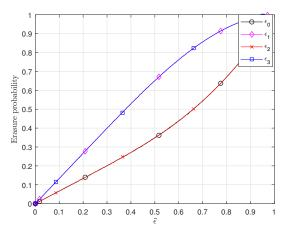


Fig. 2. Equivalent parallel BECs for uniform Gray labeled 16-QAM BICM.

III. BACKGROUND ON SC-LDPC CODES

This section describes SC-LDPC code ensembles in terms of their protograph representations [23]. A protograph is a small bipartite graph, where each node and edge in a protograph represents a set of nodes and edges, with possible edge permutations, in its equivalent Tanner graph. Furthermore, an SC-LDPC code is obtained by lifting an SC-LDPC protograph. In particular, both the single-chain ensembles and the existing connected-chain ensembles are reviewed.

A. Single-chain Ensemble

We denote a single-chain SC-LDPC protograph ensemble by C(J, K, L, w). Here, J and K represent the variable node (VN)

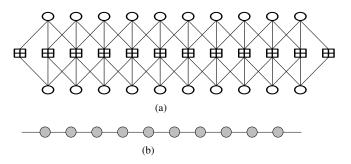


Fig. 3. (a) Protograph representation for ensemble C(3, 6, 10, 2), (b) A simplified representation for ensemble C(3, 6, 10, 2).

degree and the check node (CN) degree for the underlying regular LDPC-BC protograph, respectively. The underlying regular LDPC-BC protograph contains b_c CNs and b_v VNs. Furthermore, L and w stand for the coupling length and the coupling width, distinctively. An example of ensemble C(3, 6, 10, 2) is shown in Fig. 3(a), where we use circles and boxes to represent VNs and CNs, respectively. Note that the CNs at the start and the end of the chain are only connected to either 2 or 4 VNs. The code rate R of ensemble C(J, K, L, w)is given by [6]

$$R = 1 - \left(\frac{(L+w)b_c}{Lb_v}\right).$$
(2)

Fig. 3(b) is a simplified illustration of the protograph in Fig. 3(a) where each node illustrates a segment consisting of a CN and two VNs. Furthermore, the CNs with degree two at the termination ends are omitted in the simplified representation, leaving the boundary chain-positions with an open-end edge.

B. Connected-chain Ensembles

In the following, two C(J, K, L, w) chains are connected to form a connected-chain ensemble whose code rate is the same as that of ensemble C(J, K, L, w) as given in Eq. (2).

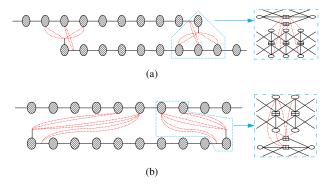


Fig. 4. (a) Protograph representation for $\mathcal{L}_1(3, 6, 10, 2)$ following [8]–[10], (b) Protograph representation for $\mathcal{L}_2(3, 6, 10, 2)$ following [11], [12].

Targeting at improving rate/threshold trade-offs over singlechain ensembles, the authors in [8]–[10] proposed a loop connection method by connecting two single-chain ensembles. For example, connecting two C(3, 6, 10, 2) ensembles via the loop connection, denoted by $\mathcal{L}_1(3, 6, 10, 2)$, is shown in Fig. 4(a). The loop connection effectively makes the connect-positions exhibit a similar effect as the termination ends. Therefore, the loop connection propagates the reliable information generated from both the two termination ends and the two segments of connect-positions along the two chains, as illustrated in [8]–[10]. Hence, $\mathcal{L}_1(3, 6, 10, 2)$ ensemble improves the decoding threshold performance over $\mathcal{C}(3, 6, 10, 2)$ ensembles as reported in Fig. 4 of [8].

Another existing connection method called the continuouschain connection was introduced in [11], [12]. Specifically, a single-chain ensemble C(3, 6, 10, 2) by connecting its two termination ends to the 5-8 th VNs in another chain is shown in Fig. 4(b). We denote this connected-chain ensemble by $\mathcal{L}_2(3, 6, 10, 2)$. In this case, the VNs at the connect-positions in one of the two chains have degrees of 3, 4, and 5, while the degree for all VNs on the other chain remains 3. Therefore, one chain is more reliable than the other, which creates UEP between these two chains. Furthermore, using this type of connections, a continuous transmission scheme is proposed to enforce a dependence between consecutive independent codewords, which improves the finite length performance.

In both the loop connection and the continuous-chain connection, a termination end in a chain is connected to several consecutive positions in another chain. Furthermore, the degree of VNs within a chain-position is uniform. However, the performance of connected-chain SC-LDPC can be affected by several factors, such as the choice of chains to be connected, the connect-positions, and the connect structures. Therefore, it is necessary to jointly design the connect-position and the bit mapping for connected-chain SC-LDPC coded BICM.

IV. JOINT DESIGN OF BIT MAPPING AND CONNECT-POSITION

In this section, to address the UEP of the investigated connected-chain SC-LDPC coded BICM, we analyze the decoding threshold by using density evolution [19] over the equivalent parallel BECs. The erasure probability of each VN is associated with the bit mapping. Then, we propose an optimization algorithm, using differential evolution, to jointly design connected-chain SC-LDPC ensembles and the bit mappers that results in a good decoding threshold.

A. Density Evolution and Bit Mapping

Although single-chain SC-LDPC code has a regular VN degree, it is possible for connected-chain SC-LDPC to have an irregular VN degree. Therefore, design bit mapping that only consider regular VN degree for each chain-position as in [18] is no longer sufficient for connected-chain SC-LDPC. Different from [18], this paper follows the bit mapper defined in [20] and assigns bit mapping for each VN position in a protograph, which takes into account both regular and irregular VN degree for each chain-position.

Denote the number of chains to be connected and the total number of VNs in a connected chain SC-LDPC protograph as M and V, respectively. These V VNs are mapped to m bit-channels, where $V = MLb_v$. This is achieved by a bit mapping matrix $\mathbf{A} = [a_{i,j}] \in \mathbb{R}^{m \times V}$, where $a_{i,j}$ denotes the

fraction of the j-th VN being mapped to the i-th BEC and it must satisfy the following constraints.

$$\begin{cases} 0 \le a_{i,j} \le 1, \\ \sum_{i=0}^{m-1} a_{i,j} = 1, \quad j \in \{1, 2, \cdots, V\}, \\ \sum_{j=1}^{V} a_{i,j} = V/m, \quad i \in \{0, 1, \cdots, m-1\}. \end{cases}$$
(3)

We use \mathcal{A} to denote the set of all \mathbf{A} satisfying Eq. (3). The erasure probability for the *j*-th VN in a given connected-chain SC-LDPC protograph with bit mapping $\mathbf{A} \in \mathcal{A}$, is

$$\epsilon'_{j} = \sum_{i=0}^{m-1} \epsilon_{i} a_{i,j}, \quad j \in \{1, 2, \cdots, V\}.$$
 (4)

Denoting $\mathcal{V}(k)$ and $\mathcal{K}(j)$ the set of VNs and CNs connected to the k-th CN and the j-th VN, respectively. In the ℓ -th decoding iteration, the erasure probability passed from the kth CN to the j-th VN and the erasure probability passed from the j-th VN to the k-th CN are denoted by $q_{kj}^{(\ell)}$ and $p_{jk}^{(\ell)}$, respectively. We compute $q_{kj}^{(\ell)}$ and $p_{jk}^{(\ell)}$ via density evolution [19] as the following:

$$q_{kj}^{(\ell)} = 1 - \prod_{j' \in \mathcal{V}(k) \setminus j} (1 - p_{j'k}^{(\ell-1)}),$$
(5)

$$p_{jk}^{(\ell)} = \epsilon'_j \prod_{k' \in \mathcal{K}(j) \setminus k} q_{k'j}^{(\ell)}.$$
(6)

We initialize $p_{jk}^{(0)}$ to ϵ'_j following Eq. (4). The erasure probability of the *j*-th VN at the ℓ -th iteration is written as

$$P_j^{(\ell)} = \epsilon'_j \prod_{k \in \mathcal{K}(j)} q_{kj}^{(\ell)}.$$
(7)

The decoding threshold $\bar{\epsilon}^*$ is defined as the largest $\bar{\epsilon}$ such that $P_j^{(\infty)} = 0$ for all $j \in \{1, 2, \dots, V\}$ in Eqs. (5-7).

B. The Proposed Algorithm

We use \mathcal{P} to denote the set of $\mathcal{L}(J, K, L, w)$ protographs. Finding the pair of $\mathcal{L}(J, K, L, w) \in \mathcal{P}$ and $\mathbf{A} \in \mathcal{A}$ to maximize the decoding threshold $\bar{\epsilon}^*_{\mathrm{opt}}$ can be formulated as the following problem

$$[\mathcal{L}^*(J, K, L, w), \mathbf{A}^*] = \operatorname*{arg\,max}_{\mathcal{L}(J, K, L, w) \in \mathcal{P}, \mathbf{A} \in \mathcal{A}}(\bar{\epsilon}^*).$$
(8)

However, directly finding the optimal solution to this problem is difficult. Firstly, the search space for the connectedchain ensembles is enormous as it is possible to connect multiple chains from different types of codes with various coupling length, connection structure, and connect-positions. Secondly, the computational cost related to a decoding threshold calculation is large in an optimization routine.

To reduce the search space of the connected-chain, we introduce the following constraints when connecting multiple single-chains with ensemble C(J, K, L, w).

- 1) The maximum CN degree is set to K.
- 2) For each single chain, the CNs at only one of its two termination ends are connected to another chain.
- 3) The connect-positions and the nodes used for connecting the other chain, are identical for each chain.
- The designed code rate of the connected-chain ensemble *L*(*J*, *K*, *L*, *w*) should be the same as that of the single chain ensemble *C*(*J*, *K*, *L*, *w*).

Constraint 1 guarantees that the CNs used for connecting the other chain is as reliable as other CNs in the ensemble, except the ones at the termination ends. Constraint 2 maintains two termination ends for the connected-chain ensembles to initiate the reliable information propagation and use the rest of the termination ends to generate edges for connection, to enable information propagates between multiple chains. Furthermore, constraints 1-3 limit the number of choices for VNs and CNs in each chain to be connected to other chains. And hence, this significantly reduces the search space for connected-chain ensembles.

To reduce the computation cost in the optimization routine, we propose an optimization algorithm to jointly design bit mapping and connect-positions based on differential evolution [22]. We denote the output of the proposed method as $[\mathcal{L}^*(J, K, L, w), \mathbf{A}^*]$. Define $\ell_s(\bar{\epsilon})$ as the number of iterations needed for $\mathcal{L}(J, K, L, w)$ and \mathbf{A} to converge at $\bar{\epsilon}$, such that $P_j^{(\ell_s(\bar{\epsilon}))} = 0$ for all $j \in \{1, 2, \dots, V\}$ in Eqs. (5-7). The proposed algorithm is presented as follows.

- Initialize the average channel quality
 ē to the decoding threshold for C(J, K, L, w) with a uniform bit mapping A* = A_{uni}, where ∀a_{i,j} ∈ A_{uni}, a_{i,j} = 1/m.
- Find L*(J, K, L, w) ∈ P, which follows constraints 1-5, and A* ∈ A such that the number of decoding iterations required for convergence is minimized for a given average channel quality ē, i.e.,

$$\left[\mathcal{L}^*(J, K, L, w), \mathbf{A}^*\right] = \operatorname*{arg\,min}_{\mathcal{L}(J, K, L, w) \in \mathcal{P}, \mathbf{A} \in \mathcal{A}} (\ell_s(\bar{\epsilon})).$$
(9)

To solve the optimization problem in Eq. (9), we use differential evolution [22].

- For the found [L^{*}(J, K, L, w), A^{*}], compute its decoding threshold
 ^ϵ by using Eqs. (5-7).
- 4) If $\bar{\epsilon}^*$ is larger than $\bar{\epsilon}$, set $\bar{\epsilon} = \bar{\epsilon}^*$ and go to Step 2. Otherwise, stop and output $[\mathcal{L}^*(J, K, L, w), \mathbf{A}^*]$.

We will show that the connected-chain SC-LDPC code and the bit mapper designed with the these constraints and the simplified optimization routine improves both the asymptotic performance and the finite-length performance over its singlechain counterpart for BICM schemes in Section IV-C and Section V, respectively.

C. Design Example

By considering connecting two single-chain ensembles C(3, 6, 10, 2) for BICM with Gray labeled 16-QAM, we design an ensemble $\mathcal{L}^*(3, 6, 10, 2)$ whose protograph representation and the associated bit mapping \mathbf{A}^* are shown in Fig. 5 and Table I, respectively. In the same table, we also report the decoding threshold from the existing connected-chain ensembles $\mathcal{L}_1(3, 6, 10, 2)$ [8]–[10] and $\mathcal{L}_2(3, 6, 10, 2)$ [11], [12] with uniform bit mapping \mathbf{A}_{uni} , and the optimized bit mapping \mathbf{A}^{\sim} by using the bit mapping optimization method in [18], [20]. As illustrated in Table II, the largest decoding threshold is obtained by the proposed connected-chain ensemble $\mathcal{L}^*(3, 6, 10, 2)$ with its designed bit mapping \mathbf{A}^* . This surpasses the decoding threshold of existing connectedchain SC-LDPC codes with bit mappings designed from [18], [20] by up to 0.35 dB. Furthermore, the decoding threshold of our designed one outperforms the single chain ensemble $\mathcal{C}(3, 6, 10, 2)$ with the bit mapping design \mathbf{A}^{\sim} by 0.80 dB.

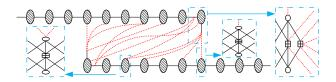


Fig. 5. Protograph representation for the designed $\mathcal{L}^*(3, 6, 10, 2)$.

V. NUMERICAL RESULTS

In this section, we show the finite-length performance of the jointly designed connected-chain ensemble $\mathcal{L}^*(3, 6, 10, 2)$ and the bit mapping \mathbf{A}^* for Gray labeled 16-QAM BICM under the AWGN channel. We set the code length to N = 80,000. The protograph based SC-LDPC codes are obtained via lifting the single-chain ensemble $\mathcal{C}(3, 6, 10, 2)$ by 4,000 and the connected-chain ensembles, $\mathcal{L}_1(3, 6, 10, 2)$, $\mathcal{L}_2(3, 6, 10, 2)$, and $\mathcal{L}^*(3, 6, 10, 2)$, by 2,000. The investigated ensembles have a design code rate R = 0.4. Their bit-error-rate (BER) performance is shown in Fig. 6. We also show the BICM capacity limit at a spectral efficiency of 1.6 bits/s/Hz.

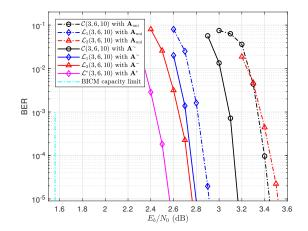


Fig. 6. BER of protograph based SC-LDPC coded uniform Gray labeled 16-QAM BICM with single-chain ensemble C(3, 6, 10, 2) and connected-chain ensembles, $\mathcal{L}_1(3, 6, 10, 2)$, $\mathcal{L}_2(3, 6, 10, 2)$, and $\mathcal{L}^*(3, 6, 10, 2)$, under the AWGN channel.

At a BER of 10^{-5} , the jointly designed connected-chain ensemble $\mathcal{L}^*(3, 6, 10, 2)$ and bit mapper significantly outperforms both the single-chain ensemble $\mathcal{C}(3, 6, 10, 2)$ and

TABLE I
The optimized bit mapping \mathbf{A}^* for Gray labeled 16-QAM BICM using $\mathcal{L}^*(3,6,10,2)$.

VN position	1-2	3-4	5-6	7	8	9	10	11-12	13	14
bit-channels $\{0,2\}$	0.1592	0.5437	0.9739	0.9920	0.6547	0.9988	0.6546	0.4495	0.9276	0.7236
bit-channels {1,3}	0.8408	0.4563	0.0261	0.0080	0.3453	0.0012	0.3454	0.5505	0.0724	0.2764
VN position	15	16	17-18	19	20	21	22	23-24	25	26
bit-channels $\{0,2\}$	0.3481	0.5945	0.3991	0.9268	0.7271	0.7673	0.9995	0.5239	0.3906	0.3225
bit-channels {1,3}	0.6519	0.4055	0.6009	0.0732	0.2729	0.2327	0.0005	0.4761	0.6094	0.6775
VN position	27	28	29-30	31	32	33	34	35-36	37-38	39-40
bit-channels {0,2}	0.5104	0.4071	0.5408	0.0244	0.2397	0.5199	0.4187	0.2914	0.0432	0.0013
bit-channels $\{1,3\}$	0.4896	0.5929	0.4592	0.9756	0.7603	0.4801	0.5813	0.7086	0.9568	0.9987

TABLE II Decoding thresholds $\bar{\epsilon}^*$ for various ensembles in Gray-labeled 16-QAM.

	$\bar{\epsilon}^*$	E_b/N_0
$\mathcal{C}(3,6,10,2),\mathbf{A}_{\mathrm{uni}}$	0.5036	3.16 dB
$\mathcal{L}_1(3, 6, 10, 2), \mathbf{A}_{uni}$	0.5365	2.61 dB
$\mathcal{L}_2(3, 6, 10, 2), \mathbf{A}_{uni}$	0.5036	3.16 dB
$C(3, 6, 10, 2), \mathbf{A}^{\sim}$	0.5187	2.91 dB
$\mathcal{L}_1(3, 6, 10, 2), \mathbf{A}^{\sim}$	0.5456	2.46 dB
$\mathcal{L}_2(3, 6, 10, 2), \mathbf{A}^{\sim}$	0.5518	2.36 dB
$\mathcal{L}^{*}(3, 6, 10, 2), \mathbf{A}^{*}$	0.5697	2.11 dB

the existing connected-chain ensembles, $\mathcal{L}_1(3, 6, 10, 2)$ and $\mathcal{L}_2(3, 6, 10, 2)$ with uniform bit mapping by 0.86 dB, 0.35 dB, 0.93 dB, respectively. Furthermore, the jointly designed connected-chain SC-LDPC code and bit mapping outperforms the existing connected-chain SC-LDPC ensembles, $\mathcal{L}_1(3, 6, 10, 2)$ and $\mathcal{L}_2(3, 6, 10, 2)$, with the existing bit mapping design method in [18], [20] for about 0.19 dB and 0.23 dB, respectively.

VI. CONCLUSION

This paper considered the design of connected-chain SC-LDPC coded BICM. To improve the decoding threshold of connected-chain SC-LDPC coded BICM, we proposed an algorithm to jointly optimize the connect-positions with the bit mapping. Several constraints to effectively reduce the search space of connect-positions were introduced. Furthermore, we demonstrated that the designed connected-chain SC-LDPC coded BICM imposes noticeable improvements in both the asymptotic performance and finite-length performances over BICM using SC-LDPC codes constructed from the singlechain ensemble and the connected-chain ensembles [8]–[12].

REFERENCES

- A. Jimenez Felstrom and K. Zigangirov, "Time-varying periodic convolutional codes with low-density parity-check matrix," *IEEE Trans. Inf. Theory*, vol. 45, no. 6, pp. 2181–2191, 1999.
- [2] M. Lentmaier, D. G. M. Mitchell, G. Fettweis, and D. J. Costello, "Asymptotically good LDPC convolutional codes with AWGN channel thresholds close to the Shannon limit," in *Proc. IEEE Int. Symp. Turbo Codes*, 2010, pp. 324–328.
- [3] M. Lentmaier, A. Sridharan, D. J. Costello, and K. S. Zigangirov, "Iterative decoding threshold analysis for LDPC convolutional codes," *IEEE Trans. Inf. Theory*, vol. 56, no. 10, pp. 5274–5289, 2010.
- [4] S. Kudekar, T. J. Richardson, and R. L. Urbanke, "Threshold saturation via spatial coupling: Why convolutional LDPC ensembles perform so well over the BEC," *IEEE Trans. Inf. Theory*, vol. 57, no. 2, pp. 803– 834, 2011.

- [5] S. Kudekar, T. Richardson, and R. L. Urbanke, "Spatially coupled ensembles universally achieve capacity under belief propagation," *IEEE Trans. Inf. Theory*, vol. 59, no. 12, pp. 7761–7813, 2013.
- [6] D. G. M. Mitchell, M. Lentmaier, and D. J. Costello, "Spatially coupled LDPC codes constructed from protographs," *IEEE Trans. Inf. Theory*, vol. 61, no. 9, pp. 4866–4889, 2015.
- [7] P. Kang, Y. Xie, L. Yang, and J. Yuan, "Reliability-based windowed decoding for spatially coupled LDPC codes," *IEEE Commun. Lett.*, vol. 22, no. 7, pp. 1322–1325, 2018.
- [8] D. Truhachev, D. G. M. Mitchell, M. Lentmaier, D. J. Costello, and A. Karami, "Code design based on connecting spatially coupled graph chains," *IEEE Trans. Inf. Theory*, vol. 65, no. 9, pp. 5604–5617, 2019.
- [9] D. Truhachev, D. G. M. Mitchell, M. Lentmaier, and D. J. Costello, "Connecting spatially coupled LDPC code chains," in *Proc. IEEE Intern. Commun. Conf.*, 2012, pp. 2176–2180.
- [10] —, "New codes on graphs constructed by connecting spatially coupled chains," in *Proc. Inf. Theory Appl. Workshop*, 2012, pp. 392–397.
- [11] P. M. Olmos, D. G. M. Mitchell, D. Truhachev, and D. J. Costello, "Improving the finite-length performance of long SC-LDPC code chains by connecting consecutive chains," in *Proc. IEEE Int. Symp. Turbo Codes*, 2014, pp. 72–76.
- [12] —, "Continuous transmission of spatially coupled LDPC code chains," *IEEE Trans. Commun.*, vol. 65, no. 12, pp. 5097–5109, 2017.
- [13] G. Caire, G. Taricco, and E. Biglieri, "Bit-interleaved coded modulation," *IEEE Trans. Inf. Theory*, vol. 44, no. 3, pp. 927–946, 1998.
- [14] A. G. i Fàbregas, A. Martinez, and G. Caire, "Bit-interleaved coded modulation," *Found. Trends Commun. Inf. Theory*, vol. 5, no. 1–2, pp. 1–153, 2008.
- [15] J. Lei, W. Gao, P. Spasojevic, and R. Yates, "Demultiplexer design for multi-edge type LDPC coded modulation," in *Proc. IEEE Intern. Sympos. on Inf. Theory*, 2009, pp. 933–937.
- [16] L. Gong, L. Gui, B. Liu, B. Rong, Y. Xu, Y. Wu, and W. Zhang, "Improve the performance of LDPC coded QAM by selective bit mapping in terrestrial broadcasting system," *IEEE Trans. Broadcast.*, vol. 57, no. 2, pp. 263–269, 2011.
- [17] Y. Liao, M. Qiu, and J. Yuan, "Design and analysis of delayed bitinterleaved coded modulation with LDPC codes," *IEEE Trans. Commun.*, vol. 69, no. 6, pp. 3556–3571, 2021.
- [18] C. Häger, A. G. i. Amat, A. Alvarado, F. Brännström, and E. Agrell, "Optimized bit mappings for spatially coupled LDPC codes over parallel binary erasure channels," in *Proc. IEEE Intern. Commun. Conf.*, 2014, pp. 2064–2069.
- [19] T. J. Richardson and R. L. Urbanke, "The capacity of low-density paritycheck codes under message-passing decoding," *IEEE Trans. Inf. Theory*, vol. 47, no. 2, pp. 599–618, 2001.
- [20] C. Häger, A. G. i Amat, F. Brännström, A. Alvarado, and E. Agrell, "Terminated and tailbiting spatially coupled codes with optimized bit mappings for spectrally efficient fiber-optical systems," *J. Lightwave Technol.*, vol. 33, no. 7, pp. 1275–1285, Apr. 2015.
 [21] G. Liva and M. Chiani, "Protograph LDPC codes design based on EXIT
- [21] G. Liva and M. Chiani, "Protograph LDPC codes design based on EXIT analysis," in *Proc. IEEE Global Telecommun. Conf.*, Nov. 2007, pp. 3250–3254.
- [22] R. Storn and K.Price, "Differential evolution a simple and efficient heuristic for global optimization over continuous spaces," J. Global Opt., pp. 341–359, Nov. 1997.
- [23] J. Thrope, "Low-density parity-check (LDPC) codes constructed from protographs," *Jet Propuls. Lab., Pasadena, CA, USA, INP Prog. Rep.*, pp. 42–154, Aug. 2003.