

Fiber-based biphoton source with ultrabroad frequency tunability

Santiago Lopez-Huidobro^{1,2,*}, Markus Lippl^{1,2}, Nicolas Y. Joly^{1,2,3}, Maria V. Chekhova^{1,2}

¹ Max Planck Institute for the Science of Light, Staudtstraße 2, 91058 Erlangen, Germany

² University of Erlangen-Nuremberg, Staudtstraße 7/B2, 91058 Erlangen, Germany

³ Interdisciplinary Centre for Nanostructured Films, Cauerstraße 3, Erlangen, Germany

* santiago.lopez-huidobro@mpl.mpg.de

Abstract—Tunable biphotons are highly important for a wide range of quantum applications. For some applications, especially interesting are cases where two photons of a pair are far apart in frequency. Here, we report a tunable biphoton source based on a xenon-filled hollow-core photonic crystal fiber. Tunability is achieved by adjusting the pressure of the gas inside the fiber. This allows us to tailor the dispersion landscape of the fiber, overcoming the principal limitations of solid-core fiber-based biphoton sources. We report a maximum tunability of 120 THz for a pressure range of 4 bar with a continuous shift of 30 THz/bar. At 21 bar, the photons of a pair are separated by more than one octave. Despite the large separation, both photons have large bandwidths. At 17 bar, they form a very broad (110 THz) band around the frequency of the pump.

The study of nonclassical states of light is an important part of the quantum revolution of the 20th century [1]. Over the last years, one of the most demanded states is entangled photon pairs (biphotons) useful for fundamental studies and quantum optics applications like quantum communication and metrology [2, 3]. Special interest has grown towards quantum sensing, quantum-optical coherence tomography [4, 5], and spectroscopy with undetected photons based on the induced coherence effect [6–8]. The latter enables one to probe an object at a certain wavelength by detecting not the photon interacting with the object, but the photon entangled to it, at a different wavelength. Thus, no detectors are needed for the probe photons, giving a significant technological advantage when the spectral range of the probe photons is far from the detectors’ optimal efficiency. These methods require tunable biphotons with an adjustable and potentially very large spectral separation. Additionally, applications like optical coherence tomography (OCT) — besides the large spectral separation between the biphotons — require a large bandwidth because the axial resolution is inversely proportional to the spectral width [9, 10]. Achieving this combination of large bandwidth, broad frequency separation, and tunability is a challenge.

Biphotons are commonly obtained through spontaneous parametric-down conversion (SPDC) in non-centrosymmetric crystals or via four-wave mixing (FWM) in materials with $\chi^{(3)}$ nonlinearity. In the last few years, solid-core optical fibers became a promising platform for generating biphotons using FWM. Some of their advantages are large nonlinear interaction lengths [11] and easy integrability into optical networks. However, the frequency tuning of these sources re-

quires challenging and hard-to-access methods, such as heating or stretching the fiber [12] or tuning the pump wavelength [13]. On top of that, the performance of these sources is often degraded by their intrinsic Raman-scattering noise. Hollow-core photonic crystal fibers (HC-PCF) filled with noble gases are an excellent source of tunable biphotons: their dispersion landscape and, in particular, their zero-dispersion wavelength (ZDW) can be tuned by changing the gas pressure and they are free from Raman noise [14–16].

The ZDW tunability in HC-PCFs is especially important as it allows to combine the large bandwidth of photons with their large spectral separation, within a range of wavelengths.

Typically, the greater the frequency separation between the photons of a pair, the larger their group-velocity mismatch and the smaller the bandwidth of each photon. As a remedy, Vanselow *et al.* proposed to group-velocity match the photons in a pair by generating them on both sides of the ZDW, and demonstrated a crystal-based source with an ultra-large bandwidth of 25 THz [9]. However, the ZDW of a crystal cannot be tuned, thus restricting the applicability of this method. Gas-filled HC-PCFs overcome this restriction.

In FWM, the signal (*s*) and idler (*i*) photons with frequencies $\omega_{s,i}$ are symmetrically generated around the frequency of the pump beam (ω_p). These frequencies are determined by the energy conservation and the nonlinear phase-matching conditions as

$$2\omega_p = \omega_s + \omega_i, \quad (1a)$$

$$2\beta_p = \beta_s + \beta_i + 2\gamma P_p. \quad (1b)$$

Here, $\beta_{p,s,i}$ are the propagation constants of the pump, signal, and idler, respectively. For the case of a gas-filled HC-PCF, they can be expressed as $\beta_{p,s,i} = k_0(\omega_{p,s,i})n_{\text{eff}}(\omega_{p,s,i}, T, p)$. The first factor is the wavevector in vacuum and the second is the effective refractive index, which is also a function of the temperature (*T*) and pressure (*p*) of the noble gas [14, 17]. P_p is the peak power of the pump and γ is the nonlinear coefficient of the fiber. The generated biphoton state at the output of the PCF can be written as [18]

$$|\psi\rangle = \iint d\omega_s d\omega_i F(\omega_s, \omega_i) |\omega_s, \omega_i\rangle, \quad (2)$$

where, the term $|\omega_s, \omega_i\rangle$ describes a photon pair. The function $F(\omega_s, \omega_i)$ is the joint spectral amplitude (JSA), and it cor-

responds to the complex probability amplitude to generate a photon pair with one photon at frequency ω_s and the other photon at frequency ω_i .

In this letter, we experimentally demonstrate a biphoton source with an ultrabroad frequency tunability based on FWM in a gas-filled HC-PCF. Adjusting the pressure inside the PCF allows us to fully control the process in a simple and efficient way. For the generated biphotons, we study the joint spectral intensity (JSI), $|F(\omega_s, \omega_i)|^2$, and the single-photon spectra by means of single-photon fiber spectroscopy [19, 20].

Our biphoton source is based on a 30 cm long kagomé PCF with a core diameter of $18.5 \mu\text{m}$ (flat-to-flat) and a core wall thickness of 240 nm. Both ends of the HC-PCF are mounted into gas cells allowing the in-coupling of the light as well as the filling of the fibre with xenon gas. A scanning electron micrograph of the used PCF is shown in the inset of Fig. 1(a). The fiber offers a very broad (several hundred nm) transmission window at moderate losses (few dB/m) [15], along with small anomalous group velocity dispersion (GVD), which is compensated with the normal dispersion of the xenon gas. As a result, the ZDW depends on the pressure of xenon leading to an ultrabroad frequency tunability of the signal and idler photons at high pressures [21]. A pump beam (Ti:Sapphire laser), with a central wavelength of 802 nm, a pulse duration of 310 fs, and a repetition rate $R_p = 250 \text{ kHz}$, is launched into the kagomé PCF with an aspheric lens (L1) with a focal length $f = 50 \text{ mm}$. The pump power is controlled using a half-wave plate and a polarizing beamsplitter (not shown). For the output coupling, we use an $f = 40 \text{ mm}$ aspheric lens (L2). Consecutively, the pump is filtered out with four notch filters — the first two centered at 785 nm and the second two at 808 nm. The bandwidth of each filter is 34 nm. The signal and idler beams are split with a dichroic mirror (cut-on wavelength 805 nm) and coupled into 243 m (Optical fiber 1) and 1254 m (Optical fiber 2) of SMF-28 commercial fibers using $f = 35 \text{ mm}$ aspheric lenses (L3 and L4). Spurious noise from the pump is further suppressed using short- (F1) and long-pass (F2) filters (Fig. 1(a)). The biphotons are eventually detected with infrared superconducting nanowire single-photon detectors (SNSPD), whose output pulses are sent to a Time Tagger to register the single-count rates (N_s , N_i) of the signal and idler photons, as well as the rate of coincidence detection events (N_{si}) between the two. For all the experiments, the detection is performed in a time window of 100 ps.

We characterized the performance of the source by measuring the normalized second-order correlation function ($g^{(2)}$) at different pump powers and a fixed pressure of 19.7 bar. The $g^{(2)}$ function can be written as [22, 23]

$$g^{(2)}(\tau) = \frac{N_{si}(\tau)R_p}{N_s N_i}, \quad (3)$$

where $N_{si}(\tau)$ is the rate of two-photon detection events separated in time by $\tau = t_1 - t_2$. For the normalized second-order correlation function measurement, we only focused on the case of $\tau = 0$. Fig. 1(b) shows the obtained $g^{(2)}(0)$ values

as a function of the power. We obtained a maximum value of ~ 600 and a decrease with the average pump power P , $g^{(2)}(0) \propto 1 + 1/P^2$ (fitted solid-red line). This behaviour is a fingerprint of biphoton generation [22]. The large values of $g^{(2)}(0)$ demonstrate the absence of spurious noise, including the spontaneous Raman scattering, overcoming one of the main limitations of biphoton sources based on solid-core fibers. Moreover, the value $g^{(2)}(0) - 1$, also called coincidence-to-accidentals ratio, is a measure of the source quality, and the obtained $g^{(2)}(0) \gg 1$ values show the potential for quantum technologies applications [24].

The biphoton source was tuned by adjusting the pressure of the xenon filling the HC-PCF from 17.0 up to 21.0 bar in steps of 0.5 bar and with a constant average pump power of 0.2 mW. Over this whole range of pressure, the system exhibits normal dispersion at the pump wavelength $\lambda = 802 \text{ nm}$. At these conditions the input pump yields the generation of sidebands through FWM. Operating the system in the FWM regime is crucial for the biphoton generation since the wavelengths of the signal and idler photons can be broadly separated. Moreover, the further the pump from the ZDW, the less effect of the pump power on the signal and idler wavelengths. At a pressure of 17.0 bar, the ZDW is at 803 nm, and at higher pressures it shifts to longer wavelengths. Since the generated sidebands are too weak for a spectrum analyser, we implemented single-photon fiber spectroscopy to locate the frequencies of signal and idler photons.

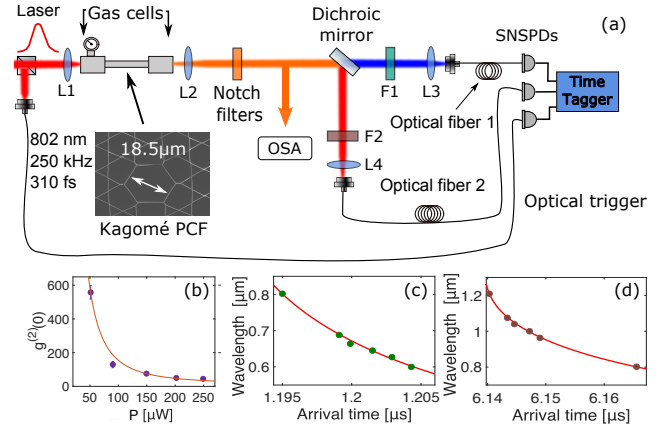


Figure 1. (a) Tunable biphoton source and the single-photon fiber spectroscopy setup. The pump beam is launched into the kagomé PCF with lens L1. The output coupling is done through lens L2, and immediately after, the notch filters suppress the pump radiation. The dichroic mirror splits the signal and idler photons, which are respectively coupled into optical fibers 1 and 2 using lenses L3 and L4. The radiation between 750 nm and 850 nm, including the pump, is suppressed with a sequence of a short-pass (F1) and a long-pass (F2) filters. Photon pairs are detected with SNSPDs. Inset: Scanning electron micrograph of the used kagomé PCF. (b) Pump-power dependence of the second-order correlation function at a constant pressure of 19.7 bar. (c) and (d) Calibration curves using the reference spectra for the signal and idler beams measured with an optical spectrum analyzer (OSA).

For the single-photon fiber spectroscopy, we used the optical setup shown in Fig. 1(a). In this method, the signal and idler photons are sent through a GVD medium [19] (optical fibers 1 and 2), and then, their relative time delay in the fiber is

mapped to their spectral separation. For biphotons generated by a pulsed pump, the pump pulse can serve as a time trigger. Then, different spectral components of the signal and idler photons map to different arrival times at the detectors, and the JSI can be measured [20].

First, we calibrated our system by measuring the travel times through optical fibers 1 and 2 for pulses with known spectra, obtained from a tunable source of bright twin beams and monitored with an OSA. A third SNSPD registered the time of arrival of the pump photons and thus served as a reference optical trigger. Figs. 1(c) and 1(d) show the obtained calibration curves for the signal and idler channels, respectively. The spectral resolution of the setup, determined by the lengths of the fibers, their dispersion, and the jitter of the detectors (120 ps each), was between 7 and 11 THz, depending on the wavelength range.

We then employed our calibrated experimental scheme to measure the spectral positions and the JSIs of the biphotons for different pressures of xenon. For the JSIs, we registered two-dimensional coincidence histograms of the arrival-time difference between the signal photons and the optical trigger, and simultaneously, the arrival-time difference between the idler photons and the optical trigger [20]. The obtained 2D-coincidence histogram in the spectral domain corresponds to the JSI of the FWM biphotons. The spectral positions were obtained with the same method but only measuring the arrival time difference between the signal and idler photons and assuming the energy conservation condition Eq. (1a).

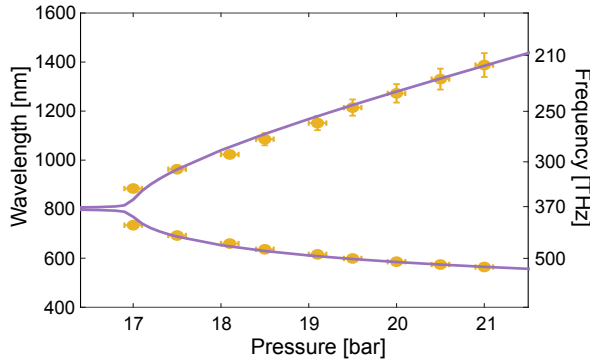


Figure 2. Measured (points) and calculated (solid line) wavelengths of the signal and idler photons as functions of the gas pressure inside the kagomé PCF.

Fig. 2 shows the obtained wavelengths (yellow points) as functions of the gas pressure inside the kagomé PCF. We observe that the spectral separation between them increases along with the pressure. For a pressure range of 4 bar, we obtained a tunability of 30 THz/bar. At pressure 21.0 bar, the signal and idler photons are at 564 and 1384 nm, respectively, more than one octave apart. This tunability range of 120 THz exceeds the previously reported values [25] by a factor of 11. The solid purple line is the result of analytical calculations based on the energy conservation and the nonlinear phase-matching conditions (Eqs. (1a), (1b)) for different pressures. The dispersion

dependence of the xenon-filled kagomé was calculated using the extended version of the Marcatili-Schmeltzer model, with an s-parameter of 0.03 [26]. The experimental data and the analytical calculations agree.

The spectral tunability of the source is limited at low pressures, since at low powers, the signal and idler photons are spectrally very close to the 802 nm pump radiation (Fig. 2), making it challenging to filter them out. At higher pressures, the efficiency of the FWM process is strongly reduced due to the larger group-velocity mismatch between the biphoton and the pump photons. Thus, at pressures above 21.0 bar, we only detected the intrinsic noise of the system.

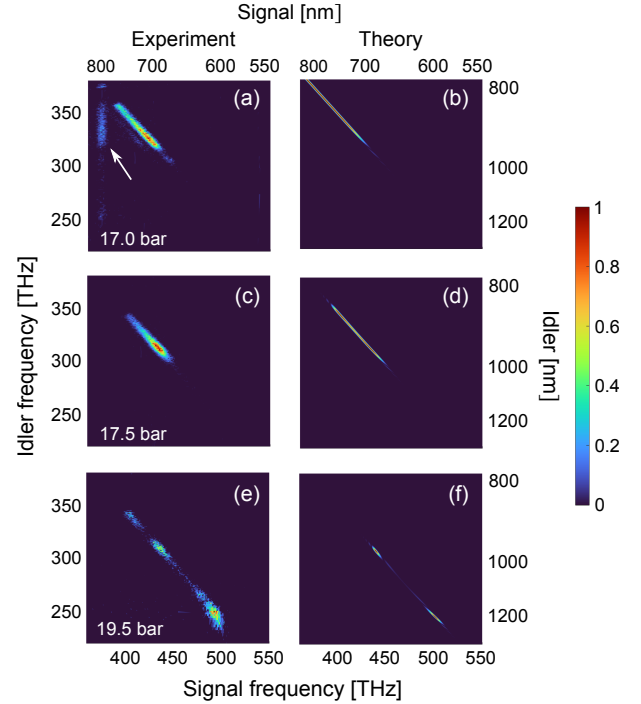


Figure 3. Measured (left) and calculated (right) joint spectral intensities of the signal and idler photons with an average pump power of 0.2 mW for 17.0 bar (a),(b); 17.5 bar (c),(d); and 19.5 bar (e),(f). The white arrow indicates the detected unfiltered pump photons.

Further, we measured the JSI and also calculated it in a similar manner as [27]. This method allowed us to derive the JSI in a closed analytical form taking higher-order dispersion terms of the gas-filled HC-PCF into account. Fig. 3 shows the experimental (left) and theoretical (right) JSIs obtained at three different pressures with an average pump power of 0.2 mW. At 17.0 bar (Figs. 3(a, b)), one can observe a very broad shape of the JSI stretched along -45° with respect to the signal frequency axis. The shape of the JSI confirms spectral anti-correlations between the signal and idler photons and reveals the very broad spectral bandwidth of the biphotons. The experimental results show good agreement with the theoretical calculations. However, the measured JSI is broadened due to the finite spectral resolution. This can be improved by using longer fibers at the cost of higher losses. The vertical stripe centered at 374 THz in Fig. 3(a), shown by a white arrow,

corresponds to the unfiltered pump photons when F1 and F2 are removed. This was done only at the pressure of 17.0 bar to minimize cutting of the JSI by the filters. Calculation (panel b) shows that the spectrum of biphotons occupies in this case the whole spectral range around the pump.

The JSI at 17.5 bar is shown in Figs. 3(c, d). Here, we can observe a reduction of the spectral bandwidth of the signal and idler photons with a full-width at half maximum (FWHM) of 22 ± 1 THz but with a spectral separation of 120 THz. A source with these characteristics can be beneficial for sensing with undetected photons since the idler wavelength, around 1000 nm, covers the range of inefficient detection. Besides, the large spectral bandwidth leads to short correlation times [28]. The experimental and theoretical results closely match, except for the resolution limitations and the asymmetry of the experimental JSI. We attribute this asymmetry to experimental losses at short wavelengths due to the poor detection efficiency of the IR SNSPDs and the rapid increase of losses for wavelengths shorter than 800 nm (2.0 dB/km loss at 800 nm) in the SMF-28 fibers. This effect is also visible at 17.0 bar.

Fig. 3(e) shows the JSI measured at 19.5 bar. The JSI has an elongated shape composed of two main peaks, each of them having width more than 10 THz and additionally broadened due to the finite resolution. The complicated JSI shape is caused by the higher-order dispersion terms, appearing when the signal and idler photons have a very large spectral separation. Analytical calculations shown in Fig. 3(f) reproduce this structure reasonably well. The main JSI peak is at the signal frequency 493 THz, and it is the position of this peak that is marked in Fig. 2.

The case of the lowest pressure (17.0 bar) deserves a special attention because (see Fig. 3(b)) it leads to ultra-broadband biphotons whose spectrum overlaps with the pump. Fig. 4 shows the FWM spectrum at this pressure obtained by projecting the JSI on the frequency axis. The spectrum covers a broad frequency range (110 THz) around the pump, which, due to its high brightness, is seen as a peak at the center despite the notch filters. The notch filters cut part of the biphoton spectrum from 768 nm to 835 nm.

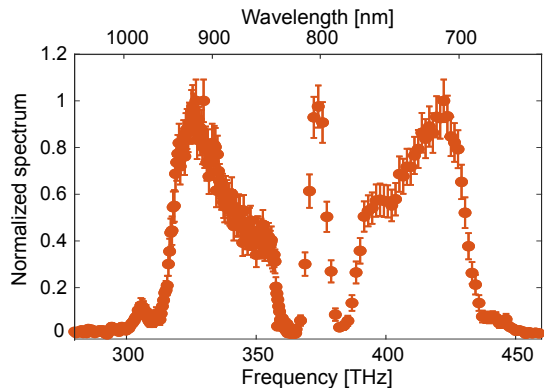


Figure 4. Experimental spectrum of the signal and idler photons at a fixed pressure of 17.0 bar.

In conclusion, we have experimentally demonstrated a fiber-

based biphoton source with a high coincidence-to-accidentals ratio and an ultrabroad frequency tunability. We tuned the frequencies of signal and idler photons over ~ 120 THz by adjusting the pressure from 17.0 to 21.0 bar. To our knowledge, this is the largest tunability range ever achieved in fiber-based biphoton sources. Both the frequencies of signal and idler photons and their spectral bandwidths are tuned without changing the pump frequency or the fiber, but by simply varying the gas pressure inside the HC-PCF [29]. All obtained spectra are very broad, covering more than 20 THz and in some cases manifesting complicated structures. This source will be useful for OCT and other types of sensing with undetected photons.

Funding We acknowledge the financial support by Deutsche Forschungsgemeinschaft (DFG) (Grants No. CH-1591/9-1 and No. JO-1090/6-1).

Disclosures The authors declare no conflicts of interest.

REFERENCES

- [1] Alex S Clark, Maria Chekhova, Jonathan CF Matthews, John G Rarity, and Rupert F Oulton. Special topic: Quantum sensing with correlated light sources, 2021.
- [2] Nicolas Gisin and Rob Thew. Quantum communication. *Nature photonics*, 1(3):165–171, 2007.
- [3] Vittorio Giovannetti, Seth Lloyd, and Lorenzo Maccone. Advances in quantum metrology. *Nature photonics*, 5(4):222, 2011.
- [4] Gabriela Barreto Lemos, Victoria Borish, Garrett D Cole, Sven Ramelow, Radek Lapkiewicz, and Anton Zeilinger. Quantum imaging with undetected photons. *Nature*, 512(7515):409–412, 2014.
- [5] Ayman F Abouraddy, Magued B Nasr, Bahaa EA Saleh, Alexander V Sergienko, and Malvin C Teich. Quantum-optical coherence tomography with dispersion cancellation. *Physical Review A*, 65(5):053817, 2002.
- [6] XY Zou, Lei J Wang, and Leonard Mandel. Induced coherence and indistinguishability in optical interference. *Physical Review letters*, 67(3):318, 1991.
- [7] Dmitry A Kalashnikov, Anna V Paterova, Sergei P Kulik, and Leonid A Krivitsky. Infrared spectroscopy with visible light. *Nature Photonics*, 10(2):98–101, 2016.
- [8] TI Novikova, KA Kuznetsov, AA Leontyev, and G Kh Kitaeva. Study of spdc spectra to reveal temperature dependences for optical-terahertz biphotons. *Applied Physics Letters*, 116(26):264003, 2020.
- [9] Aron Vanselow, Paul Kaufmann, Helen M Chrzanowski, and Sven Ramelow. Ultra-broadband spdc for spectrally far separated photon pairs. *Optics letters*, 44(19):4638–4641, 2019.
- [10] Adam Vallés, Gerard Jiménez, Luis José Salazar-Serrano, and Juan P Torres. Optical sectioning in induced coherence tomography with frequency-entangled photons. *Physical Review A*, 97(2):023824, 2018.
- [11] LJ Wang, CK Hong, and SR Friberg. Generation of correlated photons via four-wave mixing in optical fibres.

- Journal of optics B: Quantum and semiclassical optics*, 3(5):346, 2001.
- [12] E Ortiz-Ricardo, C Berton-Ocampo, Z Ibarra-Borja, R Ramirez-Alarcon, D Cruz-Delgado, H Cruz-Ramirez, K Garay-Palmett, and AB U'ren. Spectral tunability of two-photon states generated by spontaneous four-wave mixing: fibre tapering, temperature variation and longitudinal stress. *Quantum Science and Technology*, 2(3):034015, 2017.
 - [13] E Pearce, CC Phillips, RF Oulton, and AS Clark. Heralded spectroscopy with a fiber photon-pair source. *Applied Physics Letters*, 117(5):054002, 2020.
 - [14] Johannes Nold, P Hölzer, NY Joly, GKL Wong, A Nazarkin, A Podlipensky, M Scharrer, and P St J Russell. Pressure-controlled phase matching to third harmonic in ar-filled hollow-core photonic crystal fiber. *Optics letters*, 35(17):2922–2924, 2010.
 - [15] Martin A Finger, Timur Sh Iskhakov, Nicolas Y Joly, Maria V Chekhova, and Philip St J Russell. Raman-free, noble-gas-filled photonic-crystal fiber source for ultrafast, very bright twin-beam squeezed vacuum. *Physical Review Letters*, 115(14):143602, 2015.
 - [16] Martin Cordier, Philippe Delaye, Frédéric Gérôme, Fetah Benabid, and Isabelle Zaquine. Raman-free fibered photon-pair source. *Scientific reports*, 10(1):1–8, 2020.
 - [17] John C Travers, Wonkeun Chang, Johannes Nold, Nicolas Y Joly, and Philip St J Russell. Ultrafast nonlinear optics in gas-filled hollow-core photonic crystal fibers. *JOSA B*, 28(12):A11–A26, 2011.
 - [18] Yanhua Shih. *An introduction to quantum optics: photon and biphoton physics*. CRC press, 2020.
 - [19] Alejandra Valencia, Maria V Chekhova, Alexei Trifonov, and Yanhua Shih. Entangled two-photon wave packet in a dispersive medium. *Physical review letters*, 88(18):183601, 2002.
 - [20] Malte Avenhaus, Andreas Eckstein, Peter J Mosley, and Christine Silberhorn. Fiber-assisted single-photon spectrograph. *Optics letters*, 34(18):2873–2875, 2009.
 - [21] M Azhar, Nicolas Y Joly, JC Travers, and P St J Russell. Nonlinear optics in xe-filled hollow-core pcf in high pressure and supercritical regimes. *Applied Physics B*, 112(4):457–460, 2013.
 - [22] Ol'ga Aleksandrovna Ivanova, T Sh Iskhakov, Aleksandr Nikolaevich Penin, and Maria V Chekhova. Multiphoton correlations in parametric down-conversion and their measurement in the pulsed regime. *Quantum Electronics*, 36(10):951, 2006.
 - [23] Justin B Spring, Patrick S Salter, Benjamin J Metcalf, Peter C Humphreys, Merritt Moore, Nicholas Thomas-Peter, Marco Barbieri, Xian-Min Jin, Nathan K Langford, W Steven Kolthammer, et al. On-chip low loss heralded source of pure single photons. *Optics Express*, 21(11):13522–13532, 2013.
 - [24] Jasleen Lugani, Robert JA Francis-Jones, Joelle Boutari, and Ian A Walmsley. Spectrally pure single photons at telecommunications wavelengths using commercial birefringent optical fiber. *Optics Express*, 28(4):5147–5163, 2020.
 - [25] Martin Cordier, Adeline Orieux, Benoît Debord, Frédéric Gérôme, Alexandre Gorse, Matthieu Chafer, Eleni Diamanti, Philippe Delaye, Fetah Benabid, and Isabelle Zaquine. Active engineering of four-wave mixing spectral correlations in multiband hollow-core fibers. *Optics Express*, 27(7):9803–9814, 2019.
 - [26] M. A. Finger, N. Y. Joly, T. Weiss, and P. St.J. Russell. Accuracy of the capillary approximation for gas-filled kagomé-style photonic crystal fibers. *Opt. Lett.*, 39(4):821–824, Feb 2014. doi: 10.1364/OL.39.000821. URL <http://ol.osa.org/abstract.cfm?URI=ol-39-4-821>.
 - [27] Karina Garay-Palmett, Raul Rangel-Rojo, and Alfred B U'Ren. Tailored photon pair preparation relying on full group velocity matching in fiber-based spontaneous four-wave mixing. *Journal of Modern Optics*, 55(19-20):3121–3131, 2008.
 - [28] Karina Garay-Palmett, Alfred B U'Ren, Raúl Rangel-Rojo, Rodger Evans, and Santiago Camacho-López. Ultrabroadband photon pair preparation by spontaneous four-wave mixing in a dispersion-engineered optical fiber. *Physical Review A*, 78(4):043827, 2008.
 - [29] MA Finger, NY Joly, P St J Russell, and MV Chekhova. Characterization and shaping of the time-frequency schmidt mode spectrum of bright twin beams generated in gas-filled hollow-core photonic crystal fibers. *Physical Review A*, 95(5):053814, 2017.