Ensemble Defense with Data Diversity: Weak Correlation Implies Strong Robustness

 Renjue Li^{1,2}, Hanwei Zhang^{3,4}, Pengfei Yang^{1,2}, Cheng-Chao Huang^{5,6}, Aimin Zhou⁴, Bai Xue^{1,2}, Lijun Zhang^{1,2}
 ¹ State Key Laboratory of Computer Science, ISCAS
 ² University of Chinese Academy of Sciences
 ³ École normale supérieure de Rennes, Inria, CNRS, IRISA
 ⁴ East China Normal University
 ⁵ Nanjing Institute of Software Technology, ISCAS
 ⁶ Guangdong Artificial Intelligence and Digital Economy Laboratory lirj19, yangpf, xuebai, zhanglj@ios.ac.cn hanwei.zhang@irisa.fr
 chengchao@nj.iscas.ac.cn amzhou@cs.ecnu.edu.cn

Abstract

In this paper, we propose a framework of filter-based ensemble of deep neural networks (DNNs) to defend against adversarial attacks. The framework builds an ensemble of sub-models — DNNs with differentiated preprocessing filters. From the theoretical perspective of DNN robustness, we argue that under the assumption of high quality of the filters, the weaker the correlations of the sensitivity of the filters are, the more robust the ensemble model tends to be, and this is corroborated by the experiments of transfer-based attacks. Correspondingly, we propose a principle that chooses the specific filters with smaller Pearson correlation coefficients, which ensures the diversity of the inputs received by DNNs, as well as the effectiveness of the entire framework against attacks. Our ensemble models are more robust than those constructed by previous defense methods like adversarial training, and even competitive with the classical ensemble of adversarial trained DNNs under adversarial attacks when the attacking radius is large.

1 Introduction

Recent research reveals that deliberately crafted adversarial perturbations succeed in leading Deep Neural Networks (DNNs) to make wrong predictions, not only when attackers are aware of the architecture of DNNs, i.e., white-box setting, but also when they only have access to the inputoutput pairs of DNNs, i.e., black-box setting. This discovery exposes the potential danger in existing machine learning applications and encourages defenses against adversarial attacks. These defenses are divided into two families, namely reactive defenses and proactive defenses. Reactive defenses [31, 8, 28, 30] aim to gain robustness by introducing an extra element to recognize or remove the adversarial context. Proactive defenses [7, 17, 16, 5] attempt to build networks inherently robust to adversarial attacks.

Transformations [31, 8], as a typical reactive approach, remove adversarial effects via applying simple filters. It is cheap but performs poorly against strong attacks, e.g., PGD [17], C&W [4] and DeepFool [18]. To augment the performance, randomness [22, 21] and representation [19, 3, 15] are introduced into transformation. Transformation gains robustness but loses accuracy, since the

original images are altered when it discards adversarial context. The networks learn from original data and cannot recognize the distorted information.

Adversarial Training [7, 17], as a proactive defense, augments the training process with adversarial images such that the network learns the relative knowledge. To produce adversarial images, adversarial training employees a special attack. Since different attacks have different preferences, the model is vulnerable to unseen attacks. The ensemble is a solution to amend this drawback. It consists of several sub-models which learn from similar but different training sets, for instance, applying Gaussian noise to inputs and bootstrap [27] to augment robustness. Incorporating randomness stabilizes the performance of ensemble models. Random Self-Ensemble (RSE) [14] adds random noise layers to prevent strong gradient-based attacks.

Diversity is essential to ensembles. To increase the diversity of adversarial examples during the training, ensemble adversarial training [29] adds adversarial examples transferred from other pretrained models. Ensemble-of-specialists [1] multiplies adversarial examples targeted over different incorrect labels. This defense is confirmed not robust enough [10]. Other than data augmentation, Adaptive Diversity Promoting (ADP) [20] and Diversity Training [11] design a regularizer to encourage diversity. However, these methods either fail in defending against strong attacks or are too expensive because it needs too many sub-models to achieve a decent diversity. So the question arises:

What is the advantageous diversity to improve the ensemble defenses against adversarial attacks?

Contributions. This work investigates the answer to this question. Inspired by the transformation defenses, we train sub-models with different front filters, such as dimension reduction, color quantization, and frequency filter. The model trained on a particular front filter is sensitive to a specific type of distortion. These front filters distort adversarial contexts. At the same time, training with transformed data allows models to learn and maintain accuracy on them. We analyze the Pearson correlation coefficient among the models and the performance of the models and their ensemble. We infer that the sub-models with weakly correlated sensitivity constitute a more robust ensemble, and propose a simple and powerful defense framework for ensemble models based on the inference. Finally, the experimental results demonstrate that the proposed method improves the robust of the network against adversarial examples.

In the rest of the paper, we first introduce some basic notations and adversarial attacks in Section 2. After elaborating the framework and the theoretical analysis in Section 3, we present experimental analysis and evaluation in Section 4. Finally, we conclude this paper in Section 5.

2 Preliminary

In this section, we first state some basic notions of DNNs and the definition of DNN robustness in a local region. Then we recall the norm-based robustness region, as well as the Lipschitz constant of DNNs. After that, we give a brief introduction to a few existing attacks used in our experiments.

2.1 Deep Neural Network and Local Robustness

Our work concentrates on the image classification task. A DNN, which can be characterized as a function $f : \mathbb{R}^m \to \mathbb{R}^n$, usually gives prediction by maximizing the output vector, i.e., $C_f(x) := \arg \max_{1 \le i \le n} f_i(x)$, where $x \in \mathbb{R}^m$ represents an image. To optimize the network, we minimize the cost function $\mathbb{J}(f, x, \ell)$, in which ℓ is the ground truth.

Intuitively, the local robustness of a DNN ensures the consistency of its behavior of a given input under certain perturbations, and a strict robustness condition ensures that there is no adversarial example around an input x. Formally, the local robustness of a DNN can be defined as below.

Definition 1 (DNN robustness). Given a DNN $f : \mathbb{R}^m \to \mathbb{R}^n$ and an input region $B \subset \mathbb{R}^m$, we say that f is (locally) robust in B if for any $x, x' \in B$, we have $C_f(x) = C_f(x')$.

In a typical way, the region B here is usually defined by the neighborhood of an input, where L_p -norm balls are commonly used. As the case of the L_2 , the neighborhood of an input \bar{x} bounded by

the L_2 -norm can be described as an L_2 ball: The L_2 (closed) ball with the center $\bar{x} \in \mathbb{R}^n$ and the radius r > 0 is defined as $B_2(\bar{x}, r) = \{x \in \mathbb{R}^n \mid ||x - \bar{x}||_2 \le r\}$.

Lipschitz constant of DNNs The Lipschitz constant of a function is a measure to indicates the maximum ratio between variations in the output space and variations in the input space. In [25], a DNN $f : \mathbb{R}^m \to \mathbb{R}^n$ is proved to be Lipschitz continuous. Namely, there exists $\mathcal{L} > 0$, s.t. for any $x, x' \in \mathbb{R}^m$,

$$||f(x) - f(x')||_2 \le \mathcal{L} \cdot ||x - x'||_2,$$

and here \mathcal{L} is called a Lipschitz constant of f. Generally, DNNs with a smaller Lipschitz constant are likely to be more robust.

2.2 Adversarial Attacks

Adversarial attacking methods attempt to find an imperceptible perturbation leading to misclassification, also regarded as a testing method for network robustness. We present several fundamental untargeted attacks widely used in existing literature. Hereafter, we denote a potential adversarial example as x', the adversarial perturbation as δ , and the gradient calculated from the cost function to input as $\nabla_x \mathbb{J}(x)$.

Fast Gradient Sign Method (FGSM) Fast Gradient Sign Method (FGSM) by Goodfellow and his colleagues in 2014 [7] simply uses the one-step gradient to generate the perturbation:

$$\boldsymbol{x}' = \boldsymbol{x} + \boldsymbol{\delta} = \boldsymbol{x} - r\operatorname{sign}(\nabla_{\boldsymbol{x}} \mathbb{J}(\boldsymbol{x})). \tag{1}$$

It is the perturbation that minimizes the first-order objective function for the constraint $\|\delta\|_{\infty} = r$.

Projected Gradient Descent (PGD) PGD initializes $x'_0 := x$ and then iterates by progressing in the opposite direction of the gradient with stepsize α . The accumulated distortion are projected onto an L_p -norm ball [17]:

$$\boldsymbol{x}_{i+1}' := \mathbb{P}_{B_p(\boldsymbol{x},r)}(\boldsymbol{x}_i' - \alpha \mathsf{n}(\nabla_{\boldsymbol{x}} \mathbb{J}(\boldsymbol{x}_i'))),$$
(2)

where $n(\boldsymbol{x}) := \boldsymbol{x} / \|\boldsymbol{x}\|_p$, and

$$\mathbb{P}_{B_p(\boldsymbol{x},r)}(\boldsymbol{x}') := \begin{cases} \boldsymbol{x}', & \text{if } \|\boldsymbol{x}' - \boldsymbol{x}\|_p < r, \\ \boldsymbol{x} + rn(\boldsymbol{x}' - \boldsymbol{x}), & \text{otherwise.} \end{cases}$$
(3)

The L_p -norm ball used for projection is $B_p(x, r)$, centered in x with radius r. Again, the attack does not end when x'_i hits the boundary of the ball $B_p(x, r)$ for the first time. It continues and seeks to minimize the objective function while remaining on the sphere.

Basic Iterative Method (BIM) BIM [13], as an iterative version of FGSM, it employees the sign of gradients of network iteratively with stepsize α to update adversarial perturbations. The principle of BIM is similar to a L_{∞} -norm version of PGD. All the pixels in the adversarial example are clipped into range [-r, r], i.e., adversarial perturbations are resized within the surface of an L_{∞} -norm ball with radius r. The main difference is that PGD utilizes a random initialization and uses the gradients directly.

Backward Pass Differentiable Approximation (BPDA) BPDA [2] allows attackers to generate adversarial perturbations targeted at the network with defenses as a whole. BPDA approximates derivatives by computing the forward pass normally and computing the backward pass using a differentiable approximation of the defense function. For instance, if it is impossible to calculate gradients through the transformation, BPDA generates adversarial examples by including the transformation during the forward pass and replaces the transformation with an identity function during the backward pass under the assumption that the transformation output is close to the original input.

3 Methodology

In this section, we state the structure of our ensemble framework. A filter is an image transformation that extracts some important features of the original image. We embed a filter in each sub-model as

the core component, which provides the diversity of sub-models. Then we analyze the relationship between the correlations of the filters and the local robustness, which induces a principle of choosing the optimal filter combination. This improves the ensemble defense against adversarial attacks.

3.1 Filter-based Ensemble

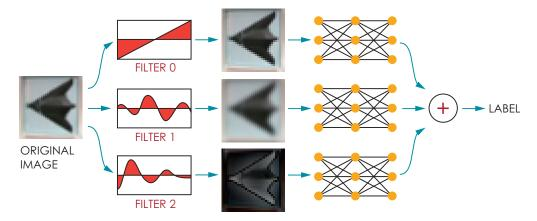


Figure 1: An illustration of the structure of our ensemble model.

The structure of an ensemble model is shown in Figure 1. The model consists of several different sub-models, each of them equipped with a DNN and a front filter. As shown in Figure 1, an input image is pre-processed by three different filters, and the obtained results are then respectively fed into three DNNs, which classify them and output the classification label individually. In the end, the results of each sub-models are combined by a voting mechanism. Formally, a certain sub-model applies a front filter, denoted by $\zeta(\boldsymbol{x}) : \mathbb{R}^m \to \mathbb{R}^s$, on the original inputs, and the DNN model follows the filter by $f(\boldsymbol{x}) : \mathbb{R}^s \to \mathbb{R}^n$. Then an ensemble model with k sub-models $(\zeta_i, f_i)_{i=1}^k$ can be expressed as

$$\mathcal{E}(\boldsymbol{x}) = \operatorname{Vote}(\{C_{f_i} \circ \zeta_i(\boldsymbol{x})\}_{i=1}^k),$$

where the function Vote outputs the mode of the results of the sub-models, i.e., the classification label which appears the most times.

We call a input x stable for an ensemble model \mathcal{E} if the output labels of all the sub-models in \mathcal{E} are consistent. It is easy to obtain the following proposition.

Proposition 1. The ensemble model \mathcal{E} cannot be attacked at a stable input \mathbf{x} by the perturbation $\boldsymbol{\delta}$ if any two sub-models are not attacked simultaneously at their respective inputs $\zeta(\mathbf{x})$ by the perturbations $\zeta(\mathbf{x} + \boldsymbol{\delta}) - \zeta(\mathbf{x})$.

To defend against an adversarial attack, we propose to build a more robust ensemble model. Unlike network-based defenses like adversarial training, we do not focus on training skills for the sub-models to improve robustness. On the contrary, our principle is to enhance the diversity of sub-models by extracting partial features of inputs using differentiated front filters. Since it is hard for an adversarial attack to effectively affect all sub-models at the same time, the ensemble model achieves better robustness from the diversity of front filters.

So, the key to establish this ensemble model is how to choose a proper filter combination that provide both accuracy and robustness. In the following, we explain how we gain a more robust ensemble model through the relation among the filters.

3.2 Low Correlation Implies Strong Robustness

In this subsection, we give a theoretical description on the intuition that a low correlation of the sensitivity of two filters implies a more robust ensemble model under the assumption that the filters are of high quality, and this will guide us to choose the optimal filter combination from the candidates.

For an input
$$\boldsymbol{x} \in \mathbb{R}^m$$
 and a perturbation $\boldsymbol{\delta} \in \mathbb{R}^m$, we define a function $r : \mathbb{R}^m \times \mathbb{R}^m \to \mathbb{R}_{\geq 0}$ as
 $r(\boldsymbol{x}, \boldsymbol{\delta}) = \|\zeta(\boldsymbol{x} + \boldsymbol{\delta}) - \zeta(\boldsymbol{x})\|_2$
(4)

to measure the sensitivity of a filter ζ , i.e., the L_2 -norm of the perturbation affecting the input of the DNN in the sub-model. Considering r as a random variable, we invoke the *Pearson correlation coefficient* to evaluate the correlation of the sensitivity of two filters, which is expressed as

$$\rho_{r_1,r_2} = \frac{\mathbf{E}[r_1r_2] - \mathbf{E}[r_1]\mathbf{E}[r_2]}{\sqrt{\mathrm{Var}[r_1]\mathrm{Var}[r_2]}} \,. \tag{5}$$

We assume that the filters in the ensemble model are of high quality, which means that the interpretation of the difference of two images by each filter sincerely reflects their semantics difference in statistics, i.e., the random variables r_1 and r_2 are identically distributed. Under this assumption, the equation (5) indicates that $E[r_1r_2]$ is monotonically increasing w.r.t. ρ_{r_1,r_2} .

For a certain DNN f and an input x classified into label ℓ , we define the score difference by $\Delta_f(x) = \min_{i \neq \ell} (f_\ell(x) - f_i(x))$. Then the robust radius at an input \bar{x} can be estimated according to the following lemma.

Lemma 1 ([32]). Consider a DNN defined by $f(\boldsymbol{x}) : \mathbb{R}^m \to \mathbb{R}^n$, whose Lipschitz constant is \mathcal{L}_f . Then for an input $\bar{\boldsymbol{x}}$, the DNN is robust in $B_2(\bar{\boldsymbol{x}}, r)$ with $r < \frac{\Delta_f(\bar{\boldsymbol{x}})}{\sqrt{2}\mathcal{L}_f}$.

Then, we can infer that two DNNs f_1 and f_2 cannot be attacked simultaneously at \bar{x}_1 and \bar{x}_2 by the perturbations δ_1 and δ_2 respectively, if

$$\|\boldsymbol{\delta}_1\|_2 \|\boldsymbol{\delta}_2\|_2 < \frac{\Delta_{f_1}(\bar{\boldsymbol{x}}_1)\Delta_{f_2}(\bar{\boldsymbol{x}}_2)}{2\mathcal{L}_{f_1}\mathcal{L}_{f_2}} \,. \tag{6}$$

In our framework, \bar{x}_1 and \bar{x}_2 are the input processed by two filters, and $\|\delta_1\|_2$ and $\|\delta_2\|_2$ are the sensitivity calculated by (4). It is clear that the right part in the inequality (6) is determined by the structure and parameters of the DNNs, while the left part is determined by the front filters.

The expectation $E[r_1, r_2]$ is a statistical description of the item $\|\boldsymbol{\delta}_1\|_2 \|\boldsymbol{\delta}_2\|_2$ in (6): A small expectation $E[r_1, r_2]$ imples that the value of $\|\boldsymbol{\delta}_1\|_2 \|\boldsymbol{\delta}_2\|_2$ tends to be small statistically. Consequently, by combining (5), (6) and Proposition 1, we infer that low correlation of the sensitivity among filters implies strong robustness of ensemble models. This leads to our principle as '**minimum correlation coefficients**' for choosing filter combinations, i.e., to optimize the robustness of our ensemble model, we choose the filters among which the correlation is the weakest.

Remark 1. Note that the cosine similarity of $\zeta(\mathbf{x} + \ell) - \zeta(\mathbf{x})$ between two filters is also a measure of their correlation. However, we only consider the sensitivity from the perspective of magnitudes of perturbation vectors generated by filters, because the gradient of the entire sub-model depends on both the filter and the DNN, so we do not choose to analyze their directions without considering the following DNNs.

3.3 Filter Candidates

The original image is prop-processed by a filter before it is sent to the network. Therefore, some information is discarded and thus the overall entropy of the image is reduced. It is also regarded as a manual feature extraction procedure that extracts the most important features that benefit the task. It is generally harder to attack the filtered image because there is less information that the attacking methods can utilize. The filters we use are categorized into the following four classes.

Dimension Reduction The easiest way to reduce the entropy of an image is to reduce its dimensionality. Color pictures have three dimensions, i.e., length, width, and color channels. It is simple to reduce the first two dimensions by downsizing an image. Grayscale transformation can compress the color channels into one grayscale channel. Generally, downsizing and grayscale transformation preserve the overview of the original image with certain loss of details. Bilinear interpolation is used in downsizing filters. We use the ITU-R BT.601¹ luma transformation for the grayscale filter.

Color Quantization Another way to reduce the complexity of an image is to reduce its number of colors. The size of a CIFAR-10 image is 32×32 . It may have $1\,024$ colors at most. But it can

¹BT.601 : Studio encoding parameters of digital television for standard 4:3 and wide screen 16:9 aspect ratios: https://www.itu.int/rec/R-REC-BT.601-7-201103-I/en

still be recognizable using much fewer colors. The fast octree algorithm [6] is adopted to reduce the colors of the image. A full-size octree with a depth of seven can be used to partition the RGB color space. The octree subdivides the colorspace into eight octants recursively. Each leaf node of the octree represents an individual color. The fast octree algorithm builds the tree according to the color of a given image and merges the leaf nodes when the number of colors overflows.

Frequency Filters In digital image processing, frequency filters are commonly applied to extract useful features from pictures. The high-frequency features are usually the noise and the details of the original image, and the low-frequency features are often its overview. The high-pass filters suppress the low-frequency features, and the low-pass filters do the opposite. Our low-pass and high-pass filters are based on the discrete Fourier Transform. Via shifting the low-frequency part to the center of the spectrum and multiplying it by a Gaussian mask (high-pass mask) element-wise, we obtain the low-pass (high-pass) filtered image.

Data Discretization Inputs for a DNN can be any real value, while the 8-bit RGB color model takes integer values in the range of [0, 255]. To keep the practical meaning of an input, real numbers are approximated by its closest integer. This is essential since the DNN for image classification should have actual image data instead of arbitrary inputs. When we use iterative methods to attack the DNN, discretization can help generate practical adversarial examples. In our ensemble model, every sub-model trained with the original data is equipped with a discretization filter.

4 Experimental Evaluation

In this section, we demonstrate the experimental results to support our inference and our method. We first give a brief introduction of the experimental settings, and then show our study of the correlation between filters in Section 3.2. We measure the robustness of our models with respect to transferability, via calculating the accuracy of our models on adversarial examples produced by attacking the original network. In the end, two front filters are chosen by 'minimum correlation coefficients' to constitute the ensemble defense. We compare its robustness with adversarial training. We generate adversarial examples under various attacks implemented in FoolBox [23, 24]. The FoolBox version is 3.31, and the license is MIT license. All experiments are conducted on a Windows 10 laptop with Intel i7-9750H, GTX 2060, and 16G RAM.

Dataset and Network We train our models on the CIFAR-10 [12] dataset under the MIT license. The CIFAR-10 dataset contains 60 000 RGB images in total with ten exclusive classes. We train our ResNet18 [9] models on the 50 000 training images and test them on the 10 000 testing images. We use the stochastic gradient descent optimizer for training with 0.1, 0.01, and 0.001 as the learning rate successively.

4.1 The Optimal Filter Combination for Ensemble

We analyze the Pearson correlation coefficients for each pair of the candidate filters and pick the least correlated filters for the ensemble with the minimum correlation coefficients. We also evaluate the robustness of sub-models on adversarial examples produced on the original network.

Statistical Correlation Analysis for Filters We apply noise of size $\epsilon \le 20/255$ to 100 images randomly picked from the test set and evaluate Pearson correlation coefficient according to (5). As reported by Figure 2, the correlation coefficient between the high-pass filtered data and the original inputs is the largest, i.e., 0.90. The grayscale filtered data gets 0.47, the second to the original inputs. It indicates that adversarial examples produced on the original network easily transfer to the sub-models with these filters. The downsizing filter strongly correlates With the low-pass filter, implying that they are probably deceived by the same adversarial examples. The 16 color reduction filter shows little correlation, i.e., 0.02, to the low-pass filter, and they both have a relatively low correlation to the original data, i.e., 0.13 and 0.30. According to minimum correlation coefficients, the robust ensemble model includes the original network and the two sub-models trained with the low-pass filter and the 16 color reduction filter.



Figure 2: The Pearson correlation coefficient between the sensitivity of different filtered data. The low-pass and the 16 color reduction filter is marked yellow since they have the smallest coefficient.

Transfer-based Attack Analysis We generate adversarial examples against the original network by FGSM and PGD attacks with different values of attacking radius ϵ and test them on the sub-models trained with filtered data. In Figure 3, the sub-models with the low-pass, color quantization, and downsizing filters perform better than the original network against both FGSM and PGD attacks. The accuracy of these sub-models remains above 50% when the attacking radius is 20/255 under the FGSM attack. The PGD attack is more powerful against the original network and drops its accuracy to nearly 0. The sub-model with a downsizing filter has the lowest accuracy among the three sub-models, which is 62.39% under the PGD attack. However, the sub-models with the grayscale and the high-pass filters are vulnerable to the transfer-based attack. These sub-models have lower accuracy than the original network under the FGSM attack with $\epsilon \geq 10/255$. It is consistent with our analysis in Section 3.2, which suggests that these two filters should not be part of the ensemble.

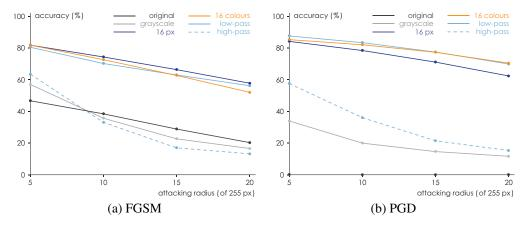


Figure 3: The transferability of the adversarial examples against the original network generated by FGSM (left) and PGD (right). Note that the accuracy of the original network is near 0 under the PGD attack.

4.2 Comparison with Different Ensemble Methods

In this section, we compare the adversarial accuracy of our ensemble model with different ensemble models. The details of each ensemble model are as follows:

• Minimum correlated Ensemble According to statistical correlation analysis for filters, we choose the 16 color reduction filter and the low-pass filter for the ensemble, which have the

lowest correlation. The ensemble includes the original network to maintain state-of-the-art accuracy on clean data.

- **Maximum correlated Ensemble** The worst-case situation suggested by statistical correlation analysis is to constitute the ensemble with the original network and the two sub-models with the high-pass and grayscale filters, whose correlation is the highest as shown in Figure 2.
- Gaussian Noise Ensemble [27] The ensemble of models trained with Gaussian noise is the most robust model compared to the other ensemble methods [27]. We train three sub-models with Gaussian noise to build the ensemble model.

We compare the minimum correlated model to the Gaussian noise ensemble model and the maximum correlated ensemble model. We choose the BPDA attack based on the BIM to attack ensemble models. We use the sum of the gradient of sub-models to attack the ensemble model as a whole. The number of iterations is 20, and the step size is $\epsilon/10$. Hereafter, the vote-based ensemble follows the voting mechanism described in Section 3, and the score-based ensemble outputs the class with the maximum average score.

According to Figure 4(a), when the disturbance is 5/255, 10/255, 15/255, and 20/255, the scorebased accuracy of the minimum correlated ensemble model is 27.52%, 22.4%, 14.33%, and 8.59%higher than the Gaussian noise model, and is 25.54%, 15.46%, 9.53%, and 5.59% higher than the maximum correlated model, respectively. The minimum correlated ensemble model also has higher vote-based adversarial accuracy than the Gaussian ensemble model and the maximum correlated ensemble model. It agrees with the previous analysis that the ensemble model with less correlated sub-models obtains better adversarial robustness.

Figure 4(b) demonstrates the accuracy of sub-models when the ensemble model is attacked as a whole. When we attack the Gaussian noise ensemble model, the accuracy differences among its sub-models are close, which is 6.09% at most. Also, the accuracy of its three sub-models decreases in a similar pattern. However, the sub-models of the minimum correlated ensemble model perform differently. The accuracy of the sub-model with the low-pass filter stabilizes when the radius is larger than 5/255. The accuracy of the sub-model with the 16 color filter and the original network decreases with a relatively larger accuracy difference of 8.48% at least. It justifies that our minimum correlated ensemble model improves robustness against adversarial attacks by introducing advantageous diversity.

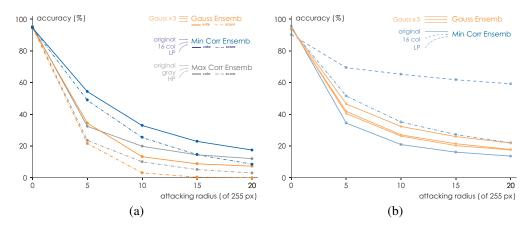


Figure 4: Adversarial accuracy of minimum correlated ensemble model, the maximum correlated ensemble model and the Gaussian noise ensemble model under the BPDA attack. The sub-model accuracy of the minimum correlated ensemble model and the Gaussian noise ensemble model is presented on the right.

4.3 Comparison with Adversarial Training

Adversarial training is one of the most effective methods to improve the robustness of a DNN. We use the method proposed in [26] and compare the robustness of our minimum correlated ensemble

model with the adversarial training. The adversarial training procedure takes 4 iterations with the maximal perturbation size $\epsilon = 8/255$.

Comparison with a single Adversarial Training Model We first compare our ensemble model with one single adversarial training model. The grey line in Figure 5(a) shows the adversarial robustness of a single adversarially trained model. Our ensemble model has better adversarial accuracy under all perturbations. The score-based accuracy of our method is 12.53% higher than the single adversarial trained model at $\epsilon = 10$. It is worth highlighting that every sub-model in our ensemble model has no defense mechanisms acting on the network. In other words, our ensemble-based defense can build robust models competing with adversarial training without manipulating the network.

Comparison with Adversarial Training Ensembles We compare our method with the ensemble of three independent adversarially trained models. The orange lines in Figure 5(a) show the performance of the ensemble model using adversarial training. Remarkably, our score-based ensemble model has better accuracy than its counterpart with adversarial training when the perturbation size is large, i.e., $\epsilon \ge 10/255$. Meanwhile, our vote-based ensemble is very close to the one with adversarial training. Our ensemble model has a comparable defense to the ensemble of adversarially trained sub-models.

The orange lines in the right part of Figure 5(b) depict the accuracy of adversarially trained submodels when the ensemble model is attacked as a whole. Comparing with the sub-models trained with Gaussian noise in Figure 4, adversarial training does not significantly improve the diversity between sub-models. The accuracy difference between sub-models is still relatively small, and that means the attacking methods can affect different sub-models simultaneously.

Since the adversarial training works on the network level and our method works on the data level, it is natural to combine these two methods. We demonstrate our ensemble model with adversarial training in Figure 5(a) using the cyan lines. Our ensemble model with adversarial training reaches a better robustness performance in both score-based and vote-based settings. The vote-based ensemble model achieves 71.53% accuracy at $\epsilon = 5/255$. Conclusively, we build an ensemble model with high adversarial robustness using both our filter-based defense and adversarial training.

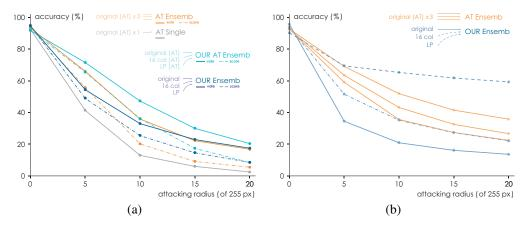


Figure 5: Adversarial accuracy of the single adversarial trained (AT) model, ensemble model with adversarial training, our ensemble model with and without adversarial training under the BPDA attack. The sub-model accuracy of our ensemble model and the ensemble model with adversarial training is presented on the right.

5 Conclusion

In this work, we investigate the advantageous diversity of the ensemble model against adversarial attacks. By studying the robustness of ensemble DNNs and the Pearson correlation coefficient among models trained with filters, we propose the "minimum correlation coefficients" principle for choosing filters, which is instrumental in building the ensemble defense.

Beyond existing ensemble defenses, we consider the diversity of ensemble models with a new perspective. We obtain the diversity from the filtered training data and confirm it experimentally. We observe that our ensemble model without adversarial information is more robust against adversarial attacks than adversarial training models.

Our discovery not only contributes to proposing a decent robust ensemble model but also supplies data diversity. As our future work, it is interesting to study further how much robustness we could gain from data diversity and model ensemble. We are also considering extending our framework to larger datasets like ImageNet and training our sub-models using different network structures.

References

- [1] Mahdieh Abbasi and Christian Gagné. Robustness to adversarial examples through an ensemble of specialists. *arXiv preprint arXiv:1702.06856*, 2017.
- [2] Anish Athalye, Nicholas Carlini, and David Wagner. Obfuscated gradients give a false sense of security: Circumventing defenses to adversarial examples. arXiv preprint arXiv:1802.00420, 2018.
- [3] Jacob Buckman, Aurko Roy, Colin Raffel, and Ian Goodfellow. Thermometer encoding: One hot way to resist adversarial examples. In *Proceedings of International Conference on Learning Representations (ICLR)*, 2018.
- [4] Nicholas Carlini and David Wagner. Towards evaluating the robustness of neural networks. In *Proceedings of the IEEE Symposium on Security and Privacy (SP)*, 2017.
- [5] Hao-Yun Chen, Jhao-Hong Liang, Shih-Chieh Chang, Jia-Yu Pan, Yu-Ting Chen, Wei Wei, and Da-Cheng Juan. Improving adversarial robustness via guided complement entropy. In *Proceedings of the IEEE International Conference on Computer Vision (ICCV)*, pages 4881– 4889, 2019.
- [6] M. Gervautz and W. Purgathofer. A simple method for color quantization: Octree quantization. In *New Trends in Computer Graphics*, pages 219–231, 1988.
- [7] Ian J Goodfellow, Jonathon Shlens, and Christian Szegedy. Explaining and harnessing adversarial examples. arXiv preprint arXiv:1412.6572, 2014.
- [8] Chuan Guo, Mayank Rana, Moustapha Cisse, and Laurens van der Maaten. Countering adversarial images using input transformations. *arXiv preprint arXiv:1711.00117*, 2017.
- [9] Kaiming He, Xiangyu Zhang, Shaoqing Ren, and Jian Sun. Deep residual learning for image recognition. In *Proceedings of the IEEE conference on Computer Vision and Pattern Recognition (CVPR)*, pages 770–778, 2016.
- [10] Warren He, James Wei, Xinyun Chen, Nicholas Carlini, and Dawn Song. Adversarial example defense: Ensembles of weak defenses are not strong. In *Proceedings of 11th {USENIX}* workshop on offensive technologies (*{WOOT} 17*), 2017.
- [11] Sanjay Kariyappa and Moinuddin K Qureshi. Improving adversarial robustness of ensembles with diversity training. *arXiv preprint arXiv:1901.09981*, 2019.
- [12] Alex Krizhevsky, Geoffrey Hinton, et al. Learning multiple layers of features from tiny images. Technical report, Citeseer, 2009.
- [13] Alexey Kurakin, Ian Goodfellow, and Samy Bengio. Adversarial examples in the physical world. *arXiv:1607.02533*, 2016.
- [14] Xuanqing Liu, Minhao Cheng, Huan Zhang, and Cho-Jui Hsieh. Towards robust neural networks via random self-ensemble. In *Proceedings of the European Conference on Computer Vision (ECCV)*, pages 369–385, 2018.
- [15] Zihao Liu, Qi Liu, Tao Liu, Nuo Xu, Xue Lin, Yanzhi Wang, and Wujie Wen. Feature distillation: Dnn-oriented jpeg compression against adversarial examples. In *Proceedings of the IEEE conference on Computer Vision and Pattern Recognition (CVPR)*, pages 860–868. IEEE, 2019.
- [16] Chunchuan Lyu, Kaizhu Huang, and Hai-Ning Liang. A unified gradient regularization family for adversarial examples. In *Proceedings of IEEE International Conference on Data Mining* (*ICDM*), pages 301–309. IEEE, 2015.

- [17] Aleksander Madry, Aleksandar Makelov, Ludwig Schmidt, Dimitris Tsipras, and Adrian Vladu. Towards deep learning models resistant to adversarial attacks. *arXiv preprint arXiv:1706.06083*, 2017.
- [18] Seyed-Mohsen Moosavi-Dezfooli, Alhussein Fawzi, and Pascal Frossard. Deepfool: a simple and accurate method to fool deep neural networks. In *Proceedings of the IEEE conference on Computer Vision and Pattern Recognition (CVPR)*, 2016.
- [19] Seyed-Mohsen Moosavi-Dezfooli, Ashish Shrivastava, and Oncel Tuzel. Divide, denoise, and defend against adversarial attacks. *arXiv preprint arXiv:1802.06806*, 2018.
- [20] Tianyu Pang, Kun Xu, Chao Du, Ning Chen, and Jun Zhu. Improving adversarial robustness via promoting ensemble diversity. In *Proceedings of International Conference on Machine Learning (ICML)*, pages 4970–4979, 2019.
- [21] Aaditya Prakash, Nick Moran, Solomon Garber, Antonella DiLillo, and James Storer. Deflecting adversarial attacks with pixel deflection. In *Proceedings of the IEEE conference on Computer Vision and Pattern Recognition (CVPR)*, pages 8571–8580, 2018.
- [22] Edward Raff, Jared Sylvester, Steven Forsyth, and Mark McLean. Barrage of random transforms for adversarially robust defense. In *Proceedings of the IEEE conference on Computer Vision and Pattern Recognition (CVPR)*, pages 6528–6537, 2019.
- [23] Jonas Rauber, Wieland Brendel, and Matthias Bethge. Foolbox: A python toolbox to benchmark the robustness of machine learning models. In *Proceedings of International Conference* on Machine Learning (ICML), Reliable Machine Learning in the Wild Workshop, 2017.
- [24] Jonas Rauber, Roland Zimmermann, Matthias Bethge, and Wieland Brendel. Foolbox native: Fast adversarial attacks to benchmark the robustness of machine learning models in pytorch, tensorflow, and jax. *Journal of Open Source Software*, 5(53):2607, 2020.
- [25] Wenjie Ruan, Xiaowei Huang, and Marta Kwiatkowska. Reachability analysis of deep neural networks with provable guarantees. In *Proceedings of the Twenty-Seventh International Joint Conference on Artificial Intelligence (IJCAI)*, pages 2651–2659, 2018.
- [26] Ali Shafahi, Mahyar Najibi, Amin Ghiasi, Zheng Xu, John Dickerson, Christoph Studer, Larry S Davis, Gavin Taylor, and Tom Goldstein. Adversarial training for free! arXiv preprint arXiv:1904.12843, 2019.
- [27] Thilo Strauss, Markus Hanselmann, Andrej Junginger, and Holger Ulmer. Ensemble methods as a defense to adversarial perturbations against deep neural networks. *arXiv preprint arXiv:1709.03423*, 2017.
- [28] Bo Sun, Nian-Hsuan Tsai, Fangchen Liu, Ronald Yu, and Hao Su. Adversarial defense by stratified convolutional sparse coding. In *Proceedings of the IEEE conference on Computer Vision and Pattern Recognition (CVPR)*, 2019.
- [29] Florian Tramèr, Alexey Kurakin, Nicolas Papernot, Ian Goodfellow, Dan Boneh, and Patrick McDaniel. Ensemble adversarial training: Attacks and defenses. *arXiv preprint arXiv:1705.07204*, 2017.
- [30] Cihang Xie, Jianyu Wang, Zhishuai Zhang, Zhou Ren, and Alan Yuille. Mitigating adversarial effects through randomization. *arXiv preprint arXiv:1711.01991*, 2017.
- [31] Weilin Xu, David Evans, and Yanjun Qi. Feature squeezing: Detecting adversarial examples in deep neural networks. *arXiv preprint arXiv:1704.01155*, 2017.
- [32] Pengfei Yang, Jianlin Li, Jiangchao Liu, Cheng-Chao Huang, Renjue Li, Liqian Chen, Xiaowei Huang, and Lijun Zhang. Enhancing robustness verification for deep neural networks via symbolic propagation. *To appear in Formal Aspects of Computing*, 2021.