Phase transitions in intrinsic magnetic topological insulator with high-frequency pumping

Fang Qin, 1, 2, 3, * Rui Chen, 1, 4, * and Hai-Zhou $Lu^{1,5,\dagger}$

¹Shenzhen Institute for Quantum Science and Engineering and Department of Physics, Southern University of Science and Technology (SUSTech), Shenzhen 518055, China
 ²CAS Key Laboratory of Quantum Information, University of Science and Technology of China, Chinese Academy of Sciences, Hefei, Anhui 230026, China
 ³Department of Physics, National University of Singapore, Singapore 117542
 ⁴School of Physics, Southeast University, Nanjing 211189, China
 ⁵Shenzhen Key Laboratory of Quantum Science and Engineering, Shenzhen 518055, China (Dated: October 14, 2021)

In this work, we investigate the topological phase transitions in an effective model for a topological thin film with high-frequency pumping. In particular, our results show that the circularly polarized light can break the time-reversal symmetry and induce the quantum anomalous Hall insulator (QAHI) phase. Meanwhile, the bulk magnetic moment can also break the time-reversal symmetry. Therefore, it shows rich phase diagram by tunning the intensity of the light and the thickness of the thin film. Using the parameters fitted by experimental data, we give the topological phase diagram of the Cr-doped Bi₂Se₃ thin film, showing that by modulating the strength of the polarized optical field in an experimentally accessible range, there are four different phases: the normal insulator phase, the time-reversal-symmetry-broken quantum spin Hall insulator phase, and two different QAHI phases with opposite Chern numbers. Comparing with the non-doped Bi₂Se₃, it is found that the interplay between the light and bulk magnetic moment separates the two different QAHI phases with opposite Chern numbers. The results show that an intrinsic magnetic topological insulator with high-frequency pumping is an ideal platform for further exploring various topological phenomena with a spontaneously broken time-reversal symmetry.

I. INTRODUCTION

Topological insulators are band insulators with topologically protected boundary states and insulating bulk states [1–4]. A well-known topological insulator paradigm is the quantum Hall insulator (QHI) phase [5]. Distinct from the QHI phase, there also exists a quantized version of the Hall effects in a magnetically doped topological insulator without applying any an external magnetic field. In an intrinsic magnetic topological insulator [6–18], a band gap on the surface states of the topological materials is opened by the time-reversal symmetry breaking, which is essential for the realization of the quantum anomalous Hall insulator (QAHI) phase [6, 19– 21]. Physically, how to realize the QAHI phase has attracted much attention in the past few decades [22–26]. One of the promising physical schemes is on the basis of the topological insulators doped with magnetic impurities [27–34], where the interplay of the magnetic exchange interaction and the spin-orbit coupling gives rise to the band inversion between the conduction and valence bands. More importantly, the experimental realization of the QAHI phase has been reported in the thin films of Cr-doped (Bi,Sb)₂Te₃, which is an intrinsic magnetic topological insulator [6].

The quantum spin Hall insulator (QSHI) phase is another family member of the Hall effects [35–41]. To ex-

plain QSHI, we take the Kane and Mele model [35] for example. In this model, the spin-up and -down electrons exhibit opposite Chern numbers due to the spin-orbit coupling, so that the total Chern number vanishes but the spin Chern number is nonzero. Particularly, the QSHI phase has been observed experimentally in HgTe [42, 43]. Usually, the QSHI phase was considered to be protected by the time-reversal symmetry. However, it has been found that the QSHI phase with nonzero spin Chern numbers persists when the time-reversal symmetry is broken and this is called the time-reversal-symmetry-broken QSHI phase [40, 41].

Based on the Floquet theory that allows one to map a time-dependent problem into a stationary one, it has been shown that a periodic perturbation can induce topological phase transitions in a topological trivial insulator [44–67]. In particular, the quantum Hall effect induced by circularly polarized field in Dirac materials was predicted decade ago by Oka and Aoki [44]. Further, the theory given by Oka and Aoki was generalized for various topological insulators in the previous Refs. [45–67]. Later the corresponding Floquet topological insulators have been observed by experiments [52, 53]. Also, it has been shown that an intense high-frequency linearly polarized light can be used to manipulate the value of a gap in of a non-doped topological insulator thin film [63]. However, the linearly polarized light cannot include the contribution of $1/\omega$, so that they only estimated the terms proportional to $1/\omega^2$ [63], where ω is the frequency of the polarized light. Noteworthy, the circularly polarized light can include the contribution of $1/\omega$. Therefore, the

^{*} They contribute equally to this work.

[†] Corresponding author: luhz@sustech.edu.cn

impact of high-frequency pumping with the circularly polarized light on the thin films of topological insulators needs to be studied comprehensively.

In this work, we investigate the topological phase transitions in the atomically thin flakes of an intrinsic magnetic topological insulator with high-frequency pumping. Based on the results, it is found that the intensity of the circularly polarized light can be used as a knob to drive a topological transition. Different from the situation in the absent of optical field, there exist four different phases: the normal insulator (NI) phase, the timereversal-symmetry-broken QSHI phase, and two different QAHI phases with opposite Chern numbers $C = \pm 1$, respectively. In particular, for a special given layer thickness, one can apparently detect the tendency towards light-induced band inversion upon increasing optical field intensity and passing through the QSHI phase region. This means that the energy gap of the surface states can be tuned by adjusting the intensity of the driving optical field in an experimentally accessible range.

The paper is organized as the following: In Sec. II, we give the model Hamiltonian. In Sec. III, we introduce the Floquet theory for a time-periodic Hamiltonian. In Sec. IV, we give the polarized light and Floquet Hamiltonian which is used in the following calculations. Furthermore, we study the basis states at the Γ point in Sec. V. Moreover, we calculate the high-frequency pumping-induced topological properties of the effective Floquet Hamiltonian of the thin film in Sec. VI. In addition, we give the light-induced topological phase diagram in Sec. VII. Finally, we summarize in Sec. VIII.

II. MODEL

We take the periodic boundary conditions in the x-y plane such that k_x and k_y are good quantum numbers, and denote the thickness of the thin film along z direction as L. In the basis $(|p1_z^+,\uparrow\rangle,|p2_z^-,\uparrow\rangle,|p1_z^+,\downarrow\rangle,|p2_z^-,\downarrow\rangle)$ which are the hybridized states of Se p_z orbital and Bi p_z orbital, with even (+) and odd (-) parities, up (\uparrow) and down (\downarrow) spins, the low-energy three-dimensional Hamiltonian for Cr-doped Bi₂Se₃ is given by [68–73]

$$H(\mathbf{k}) = H_0(\mathbf{k}) + H_X(z),\tag{1}$$

where

$$H_{0}(\mathbf{k}) = \epsilon_{0}(\mathbf{k})I_{4} + \begin{pmatrix} M(\mathbf{k})\sigma_{z} - iA_{1}\partial_{z}\sigma_{x} & A_{2}k_{-}\sigma_{x} \\ A_{2}k_{+}\sigma_{x} & M(\mathbf{k})\sigma_{z} + iA_{1}\partial_{z}\sigma_{x} \end{pmatrix}. (2)$$

Here $\sigma_{x,y,z}$ are the Pauli matrices for the orbital degree of freedom, I_4 is the 4×4 identity matrix, $k_{\pm}=k_x\pm ik_y$, $\epsilon_0(\mathbf{k})=C_0-D_1\partial_z^2+D_2(k_x^2+k_y^2)$, $M(\mathbf{k})=M_0+B_1\partial_z^2-B_2(k_x^2+k_y^2)$, C_0 , D_i , M_0 , B_i , and A_i are model parameters with i=1,2. The parameters for $\mathrm{Bi}_2\mathrm{Se}_3$ are adopted as [5, 6]: $C_0=-0.0068$ eV, $D_1=1.3$ eVÅ²,

 $D_2=19.6~{\rm eV \mathring{A}^2},\, A_1=2.2~{\rm eV \mathring{A}},\, A_2=4.1~{\rm eV \mathring{A}},\, M_0=0.28~{\rm eV},\, B_1=10~{\rm eV \mathring{A}^2},\, {\rm and}~B_2=56.6~{\rm eV \mathring{A}^2}.$ The exchange field reads [71, 72]

$$H_X(z) = m_0 \tau_z \otimes \sigma_0, \tag{3}$$

where m_0 is the magnitude of the bulk magnetic moment [6], τ_z is the z Pauli matrix for the spin degree of freedom, σ_0 is a 2×2 unit matrix, and the magnetization energy along the z direction is given by m_0 , i.e., m_0 is the exchange field from the magnetic dopants.

III. FLOQUET FORMULA

The Floquet theory can be applied to a time-periodic Hamiltonian H(t)=H(t+T) with the period $T=2\pi/\omega$ and the frequency ω of the light. By employing the Floquet theory, the wave function of the time-periodic Schrödinger equation $i\partial_t\Psi(t)=H(t)\Psi(t)$, has the form $\Psi(t)=\sum_m\psi_me^{-i(\epsilon/\hbar+m\omega)t}$, where ϵ is the quasienergy and m is an integer. With a Fourier series expansion, we find that $\sum_m H_{n,m}\psi_m=\epsilon\psi_n$, where

$$H_{n,m} = n\hbar\omega\delta_{n,m} + \frac{1}{T} \int_0^T H(t)e^{i(n-m)\omega t}dt, \quad (4)$$

which is a block Hamiltonian of the Floquet state, n and m are integers. If $\Psi(t)$ is an eigenvector with the quasienergy ϵ , $e^{in\omega t}\Psi(t)$ is also an eigenvector of the system with the quasienergy $\epsilon + n\hbar\omega$.

From Eq. (4), one can have

$$H_{n,m} = \begin{pmatrix} \cdots & \cdots & \cdots & \cdots & \cdots \\ \cdots & H_{-1,-1} & H_{-1,0} & H_{-1,1} & \cdots \\ \cdots & H_{0,-1} & H_{0,0} & H_{0,1} & \cdots \\ \cdots & H_{1,-1} & H_{1,0} & H_{1,1} & \cdots \\ \cdots & \cdots & \cdots & \cdots & \cdots \end{pmatrix}, \quad (5)$$

where $H_{n,m} = H_{-m,-n}$ with $n \neq m$.

IV. POLARIZED LIGHT AND FLOQUET HAMILTONIAN

The time-dependent Hamiltonian can be experimentally introduced by normally illuminating with elliptically polarized light described by a time-varying gauge field $\mathbf{A}(t) = A(\sin(\omega t), \sin(\omega t + \varphi))$ [51, 60], which gives the optical field as $\mathbf{E}(t) = \partial \mathbf{A}(t)/\partial t = E_0(\cos(\omega t), \cos(\omega t + \varphi))$, where $E_0 = A/\omega$ is the amplitude of the optical field, ω is the frequency of the optical field, and the phase φ controls the polarization: when $\varphi = 0$ or π , the optical field is linearly polarized; when $\varphi = \pm \pi/2$, the optical field is circularly polarized; for example, $\mathbf{A}(t) = A(\sin(\omega t), \cos(\omega t))$ with $\varphi = \pi/2$; when φ takes other values, the optical field is elliptically polarized. As a high-frequency laser light, we choose the photon energy to be $\hbar\omega \approx 0.15$ eV ($\omega \sim 2.2789 \times 10^2$

THz), which is close to the typical values in recent optical pump-probe experiments. For example, the typical amplitude of light $A_0 = eA/\hbar = eE_0/(\hbar\omega)$ is about 0.03 Å⁻¹, and the corresponding electric field strength $E_0 = \hbar\omega A_0/e$ is 4.5×10^7 V/m, which is within the experimental accessibility [52, 53].

By use of the Peierls substitution, the time-dependent Hamiltonian is obtained as

$$H(t) = H\left(\mathbf{k}_{\perp} - \frac{e}{\hbar}\mathbf{A}(t), -i\partial_{z}\right), \tag{6}$$

where $\mathbf{k}_{\perp} = (k_x, k_y)$. Making use of the Floquet theory [51, 61–63] in the high-frequency limit, the periodically driven system can be described by a static effective Hamiltonian as [74–80]

$$H^{(F)} = H_{0,0} + \frac{[H_{0,-1}, H_{0,1}]}{\hbar\omega},$$
 (7)

where

$$H_{0,0} = H(\mathbf{k}) + D_2 A_0^2 - B_2 A_0^2 I_2 \otimes \sigma_z, \tag{8}$$

$$\begin{split} H_{0,-1} = &-iD_2A_0(k_x + e^{-i\varphi}k_y) \\ + & \left(iB_2A_0(k_x + e^{-i\varphi}k_y)\sigma_z - \frac{-i}{2}A_2A_0(1 - ie^{-i\varphi})\sigma_x - \frac{i}{2}A_2A_0(1 + ie^{-i\varphi})\sigma_x\right), \end{split}$$

$$H_{0,1} = iD_2 A_0(k_x + e^{i\varphi}k_y) + \begin{pmatrix} -iB_2 A_0(k_x + e^{i\varphi}k_y)\sigma_z & \frac{i}{2}A_2 A_0(1 - ie^{i\varphi})\sigma_x \\ \frac{i}{2}A_2 A_0(1 + ie^{i\varphi})\sigma_x & -iB_2 A_0(k_x + e^{i\varphi}k_y)\sigma_z \end{pmatrix}.$$
(10)

From Eq. (7), the Floquet Hamiltonian is

$$H^{(F)} = \begin{pmatrix} \tilde{M}(\mathbf{k})\sigma_z - iA_1\partial_z\sigma_x & A_2k_-\sigma_x \\ A_2k_+\sigma_x & \tilde{M}(\mathbf{k})\sigma_z + iA_1\partial_z\sigma_x \end{pmatrix} + \frac{A_0^2A_2\sin\varphi}{\hbar\omega} \begin{pmatrix} -A_2I_2 & -B_2k_-(\sigma_+-\sigma_-) \\ B_2k_+(\sigma_+-\sigma_-) & A_2I_2 \end{pmatrix} + \tilde{\epsilon}_0(\mathbf{k})I_4, \tag{11}$$

where $\tilde{\epsilon}_0(\mathbf{k}) = \epsilon_0(\mathbf{k}) + A_0^2 D_2$, $\tilde{M}(\mathbf{k}) = M(\mathbf{k}) - A_0^2 B_2$, $\sigma_+ = \sigma_x + i\sigma_y$, and $\sigma_- = \sigma_x - i\sigma_y$.

To give a simple quantitative estimation of the validity of the theoretical formalism developed here, we evaluate the maximum instantaneous energy of the time-dependent Hamiltonian (6) averaged over a period of the field $\frac{1}{T}\int_0^T dt \, \max\left\{\left|\left|H(t)\right|\right|\right\} < \hbar\omega$. Therefore, in the vicinity of the Γ point, the field parameters have to meet the condition $A_0A_2/(\hbar\omega) < 1$. Particularly, in the high-frequency regime for an external pumping $\hbar\omega \approx 0.15$ eV, one can estimate $A_0 \lesssim 0.03 \, \text{Å}^{-1}$.

V. BASIS STATES AT THE Γ POINT

To establish an effective model for the surface states, we first find the four solutions to the surface states of the model in Eq. (1) at the Γ point $(k_x = k_y = 0)$ as [68, 69]

$$H_0 = \begin{pmatrix} h(A_1) & 0\\ 0 & h(-A_1) \end{pmatrix}, \tag{12}$$

where

$$h(A_1) = (C_0 - D_1 \partial_z^2) I_2 + (M_0 + B_1 \partial_z^2) \sigma_z - i A_1 \partial_z \sigma_x$$

$$= \begin{pmatrix} C_0 + M_0 - D_- \partial_z^2 & -i A_1 \partial_z \\ -i A_1 \partial_z & C_0 - M_0 - D_+ \partial_z^2 \end{pmatrix}, (13)$$

and $D_{\pm} = D_1 \pm B_1$.

 H_0 in Eq. (12) is block-diagonal and its solution can be found by solving each block separately, i.e.,

$$h(A_1)\Psi_{\uparrow}(z) = E\Psi_{\uparrow}(z), \tag{14}$$

$$h(-A_1)\Psi_{\downarrow}(z) = E\Psi_{\downarrow}(z). \tag{15}$$

Because the lower block is the "time" reversal of the upper block, the solutions satisfy $\Psi^{\downarrow}(z) = \Theta\Psi^{\uparrow}(z)$, where $\Theta =$ $-i\sigma_y\mathcal{K}$ is the time-reversal operator and \mathcal{K} is the complex conjugation operation. Equivalently, we can replace A_1 by $-A_1$ in all the results for the upper block, to obtain those for the lower block. Therefore, we only need to solve $h(A_1)$.

The solution of the block-diagonal H_0 can be found by putting a two-component trial solution into the eigenequation (14) of the upper block with $\Psi_{\uparrow}(z) = \Psi_{\lambda}^{\uparrow}(z)e^{\lambda z}$, where λ is the trial coefficients defining the behavior of the wave functions and E is the trial eigenenergy. Therefore, one can have

$$E_{\pm} = C_0 - D_1 \lambda^2 \pm \sqrt{(M_0 + B_1 \lambda^2 - A_1 \lambda)(M_0 + B_1 \lambda^2 + A_1 \lambda)},$$
(16)

and

$$\Psi_{\lambda}^{\uparrow} = \begin{pmatrix} D_{+}\lambda^{2} - L_{-} + E_{\pm} \\ -iA_{1}\lambda \end{pmatrix}. \tag{17}$$

Note that the trial coefficients may have multiple solutions, the final solution should be a linear superposition of these solutions with the superposition coefficients determined by boundary conditions. Then the problem becomes a straightforward calculation of the Schrödinger equation or the secular equation $\det |h(A_1)-E|=0$ which gives four solutions of $\lambda_{\alpha}(E)$, denoted as $\beta\lambda_{\alpha}(E)$, with $\alpha\in\{1,2\},\ \beta\in\{+,-\}$ and λ_{α} define the behavior of the wave functions along z axis and are functions of the energy E as

$$\lambda_{\alpha}(E) = \sqrt{\frac{-F + (-1)^{\alpha - 1}\sqrt{R}}{2D_{+}D_{-}}},$$
 (18)

where we have defined

$$F = A_1^2 + 2D_1(E - C_0) - 2B_1M_0$$

$$= A_1^2 + D_+(E - L_+) + D_-(E - L_-), \qquad (19)$$

$$R = F^2 - 4(D_1^2 - B_1^2)[(E - C_0)^2 - M_0^2]$$

$$= F^2 - 4D_+D_-(E - L_+)(E - L_-), \qquad (20)$$

 $D_{\pm} = D_1 \pm B_1$, and $L_{\pm} = C_0 \pm M_0$. With Eq. (17), the general solution is a linear combination of the four linearly independent two-component vectors

$$\begin{split} \Psi_{\uparrow}(z) &= \sum_{\alpha=1,2} \sum_{\beta=+,-} C_{\alpha\beta} \Psi_{\alpha\beta}^{\uparrow} e^{\beta \lambda_{\alpha} z} \\ &= \sum_{\alpha=1,2} \sum_{\beta=+,-} C_{\alpha\beta} \left(\begin{array}{c} D_{+} \lambda_{\alpha}^{2} - L_{-} + E_{\pm} \\ -i A_{1}(\beta \lambda_{\alpha}) \end{array} \right) e^{\beta \lambda_{\alpha} z}, \end{split}$$

$$(21)$$

where the superposition coefficients $C_{\alpha\beta}$ are determined by boundary conditions.

VI. EFFECTIVE MODEL OF THE THIN FILM

In this section, we derive the effective low-energy continuous model for the thin film of the three-dimensional topological insulators.

A. Finite-thickness boundary conditions

Now, we turn to discuss the gap in a thin film with both top and bottom open surfaces. When the thickness L of the film is comparable with the characteristic length $1/\lambda$ of the surface states, there is a coupling between the states on opposite surfaces. One has to consider the boundary conditions at both surfaces simultaneously. Without loss of generality, we will consider that the top surface is located at z=L/2 and the bottom surface at -L/2. The boundary conditions are given as

$$\Psi_{\uparrow} \left(z = \pm \frac{L}{2} \right) = 0, \tag{22}$$

where $L = N_L d$ is the thickness of the film with the number N_L of the layers and the thickness d of a layer, and $-L/2 \le z \le L/2$.

With the boundary conditions in Eq. (22), the trial wave function can be given by

$$\Psi_{\uparrow}(z) = \begin{pmatrix} \psi_1(z) \\ \psi_2(z) \end{pmatrix}, \tag{23}$$

where

$$\psi_1(z) = c_+ f_+(z) + c_- f_-(z), \tag{24}$$

$$\psi_2(z) = d_+ f_+(z) + d_- f_-(z), \tag{25}$$

$$f_{+}(z) = \frac{\cosh(\lambda_1 z)}{\cosh(\lambda_1 L/2)} - \frac{\cosh(\lambda_2 z)}{\cosh(\lambda_2 L/2)}, \quad (26)$$

$$f_{-}(z) = \frac{\sinh(\lambda_1 z)}{\sinh(\lambda_1 L/2)} - \frac{\sinh(\lambda_2 z)}{\sinh(\lambda_2 L/2)}.$$
 (27)

Substituting Eq. (23) into (14): $h(A_1)\Psi_{\uparrow}(z) = E\Psi_{\uparrow}(z)$, we have

$$\begin{pmatrix} C_0 + M_0 - E - D_- \partial_z^2 & -iA_1 \partial_z \\ -iA_1 \partial_z & C_0 - M_0 - E - D_+ \partial_z^2 \end{pmatrix} \begin{pmatrix} \psi_1(z) \\ \psi_2(z) \end{pmatrix} = 0.$$
(28)

With Eq. (28), we have

$$\frac{c_{+}}{d_{-}} = \frac{C_{0} - M_{0} - E - D_{+} \lambda_{1}^{2}}{i A_{1} \lambda_{1}} \frac{\cosh(\lambda_{1} L/2)}{\sinh(\lambda_{1} L/2)}, \tag{29}$$

$$\frac{c_{+}}{d_{-}} = \frac{C_{0} - M_{0} - E - D_{+}\lambda_{2}^{2}}{iA_{1}\lambda_{2}} \frac{\cosh(\lambda_{2}L/2)}{\sinh(\lambda_{2}L/2)},$$
 (30)

$$\frac{c_{-}}{d_{+}} = \frac{C_{0} - M_{0} - E - D_{+} \lambda_{1}^{2}}{i A_{1} \lambda_{1}} \frac{\sinh(\lambda_{1} L/2)}{\cosh(\lambda_{1} L/2)}, \quad (31)$$

$$\frac{c_{-}}{d_{+}} = \frac{C_{0} - M_{0} - E - D_{+} \lambda_{2}^{2}}{i A_{1} \lambda_{2}} \frac{\sinh(\lambda_{2} L/2)}{\cosh(\lambda_{2} L/2)}.$$
 (32)

Furthermore, the secular equation of the nontrivial solution to the superposition coefficients $C_{\alpha\beta}$ leads to the transcendental equations

$$\frac{[C_0 - M_0 - E_+^0 - D_+ \lambda_1^2(E_+^0)] \lambda_2(E_+^0)}{[C_0 - M_0 - E_+^0 - D_+ \lambda_2^2(E_+^0)] \lambda_1(E_+^0)} = \frac{\tanh(\lambda_2(E_+^0)L/2)}{\tanh(\lambda_1(E_+^0)L/2)},$$
(33)

$$\frac{[C_0 - M_0 - E_-^0 - D_+ \lambda_2^2(E_-^0)] \lambda_1(E_-^0)}{[C_0 - M_0 - E_-^0 - D_+ \lambda_1^2(E_-^0)] \lambda_2(E_-^0)} = \frac{\tanh(\lambda_2(E_-^0)L/2)}{\tanh(\lambda_1(E_-^0)L/2)}$$
(34)

Therefore, the eigen wavefunctions for E^0_+ and E^0_- are, respectively,

$$\varphi(A_1) \equiv \Psi_{\uparrow}^+ = \bar{C}_+ \begin{pmatrix} -D_+ \eta_1^+ f_-^+ \\ i A_1 f_+^+ \end{pmatrix},$$
(35)

$$\chi(A_1) \equiv \Psi_{\uparrow}^- = \bar{C}_- \begin{pmatrix} -D_+ \eta_2^- f_+^- \\ i A_1 f_-^- \end{pmatrix},$$
(36)

where \bar{C}_{\pm} is the normalization factor. The superscripts of f_{\pm}^{\pm} and $\eta_{1,2}^{\pm}$ stand for E_{\pm}^{0} and the subscripts of f_{\pm}^{\pm} for parity, respectively. The expressions for f_{\pm}^{\pm} and $\eta_{1,2}^{\pm}$ are given by

$$f_{+}^{\pm}(z) = \left[\frac{\cosh(\lambda_1 z)}{\cosh(\lambda_1 L/2)} - \frac{\cosh(\lambda_2 z)}{\cosh(\lambda_2 L/2)} \right]_{E=E_1^0}, \quad (37)$$

$$f_{-}^{\pm}(z) = \left[\frac{\sinh(\lambda_1 z)}{\sinh(\lambda_1 L/2)} - \frac{\sinh(\lambda_2 z)}{\sinh(\lambda_2 L/2)}\right]_{E=E_{+}^{0}},$$
 (38)

$$\eta_1^{\pm} = \frac{\lambda_1^2 - \lambda_2^2}{\lambda_1 \coth(\lambda_1 L/2) - \lambda_2 \coth(\lambda_2 L/2)} \bigg|_{E=E_{\perp}^0}, (39)$$

$$\eta_2^{\pm} = \frac{\lambda_1^2 - \lambda_2^2}{\lambda_1 \tanh(\lambda_1 L/2) - \lambda_2 \tanh(\lambda_2 L/2)} \bigg|_{E=E_{\perp}^0}. (40)$$

B. Effective Floquet Hamiltonian of the thin film

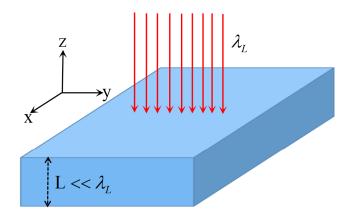


FIG. 1. A thin film of Bi₂Se₃ pumped by a circularly polarized optical field propagating to its surface. Here we suppose that $L \ll \lambda_L$ with the thickness L of the thin film and the wavelength λ_L of the driving optical field.

The energy spectra and wavefunctions of the lower block $h(A_1)$ of H_0 can be obtained directly by replacing A_1 by $-A_1$. Based on the above discussions, the four eigenstates of H_0 can be given by

$$\Phi_1 = \begin{pmatrix} \varphi(A_1) \\ 0 \end{pmatrix}, \qquad \Phi_2 = \begin{pmatrix} \chi(A_1) \\ 0 \end{pmatrix}, \qquad (41)$$

$$\Phi_3 = \begin{pmatrix} 0 \\ \varphi(-A_1) \end{pmatrix}, \quad \Phi_4 = \begin{pmatrix} 0 \\ \chi(-A_1) \end{pmatrix}, \quad (42)$$

with $\Phi_1 \to \Phi_3$ and $\Phi_2 \to \Phi_4$ under the time-reversal operation. We should emphasize that these four solutions are for the surface states, and we use the four states as the basis states.

With the help of the four states, at the Γ point, we can expand the Hamiltonian Eq. (11) to obtain a new Floquet Hamiltonian of the thin film

$$\begin{split} H_{\mathrm{film}}^{(F)} &= \int_{-L/2}^{L/2} \!\! dz \! \{ \Phi_1, \Phi_4, \Phi_2, \Phi_3 \}^\dagger [\![H^{(F)} \!(\!\mathbf{k} \!)\!] \! \{ \Phi_1, \Phi_4, \Phi_2, \Phi_3 \} \\ &= \left(\begin{array}{cc} h_{f1}(k_\perp) & 0 \\ 0 & h_{f2}(k_\perp) \end{array} \right), \end{split} \tag{43}$$

where

$$h_{f1}(k_{\perp}) = \tilde{E}_{1}^{0} - Dk_{\perp}^{2} + \begin{pmatrix} \frac{\tilde{\Delta}}{2} - Bk_{\perp}^{2} + \tilde{m} & i\gamma_{1}k_{-} \\ -i\gamma_{1}k_{+} & -\frac{\tilde{\Delta}}{2} + Bk_{\perp}^{2} - \tilde{m} \end{pmatrix}, \tag{44}$$

$$h_{f2}(k_{\perp}) = \tilde{E}_{2}^{0} - Dk_{\perp}^{2} + \begin{pmatrix} -\frac{\tilde{\Delta}}{2} + Bk_{\perp}^{2} + \tilde{m} & i\gamma_{2}k_{-} \\ -i\gamma_{2}k_{+} & \frac{\tilde{\Delta}}{2} - Bk_{\perp}^{2} - \tilde{m} \end{pmatrix}, \tag{45}$$

$$\begin{array}{l} \tilde{E}_{1}^{0}=E^{0}-A_{0}^{2}D+\frac{m_{1}-m_{3}}{2},\ \tilde{E}_{2}^{0}=E^{0}-A_{0}^{2}D-\frac{m_{1}-m_{3}}{2},\ \frac{\tilde{\Delta}}{2}=\\ \frac{\Delta}{2}-A_{0}^{2}B,\ \tilde{m}=\frac{m_{1}+m_{3}}{2}-A_{0}^{2}A_{2}^{2}\sin\varphi/(\hbar\omega),\ E^{0}=(E_{+}^{0}+E_{-}^{0})/2, \end{array}$$

$$\Delta = E_{+}^{0} - E_{-}^{0}, B = (\tilde{B}_{1} - \tilde{B}_{2})/2, D = (\tilde{B}_{1} + \tilde{B}_{2})/2 - D_{2},$$

$$\tilde{B}_{1} = B_{2}|\bar{C}_{+}|^{2} \int_{-L/2}^{L/2} dz \left(D_{+}^{2}|\eta_{1}^{+}f_{-}^{+}|^{2} - A_{1}^{2}|f_{+}^{+}|^{2}\right),$$

$$\tilde{B}_2 = B_2 |\bar{C}_-|^2 \int_{-L/2}^{L/2} dz \left(D_+^2 |\eta_2^- f_+^-|^2 - A_1^2 |f_-^-|^2 \right),$$

 $\begin{array}{lll} \gamma_1 &=& \gamma - \gamma_f A_0^2 \sin \varphi/(\hbar \omega), & \gamma_2 &=& \gamma + \gamma_f A_0^2 \sin \varphi/(\hbar \omega), \\ \gamma &=& A_1 A_2 \bar{C}_+^* \bar{C}_- D_+ \int_{-L/2}^{L/2} dz \left(\eta_1^+ f_-^+ f_-^- + \eta_2^- f_+^+ f_-^+ \right), & \gamma_f = \\ 2 A_1 A_2 B_2 \bar{C}_+^* \bar{C}_- D_+ \int_{-L/2}^{L/2} dz \left(\eta_1^+ f_-^+ f_-^- - \eta_2^- f_-^- f_+^+ \right), & m_1 &=& m_0 |\bar{C}_+|^2 \int_{-L/2}^{L/2} dz & \left(D_+^2 |\eta_1^+ f_-^+|^2 + A_1^2 |f_+^+|^2 \right) = m_0, \\ \text{and} & m_3 &=& m_0 |\bar{C}_-|^2 \int_{-L/2}^{L/2} dz & \left(D_+^2 |\eta_2^- f_+^-|^2 + A_1^2 |f_-^-|^2 \right) = \\ m_0. & \text{The dispersions are} \end{array}$

$$E_{f1\pm} = \tilde{E}_1^0 - Dk_{\perp}^2 \pm \sqrt{\left(\frac{\tilde{\Delta}}{2} - Bk_{\perp}^2 + \tilde{m}\right)^2 + \gamma_1^2 k_{\perp}^2}, \quad (46)$$

$$E_{f2\pm} = \tilde{E}_2^0 - Dk_{\perp}^2 \pm \sqrt{\left(\frac{\tilde{\Delta}}{2} - Bk_{\perp}^2 - \tilde{m}\right)^2 + \gamma_2^2 k_{\perp}^2}.$$
 (47)

At the Γ point with $k_{\perp} = 0$, the surface gap Δ_{sur} is defined as the minimum energy gap between the conduction and valence bands, i.e.,

$$\Delta_{\rm sur} = {\rm Min}\left[2\left|\frac{\tilde{\Delta}}{2} + \tilde{m}\right|, 2\left|\frac{\tilde{\Delta}}{2} - \tilde{m}\right|, \left(\left|\frac{\tilde{\Delta}}{2} + \tilde{m}\right| + \left|\frac{\tilde{\Delta}}{2} - \tilde{m}\right|\right)\right], \tag{48}$$

where we use $m_1 = m_3 = m_0$. Further, the wavefunctions of the two valence bands E_{f1-} and E_{f2-} are found to be

$$\psi_{f1-} = G_{f1} \begin{pmatrix} b_{f1}(k_{\perp}) \\ -i\gamma_1 k_+ \\ 0 \\ 0 \end{pmatrix}, \ \psi_{f2-} = G_{f2} \begin{pmatrix} 0 \\ 0 \\ b_{f2}(k_{\perp}) \\ i\gamma_2 k_+ \end{pmatrix}, \ (49)$$

where

$$b_{f1}(k_{\perp}) = \frac{\tilde{\Delta}}{2} - Bk_{\perp}^{2} + \tilde{m} - \sqrt{\left(\frac{\tilde{\Delta}}{2} - Bk_{\perp}^{2} + \tilde{m}\right)^{2} + \gamma_{1}^{2}k_{\perp}^{2}},$$

$$(50)$$

$$b_{f2}(k_{\perp}) = \frac{\tilde{\Delta}}{2} - Bk_{\perp}^{2} - \tilde{m} + \sqrt{\left(\frac{\tilde{\Delta}}{2} - Bk_{\perp}^{2} - \tilde{m}\right)^{2} + \gamma_{2}^{2}k_{\perp}^{2}},$$

$$(51)$$

$$G_{f1} = \frac{1}{\sqrt{b_{f1}^{2}(k_{\perp}) + \gamma_{1}^{2}k_{\perp}^{2}}}, G_{f2} = \frac{1}{\sqrt{b_{f2}^{2}(k_{\perp}) + \gamma_{2}^{2}k_{\perp}^{2}}}.$$

$$(52)$$

C. Chern number of a thin film with high-frequency pumping

In principle, we can find the Hall conductance for each $h_{f1/f2}(k_{\perp})$. Note that $h_{f1/f2}(k_{\perp})$ in Eq. (43) can be explicitly written as

$$h_{f1}(k_{\perp}) = h_{f+}(k_{\perp}) = \tilde{E}_{1}^{0} - Dk_{\perp}^{2} + \sum_{i=x,y,z} d_{i}\sigma_{i},$$
 (53)

$$h_{f2}(k_{\perp}) = h_{f-}(k_{\perp}) = \tilde{E}_{2}^{0} - Dk_{\perp}^{2} + \sum_{i=x,y,z} d_{i}\sigma_{i},$$
 (54)

where the subscripts are f1 = f+, f2 = f-, σ_i are the Pauli matrices and the $\mathbf{d}(k_{\perp})$ vectors are

$$d_x = -\left(-\gamma \pm \frac{A_0^2}{\hbar\omega}\gamma_f \sin\varphi\right) k_y,\tag{55}$$

$$d_y = \left(-\gamma \pm \frac{A_0^2}{\hbar\omega}\gamma_f \sin\varphi\right) k_x,\tag{56}$$

$$d_z = \pm \left(\frac{\tilde{\Delta}}{2} - Bk_\perp^2\right) + \tilde{m}.\tag{57}$$

For the 2×2 Hamiltonian in terms of the $\mathbf{d}(k_{\perp})$ vectors and Pauli matrices, the Kubo formula for the Hall conductance can be generally expressed as [23, 69]

$$\sigma_{xy} = \frac{e^2}{2\hbar} \int \frac{d^2 \mathbf{k}}{(2\pi)^2} \frac{(f_{k,c} - f_{k,\nu})}{d^3} \epsilon_{\alpha\beta\gamma} \frac{\partial d_{\alpha}}{\partial k_x} \frac{\partial d_{\beta}}{\partial k_y} d_{\gamma}, \quad (58)$$

where we use $\mathbf{k}=(k_x,k_y),\ k=k_\perp,\ \epsilon_{\alpha\beta\gamma}$ is the Levi-Civita anti-symmetric tensor, $d=\sqrt{d_x^2+d_y^2+d_z^2}$ is the norm of $(d_x,d_y,d_z),\ \hbar=h/(2\pi)$ is the reduced Planck's constant, $f_{k,c/\nu}=1/\{\exp[(\varepsilon_{c/\nu}(k)-\mu)/(k_BT)]+1\}$ is the Fermi distribution function of the conduction (c) and valence (ν) bands with the chemical potential μ , the Boltzmann constant k_B , and the temperature T.

At zero temperature and when the chemical potential μ lies between $(-|\Delta_{\rm sur}|/2, |\Delta_{\rm sur}|/2)$, the Fermi functions reduce to $f_{k,c}=0$ and $f_{k,\nu}=1$. By substituting Eqs. (55)-(57) into (58), we arrive at

$$\begin{split} \sigma_{xy}^{(\pm)} = & -\left(\pm\frac{e^2}{2h}\right) \\ & \times \int_0^\infty \frac{\left(-\gamma \pm\frac{A_0^2}{\hbar\omega}\gamma_f\sin\varphi\right)^2\left(\frac{\tilde{\Delta}}{2} + Bk^2 \pm \tilde{m}\right)kdk}{\left[\left(-\gamma \pm\frac{A_0^2}{\hbar\omega}\gamma_f\sin\varphi\right)^2k^2 + \left(\frac{\tilde{\Delta}}{2} - Bk^2 \pm \tilde{m}\right)^2\right]^{3/2}}, \end{split}$$

$$(59)$$

where + (-) corresponds to $h_{f+}(k_{\perp})$ $(h_{f-}(k_{\perp}))$. By defining

$$\cos\theta = \frac{\left(\frac{\tilde{\Delta}}{2} - Bk^2 \pm \tilde{m}\right)}{\left[\left(-\gamma \pm \frac{A_0^2}{\hbar\omega}\gamma_f \sin\varphi\right)^2 k^2 + \left(\frac{\tilde{\Delta}}{2} - Bk^2 \pm \tilde{m}\right)^2\right]^{1/2}},$$
(60)

Eq. (59) can be transformed into

$$\sigma_{xy}^{(\pm)} = \pm \frac{e^2}{2h} \int_0^\infty dk^2 \frac{\partial \cos \theta}{\partial k^2}.$$
 (61)

The value of $\cos\theta$ at k=0 and $k\to\infty$ only depends on the signs of $\frac{\tilde{\Delta}}{2}\pm\tilde{m}$ and B, respectively. As a result, in the insulating regime $-|\Delta_{\rm sur}|/2\leqslant\mu\leqslant|\Delta_{\rm sur}|/2$, we find that the anomalous Hall conductance for each hyperbola has the form

$$\sigma_{xy}^{(\pm)} = -\left(\pm \frac{e^2}{2h}\right) \left[\operatorname{sgn}(\Delta_{\pm}) + \operatorname{sgn}(B)\right], \tag{62}$$

where $\Delta_{\pm} = \Delta_c \pm \tilde{m}$, $\Delta_c = \frac{\tilde{\Delta}}{2} = \frac{\Delta}{2} - A_0^2 B$, and $\tilde{m} = \frac{m_1 + m_3}{2} - A_0^2 A_2^2 \sin \varphi / (\hbar \omega)$. In particular, the information of the interplay between the circularly polarized light and the bulk magnetic moment can be extracted from the analytical expression for the anomalous Hall conductance Eq. (62). The competition between the polarized light and the bulk magnetic moment can change the first sign function [sgn(Δ_{\pm})] in Eq. (62). This interplay has significant impact on the anomalous Hall conductance or the topological phase diagram of Cr-doped Bi₂Se₃ thin film as shown in Fig. 2(b).

Therefore, the spin Chern numbers of the valence bands are given by

$$C_{\pm} = -\left(\pm \frac{1}{2}\right) \left[\operatorname{sgn}(\Delta_{\pm}) + \operatorname{sgn}(B)\right]. \tag{63}$$

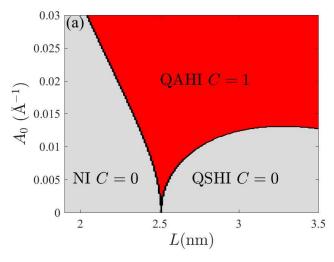
Further, the total Chern number is given by

$$C = C_{+} + C_{-}. (64)$$

VII. PHASE DIAGRAM

As shown in Fig. 2, we calculate the total Chern number as functions of the thin-film thickness and the light intensity for Bi₂Se₃. For the non-doped Bi₂Se₃ with $m_0 = 0$ as shown in Fig. 2(a), by modulating the strength of the polarized optical field, there are three different regions: the NI phase with the spin Chern numbers $C_{\pm} = 0$, the QAHI phase with the spin Chern numbers $C_{+} = 1$ and $C_{-} = 0$, and the QSHI phase with the spin Chern numbers $C_{\pm} = \pm 1$. In the absent of optical field with $A_0 = 0$, there are only two phases: NI phase and QSHI phase. The result reveals that the circularly polarized light breaks the time-reversal symmetry and induces the QAHI phase. Moreover, the light-induced time-reversal-symmetry-broken QSHI phase is different from the time-reversal-symmetry QSHI phase in the absent of optical field.

For the Cr-doped Bi_2Se_3 with $m_0 = 30$ meV, it is indicated from Fig. 2(b) that there are four different regions: the NI phase, the time-reversal-symmetry-broken QSHI phase, and two different QAHI phases with opposite nonzero Chern numbers. Here the interplay between



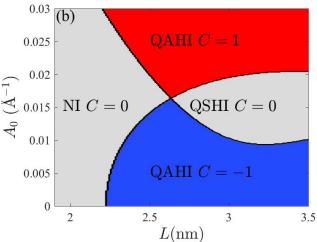


FIG. 2. The total Chern number as functions of the thin-film thickness and the light intensity. (a) Topological phase diagram for the non-doped Bi₂Se₃ with $m_0=0$. (b) Topological phase diagram for the Cr-doped Bi₂Se₃ with $m_0=30$ meV. The other parameters are given as $\varphi=\pi/2$ and $\hbar\omega\approx 150$ meV ($\omega\sim 2.2789\times 10^2$ THz).

the light and bulk magnetic moment can separate two different QAHI phases with opposite Chern numbers. For a given layer thickness L=3.2 nm, one can apparently detect the tendency towards light-induced band inversion upon increasing optical field intensity and passing through the QSHI phase region marked by gray.

VIII. SUMMARY

We investigate the impact of high-frequency pumping on a ferromagnetic topological insulator with the circularly polarized optical field. It is found that the intensity of the circularly polarized light can be used as a knob to drive a topological transition. With modulating the strength of the polarized optical field in an experimentally accessible range, there are four different regions: the NI phase, the time-reversal-symmetry-broken QSHI phase, and two different QAHI phases. This is different from the situation in the absent of optical field.

We propose an experimental scheme to manipulate the topological phases in Cr-doped Bi₂Se₃ with high-frequency pumping light. Our proposal can be realized in an experimentally accessible range. Particularly, to realize the light driven topological phases, the frequency and intensity of the light are both within the experimental accessibility [52, 53]. In most of the recent experiments [6–18], people focus on using the magnetic fields to manipulate the topological phases of the system. However, the topological phases obtained in this way may be confused with the quantum Hall effect. Luckily, our proposal avoids this. Therefore, the theoretically investigations we put forward will be helpful to the future experiments.

Note Added. When finishing this paper, we became aware of another preprint, Ref. [81], which also did the Floquet engineering of magnetism in topological insulator thin films.

ACKNOWLEDGMENTS

Fang Qin and Rui Chen contribute equally to this work. We acknowledge helpful discussions with Hai-Peng Sun, Xiao-Bin Qiang, De-Huan Cai, and This work was supported by the Na-Hui Xiong. tional Natural Science Foundation of China (Grants No. 11534001, No. 11925402, and No. 11404106), the Strategic Priority Research Program of Chinese Academy of Sciences (Grant No. XDB28000000), No. 2016ZT06D348 Guangdong province (Grants and No. 2020KCXTD001), the National Key R & D Program (Grant No. 2016YFA0301700), Shenzhen High-level Special Fund (Grants No. G02206304 and No. G02206404), and $_{
m the}$ Science, Technology and Innovation Commission of Shenzhen Municipality (No. ZDSYS20190902092905285, No. ZDSYS20170303165926217, No. JCYJ20170412152620376, and No. KYT-DPT20181011104202253). F.Q. acknowledges support from the project funded by the China Postdoctoral Science Foundation (Grant No. 2019M662150 and No. 2020T130635) and the SUSTech Presidential Postdoctoral Fellowship. R.C. acknowledges support from the project funded by the China Postdoctoral Science Foundation (Grant No. 2019M661678) and the SUSTech Presidential Postdoctoral Fellowship.

- [1] J. E. Moore, The birth of topological insulators, Nature **464**, 194 (2010).
- [2] M. Z. Hasan and C. L. Kane, Colloquium: Topological insulators, Rev. Mod. Phys. 82, 3045 (2010).
- [3] X.-L. Qi and S.-C. Zhang, Topological insulators and superconductors, Rev. Mod. Phys. 83, 1057 (2011).
- [4] S.-Q. Shen, Topological Insulators (Springer-Verlag, Berlin Heidelberg, 2012).
- [5] Y. Zhang, C.-X. Liu, X.-L. Qi, X. Dai, Z. Fang, and S.-C. Zhang, Topological insulators in Bi₂Se₃, Bi₂Te₃ and Sb₂Te₃ with a single Dirac cone on the surface, Nat. Phys. 5, 438 (2009).
- [6] C. Z. Chang, J. Zhang, X. Feng, J. Shen, Z. Zhang, M. Guo, K. Li, Y. Ou, P. Wei, L. L. Wang, Z. Q. Ji, Y. Feng, S. Ji, X. Chen, J. Jia, X. Dai, Z. Fang, S. C. Zhang, K. He, Y. Wang, L. Lu, X. C. Ma, and Q. K. Xue, Experimental Observation of the Quantum Anomalous Hall Effect in a Magnetic Topological Insulator, Science 340, 167 (2013).
- [7] J. G. Checkelsky, R. Yoshimi, A. Tsukazaki, K. S. Takahashi, Y. Kozuka, J. Falson, M. Kawasaki, and Y. Tokura, Trajectory of the anomalous Hall effect towards the quantized state in a ferromagnetic topological insulator, Nature Physics 10, 731 (2014).
- [8] X. Kou, S.-T. Guo, Y. Fan, L. Pan, M. Lang, Y. Jiang, Q. Shao, T. Nie, K. Murata, J. Tang, Y. Wang, L. He, T.-K. Lee, W.-L. Lee, and K. L. Wang, Scale-Invariant Quantum Anomalous Hall Effect in Magnetic Topological Insulators beyond the Two-Dimensional Limit, Phys. Rev. Lett. 113, 137201 (2014); Erratum Phys. Rev. Lett. 113, 199901 (2014)
- [9] X. Kou, L. Pan, J. Wang, Y. Fan, E. S. Choi, W.-L. Lee, T. Nie, K. Murata, Q. Shao, S.-C. Zhang, and K. L. Wang, Metal-to-insulator switching in quantum anomalous Hall states, Nature Communications 6, 8474 (2015).
- [10] Y. Feng, X. Feng, Y. Ou, J. Wang, C. Liu, L. Zhang, D. Zhao, G. Jiang, S.-C. Zhang, K. He, X. Ma, Q.-K. Xue, and Y. Wang, Observation of the Zero Hall Plateau in a Quantum Anomalous Hall Insulator, Phys. Rev. Lett. 115, 126801 (2015).
- [11] R. Yoshimi, K. Yasuda, A. Tsukazaki, K. S. Takahashi, N. Nagaosa, M. Kawasaki, and Y. Tokura, Quantum Hall states stabilized in semi-magnetic bilayers of topological insulators. Nat. Commun. 6, 8530 (2015).
- [12] C.-Z. Chang, W. Zhao, J. Li, J. K. Jain, C. Liu, J. S. Moodera, and M. H. W. Chan, Observation of the Quantum Anomalous Hall Insulator to Anderson Insulator Quantum Phase Transition and its Scaling Behavior, Phys. Rev. Lett. 117, 126802 (2016).
- [13] S. Grauer, K. M. Fijalkowski, S. Schreyeck, M. Winnerlein, K. Brunner, R. Thomale, C. Gould, and L. W. Molenkamp, Scaling of the Quantum Anomalous Hall Effect as an Indicator of Axion Electrodynamics, Phys. Rev. Lett. 118, 246801 (2017).
- [14] W. Wang, Y. Ou, C. Liu, Y. Wang, K. He, Q.-K. Xue, and W. Wu, Direct evidence of ferromagnetism in a quantum anomalous Hall system, Nature Physics 14, 791 (2018).
- [15] Y. Deng, Y. Yu, M. Z. Shi, Z. Guo, Z. Xu, J. Wang, X. H. Chen, and Y. Zhang, Quantum anomalous Hall effect in intrinsic magnetic topological insulator MnBi₂Te₄, Science 367, 895 (2020).

- [16] L. Pan, X. Liu, Q. L. He, A. Stern, Ge. Yin, X. Che, Q. Shao, P. Zhang, P. Deng, C.-Y. Yang, B. Casas, E. S. Choi, J. Xia, X. Kou, and K. L. Wang, Probing the low-temperature limit of the quantum anomalous Hall effect, Science Advances 6, eaaz3595 (2020).
- [17] Y.-F. Zhao, R. Zhang, R. Mei, L.-J. Zhou, H. Yi, Y.-Q. Zhang, J. Yu, R. Xiao, K. Wang, N. Samarth, M. H. W. Chan, C.-X. Liu, and C.-Z. Chang, Tuning Chern Number in Quantum Anomalous Hall Insulators, Nature 588, 419 (2020).
- [18] M. Mogi, Y. Okamura, M. Kawamura, R. Yoshimi, K. Yasuda, A. Tsukazaki, K. S. Takahashi, T. Morimoto, N. Nagaosa, M. Kawasaki, Y. Takahashi, and Y. Tokura, Experimental signature of parity anomaly in semi-magnetic topological insulator, arXiv:2105.04127 (2021).
- [19] C.-X. Liu, X.-L. Qi, X. Dai, Z. Fang, and S.-C. Zhang, Quantum anomalous Hall effect in Hg_{1-y}Mn_yTe quantum wells, Phys. Rev. Lett. 101, 146802 (2008).
- [20] R. Yu, W. Zhang, H.-J. Zhang, S.-C. Zhang, X. Dai, and Z. Fang, Quantized anomalous Hall effect in magnetic topological insulators, Science 329, 61 (2010).
- [21] R.-L. Chu, J. Shi, and S.-Q. Shen, Surface edge state and half-quantized Hall conductance in topological insulators, Phys. Rev. B 84, 085312 (2011).
- [22] Z. Qiao, S. A. Yang, W. Feng, W. K. Tse, J. Ding, Y. Yao, J. Wang, and Q. Niu, Quantum anomalous Hall effect in graphene from Rashba and exchange effects, Phys. Rev. B 82, 161414(R) (2010).
- [23] X. L. Qi, Y. S. Wu, and S. C. Zhang, Topological quantization of the spin Hall effect in two-dimensional paramagnetic semiconductors, Phys. Rev. B 74, 085308 (2006).
- [24] S. Onoda, N. Sugimoto, and N. Nagaosa, Intrinsic Versus Extrinsic Anomalous Hall Effect in Ferromagnets Phys. Rev. Lett. 97, 126602 (2006).
- [25] K. Nomura and N. Nagaosa, Surface-Quantized Anomalous Hall Current and the Magnetoelectric Effect in Magnetically Disordered Topological Insulators, Intrinsic Versus Extrinsic Anomalous Hall Effect in Ferromagnets, Phys. Rev. Lett. 106, 166802 (2011).
- [26] J. G. Checkelsky, J. Ye, Y. Onose, Y. Iwasa, and Y. Tokura, Dirac-fermion-mediated ferromagnetism in a topological insulator, Nat. Phys. 8, 729 (2012).
- [27] Y. S. Hor, P. Roushan, H. Beidenkopf, J. Seo, D. Qu, J. G. Checkelsky, L. A. Wray, D. Hsieh, Y. Xia, S.-Y. Xu, D. Qian, M. Z. Hasan, N. P. Ong, A. Yazdani, and R. J. Cava, Development of ferromagnetism in the doped topological insulator Bi_{2-x}Mn_xTe₃, Phys. Rev. B 81, 195203 (2010).
- [28] Y. L. Chen, J.-H. Chu, J. G. Analytis, Z. K. Liu, K. Igarashi, H.-H. Kuo, X. L. Qi, S. K. Mo, R. G. Moore, D. H. Lu, M. Hashimoto, T. Sasagawa, S. C. Zhang, I. R. Fisher, Z. Hussain, and Z. X. Shen, Massive Dirac Fermion on the Surface of a Magnetically Doped Topological Insulator, Science 329, 659 (2010).
- [29] L. A. Wray, S. Y. Xu, Y. Xia, D. Hsieh, A. V. Fedorov, Y. S. Hor, R. J. Cava, A. Bansil, H. Lin, and M. Z. Hasan, A topological insulator surface under strong Coulomb, magnetic and disorder perturbations, Nat. Phys. 7, 32 (2011).
- [30] J. Wang, B. Lian, H. Zhang, Y. Xu, and S.-C. Zhang,

- Quantum Anomalous Hall Effect with Higher Plateaus, Phys. Rev. Lett. 111, 136801 (2013).
- [31] J. Wang, B. Lian, and S.-C. Zhang, Universal scaling of the quantum anomalous Hall plateau transition, Phys. Rev. B 89, 085106 (2014).
- [32] C.-Z. Chen, J. J. He, D.-H. Xu, and K. T. Law, Effects of domain walls in quantum anomalous Hall insulator/superconductor heterostructures, Phys. Rev. B 96, 041118(R) (2017).
- [33] J. Kim, Y. Hou, N. Park, and R. Wu, Zero Hall conductivity and its electronic origin in a Cr-doped topological insulator, Phys. Rev. B 98, 081117(R) (2018).
- [34] M. Kawamura, M. Mogi, R. Yoshimi, A. Tsukazaki, Y. Kozuka, K. S. Takahashi, M. Kawasaki, and Y. Tokura, Topological quantum phase transition in magnetic topological insulator upon magnetization rotation, Phys. Rev. B 98, 140404(R) (2018).
- [35] C. L. Kane and E. J. Mele, Quantum Spin Hall Effect in Graphene, Phys. Rev. Lett. 95, 226801 (2005).
- [36] B. A. Bernevig and S. C. Zhang, Quantum Spin Hall Effect, Phys. Rev. Lett. 96, 106802 (2006).
- [37] D. N. Sheng, Z. Y. Weng, L. Sheng, and F. D. M. Haldane, Quantum Spin-Hall Effect and Topologically Invariant Chern Numbers, Phys. Rev. Lett. 97, 036808 (2006).
- [38] E. Prodan, Robustness of the spin-Chern number, Phys. Rev. B 80, 125327 (2009).
- [39] H. Li, L. Sheng, D. N. Sheng, and D. Y. Xing, Chern number of thin films of the topological insulator Bi₂Se₃, Phys. Rev. B 82, 165104 (2010).
- [40] Y. Yang, Z. Xu, L. Sheng, B. Wang, D. Y. Xing, and D. N. Sheng, Time-Reversal-Symmetry-Broken Quantum Spin Hall Effect, Phys. Rev. Lett. 107, 066602 (2011).
- [41] R. Chen, D.-H. Xu, and B. Zhou, Disorder-induced topological phase transitions on Lieb lattices, Phys. Rev. B 96, 205304 (2017).
- [42] B. A. Bernevig, T. L. Hughes, and S. C. Zhang, Quantum Spin Hall Effect and Topological Phase Transition in HgTe Quantum Wells, Science **314**, 1757 (2006).
- [43] M. König, S. Wiedmann, C. Brne, A. Roth, H. Buhmann, L. W. Molenkamp, X.-L. Qi, and S.-C. Zhang, Quantum Spin Hall Insulator State in HgTe Quantum Wells, Science 318, 766 (2007).
- [44] T. Oka and H. Aoki, Photovoltaic Hall effect in graphene, Phys. Rev. B 79, 081406(R) (2009).
- [45] H. L. Calve, L. E. F. Foa Torres, P. M. Perez-Piskunow, C. A. Balseiro, and Gonzalo Usaj, Floquet interface states in illuminated three-dimensional topological insulators, Phys. Rev. B 91, 241404 (2015).
- [46] T. Kitagawa, T. Oka, A. Brataas, L. Fu, and E. Demler, Transport properties of nonequilibrium systems under the application of light: Photoinduced quantum Hall insulators without Landau levels, Phys. Rev. B 84, 235108 (2011).
- [47] N. H. Lindner, G. Refael, and V. Galitski, Floquet topological insulator in semiconductor quantum wells, Nature Physics 7, 490 (2011).
- [48] M. C. Rechtsman, J. M. Zeuner, Y. Plotnik, Y. Lumer, D. Podolsky, F. Dreisow, S. Nolte, M. Segev, and A. Szameit, Photonic Floquet topological insulators, Nature 496, 196 (2013).
- [49] Z. F. Wang, Z. Liu, J. Yang, and F. Liu, Light-Induced Type-II Band Inversion and Quantum Anomalous Hall State in Monolayer FeSe, Phys. Rev. Lett. 120, 156406

- (2018).
- [50] H. Xu, J. Zhou, and J. Li, Light-induced quantum anomalous Hall effect on the 2D surfaces of 3D topological insulators, Advanced Science, 2101508 (2021).
- [51] H.-X. Zhu, T.-T. Wang, J.-S. Gao, S. Li, Y.-J. Sun, G.-L. Liu, Floquet Topological Insulator in the BHZ Model with the Polarized Optical Field, Chin. Phys. Lett. 31, 030503 (2014).
- [52] Y. H. Wang, H. Steinberg, P. Jarillo-Herrero, and N. Gedik, Observation of Floquet-Bloch States on the Surface of a Topological Insulator, Science 342, 453 (2013).
- [53] F. Mahmood, C.-K. Chan, Z. Alpichshev, D. Gardner, Y. Lee, P. A. Lee, and N. Gedik, Selective scattering between Floquet-Bloch and Volkov states in a topological insulator, Nat. Phys. 12, 306 (2016).
- [54] A. Gomez-Leon and G. Platero, Floquet-Bloch Theory and Topology in Periodically Driven Lattices, Phys. Rev. Lett. 110, 200403 (2013).
- [55] Y. T. Katan and D. Podolsky, Modulated Floquet Topological Insulators, Phys. Rev. Lett. 110, 016802 (2013).
- [56] J.-I. Inoue and A. Tanaka, Photoinduced Transition between Conventional and Topological Insulators in Two-Dimensional Electronic Systems, Phys. Rev. Lett. 105, 017401 (2010).
- [57] T. Kitagawa, E. Berg, M. Rudner, and E. Demler, Topological characterization of periodically driven quantum systems, Phys. Rev. B 82, 235114 (2010).
- [58] Z. Yan and Z. Wang, Tunable Weyl Points in Periodically Driven Nodal Line Semimetals, Phys. Rev. Lett. 117, 087402 (2016).
- [59] A. Narayan, Floquet dynamics in two-dimensional semi-Dirac semimetals and three-dimensional Dirac semimetals, Phys. Rev. B 91, 205445 (2015).
- [60] K. Saha, Photoinduced Chern insulating states in semi-Dirac materials, Phys. Rev. B 94, 081103(R) (2016).
- [61] R. Chen, D.-H. Xu, and B. Zhou, Floquet topological insulator phase in a Weyl semimetal thin film with disorder, Phys. Rev. B 98, 235159 (2018).
- [62] R. Chen, B. Zhou, and D.-H. Xu, Floquet Weyl semimetals in light-irradiated type-II and hybrid linenode semimetals, Phys. Rev. B 97, 155152 (2018).
- [63] A. A. Pervishko, D. Yudin, and I. A. Shelykh, Impact of high-frequency pumping on anomalous finite-size effects in three-dimensional topological insulators, Phys. Rev. B 97, 075420 (2018).
- [64] O. Kyriienko, O. V. Kibis, and I. A. Shelykh, Optically induced topological states on the surface of mercury telluride, Phys. Rev. B 99, 115411 (2019).
- [65] B. Huang and W. V. Liu, Floquet Higher-Order Topological Insulators with Anomalous Dynamical Polarization, Phys. Rev. Lett. 124, 216601 (2020).
- [66] H. Hu, B. Huang, E. Zhao, and W. V. Liu, Dynamical Singularities of Floquet Higher-Order Topological Insulators, Phys. Rev. Lett. 124, 057001 (2020).
- [67] X.-L. Du, R. Chen, R. Wang, and D.-H. Xu, Weyl nodes with higher-order topology in an optically driven nodalline semimetal, arXiv:2110.06062 (2021).
- [68] W.-Y. Shan, H.-Z. Lu, and S.-Q. Shen, Effective continuous model for surface states and thin films of three-dimensional topological insulators, New J. Phys. 12, 043048 (2010).
- [69] H.-Z. Lu, W.-Y. Shan, W. Yao, Q. Niu, and S.-Q. Shen, Massive Dirac fermions and spin physics in an ultrathin film of topological insulator, Phys. Rev. B 81, 115407

- (2010).
- [70] H. Li, L. Sheng, D. N. Sheng, and D. Y. Xing, Chern number of thin films of the topological insulator Bi₂Se₃, Phys. Rev. B 82, 165104 (2010).
- [71] H.-Z. Lu, A. Zhao, and S.-Q. Shen, Quantum Transport in Magnetic Topological Insulator Thin Films, Phys. Rev. Lett. 111, 146802 (2013).
- [72] C.-Z. Chen, H. Liu, and X. C. Xie, Effects of Random Domains on the Zero Hall Plateau in the Quantum Anomalous Hall Effect, Phys. Rev. Lett. 122, 026601 (2019).
- [73] H.-P. Sun, C. M. Wang, S.-B. Zhang, R. Chen, Y. Zhao, C.Liu, Q. Liu, C. Chen, H.-Z. Lu, and X. C. Xie, Analytical solution to the surface states of antiferromagnetic topological insulator MnBi₂Te₄, Phys. Rev. B 102, 241406(R) (2020).
- [74] M. M. Maricq, Application of average Hamiltonian theory to the NMR of solids, Phys. Rev. B 25, 6622 (1982).
- [75] T. P. Grozdanov and M. J. Rakovi, Quantum system driven by rapidly varying periodic perturbation, Phys. Rev. A 38, 1739 (1988).
- [76] S. Rahav, I. Gilary, and S. Fishman, Effective Hamilto-

- nians for periodically driven systems, Phys. Rev. A 68, 013820 (2003).
- [77] S. Rahav, I. Gilary, and S. Fishman, Time Independent Description of Rapidly Oscillating Potentials, Phys. Rev. Lett. 91, 110404 (2003).
- [78] N. Goldman and J. Dalibard, Periodically Driven Quantum Systems: Effective Hamiltonians and Engineered Gauge Fields, Phys. Rev. X 4, 031027 (2014).
- [79] A. Eckardt and E. Anisimovas, High-frequency approximation for periodically driven quantum systems from a Floquet-space perspective, New J. Phys. 17, 093039 (2015).
- [80] M. Bukov, L. D'Alessio, and A. Polkovnikov, Universal high-frequency behavior of periodically driven systems: from dynamical stabilization to Floquet engineering, Adv. Phys. 64, 139 (2015).
- [81] X. Liu, P. Tang, H. Hübener, U. D. Giovannini, W. Duan, and A. Rubio, Floquet Engineering of Magnetism in Topological Insulator Thin Films, arXiv:2106.06977 (2021).