THINK: A Novel Conversation Model for Generating Grammatically Correct and Coherent Responses

Bin Sun¹, Shaoxiong Feng¹, Yiwei Li¹, Jiamou Liu², Kan Li^{1*}

¹School of Computer Science & Technology, Beijing Institute of Technology

²School of Computer Science, The University of Auckland

{binsun, shaoxiongfeng, liyiwei, likan}@bit.edu.cn

jiamou.liu@auckland.ac.nz

Abstract

Many existing conversation models that are based on the encoder-decoder framework have focused on ways to make the encoder more complicated to enrich the context vectors so as to increase the diversity and informativeness of generated responses. However, these approaches face two problems. First, the decoder is too simple to effectively utilize the previously generated information and tends to generate duplicated and self-contradicting responses. Second, the complex encoder tends to generate diverse but incoherent responses because the complex context vectors may deviate from the original semantics of context. In this work, we proposed a conversation model named "THINK" (Teamwork generation Hover around Impressive Noticeable Keywords) to make the decoder more complicated and avoid generating duplicated and selfcontradicting responses. The model simplifies the context vectors and increases the coherence of generated responses in a reasonable way. For this model, we propose Teamwork generation framework and Semantics Extractor. Compared with other baselines, both automatic and human evaluation showed the advantages of our model.

1 Introduction

Open-domain dialogue generation is a challenging task of natural language process (NLP). Early chatbots tend to generate generic and dull responses. During the past few years, many neural conversation models have been proposed that leverage the power of the encoder-decoder architecture (Shang et al., 2015; Sordoni et al., 2015). These models generate diverse responses with reduced blandness and dullness through more complex context vectors (Bahdanau et al., 2015; Luong et al., 2015; Vaswani et al., 2017; Tao et al., 2018; Li et al., 2016b; Ghazvininejad et al., 2018; Huber et al.,

	I'm afraid I'm afraid I'm afraid.
Duplicated	yes, sir, sir, sir, sir, sir, sir, sir,
responses:	I never see it either either either.
Self-contr-	I love this movie but I don't love
-adicting	this movie.
responses:	Hi, I'm leonard. I'm melinda.

Table 1: Duplicated and self-contradicting responses generated by conversation models with simple decoders.

2018; Bowman et al., 2016; Zhao et al., 2017). However, these work still face problems.

First, despite the added complexity to the context vectors, existing encoder-decoder approaches still employ relatively simpler decoders, *e.g.*, long-short term memory (LSTM) (Hochreiter and Schmidhuber, 1997), gated recurrent unit (GRU) (Cho et al., 2014), and transformer decoder. Many studies and empirical evidences (Bahdanau et al., 2015; Vaswani et al., 2017; Tao et al., 2018; Zhao et al., 2017) have shown that these decoders tend to generate duplicated and self-contradicting responses (see Table 1). As shown in Figure 1, in the de-

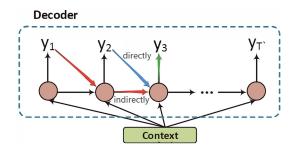


Figure 1: An illustration of the decoding process of Encoder-Decoder framework (Chen et al., 2017)

coding process of the encoder-decoder framework, the previously generated tokens $y_1, y_2, \ldots, y_{i-2}$ are indirectly used to generate y_i . For LSTM or GRU decoder, the indirect input information has to pass through the "gate", which makes it easy to be changed or be forgot. For the transformer decoder, the indirect input information will be reconstructed through the self-attention mechanism (Vaswani et al., 2017). Since the attention mechanism selects information generally through the inner product, some important information will be ignored during the computation.

Second, high complexity of the context vectors often negatively impact the coherence of the generated responses. Past encoder-decoder approaches often focus on making the context vectors more complicated with external messages (Li et al., 2016b; Huber et al., 2018; Ghazvininejad et al., 2018) or latent variables (Bowman et al., 2016; Zhao et al., 2017; Gao et al., 2019). However, the single-turn dialogue datasets hardly contain an external message, resulting in the latent variables easily producing incoherent responses. For instance, when given the post *Everything about this movie is awesome!* as context, the CVAE model generated *Caves would never say yes, but I'd love to know.* (Gao et al., 2019).

Thus, the simplicity of the decoder coupled with the high complexity of the context vectors often lead to grammatically-incorrect and incoherent generate responses. To address this problem, we propose *Teamwork Generation* framework (*TG*), and *Semantics Extractor* (*SE*). *TG* makes the decoding process more complex by directly and explicitly utilizing the previous generated tokens during the generating process. This would effectively mitigate the problem of the generated responses being duplicated and self-contradicting. Inspired by the divideand-conquer strategy and Map-Reduce framework, *TG* divides the task of generating one response into the task of generating *N* tokens (see Section 2.2 for details).

SE is used to simplify the context vectors. Examining the phenomena as shown in Figure 2 and sentence classification task (Kim, 2014; Kalchbrenner et al., 2014; Yu and Koltun, 2016), we find that keywords are more important than other word for understanding sentence semantics. Therefore, we propose *SE* to extract the possible keyword-combinations that are semantically-linked with possible responses (see Section 2.4 for details), which could effectively increase the coherence between responses and contexts.

Context: It's rainy today, let's go to eat hotpot!
keyword-(hotpot): Ok, I have not eaten the
hot-pot for a long time.
keyword-(rainy, eat): I think we shouldn't go
out, let's cook at home!
keyword-(let's, go): Drive or take the subway?

Figure 2: Conversation samples that various responses consider different keyword-combination

In this work, we focus on the single-turn dialogue generation task, *i.e.*, giving a post (context) and generating a response, and proposed a novel conversation model based on the proposed Teamwork generation framework and Semantics Extractor. We named it Teamwork generation Hover around Impressive Noticeable Keywords (THINK). The model is significantly different from existing conversation models. Our contributions are summarized as follows: (1) We propose a new End-to-End framework (named Teamwork generation) to ensure that all previous generated tokens can be directly utilized during generating process, which can effectively address the duplicate and selfcontradicting responses. (2) We propose a Semantics Extractor that is based on the deformable convolution idea to extract semantic features, which is helpful to generate coherent responses. This is the first study to our knowledge of the utilization of deformable convolution idea in dialog generation task. (3) We perform detailed experiments to verify the ability of THINK on generating grammaticallycorrect and coherent responses.

2 Model

2.1 Overview

Figure 3 illustrates the framework of the *THINK* model. *TG* works by saving all previous generated tokens and directly utilizing them, which could effectively address the problem with responses being duplicated and self-contradicting. *SE* extracts impressive and noticeable keywords instead of complex context vectors, which is helpful to increase coherence of the generated responses.

2.2 Teamwork generation framework

A dialogue generation model using the encoderdecoder framework generates duplicated and selfcontradicting responses as the decoder forgets the previously generated tokens. Therefore, to mitigate this problem, we proposed the *TG* framework.

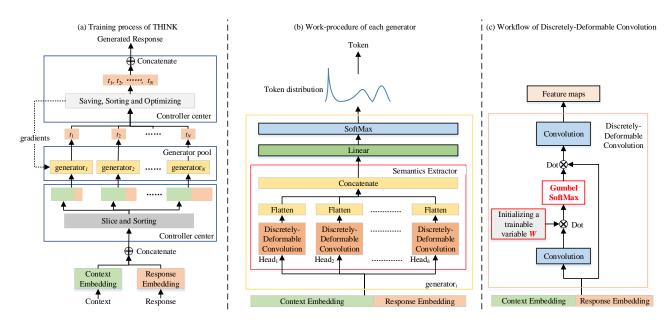


Figure 3: An illustration of the *THINK* model. Figure 3(a) shows the training process of the Teamwork generation framework; Figure 3(b) is the work-procedure of each generator; Figure 3(c) is the workflow of the Discretely-Deformable Convolution.

The *TG* framework consists of two components: a *Generator pool* and a *Control center*, which are shown in Figure 3(a). The *Generator pool* contains N generators and force each generator to only generate one token. The *Control center* is responsible for managing the inputs and outputs of all generators. First, the *Control center* gives each generator a sequence number and requires the *i*th generator to generate the *i*th token of a response. In addition, the *Control center* also saves all generated tokens, and put the 1st, 2nd, ..., (i - 1)th generated tokens as input of the *i*th generator. The steps of *TG* is shown in (1).

$$response = Concatenate(t_1, t_2, ..., t_N)$$
(1)

$$t_i = idx2word(\arg\max(generator_i(\mathbf{X}_i)))$$

$$\mathbf{X}_i = Embed(Concatenate(C, t_1, t_2, ..., t_{i-1})),$$

where response is the generated response of the original context C, t_i denotes the *i*th token of the response, generator_i denotes the *i*th generator that is responsible for generating t_i . The function idx2word is used to convert the probability into token, and \mathbf{X}_i represents the embedding result of the *i*th context. When C is input, the generator₁ will generate t_1 . Control center then combines t_1 with C as the 2nd context and inputs it to generator₂ to obtain t_2 . This is repeated until the last generator produces t_N after which the controller concatenates all tokens as a response.

2.3 Generator

We employ SE and a Multilayer Perceptron (MLP) as the generator, which is shown in Figure 3(b). SE first extracts the semantics features \mathbf{f}_{se} from the input sentence embedding \mathbf{X} , and then the MLP utilizes \mathbf{f}_{se} to compute the probability of output tokens p_t , which is shown in (2).

$$p_t = MLP(\mathbf{f_{se}}), where \mathbf{f_{se}} = SE(\mathbf{X})$$
 (2)

2.4 Semantics extractor

Convolutional neural network (CNN) is popular for extracting the semantic features in sentence classification tasks (Kim, 2014; Kalchbrenner et al., 2014; Yu and Koltun, 2016; Kaiser et al., 2018). Therefore, we propose *Semantics Extractor* (*SE*) which extracts relevant semantic information from context sentence using CNN. Due to inability to capture long-distance dependent features, the standard CNN will cause certain problems when it is directly applied to NLP tasks. Existing methods mainly apply two strategies to mitigate this problem with CNN: the first is to increase the depth of the CNN model, and the other is to change the convolution kernel (*e.g.*, Dilated Convolution).

To extract long-distance dependent features, we propose *multi-head discretely-deformable convolution* as *SE*, which is inspired from the deformable convolution (Dai et al., 2017), gumbel softmax (Jang et al., 2017) and multi-head strategy (Tao et al., 2018). The workflow is shown as (3).

$$\mathbf{f_{se}} = \text{Concatenate}(\mathbf{f}_{final}^{1}, \mathbf{f}_{final}^{2}, ..., \mathbf{f}_{final}^{head})$$
$$\mathbf{f}_{final}^{i} = Flatten(DiscretelyDC_{i}(\mathbf{X}_{i}, \mathbf{K}final))$$
$$and \mathbf{K}_{final} = (k, m, 1, p),$$
(3)

where DiscretelyDC denotes the proposed discretely-deformable convolution and \mathbf{K}_{final} denotes its parameters. Two hyper-parameters head and p for adjusting the effect of the results: head is the number of DiscretelyDC, and p is the channel of the final convolution operation.

2.4.1 Discretely-deformable convolution

The original deformable convolution trains an offset to make the convolution kernel shift to the middle position of the sentence embedding matrix, and it introduces too much unreasonable features and semantic errors for dialogue generation task. Therefore we modify the original definition and propose *discretely-deformable convolution* (*DiscretelyDC*) which is more suitable for handling sentences. *DiscretelyDC* trains a translation matrix, which makes sure that the deformable process only focuses on the relationship between words rather than the dimensions of the vector, to replace the offsets and linear interpolation. Figure 3(c) shows the implementation of *DiscretelyDC*.

For a given sentence embedding matrix $\mathbf{X}_{n \times m}$ (where *n* represents the actual number of tokens and *m* represents the dimension of word embedding), we first perform a convolution operation with \mathbf{K} (*k*, *m*, 1, *n*), where *k* is an adjustable parameter indicating the receptive field size. The *stride* size of convolution is set as 1.

$$\mathbf{f} = Conv(\mathbf{X}, \mathbf{K}, stride) \tag{4}$$

We then transpose \mathbf{f} to form a matrix \mathbf{M}_{f}^{T} , and construct a trainable variable \mathbf{W} .

$$\mathbf{P}_{n \times n} = SoftMax(\mathbf{M}_f^T * \mathbf{W}) \tag{5}$$

A probability matrix $\mathbf{P}_{n \times n}$ is obtained and $p_{ij} \in \mathbf{P}_{n \times n}$ denotes the probability that the token at position *j* will shift to position *i*. Then, we use *gumbel* softmax to implement the discretization process.

$$\mathbf{P}_{n \times n}^{h} = discrete_process(\mathbf{P}_{n \times n}) \qquad (6)$$

Since we focus on the extreme situations, it can be simple as $P_{n \times n}^{h} = stop_graidnet(\mathbf{P}_{n \times n}^{\arg \max} - \mathbf{P}_{n \times n}) + \mathbf{P}_{n \times n}$, where the $\mathbf{P}_{n \times n}^{\arg \max}$ is the results after argmax process. The elements of $\mathbf{P}_{n \times n}^{h}$ are 0 or 1. Then, we get the new X_{deform} :

$$\mathbf{X}_{deform} = \mathbf{P}_{n \times n}^h * \mathbf{X}$$
(7)

Finally, after the last convolution operation with $\mathbf{K}_{final} = (k, m, 1, p)$, we get the final feature:

$$\mathbf{f}_{final} = Conv(\mathbf{X}_{deform}, \mathbf{K}_{final}, stride) \quad (8)$$

2.5 Training step

During training, we use the TeacherForcing (Williams and Zipser, 1989) method with the loss function shown in (9):

$$loss = CrossEntroy(logits, R)$$

$$logits = Concatenate(logit_1, logit_2, ..., logit_{r_len})$$

$$logit_i = p_t^{gi} = generator_i(\mathbf{X}_i)$$

$$\mathbf{X}_i = Slice(\mathbf{X}_{UE}, i + c_len - 1)$$

$$\mathbf{X}_{UE} = Embed(Concatenate(C, R))$$
(9)

where R is true response, C is the context sentence, c_len and r_len means the length of C and R respectively. For improving the training speed and preventing overfitting, we employ L2 regularization and label smoothing (Szegedy et al., 2016).

3 Experiments

3.1 Dataset

We use two public dialogue datasets in our experiments and modify them as single-turn dialog data. The first dataset, named DailyDialog (Li et al., 2017b), consists of dialogues that reflect human daily communication patterns and cover various topics about our daily life. After processing, the training, validation and testing sets contain 76,052, 7,069 and 6,740 pairs, respectively. The second dataset is extracted from raw movie scripts, named CornellMovie (Danescu-Niculescu-Mizil and Lee, 2011), finally left 77,697 pairs for training set, 9,671 for validation set, and 9,650 for testing set.

3.2 Evaluation metrics

For auto-evaluation metrics, we choose the **distinct**-n (Li et al., 2016a) and **coherence** (Xu et al., 2018). However, these metrics are not perfect. Since **distinct**-n only focuses on the quantity of distinct n-grams and overlooks the quality of ngrams, even the random generated response gets a high **distinct**-n value (Gao et al., 2019), which couldn't evaluate the duplicate and self-contradict responses. Meanwhile, the **coherence** only focus on the sentence embedding level, which is not comprehensive enough. Therefore, based on these metrics, we propose two better metrics: the **q_phrase**n to evaluate the quality of responses on phrases level, and the **mix_coh** to evaluate the coherence of responses. (see follow subsections for details)

For human evaluation, 200 randomly sampled contexts and their generated responses are given to three crowd workers, who are required to give the comparison results (*e.g.* win, loss or tie) between our model and baselines based on quality. The quality means that the response is syntactically correct and has a good correlation to its context.

3.2.1 q_pharse

Different from **distinct**, we propose the \mathbf{q}_{-} **phrase***n* which is calculated through (10).

$$q_phrase(n) = \frac{effective(ngrams)}{total_occur(ngrams)} \quad (10)$$

The *effective*(*ngrams*) is an intersection of unique(ngrams) and vocab(ngrams), where unique(ngrams) is a set of unique *n*-grams and vocab(ngrams) is a set that represents the *n*-grams vocabulary extracted from the real data. We suppose that vocab(ngrams) hardly includes duplicate and self-contradict *n*-grams, so the *effective*(*ngrams*) only contains *n*-grams without grammatical errors. For example, the **distinct**-3 of ("*I am fine*", "*I are fine*", "*are fine I*", "*I are you*", "*are are are*") is 1, while **q_phrase-3** is 0.2. Since only "*I am fine*" is a grammatically correct phrase, the **q_phrase-3** is more reasonable.

3.2.2 mix_coh

The **mix_coh** consists of three levels: word level, word embedding level, and sentence embedding level. For word level, we choose BLEU and take the average value of BLEU-{1,2,3} as the **avg(B)**. Besides, we employ the embedding-based metrics to reflect the correlation of word embedding level. Using the average value of embedding-{greedy, average, extrema} as the **avg(E)**. As for sentence embedding level, we adopt the **coherence**.

$$mix_coh_{i} = B_score_{i} + E_score_{i} + C_score_{i}$$

$$B_score_{i} = avg(B_{i}) / \sum_{i \in M} avg(B_{i})$$

$$E_score_{i} = avg(E_{i}) / \sum_{i \in M} avg(E_{i})$$

$$C_score_{i} = Coherence_{i} / \sum_{i \in M} Coherence_{i}$$
(11)

In (11), M is a set of models in this paper. mix_coh_i represents the **mix_coh** of model_i.

3.3 Training details

We set the vocabulary size to 23,000 and 32,000 for DailyDialog and CornellMovie, respectively. For a fair comparison among all models, we employ 256-dimensional word embeddings. The numbers of hidden nodes are all set as 256, and batch sizes are set as 64. The *c_len* and the *r_len* are all set as 25. The *head* is set as 6 and *p* is set as 8. Adam is utilized for optimization. The *init_lr* is set to be 0.001, and *w_step* is set as 4000. We run all models on a Titan RTX GPU card with Tensorflow. We train all models in 100 epochs. And we use greedy search to generate responses for evaluating.

3.4 Baseline models

We compare the proposed model with the following baseline models: Seq2Seq with attention (Bahdanau et al., 2015), CVAE (Zhao et al., 2017), Transformer (TransFM) (Vaswani et al., 2017) and CMHAM (Tao et al., 2018).

4 Results and Analysis

4.1 Results of conversation models

4.1.1 Auto-evaluation metrics

Table 2 shows the results of auto-evaluating metrics. We can see that on the $q_pharse-3,4,5$ metric, our *THINK* almost achieved the best results on both two dataset. This result demonstrates that our *THINK* generates the most diverse and meaningful 3,4,5-grams (phrases).

Meanwhile, the *THINK* has the best performance on both **mix_coh** and **coherence** metrics for two datasets, which means *THINK* tends to better understand the context and generate the coherent response. For the details of **avg(B)** (word level), **avg(E)** (word embedding level) and **coherence** (sentence embedding level), the *THINK* also get a good performance in virtually all cases.

We also tested the impact of head and p on **distinct**-n), and found that head increases the number of keywords that the model pays attention to and p appear to improve the ability of understanding the keywords.

4.1.2 Human evaluation analysis

We use human evaluation to further evaluate our model and baseline models. The results of human evaluation are shown in Table 3. In this table, the

Model	q_phrase-3	q_phrase-4	q_phrase-5	avg(B)	avg(E)	coherence	mix_coh
Seq2Seq	0.1554	0.1538	0.1170	0.2267	0.4744	0.4885	0.5781
CVAE	0.2453	0.1513	0.0985	0.2536	0.4734	0.5116	0.6082
TransFM	0.2946	0.2349	0.1542	0.2532	0.4533	0.4855	0.5888
CMHAM	0.3053	0.2739	0.1996	0.2684	0.4560	0.4917	0.6044
THINK	0.3620	0.3326	0.2662	0.2680	0.4757	0.5117	0.6205
Seq2Seq	0.1083	0.1055	0.0770	0.2405	0.4599	0.4891	0.5854
CVAE	0.1766	0.0744	0.0234	0.2530	0.4503	0.4903	0.5913
TransFM	0.2533	0.1953	0.1043	0.2624	0.4494	0.4961	0.6006
CMHAM	0.2245	0.1946	0.1293	0.2657	0.4540	0.4966	0.6053
THINK	0.2731	0.2140	0.1112	0.2668	0.4652	0.5126	0.6175

Table 2: Results of automatic evaluation metrics on DailyDialog dataset and CornellMovie dataset.

Model	our	kappa			
Mouel	win	n loss tie		карра	
Seq2Seq	24.00	10.50	65.50	0.427	
CVAE	28.67	2.33	69.00	0.436	
TransFM	26.83	4.34	68.83	0.476	
CMHAM	26.17	5.83	68.00	0.455	
Seq2Seq	26.83	8.17	65.00	0.475	
CVAE	27.17	4.00	68.83	0.485	
TransFM	25.33	5.17	69.50	0.483	
CMHAM	23.83	7.33	68.83	0.491	

Table 3: The human evaluation results on DailyDialog dataset (up) and CornellMovie dataset (down).

number under label **win** means that the percentage of sample responses generated by our model is better than that of the baseline model. From Table 3, we can see that the percentage of the **win** is always larger than that of the **loss**, which demonstrates that our *THINK* significantly outperforms baselines. The **kappa** denotes the Kappa coefficient (Fleiss, 1971), used for consistency check of different annotators. The possible results of **kappa** are between -1 and 1, which demonstrates that the consistency degree is moderate.

4.1.3 Dialog sample analysis

Table 4 shows several examples of conversations, which illustrates that the response generated by our model has a higher quality. The first example demonstrates the ability of semanticsunderstanding of *THINK*. Observing the responses of each model, only "*sorry*" generated by Seq2Seq can have a relationship with context, but the generated text is extremely poor. Our proposed *THINK*

Context:	there are cockroaches in my room.
Seq2Seq:	sorry, sir, sir, sir, sir, sir, sir, sir, sir
CVAE:	you sure, sir, but, 'm n't your but you have
TransFM:	there are many cities.
CMHAM:	why are you going to tell her that he is too late.
THINK:	what's the big deal ?
Context:	are you a goal-oriented person ?
Seq2Seq:	no, i don't. i don't know what i do.
CVAE:	, i am. that've make an collect. no
TransFM:	yes, i do. i was thinking of the whole day, yes.
CMHAM:	yes, it's all.
THINK:	yes, i am. that's why i make plans before i do anything.

Table 4: The responses produced by the proposed models and comparison models.

can better understand the semantics of context through keywords and gives a more relevant and better response. The second example shows the advantages of *THINK* over other models. We can see that the *THINK* model can extract core semantic features from context sentence. Meanwhile, the *TG* framework makes sure that the generated response will be non-repeated and consistent through the constrict of previous generated information.

Model	q_phrase-3	q_phrase-4	q_phrase-5	q_phrase-3	q_phrase-4	q_phrase-5
Seq2Seq	0.1554	0.1538	0.1170	0.1083	0.1055	0.0770
-w. <i>TG</i>	0.4069	0.4082	0.3543	0.2730	0.2477	0.1623
CVAE	0.2453	0.1513	0.0985	0.1766	0.0744	0.0234
-w. <i>TG</i>	0.2629	0.1979	0.1191	0.1857	0.1474	0.0753
TransFM	0.2946	0.2349	0.1542	0.2533	0.1953	0.1043
-w. <i>TG</i>	0.3709	0.3615	0.3084	0.3179	0.2882	0.2192
CMHAM	0.3053	0.2739	0.1996	0.2245	0.1946	0.1293
-w. <i>TG</i>	0.4066	0.4678	0.4734	0.3711	0.3893	0.3633

Table 5: Results of **q_phrase**-*n* on DailyDialog dataset (left) and CornellMovie dataset (right).

model	generated response
Seq2Seq	oh, i'm sorry. i'm sorry. i'm sorry.
-w. <i>TG</i>	i am sorry, there is no window seat.
TransFM	well, now we don't what can we do?
-w. <i>TG</i>	well, now we're stuck. what can we do?

Table 6: The responses produced by the baseline models without *TG* framework and with *TG* framework.

4.2 Ablation study

4.2.1 Teamwork generation framework

We employ each baseline model as a generator in *TG* framework to build a comparison. The results of **q_phrase**-*n* are shown in Table 5, and the better results are marked through bold font. For instance, the first line in Table 5 reports the **q_phrase**-{3,4,5} of "Seq2Seq", and the second line shows the results of "Seq2Seq" with the *TG* framework. From the data in the Table 5, we found that the baseline models get better performance on **q_phrase**-*n* while they equipping the *TG* framework. These results demonstrate the effectiveness of the *TG* framework in improving the **q_phrase**-*n* of generated responses.

Then, we extract some dialogue cases based on the **q_phrase-4** and **distinct-4** from baseline models and baseline models with TG framework, which shown in Table 6. The generated responses we extracted are almost with high **distinct-4** but low **q_phrase-4**, which could explicitly show the strength of our TG framework and prove the effectiveness of our proposed **q_phrase-**n metric in evaluating the grammatical quality.

4.2.2 Semantics Extractor

We adopt a topic classification task to illustrate that *DiscretelyDC* is powerful in extracting semantic keywords, and evaluate the effectiveness of results based on precision, recall, F1-measure(F1) and accuracy.

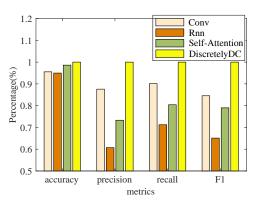


Figure 4: Results of topic classification task

To verify the advantages of DiscretelyDC, we use the results of DiscretelyDC as the benchmark, and then calculate the percentage of results of other models to the benchmark. As shown in Figure 4, all models have a small gap on accuracy, and the self-attention (Transformer) and DiscretelyDC results are similar, which is only a little better than the ordinary convolution (Conv) and Gate Recurrent Unit (Rnn). However, considering the precision, recall, and f-values (F1) for each category, the result of DiscretelyDC is the best.

In order to observe the *DiscretelyDC* in detail, we extract the middle process results of it. Then we extract a few clear samples and draw them as the following Figure 5 after statistical process. Since the actual coordinate values are all integers, it is difficult to watch the concern degree of tokens. Therefore, we increase the abscissa of each point by random numbers within range -0.25-0.25, while the ordinate adds a random number between -0.125 and 0.125 to make the difference clearer. In Figure 5, '*Health*', '*Politics*', '*Finance*', '*School Life*' represents the topic of sentences. We selected two sentences for each topic, and marked the keywords

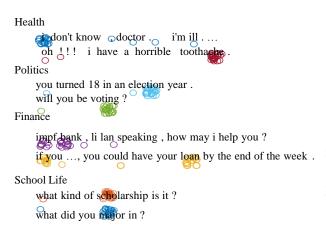


Figure 5: Visualization of middle processing in *DiscretelyDC*

that the *DiscretelyDC* focuses on. For example, we extracted two samples ("what did you major in ?" and "what kind of schoolarship is it ?") for the 'School Life' topic. Figure 5 shows that the *DiscretelyDC* can focus on some keywords of related topics. For instance, the *DiscretelyDC* finds 'major' and 'scholarship' for 'School Life' topic. Therefore, the SE is able to directly extract semantic keywords-combination, which can replace the complex context vectors for providing semantic information in dialogue generation task.

5 Related work

5.1 Dialogue generation methods

Since the early dialogue models often generate general and dull responses, many works enrich the context vector with external information to address this problem in recent years. Taking a panoramic view of these works, there are three main directions for generating diverse responses: 1) using attention mechanism (Bahdanau et al., 2015; Luong et al., 2015; Xu et al., 2015; Vaswani et al., 2017; Tao et al., 2018), 2) using variational auto-encoder (VAE) structure (Bowman et al., 2016; Zhao et al., 2017; Fu et al., 2019; Gu et al., 2019a) and 3) using external information (Li et al., 2016b; Ghazvininejad et al., 2018; Huber et al., 2018). However, these methods complicate the context vector, which makes the semantics of context get deviation from original semantics of contexts, which leads to generate diverse but incoherent responses.

Therefore, two kinds of methods were proposed recently to address the diverse but incoherent responses problem. One introduced the reinforcement learning (Li et al., 2016c; Zhang et al., 2018; Liu et al., 2020), the other utilized the generative adversarial network (Li et al., 2017a; Gu et al., 2019b; Feng et al., 2020). However, no matter how complex these approaches are, it always employs a simple decoder, which could not effectively utilize the previous generated information, and then often tends to generate the duplicate and self-contradict responses. Different from the existing dialogue models, we proposed *TG* framework to utilize the previous generated information directly and explicitly during generating process.

5.2 Convolution used in NLP

Convolution neural network (CNN) was first introduced in sentence classification task (Kim, 2014; Kalchbrenner et al., 2014; Yih et al., 2014; Shen et al., 2014). However, the main problem that uses the CNN in NLP task lies in CNN's inability to capture long-distance dependent features. Nowadays this problem can be easily addressed by two groundbreaking methods: using hierarchical model structure (Hu et al., 2014; Meng et al., 2015; Zhang et al., 2017) and using novel convolution kernel (e.g. Dilated Convolution (Yu and Koltun, 2016), Depthwise Separable Convolutions (Kaiser et al., 2018)). In addition, CNN could provide global information of the sentence, and allows parallelization on each element in the sentence, which is helpful for some NLP tasks (Kalchbrenner et al., 2016; Gehring et al., 2017). These works enrich the theoretic foundation of CNN models and indicate that CNN models are applicable for many NLP tasks.

6 Conclusion

In this paper, we propose a dialogue model named THINK (Teamwork generation Hover Impressiveness Noticeable Keywords) to generate grammatically correct and coherent responses. The THINK is based on the proposed Teamwork generation framework and Semantics Extractor. The TG framework is proposed for addressing duplicate and self-contradict responses caused by simple decoder. The SE is presented to overcome the incoherent responses caused by the complex context vectors. In conversation experiments, both automatic evaluation results and results of human evaluation are given to show the advantages of our THINK. We did ablation study to illustrate that TG framework effectively boosts the quality of responses and SE makes it easy to understand semantics.

References

- Dzmitry Bahdanau, Kyunghyun Cho, and Yoshua Bengio. 2015. Neural machine translation by jointly learning to align and translate. In *ICLR*.
- Samuel R. Bowman, Luke Vilnis, Oriol Vinyals, Andrew M. Dai, Rafal Józefowicz, and Samy Bengio. 2016. Generating sentences from a continuous space. In *CoNLL*, pages 10–21. ACL.
- Hongshen Chen, Xiaorui Liu, Dawei Yin, and Jiliang Tang. 2017. A survey on dialogue systems: Recent advances and new frontiers. *SIGKDD Explorations*, 19(2):25–35.
- Kyunghyun Cho, Bart van Merrienboer, Çaglar Gülçehre, Dzmitry Bahdanau, Fethi Bougares, Holger Schwenk, and Yoshua Bengio. 2014. Learning phrase representations using RNN encoder-decoder for statistical machine translation. In *EMNLP*, pages 1724–1734. ACL.
- Jifeng Dai, Haozhi Qi, Yuwen Xiong, Yi Li, Guodong Zhang, Han Hu, and Yichen Wei. 2017. Deformable convolutional networks. In *ICCV*, pages 764–773. IEEE Computer Society.
- Cristian Danescu-Niculescu-Mizil and Lillian Lee. 2011. Chameleons in imagined conversations: A new approach to understanding coordination of linguistic style in dialogs. In *ACL*.
- Shaoxiong Feng, Hongshen Chen, Kan Li, and Dawei Yin. 2020. Posterior-gan: Towards informative and coherent response generation with posterior generative adversarial network. In *AAAI*, pages 7708–7715. AAAI Press.
- Joseph L Fleiss. 1971. Measuring nominal scale agreement among many raters. *Psychological Bulletin*, 76(5):378–382.
- Hao Fu, Chunyuan Li, Xiaodong Liu, Jianfeng Gao, Asli Çelikyilmaz, and Lawrence Carin. 2019. Cyclical annealing schedule: A simple approach to mitigating KL vanishing. In NAACL-HLT (1), pages 240–250. Association for Computational Linguistics.
- Xiang Gao, Sungjin Lee, Yizhe Zhang, Chris Brockett, Michel Galley, Jianfeng Gao, and Bill Dolan. 2019. Jointly optimizing diversity and relevance in neural response generation. In *NAACL-HLT (1)*, pages 1229–1238. Association for Computational Linguistics.
- Jonas Gehring, Michael Auli, David Grangier, Denis Yarats, and Yann N. Dauphin. 2017. Convolutional sequence to sequence learning. In ICML, volume 70 of Proceedings of Machine Learning Research, pages 1243–1252. PMLR.
- Marjan Ghazvininejad, Chris Brockett, Ming-Wei Chang, Bill Dolan, Jianfeng Gao, Wen-tau Yih, and

Michel Galley. 2018. A knowledge-grounded neural conversation model. In *AAAI*, pages 5110–5117. AAAI Press.

- Xiaodong Gu, Kyunghyun Cho, Jung-Woo Ha, and Sunghun Kim. 2019a. Dialogwae: Multimodal response generation with conditional wasserstein autoencoder. In *ICLR (Poster)*. OpenReview.net.
- Xiaodong Gu, Kyunghyun Cho, Jung-Woo Ha, and Sunghun Kim. 2019b. Dialogwae: Multimodal response generation with conditional wasserstein autoencoder. In *ICLR (Poster)*. OpenReview.net.
- Sepp Hochreiter and Jürgen Schmidhuber. 1997. Long short-term memory. *Neural Computation*, 9(8):1735–1780.
- Baotian Hu, Zhengdong Lu, Hang Li, and Qingcai Chen. 2014. Convolutional neural network architectures for matching natural language sentences. In *NIPS*, pages 2042–2050.
- Bernd Huber, Daniel J. McDuff, Chris Brockett, Michel Galley, and Bill Dolan. 2018. Emotional dialogue generation using image-grounded language models. In *CHI*, page 277. ACM.
- Eric Jang, Shixiang Gu, and Ben Poole. 2017. Categorical reparameterization with gumbel-softmax. In *ICLR (Poster)*. OpenReview.net.
- Lukasz Kaiser, Aidan N. Gomez, and François Chollet. 2018. Depthwise separable convolutions for neural machine translation. In *ICLR (Poster)*. OpenReview.net.
- Nal Kalchbrenner, Lasse Espeholt, Karen Simonyan, Aäron van den Oord, Alex Graves, and Koray Kavukcuoglu. 2016. Neural machine translation in linear time. *CoRR*, abs/1610.10099.
- Nal Kalchbrenner, Edward Grefenstette, and Phil Blunsom. 2014. A convolutional neural network for modelling sentences. In *ACL (1)*, pages 655–665. The Association for Computer Linguistics.
- Yoon Kim. 2014. Convolutional neural networks for sentence classification. In *EMNLP*, pages 1746– 1751. ACL.
- Jiwei Li, Michel Galley, Chris Brockett, Jianfeng Gao, and Bill Dolan. 2016a. A diversity-promoting objective function for neural conversation models. In *HLT-NAACL*, pages 110–119. The Association for Computational Linguistics.
- Jiwei Li, Michel Galley, Chris Brockett, Georgios P. Spithourakis, Jianfeng Gao, and William B. Dolan. 2016b. A persona-based neural conversation model. In ACL (1). The Association for Computer Linguistics.
- Jiwei Li, Will Monroe, Alan Ritter, Dan Jurafsky, Michel Galley, and Jianfeng Gao. 2016c. Deep reinforcement learning for dialogue generation. In *EMNLP*, pages 1192–1202. The Association for Computational Linguistics.

- Jiwei Li, Will Monroe, Tianlin Shi, Sébastien Jean, Alan Ritter, and Dan Jurafsky. 2017a. Adversarial learning for neural dialogue generation. In *EMNLP*, pages 2157–2169. Association for Computational Linguistics.
- Yanran Li, Hui Su, Xiaoyu Shen, Wenjie Li, Ziqiang Cao, and Shuzi Niu. 2017b. Dailydialog: A manually labelled multi-turn dialogue dataset. In *IJC-NLP(1)*, pages 986–995. Asian Federation of Natural Language Processing.
- Qian Liu, Yihong Chen, Bei Chen, Jian-Guang Lou, Zixuan Chen, Bin Zhou, and Dongmei Zhang. 2020. You impress me: Dialogue generation via mutual persona perception. In *ACL*, pages 1417–1427. Association for Computational Linguistics.
- Thang Luong, Hieu Pham, and Christopher D. Manning. 2015. Effective approaches to attention-based neural machine translation. In *EMNLP*, pages 1412– 1421. The Association for Computational Linguistics.
- Fandong Meng, Zhengdong Lu, Mingxuan Wang, Hang Li, Wenbin Jiang, and Qun Liu. 2015. Encoding source language with convolutional neural network for machine translation. In ACL (1), pages 20– 30. The Association for Computer Linguistics.
- Lifeng Shang, Zhengdong Lu, and Hang Li. 2015. Neural responding machine for short-text conversation. In *ACL* (1), pages 1577–1586. ACL.
- Yelong Shen, Xiaodong He, Jianfeng Gao, Li Deng, and Grégoire Mesnil. 2014. Learning semantic representations using convolutional neural networks for web search. In WWW (Companion Volume), pages 373–374. ACM.
- Alessandro Sordoni, Michel Galley, Michael Auli, Chris Brockett, Yangfeng Ji, Margaret Mitchell, Jian-Yun Nie, Jianfeng Gao, and Bill Dolan. 2015. A neural network approach to context-sensitive generation of conversational responses. In *HLT-NAACL*, pages 196–205. ACL.
- Christian Szegedy, Vincent Vanhoucke, Sergey Ioffe, Jonathon Shlens, and Zbigniew Wojna. 2016. Rethinking the inception architecture for computer vision. In *CVPR*, pages 2818–2826. IEEE Computer Society.
- Chongyang Tao, Shen Gao, Mingyue Shang, Wei Wu, Dongyan Zhao, and Rui Yan. 2018. Get the point of my utterance! learning towards effective responses with multi-head attention mechanism. In *IJCAI*, pages 4418–4424. ijcai.org.
- Ashish Vaswani, Noam Shazeer, Niki Parmar, Jakob Uszkoreit, Llion Jones, Aidan N. Gomez, Lukasz Kaiser, and Illia Polosukhin. 2017. Attention is all you need. In *NIPS*, pages 5998–6008.

- Ronald J. Williams and David Zipser. 1989. A learning algorithm for continually running fully recurrent neural networks. *Neural Computation*, 1(2):270– 280.
- Kelvin Xu, Jimmy Ba, Ryan Kiros, Kyunghyun Cho, Aaron C. Courville, Ruslan Salakhutdinov, Richard S. Zemel, and Yoshua Bengio. 2015. Show, attend and tell: Neural image caption generation with visual attention. In *ICML*, volume 37 of *JMLR Workshop and Conference Proceedings*, pages 2048– 2057. JMLR.org.
- Xinnuo Xu, Ondrej Dusek, Ioannis Konstas, and Verena Rieser. 2018. Better conversations by modeling, filtering, and optimizing for coherence and diversity. In *EMNLP*, pages 3981–3991. Association for Computational Linguistics.
- Wen-tau Yih, Xiaodong He, and Christopher Meek. 2014. Semantic parsing for single-relation question answering. In ACL (2), pages 643–648. The Association for Computer Linguistics.
- Fisher Yu and Vladlen Koltun. 2016. Multi-scale context aggregation by dilated convolutions. In *ICLR* (*Poster*).
- Hainan Zhang, Yanyan Lan, Jiafeng Guo, Jun Xu, and Xueqi Cheng. 2018. Reinforcing coherence for sequence to sequence model in dialogue generation. In *IJCAI*, pages 4567–4573. ijcai.org.
- Yizhe Zhang, Dinghan Shen, Guoyin Wang, Zhe Gan, Ricardo Henao, and Lawrence Carin. 2017. Deconvolutional paragraph representation learning. In *NIPS*, pages 4169–4179.
- Tiancheng Zhao, Ran Zhao, and Maxine Eskénazi. 2017. Learning discourse-level diversity for neural dialog models using conditional variational autoencoders. In ACL (1), pages 654–664. Association for Computational Linguistics.